ATTERBURY-MUSCATATUCK





JSTEC

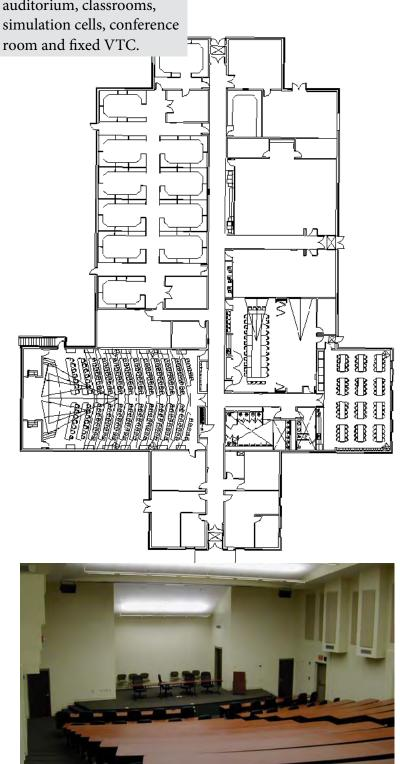
Includes:

6 Buildings - 60,000 SQ. FT. of reconfigurable exercise space

3 gravel pads for TOC setups with power and data and voice connectivity.

Concrete pad for COMMO and TOC setups/CPN also powered, to include data and voice connectivity.

725 - 25,000 Gross SQ. FT. Provides offices, 186 pax auditorium, classrooms, simulation cells, conference





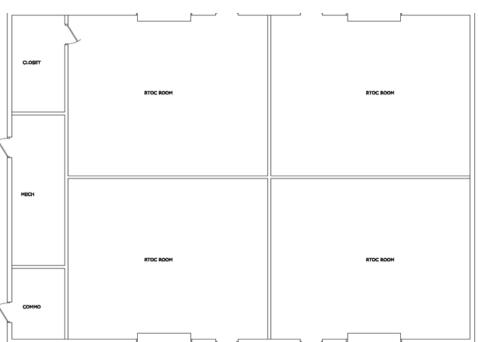


Joint Simulation Training & Exercise Center

ATTERBURY-MUSCATATUCK

731- 3600 Gross SQ. FT. with 4x 900 Sq ft of BN-size TOC cells with power and data/voice. Standard configuration 40 pax per cell.





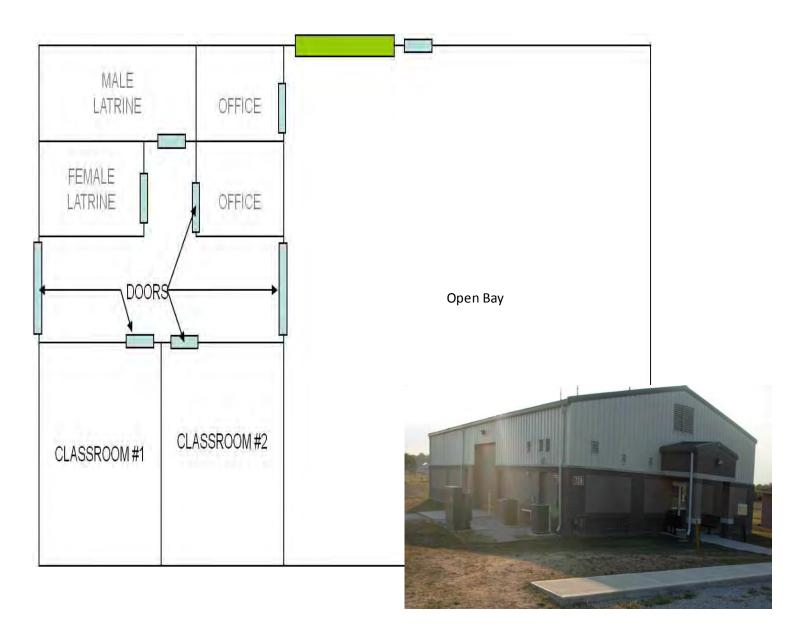




718 - 3500 SQ. FT. Open classroom area for 90 pax, with an additional 2 offices for mission command space for exercise support.







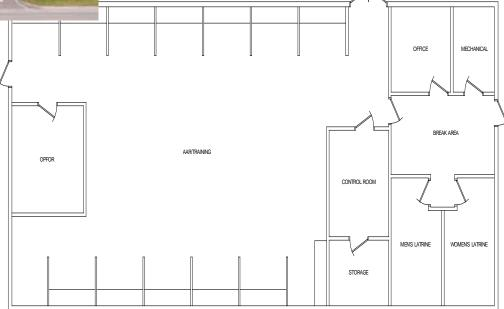


728 - 5,400 Gross SQ. FT. with 3,600 Sq. ft. of open bay that is flexible and configurable with 2 classrooms (20 pax each) and two offices.

Standard configuration is 200 pax open bay.




719 - 3200 Gross SQ. FT. Provides additional mission command space for exercise support. Standard configuration approx 25 pax classroom - 3 offices.

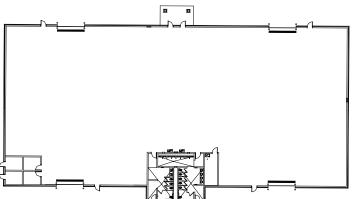




ATTERBURY-MUSCATATUCK







722 - Provides 20,000 SQ. FT. of open space that is flexible and configurable