Quarterly Fact Sheet 2022 Q2

Department of Correction

Community Corrections



Date: Apr-2022 to Jun-2022

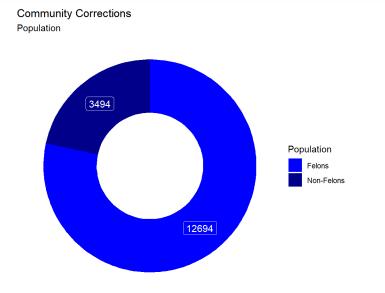
Quarterly Fact Sheet

This document summarizes counts of Community Corrections and supported entities over a span of 3 months. This document differs from IDOC's Total Population Summary (TPS) publication as that is only a count of individuals under the supervision of Community Corrections by their County of Commitment and excludes CTP and Problem Solving Courts as a level of supervision.

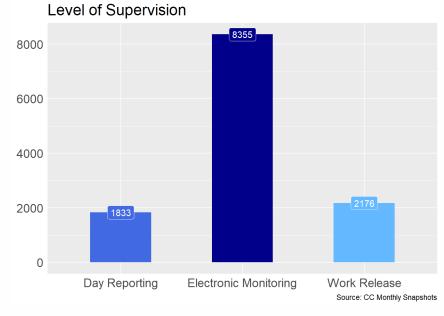
For more information please visit https://www.in.gov/idoc/re-entry/community-correction/

	2022 Funding	
Entity	# of Programs	Award Funding
Community Corrections	78	\$58,131,044
Jail Treatment	24	\$2,196,268
Pretrial	16	\$2,278,566
Probation	33	\$3,644,837
Prosecutor's Diversion	7	\$579,388
Problem Solving Court	48	\$6,117,676
Total	206	\$72,947,779

Community Corrections		
Population	Total	Breakdown
Felons	12694	78%
Non-Felons	3494	22%



	Source: CC Monthly Snapshots		
Level of Supervision	Total	Breakdown	
Day Reporting	1833	15%	
Electronic Monitoring	8355	68%	
Work Release	2176	18%	

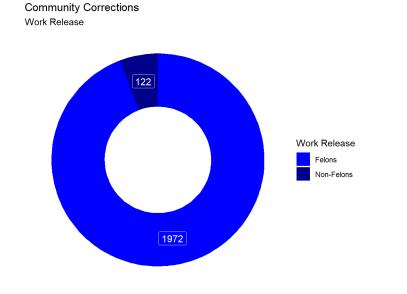


Note: The Total Community Corrections Counts are a reflection of the Community Correction agencies from only the last month of the quarter. All quarterly reporting entity Counts reflect the number of active individuals as of the day they were submitted. For more information on submission due dates please reference section 2 of our Procedural Bulletin for each entities submission due dates.

For Community Corrections Population: This is a count of the total number of individuals with an active Community Corrections Case.

For Levels of Supervision: Individuals may be on more than one Level of Supervision at a time. Due to this, some individuals may be counted under more than one category. This report shows a sum of the total number of times a Level of Supervision is utilized.

Work Release	Total	Breakdown
Felons	1972	94%
Non-Felons	122	6%
Total	2094	•



	Source: CC Mon	thly Snapshots
Sup	ported Entit	ies
Probation	Total	Breakdown
Felons	3280	81%
Non-Felons	785	19%
Total	4065	•
Pretrial	Total	Breakdown
Felons	3397	83%
Non-Felons	675	17%
Total	4072	•
Jail Treatment	Total	Breakdown
Felons	257	91%
Non-Felons	25	9%
		_

Felons	278	85%
Non-Felons	48	15%
Total	326	•
Problem Solving Courts	Total	Breakdown
Felons	863	89%

282

Total

970

Breakdown

Total

Total

Prosecutor's Diversion

Community Corrections Supported Entities		
970 326	82	
		Supported Entities Jail Treatment
	4065	Pretrial
		Probation
		Problem Solving Courts
4072		Prosuctor's Diversion

	Source: Quarterly Snapshots	
Problem Solving Courts	Total	Breakdown
Adult Drug Court	573	59%
Mental Health	77	8%
Re-Entry Court	234	24%
Veteran's Court	86	9%
Total	970	•