

# Indiana Recycling Infrastructure & Economic Study

### **Presented to**



Prepared by



July 2021

### TABLE OF CONTENTS

utive Summary	2
Current Waste and Recycling Infrastructure Economic Impact on the States Economy Recommendations and Conclusions	3
duction	7
Project Partners Key Stakeholders Methodology	11
1. Current Waste and Recycling Infrastructure	14
General Locations and Definitions Disposal Infrastructure Recycling	18
2. Economic Impact on the State's Economy	45
Methodology The Economic Contributions of the Recycling Industry Economic Impact of Indiana Manufacturers and End Users that Use F Commodities Increased Demand Based on Survey Responses Tax Revenue Generated from the Recycling Economy Comparison to Institute of Scrap Recycling Industries (ISRI)	47 Recycled 53 72 74 75
3. Conclusions and Recommendations	77
Materials Management Planning Indianapolis and Marion County State and Local Funding Recycling Collection Programs Recycling Processing Organics & Food Waste Grant Programs Economic Development End User Recycling Markets Public-Private Partnerships	81 83 87 89 91 92 92 92 93 94 96
1	Current Waste and Recycling Infrastructure

### Appendices

Appendix A. 2019 Community Recycling Survey

- Appendix B. 2019 Solid Waste District Recycling Survey
- Appendix C. Municipality Survey
- Appendix D. 2019 End User Recycling Survey Appendix E. Compost and Wood Grinder Facilities
- Appendix F. NAICS Codes

Appendix G. Maps in Study





# **Appendix A**

# 2019 Solid Waste District Recycling Survey







## 2019 Solid Waste District Recycling Survey

## 1. Part 1 - General information \*

	Response
District Name: *	
Mailing Address: *	
Counties Located in SWMD: *	
Contact Name: *	
Email address: *	
Phone Number: *	
Number of Employees: *	
Website: *	

## 2. Have your recycling amounts been reported to: \*

- □ AISWMD ReTrac system
- □ IDEM Solid Waste and Recycling Data Reporting Program
- Recycling Amounts have not been reported

### 3. SWMD Finances

Response
----------

2019 Expenses (\$)	
2019 Revenues (\$)	
Sources of Revenue (landfill tipping fee, property tax, other)	

4. Does your SWMD have a community recycling hub/facility that is used to consolidate/bale recyclables?

O Yes

O No

#### **SWMD** Programs

5. Part 2 - What types of recycling programs is your SWMD responsible for implementing? (please check all that apply) \*

- Drop-off Recycling Program
- Curbside Recycling Collection Programs
- Commercial Recycling Collection Program
- Organics Collection Programs
- □ Special Waste / Other Collection Programs
- None of the Above

#### Drop-off Programs your SWMD is responsible for implementing

### 6. Drop-off Recycling Program Total Statistics

Response

2019 Total Drop-off Recycling Program Tons:

2019 Total Drop-off Recycling Program Cost to District:

### 7. Have many drop-off locations is your SWMD responsible for?

### 8. Drop-off Site 1

If you have a similar drop-off location, please fill out one drop-off and add the addresses to the comment box below.

If easier, please email an excel file or list of drop-offs with the following information to your student representative.

#### General

Response

Location Name

Address

### City

Open Hours (i.e. M-F, 24/7, specific days)

Operating Status (supervised or unsupervised)

Collection Method (drive-through, trailers, dumpsters)

#### Estimated # of Customer Weekly Visits

Hauler (who provides service - SWMD, municipality, private hauler)

#### Destination

(where do recyclables go first- community recycling hub, transfer station, MRF, out-of-state)

#### Commingled container at this location?

- O No
- Yes (Specify number of commingled containers at this site)

#### Source-separated container(s) at this location?

Number of Containers

Cardboard	
Paper	
Glass	
Plastic	
Aluminum	
Steel	
Other (specify with container #)	

#### Comments

9. Do you have a **second** drop-off site? \*

- O Yes
- O No

### 10. Drop-off Site 2

If you have a similar drop-off location, please fill out one drop-off and add the addresses to the comment box below. If easier, please email an excel file or list of drop-offs with the following information to your student representative.

	Response
Location Name	
Address	
City	
Open Hours (i.e. M-F, 24/7, specific days)	
Operating Status (supervised or unsupervised)	
Collection Method (drive-through, trailers, dumpsters)	
Estimated # of Customer Weekly Visits	
Hauler (who provides service – SWMD, municipality, private hauler)	

#### Destination

(where do recyclables go first- community recycling hub, transfer station, MRF, out-of-state)

### Commingled container at this location?

- O No
- Yes (Specify number of commingled containers at this site)

#### Source-separated container(s) at this location?

	Number of Containers
Cardboard	
Paper	
Glass	
Plastic	
Aluminum	
Steel	
Other (specify with container #)	

### 11. Do you have a third drop-off site? \*

• Yes

O No

### 12. Drop-off Site 3

If you have a similar drop-off location, please fill out one drop-off and add the addresses to the comment box below. If easier, please email an excel file or list of drop-offs with the following information to your student representative.

	Response
Location Name	
Address	
City	
Open Hours (i.e. M-F, 24/7, specific days)	
Operating Status (supervised or unsupervised)	
Collection Method (drive-through, trailers, dumpsters)	
Estimated # of Customer Weekly Visits	
Hauler (who provides service – SWMD, municipality, private hauler)	
Destination (where do recyclables go first- community recycling hub, transfer station, MRF, out- of-state)	
Commingled container at this location? No	
• Yes (Specify number of commingled containers at this	site)

Source-separated container(s) at this location?

### Number of Containers

Cardboard	
Paper	
Glass	
Plastic	
Aluminum	
Steel	
Other (specify with container #)	

#### Comments

13. Do you have a fouth drop-off site? \*

- O Yes
- O No

### 14. Drop-off Site 4

If you have a similar drop-off location, please fill out one drop-off and add the addresses to the comment box below.

If easier, please email an excel file or list of drop-offs with the following information to your student representative.

		Response
Location Name		
Address		
City		
Open Hours (i.e. M-F, 24/7, specific days)		
Operating Status (supervised or unsupervise	ed)	
Collection Method (drive-through, trailers, d	umpsters)	
Estimated # of Customer Weekly V	′isits	
Hauler (who provides service – SWMD, municipal	ity, private hauler)	
Destination (where do recyclables go first- community recycling h of-state)	ub, transfer station, MRF, out-	
Commingled container at this location No	on?	
• Yes (Specify number of commin	gled containers at this s	ite)
Source-separated container(s) at thi	s location?	
	Number of Containers	
Cardboard		)
Paper		
Glass		)
Plastic		

Aluminum	
Steel	
Other (specify with container #)	
Comments	

15. Do you have a fifth drop-off site? \*

- O Yes
- O No

### 16. Drop-off Site 5

If you have a similar drop-off location, please fill out one drop-off and add the addresses to the comment box below.

If easier, please email an excel file or list of drop-offs with the following information to your student representative.

	Response
Location Name	
Address	
City	
Open Hours (i.e. M-F, 24/7, specific days)	
Operating Status (supervised or unsupervised)	

Collection Method (drive-through, trailers, dumpsters)

#### Estimated # of Customer Weekly Visits

Hauler (who provides service - SWMD, municipality, private hauler)

#### Destination

(where do recyclables go first- community recycling hub, transfer station, MRF, out-of-state)

#### Commingled container at this location?

- O No
- Yes (Specify number of commingled containers at this site)

#### Source-separated container(s) at this location?

#### Number of Containers

Cardboard	
Paper	
Glass	
Plastic	
Aluminum	
Steel	
Other (specify with container #)	

### 17. Do you have a sixth drop-off site? \*

- O Yes
- O No

### 18. Drop-off Site 6

If you have a similar drop-off location, please fill out one drop-off and add the addresses to the comment box below. If easier, please email an excel file or list of drop-offs with the following information to your student representative.

General

Response

Location Name	
Address	
City	
Open Hours (i.e. M-F, 24/7, specific days)	
Operating Status (supervised or unsupervised)	
Collection Method (drive-through, trailers, dumpsters)	
Estimated # of Customer Weekly Visits	
Hauler (who provides service – SWMD, municipality, private hauler)	
Destination (where do recyclables go first- community recycling hub, transfer station, MRF, out- of-state)	

#### Commingled container at this location?

₩

• Yes (Specify number of commingled containers at this site)

### Source-separated container(s) at this location?

Number of ContainersCardboardPaperGlassPlasticAluminumSteelOther (specify with container #)

19. Do you ha	ave a <b>seventh</b>	drop-off site? *
---------------	----------------------	------------------

- Yes
- O No

### 20. Drop-off Site 7

If you have a similar drop-off location, please fill out one drop-off and add the addresses to the comment box below.

If easier, please email an excel file or list of drop-offs with the following information to your student representative.

		Response
Location Name		
Address		
City		
Open Hours (i.e. M-F, 24/7, specific days)		
Operating Status (supervised or unsupervise	ed)	
Collection Method (drive-through, trailers, d	umpsters)	
Estimated # of Customer Weekly V	lisits	
Hauler (who provides service – SWMD, municipali	ty, private hauler)	
Destination (where do recyclables go first- community recycling h of-state)	ub, transfer station, MRF, out-	
Commingled container at this locatio	on?	
• Yes (Specify number of commin	gled containers at this si	te)
Source-separated container(s) at thi	s location?	
	Number of Containers	
Cardboard		)
Paper		

Glass	
Plastic	
Aluminum	
Steel	
Other (specify with container #)	

### Comments

	1

- 21. Do you have an eighth drop-off site? \*
  - O Yes
  - O No

### 22. Drop-off Site 8

If you have a similar drop-off location, please fill out one drop-off and add the addresses to the comment box below. If easier, please email an excel file or list of drop-offs with the following information to your student representative.

General	
	Response
Location Name	
Address	
City	

Open Hours (i.e. M-F, 24/7, specific days)

Operating Status (supervised or unsupervised)

Collection Method (drive-through, trailers, dumpsters)

Estimated # of Customer Weekly Visits

 $Hauler \ (\mbox{who provides service} - \mbox{SWMD}, \ \mbox{municipality}, \ \mbox{private hauler})$ 

#### Destination

(where do recyclables go first- community recycling hub, transfer station, MRF, outof-state)

#### Commingled container at this location?

O No

• Yes (Specify number of commingled containers at this site)

#### Source-separated container(s) at this location?

Cardboard	
Paper	
Glass	
Plastic	
Aluminum	
Steel	
Other (specify with container #)	

Number of Containers

## 23. Do you have a **ninth** drop-off site? \*

- O Yes
- O No

## 24. Drop-off Site 9

If you have a similar drop-off location, please fill out one drop-off and add the addresses to the comment box below.

If easier, please email an excel file or list of drop-offs with the following information to your student representative.


Response

### Commingled container at this location?

- O No
- Yes (Specify number of commingled containers at this site)

Source-separated container(s) at this location?

	Number of Containers
Cardboard	
Paper	
Glass	
Plastic	
Aluminum	
Steel	
Other (specify with container #)	



### 25. Do you have a 10th drop-off site? \*

• Yes

O No

### 26. Drop-off Site 10

If you have a similar drop-off location, please fill out one drop-off and add the addresses to the comment box below. If easier, please email an excel file or list of drop-offs with the following information to your student representative.

	Response	
Location Name		
Address		
City		
Open Hours (i.e. M-F, 24/7, specific days)		
Operating Status (supervised or unsupervised)		
Collection Method (drive-through, trailers, dumpsters)		
Estimated # of Customer Weekly Visits		
Hauler (who provides service – SWMD, municipality, private hauler)		
Destination (where do recyclables go first- community recycling hub, transfer station, MRF, out- of-state)		
Commingled container at this location? No		
<ul> <li>Yes (Specify number of commingled containers at this site)</li> </ul>		

Source-separated container(s) at this location?

#### Number of Containers

Cardboard	
Paper	
Glass	
Plastic	
Aluminum	
Steel	
Other (specify with container #)	

#### Comments

27. Do you have an 11th drop-off site? \*

- O Yes
- O No

### 28. Drop-off Site 11

If you have a similar drop-off location, please fill out one drop-off and add the addresses to the comment box below.

If easier, please email an excel file or list of drop-offs with the following information to your student representative.

		Response
Location Name		
Address		
City		
Open Hours (i.e. M-F, 24/7, specific days)		
Operating Status (supervised or unsupervise	ed)	
Collection Method (drive-through, trailers, d	lumpsters)	
Estimated # of Customer Weekly V	′isits	
Hauler (who provides service – SWMD, municipal	ity, private hauler)	
Destination (where do recyclables go first- community recycling h of-state)	ub, transfer station, MRF, out-	
Commingled container at this location No	on?	
• Yes (Specify number of commin	gled containers at this s	ite)
Source-separated container(s) at thi	s location?	
	Number of Containers	
Cardboard		)
Paper		
Glass		)
Plastic		

Aluminum	
Steel	
Other (specify with container #)	
Comments	

29. Do you have a **12th** drop-off site? \*

- O Yes
- O No

### 30. Drop-off Site 12

If you have a similar drop-off location, please fill out one drop-off and add the addresses to the comment box below.

If easier, please email an excel file or list of drop-offs with the following information to your student representative.

	Response
Location Name	
Address	
City	
Open Hours (i.e. M-F, 24/7, specific days)	
Operating Status (supervised or unsupervised)	

Collection Method (drive-through, trailers, dumpsters)

### Estimated # of Customer Weekly Visits

Hauler (who provides service - SWMD, municipality, private hauler)

#### Destination

(where do recyclables go first- community recycling hub, transfer station, MRF, out-of-state)

#### Commingled container at this location?

- O No
- Yes (Specify number of commingled containers at this site)

#### Source-separated container(s) at this location?

### Number of Containers

Cardboard	
Paper	
Glass	
Plastic	
Aluminum	
Steel	
Other (specify with container #)	

### 31. Do you have a 13th drop-off site? \*

- O Yes
- O No

### 32. Drop-off Site 13

If you have a similar drop-off location, please fill out one drop-off and add the addresses to the comment box below. If easier, please email an excel file or list of drop-offs with the following information to your student representative.

General

Response

Location Name	
Address	
City	
Open Hours (i.e. M-F, 24/7, specific days)	
Operating Status (supervised or unsupervised)	
Collection Method (drive-through, trailers, dumpsters)	
Estimated # of Customer Weekly Visits	
Hauler (who provides service – SWMD, municipality, private hauler)	
Destination (where do recyclables go first- community recycling hub, transfer station, MRF, out- of-state)	

#### Commingled container at this location?

₩

• Yes (Specify number of commingled containers at this site)

### Source-separated container(s) at this location?

Number of ContainersCardboardPaperGlassPlasticAluminumSteelOther (specify with container #)

33.	Do	you	have a	a <b>14th</b>	drop	-off	site?	*
-----	----	-----	--------	---------------	------	------	-------	---

- O Yes
- O No

### 34. Drop-off Site 14

If you have a similar drop-off location, please fill out one drop-off and add the addresses to the comment box below.

If easier, please email an excel file or list of drop-offs with the following information to your student representative.

		Response
Location Name		
Address		
City		
Open Hours (i.e. M-F, 24/7, specific days)		
Operating Status (supervised or unsupervise	ed)	
Collection Method (drive-through, trailers, c	lumpsters)	
Estimated # of Customer Weekly V	/isits	
Hauler (who provides service – SWMD, municipal	ity, private hauler)	
Destination (where do recyclables go first- community recycling h of-state)	ub, transfer station, MRF, out-	
Commingled container at this location No	on?	
• Yes (Specify number of commin	gled containers at this si	te)
Source-separated container(s) at thi	s location?	
	Number of Containers	
Cardboard		
Paper		

Glass	
Plastic	
Aluminum	
Steel	
Other (specify with container #)	

### Comments

### 35. Do you have a 15th drop-off site? \*

- O Yes
- O No

### 36. Drop-off Site 15

If you have a similar drop-off location, please fill out one drop-off and add the addresses to the comment box below. If easier, please email an excel file or list of drop-offs with the following information to your student representative.

General	
	Response
Location Name	
Address	
City	

Open Hours (i.e. M-F, 24/7, specific days)

Operating Status (supervised or unsupervised)

Collection Method (drive-through, trailers, dumpsters)

Estimated # of Customer Weekly Visits

 $Hauler \ (\mbox{who provides service} - \mbox{SWMD}, \ \mbox{municipality}, \ \mbox{private hauler})$ 

#### Destination

(where do recyclables go first- community recycling hub, transfer station, MRF, out of-state)

	_
-	

#### Commingled container at this location?

- O No
- Yes (Specify number of commingled containers at this site)

#### Source-separated container(s) at this location?

Cardboard	
Paper	
Glass	
Plastic	
Aluminum	
Steel	
Other (specify with container #)	

Number of Containers

## 37. Do you have a 16th drop-off site? \*

- O Yes
- O No

### 38. Drop-off Site 16

If you have a similar drop-off location, please fill out one drop-off and add the addresses to the comment box below.

If easier, please email an excel file or list of drop-offs with the following information to your student representative.

Location Name	
Address	
City	
Open Hours (i.e. M-F, 24/7, specific days)	
Operating Status (supervised or unsupervised)	
Collection Method (drive-through, trailers, dumpsters)	
Estimated # of Customer Weekly Visits	
Hauler (who provides service – SWMD, municipality, private hauler)	
Destination	

#### Commingled container at this location?

- O No
- Yes (Specify number of commingled containers at this site)

Source-separated container(s) at this location?

	Number of Containers
Cardboard	
Paper	
Glass	
Plastic	
Aluminum	
Steel	
Other (specify with container #)	

### 39. Do you have a 17th drop-off site? \*

- O Yes
- O No

### 40. Drop-off Site 17

If you have a similar drop-off location, please fill out one drop-off and add the addresses to the comment box below.

If easier, please email an excel file or list of drop-offs with the following information to your student representative.

General		
		Response
Location Name		
Address		
City		
Open Hours (i.e. M-F, 24/7, specific days)		
Operating Status (supervised or unsupervise	ed)	
Collection Method (drive-through, trailers, c	Jumpsters)	
Estimated # of Customer Weekly V	/isits	
Hauler (who provides service – SWMD, municipal	lity, private hauler)	
Destination (where do recyclables go first- community recycling h of-state)	ub, transfer station, MRF, out-	
Commingled container at this location No	on?	
<ul> <li>Yes (Specify number of commin</li> </ul>	gled containers at this s	te)
Source-separated container(s) at the	is location?	
	Number of Containers	
Cardboard		)
Paper		
Glass		)
Plastic		

Aluminum	
Steel	
Other (specify with container #)	
Comments	

41. Do you have an 18th drop-off site? \*

- O Yes
- O No

### 42. Drop-off Site 18

If you have a similar drop-off location, please fill out one drop-off and add the addresses to the comment box below.

If easier, please email an excel file or list of drop-offs with the following information to your student representative.

### General

#### Response

Location Name	
Address	
City	
Open Hours (i.e. M-F, 24/7, specific days)	

Operating Status (supervised or unsupervise		
Collection Method (drive-through, trailers, d		
Estimated # of Customer Weekly Visits		
Hauler (who provides service – SWMD, municipali		
Destination (where do recyclables go first- community recycling hub, transfer station, MRF, out- of-state)		
Commingled container at this location No	on?	
<ul> <li>Yes (Specify number of commin</li> </ul>	gled containers at this sit	e)
Source-separated container(s) at thi	s location?	
	Number of Containers	
Cardboard		
Paper		
Glass		
Plastic		
Aluminum		
Steel		
Other (specify with container #)		
Comments		

## 43. Do you have a 19th drop-off site? \*

- O Yes
- O No

## 44. Drop-off Site 19

If you have a similar drop-off location, please fill out one drop-off and add the addresses to the comment box below. If easier, please email an excel file or list of drop-offs with the following information to your student representative.

General

Location Name	
Address	
City	
Open Hours (i.e. M-F, 24/7, specific days)	
Operating Status (supervised or unsupervised)	
Collection Method (drive-through, trailers, dumpsters)	
Estimated # of Customer Weekly Visits	
Hauler (who provides service – SWMD, municipality, private hauler)	
Destination (where do recyclables go first- community recycling hub, transfer station, MRF, out- of-state)	

Response

Commingled	container	at this	location?
Commingieu	container	atuns	iocalion:


- O No
- Yes (Specify number of commingled containers at this site)

Source-separated container(s) at this location?

Number of Containers

Cardboard	
Paper	
Glass	
Plastic	
Aluminum	
Steel	
Other (specify with container #)	

#### Comments



## 45. Do you have a 20th drop-off site? \*

- O Yes
- O No

## 46. Drop-off Site 20

If you have a similar drop-off location, please fill out one drop-off and add the addresses to the comment box below. If easier, please email an excel file or list of drop-offs with the following information to your student representative.

#### General

	Response
Location Name	
Address	
City	
Open Hours (i.e. M-F, 24/7, specific days)	
Operating Status (supervised or unsupervised)	
Collection Method (drive-through, trailers, dumpsters)	
Estimated # of Customer Weekly Visits	
Hauler (who provides service – SWMD, municipality, private hauler)	
Destination (where do recyclables go first- community recycling hub, transfer station, MRF, out- of-state)	

### Commingled container at this location?

О No

Yes (Specify number of commingled containers at this site) 0

Source-separated container(s) at this location?

Number of Containers

Cardboard

Paper

### Comments

## 47. More Drop-offs

Do you have more drop-offs to report? \*

- Yes
- O No

### Please list your additional drop-off sites

### Curbside Programs your SWMD is responsible for implementing

## 48. Curbside Program Total Recycling Statistics

Response

2019 Total Curbside Recycling Program Tons:	
2019 Total Curbside Recycling Program Cost to District:	

## 49. Curbside Program 1

which your SWMD is responsible for implementing

General

	Response
Community (City, town, neighborhood)	
Type of Service (i.e. Automatic, Opt-in, subscription, bundled with trash pick-up)	
Cost (monthly charge per household)	
Total Households in Service Area	
Number of Household Recycling Accounts	
Frequency of Collection (wkly, bi-wkly, other)	
Hauler (who provides service – SWMD, municipality, private hauler)	
Destination (where do recyclables go first- community recycling hub, transfer station, MRF, out- of-state)	

- Trash 95-96 gallon Cart
- Trash 64-65 gallon Cart
- Trash 32 gallon Cart
- Trash Bags

- Recycle 95-96 gallon Cart
- Recycle 64-65 gallon Cart
- Recycle 32 gallon Cart
- Recycle Bags
- 18-22 gallon bin/tote
- Volume-based Options
- □ Other:

Commingled or source-separated recycling at curb?

- Commingled
- □ Source-separated containers

### Comments

50. Is there another curbside program in your district's service area? \*

- O Yes
- O No

## 51. Curbside Program 2

General

Community (City, town, neighborhood)	
Type of Service (i.e. Automatic, Opt-in, subscription, bundled with trash pick-up)	
Cost (monthly charge per household)	
Total Households in Service Area	
Number of Household Recycling Accounts	
Frequency of Collection (wkly, bi-wkly, other)	
Hauler (who provides service – SWMD, municipality, private hauler)	
Destination (where do recyclables go first- community recycling hub, transfer station, MRF, out- of-state)	

- □ Trash 95-96 gallon Cart
- Trash 64-65 gallon Cart
- Trash 32 gallon Cart
- Trash Bags
- Recycle 95-96 gallon Cart
- Recycle 64-65 gallon Cart
- Recycle 32 gallon Cart
- Recycle Bags
- □ 18-22 gallon bin/tote
- Volume-based Options
- Other:

Commingled or source-separated recycling at curb?

- Commingled
- □ Source-separated containers

### Comments

52. Is there a 3rd curbside program in your district's service area? \*

- O Yes
- O No

## 53. Curbside Program 3

General

	Response
Community (City, town, neighborhood)	
Type of Service (i.e. Automatic, Opt-in, subscription, bundled with trash pick-up)	
Cost (monthly charge per household)	
Total Households in Service Area	
Number of Household Recycling Accounts	
Frequency of Collection (wkly, bi-wkly, other)	
Hauler (who provides service – SWMD, municipality, private hauler)	

### Destination

(where do recyclables go first- community recycling hub, transfer station, MRF, outof-state)

### **Container Types**

- Trash 95-96 gallon Cart
- Trash 64-65 gallon Cart
- Trash 32 gallon Cart
- Trash Bags
- Recycle 95-96 gallon Cart
- Recycle 64-65 gallon Cart
- Recycle 32 gallon Cart
- Recycle Bags
- □ 18-22 gallon bin/tote
- Volume-based Options
- Other:

Commingled or source-separated recycling at curb?

- Commingled
- Source-separated containers

### Comments

54. Is there a 4th curbside program in your district's service area? \*

- O Yes
- O No

## 55. Curbside Program 4

General

	response
Community (City, town, neighborhood)	
Type of Service (i.e. Automatic, Opt-in, subscription, bundled with trash pick-up)	
Cost (monthly charge per household)	
Total Households in Service Area	
Number of Household Recycling Accounts	
Frequency of Collection (wkly, bi-wkly, other)	
Hauler (who provides service – SWMD, municipality, private hauler)	
Destination (where do recyclables go first- community recycling hub, transfer station, MRF, out- of-state)	

Deenenee

- Trash 95-96 gallon Cart
- Trash 64-65 gallon Cart
- Trash 32 gallon Cart
- Trash Bags
- Recycle 95-96 gallon Cart
- Recycle 64-65 gallon

Cart

- Recycle 32 gallon Cart
- Recycle Bags
- □ 18-22 gallon bin/tote
- Volume-based Options
- Other:

Commingled or source-separated recycling at curb?

- Commingled
- □ Source-separated containers

### Comments

56. Is there a 5th curbside program in your district's service area? \*

- O Yes
- O No

## 57. Curbside Program 5

General

### Response

Community (City, town, neighborhood)

Type of Service (i.e. Automatic, Opt-in, subscription, bundled with trash

Cost (monthly charge per household)

Total Households in Service Area

Number of Household Recycling Accounts

Frequency of Collection (wkly, bi-wkly, other)

 $Hauler ({\it who provides service-SWMD, municipality, private hauler})$ 

#### Destination

(where do recyclables go first- community recycling hub, transfer station, MRF, outof-state)

### **Container Types**

- Trash 95-96 gallon Cart
- Trash 64-65 gallon Cart
- Trash 32 gallon Cart
- Trash Bags
- Recycle 95-96 gallon Cart
- Recycle 64-65 gallon Cart
- Recycle 32 gallon Cart
- Recycle Bags
- □ 18-22 gallon bin/tote
- □ Volume-based Options
- □ Other:

Commingled or source-separated recycling at curb?

- □ Source-separated containers

### Comments

58. Is there a 6th curbside program in your district's service area? \*

- Yes
- O No

## 59. Curbside Program 6

General

	Response
Community (City, town, neighborhood)	
Type of Service (i.e. Automatic, Opt-in, subscription, bundled with trash pick-up)	
Cost (monthly charge per household)	
Total Households in Service Area	
Number of Household Recycling Accounts	
Frequency of Collection (wkly, bi-wkly, other)	
Hauler (who provides service – SWMD, municipality, private hauler)	
Destination (where do recyclables go first- community recycling hub, transfer station, MRF, out- of-state)	

**Container Types** 

- Trash 95-96 gallon Cart
- □ Trash 64-65 gallon Cart
- Trash 32 gallon Cart
- Trash Bags
- Recycle 95-96 gallon Cart
- Recycle 64-65 gallon Cart
- Recycle 32 gallon Cart
- Recycle Bags
- 18-22 gallon bin/tote
- □ Volume-based Options
- Other:
- Commingled or source-separated recycling at curb?
- Commingled
- □ Source-separated containers

#### Comments

60. Is there a 7th curbside program in your district's service area? \*

- O Yes
- O No

## 61. Curbside Program 7

General

	Response
Community (City, town, neighborhood)	
Type of Service (i.e. Automatic, Opt-in, subscription, bundled with trash pick-up)	
Cost (monthly charge per household)	
Total Households in Service Area	
Number of Household Recycling Accounts	
Frequency of Collection (wkly, bi-wkly, other)	
Hauler (who provides service – SWMD, municipality, private hauler)	
Destination (where do recyclables go first- community recycling hub, transfer station, MRF, out- of-state)	

- Trash 95-96 gallon Cart
- Trash 64-65 gallon Cart
- Trash 32 gallon Cart
- Trash Bags
- Recycle 95-96 gallon Cart
- Recycle 64-65 gallon

Cart

- Recycle 32 gallon Cart
- Recycle Bags
- □ 18-22 gallon bin/tote
- Volume-based Options
- Other:

Commingled or source-separated recycling at curb?

- Commingled
- □ Source-separated containers

### Comments

62. Is there an 8th curbside program in your district's service area? \*

- O Yes
- O No

## 63. Curbside Program 8

General

### Response

Community (City, town, neighborhood)

Type of Service (i.e. Automatic, Opt-in, subscription, bundled with trash

Cost (monthly charge per household)

Total Households in Service Area

Number of Household Recycling Accounts

Frequency of Collection (wkly, bi-wkly, other)

 $Hauler ({\it who provides service-SWMD, municipality, private hauler})$ 

#### Destination

(where do recyclables go first- community recycling hub, transfer station, MRF, outof-state)

### **Container Types**

- Trash 95-96 gallon Cart
- Trash 64-65 gallon Cart
- Trash 32 gallon Cart
- Trash Bags
- Recycle 95-96 gallon Cart
- Recycle 64-65 gallon Cart
- Recycle 32 gallon Cart
- Recycle Bags
- □ 18-22 gallon bin/tote
- □ Volume-based Options
- □ Other:

Commingled or source-separated recycling at curb?

- □ Source-separated containers

### Comments

64. Is there a 9th curbside program in your district's service area? \*

- Yes
- O No

## 65. Curbside Program 9

General

	Response
Community (City, town, neighborhood)	
Type of Service (i.e. Automatic, Opt-in, subscription, bundled with trash pick-up)	
Cost (monthly charge per household)	
Total Households in Service Area	
Number of Household Recycling Accounts	
Frequency of Collection (wkly, bi-wkly, other)	
Hauler (who provides service – SWMD, municipality, private hauler)	
Destination (where do recyclables go first- community recycling hub, transfer station, MRF, out- of-state)	

**Container Types** 

- Trash 95-96 gallon Cart
- □ Trash 64-65 gallon Cart
- Trash 32 gallon Cart
- Trash Bags
- Recycle 95-96 gallon Cart
- Recycle 64-65 gallon Cart
- Recycle 32 gallon Cart
- Recycle Bags
- 18-22 gallon bin/tote
- □ Volume-based Options
- Other:
- Commingled or source-separated recycling at curb?
- Commingled
- □ Source-separated containers

#### Comments

66. Is there a 10th curbside program in your district's service area? \*

- Yes
- O No

## 67. Curbside Program 10

General

	Response
Community (City, town, neighborhood)	
Type of Service (i.e. Automatic, Opt-in, subscription, bundled with trash pick-up)	
Cost (monthly charge per household)	
Total Households in Service Area	
Number of Household Recycling Accounts	
Frequency of Collection (wkly, bi-wkly, other)	
Hauler (who provides service – SWMD, municipality, private hauler)	
Destination (where do recyclables go first- community recycling hub, transfer station, MRF, out- of-state)	

- Trash 95-96 gallon Cart
- Trash 64-65 gallon Cart
- Trash 32 gallon Cart
- Trash Bags
- Recycle 95-96 gallon Cart
- Recycle 64-65 gallon

Cart

- Recycle 32 gallon Cart
- Recycle Bags
- □ 18-22 gallon bin/tote
- Volume-based Options
- Other:

Commingled or source-separated recycling at curb?

- Commingled
- □ Source-separated containers

#### Comments

68. Is there an 11th curbside program in your district's service area? \*

- O Yes
- O No

## 69. Curbside Program 11

General

### Response

Community (City, town, neighborhood)

Type of Service (i.e. Automatic, Opt-in, subscription, bundled with trash

Cost (monthly charge per household)

Total Households in Service Area

Number of Household Recycling Accounts

Frequency of Collection (wkly, bi-wkly, other)

 $Hauler ({\it who provides service-SWMD, municipality, private hauler})$ 

#### Destination

(where do recyclables go first- community recycling hub, transfer station, MRF, outof-state)

### **Container Types**

- Trash 95-96 gallon Cart
- Trash 64-65 gallon Cart
- Trash 32 gallon Cart
- Trash Bags
- Recycle 95-96 gallon Cart
- Recycle 64-65 gallon Cart
- Recycle 32 gallon Cart
- Recycle Bags
- □ 18-22 gallon bin/tote
- □ Volume-based Options
- □ Other:

Commingled or source-separated recycling at curb?

- □ Source-separated containers

## Comments

70. Is there a 12th curbside program in your district's service area? \*

- O Yes
- O No

# 71. Curbside Program 12

General

Response

**Container Types** 

- Trash 95-96 gallon Cart
- □ Trash 64-65 gallon Cart
- Trash 32 gallon Cart
- Trash Bags
- Recycle 95-96 gallon Cart
- Recycle 64-65 gallon Cart
- Recycle 32 gallon Cart
- Recycle Bags
- 18-22 gallon bin/tote
- □ Volume-based Options
- Other:
- Commingled or source-separated recycling at curb?
- Commingled
- □ Source-separated containers

#### Comments

72. Is there a 13th curbside program in your district's service area? \*

- O Yes
- O No

## 73. Curbside Program 13

General

	Response
Community (City, town, neighborhood)	
Type of Service (i.e. Automatic, Opt-in, subscription, bundled with trash pick-up)	
Cost (monthly charge per household)	
Total Households in Service Area	
Number of Household Recycling Accounts	
Frequency of Collection (wkly, bi-wkly, other)	
Hauler (who provides service – SWMD, municipality, private hauler)	
Destination (where do recyclables go first- community recycling hub, transfer station, MRF, out- of-state)	

- Trash 95-96 gallon Cart
- Trash 64-65 gallon Cart
- Trash 32 gallon Cart
- Trash Bags
- Recycle 95-96 gallon Cart
- Recycle 64-65 gallon

Cart

- Recycle 32 gallon Cart
- Recycle Bags
- □ 18-22 gallon bin/tote
- Volume-based Options
- Other:

Commingled or source-separated recycling at curb?

- Commingled
- □ Source-separated containers

### Comments

74. Is there a 14th curbside program in your district's service area? \*

- O Yes
- O No

## 75. Curbside Program 14

General

### Response

Community (City, town, neighborhood)

Type of Service (i.e. Automatic, Opt-in, subscription, bundled with trash

Cost (monthly charge per household)

Total Households in Service Area

Number of Household Recycling Accounts

Frequency of Collection (wkly, bi-wkly, other)

 $Hauler ({\it who provides service-SWMD, municipality, private hauler})$ 

#### Destination

(where do recyclables go first- community recycling hub, transfer station, MRF, outof-state)

### **Container Types**

- Trash 95-96 gallon Cart
- Trash 64-65 gallon Cart
- Trash 32 gallon Cart
- Trash Bags
- Recycle 95-96 gallon Cart
- Recycle 64-65 gallon Cart
- Recycle 32 gallon Cart
- Recycle Bags
- □ 18-22 gallon bin/tote
- □ Volume-based Options
- □ Other:

Commingled or source-separated recycling at curb?

- □ Source-separated containers

### Comments

76. Is there a 15th curbside program in your district's service area? \*

- O Yes
- O No

# 77. Curbside Program 15

General

	Response
Community (City, town, neighborhood)	
Type of Service (i.e. Automatic, Opt-in, subscription, bundled with trash pick-up)	
Cost (monthly charge per household)	
Total Households in Service Area	
Number of Household Recycling Accounts	
Frequency of Collection (wkly, bi-wkly, other)	
Hauler (who provides service – SWMD, municipality, private hauler)	
Destination (where do recyclables go first- community recycling hub, transfer station, MRF, out- of-state)	

**Container Types** 

- Trash 95-96 gallon Cart
- □ Trash 64-65 gallon Cart
- Trash 32 gallon Cart
- Trash Bags
- Recycle 95-96 gallon Cart
- Recycle 64-65 gallon Cart
- Recycle 32 gallon Cart
- Recycle Bags
- 18-22 gallon bin/tote
- □ Volume-based Options
- Other:
- Commingled or source-separated recycling at curb?
- Commingled
- □ Source-separated containers

#### Comments

78. Is there a 16th curbside program in your district's service area? \*

- O Yes
- O No

## 79. Curbside Program 16

General

	Response
Community (City, town, neighborhood)	
Type of Service (i.e. Automatic, Opt-in, subscription, bundled with trash pick-up)	
Cost (monthly charge per household)	
Total Households in Service Area	
Number of Household Recycling Accounts	
Frequency of Collection (wkly, bi-wkly, other)	
Hauler (who provides service – SWMD, municipality, private hauler)	
Destination (where do recyclables go first- community recycling hub, transfer station, MRF, out- of-state)	

- Trash 95-96 gallon Cart
- Trash 64-65 gallon Cart
- Trash 32 gallon Cart
- Trash Bags
- Recycle 95-96 gallon Cart
- Recycle 64-65 gallon

Cart

- Recycle 32 gallon Cart
- Recycle Bags
- □ 18-22 gallon bin/tote
- Volume-based Options
- Other:

Commingled or source-separated recycling at curb?

- Commingled
- □ Source-separated containers

### Comments

80. Is there a 17th curbside program in your district's service area? \*

- O Yes
- O No

## 81. Curbside Program 17

General

### Response

Community (City, town, neighborhood)

Type of Service (i.e. Automatic, Opt-in, subscription, bundled with trash

Cost (monthly charge per household)

Total Households in Service Area

Number of Household Recycling Accounts

Frequency of Collection (wkly, bi-wkly, other)

 $Hauler ({\it who provides service-SWMD, municipality, private hauler})$ 

#### Destination

(where do recyclables go first- community recycling hub, transfer station, MRF, outof-state)

### **Container Types**

- Trash 95-96 gallon Cart
- Trash 64-65 gallon Cart
- Trash 32 gallon Cart
- Trash Bags
- Recycle 95-96 gallon Cart
- Recycle 64-65 gallon Cart
- Recycle 32 gallon Cart
- Recycle Bags
- □ 18-22 gallon bin/tote
- □ Volume-based Options
- □ Other:

Commingled or source-separated recycling at curb?

- □ Source-separated containers

### Comments

82. Is there an 18th curbside program in your district's service area? \*

- O Yes
- O No

# 83. Curbside Program 18

General

	Response
Community (City, town, neighborhood)	
Type of Service (i.e. Automatic, Opt-in, subscription, bundled with trash pick-up)	
Cost (monthly charge per household)	
Total Households in Service Area	
Number of Household Recycling Accounts	
Frequency of Collection (wkly, bi-wkly, other)	
Hauler (who provides service – SWMD, municipality, private hauler)	
Destination (where do recyclables go first- community recycling hub, transfer station, MRF, out- of-state)	

**Container Types** 

- Trash 95-96 gallon Cart
- □ Trash 64-65 gallon Cart
- Trash 32 gallon Cart
- Trash Bags
- Recycle 95-96 gallon Cart
- Recycle 64-65 gallon Cart
- Recycle 32 gallon Cart
- Recycle Bags
- 18-22 gallon bin/tote
- □ Volume-based Options
- Other:
- Commingled or source-separated recycling at curb?
- Commingled
- □ Source-separated containers

#### Comments

84. Is there a 19th curbside program in your district's service area? \*

- Yes
- O No

## 85. Curbside Program 19

General

	Response
Community (City, town, neighborhood)	
Type of Service (i.e. Automatic, Opt-in, subscription, bundled with trash pick-up)	
Cost (monthly charge per household)	
Total Households in Service Area	
Number of Household Recycling Accounts	
Frequency of Collection (wkly, bi-wkly, other)	
Hauler (who provides service – SWMD, municipality, private hauler)	
Destination (where do recyclables go first- community recycling hub, transfer station, MRF, out- of-state)	

- Trash 95-96 gallon Cart
- Trash 64-65 gallon Cart
- Trash 32 gallon Cart
- Trash Bags
- Recycle 95-96 gallon Cart
- Recycle 64-65 gallon

Cart

- Recycle 32 gallon Cart
- Recycle Bags
- □ 18-22 gallon bin/tote
- Volume-based Options
- Other:

Commingled or source-separated recycling at curb?

- Commingled
- □ Source-separated containers

#### Comments

86. Is there a 20th curbside program in your district's service area? \*

- O Yes
- O No

## 87. Curbside Program 20

General

### Response

Community (City, town, neighborhood)

Type of Service (i.e. Automatic, Opt-in, subscription, bundled with trash

Cost (monthly charge per household)

Total Households in Service Area

Number of Household Recycling Accounts

Frequency of Collection (wkly, bi-wkly, other)

 $Hauler ({\it who provides service-SWMD, municipality, private hauler})$ 

#### Destination

(where do recyclables go first- community recycling hub, transfer station, MRF, outof-state)

#### **Container Types**

- Trash 95-96 gallon Cart
- Trash 64-65 gallon Cart
- Trash 32 gallon Cart
- Trash Bags
- Recycle 95-96 gallon Cart
- Recycle 64-65 gallon Cart
- Recycle 32 gallon Cart
- Recycle Bags
- □ 18-22 gallon bin/tote
- □ Volume-based Options
- □ Other:

Commingled or source-separated recycling at curb?

- □ Source-separated containers

#### Comments

88. More Curbside Programs

Do you have more curbside programs to report? \*

- O Yes
- O No

Please list your additional curbside programs

## Commercial Recycling Programs your SWMD is responsible for implementing

89. Commercial Recycling Program 1 which your SWMD is responsible for implementing	
General	
	Response
Service Area (county-wide, cities, multi-county)	
Type of Program (drop-off, collection)	

IVIATERIAI I YPE (cardboard, commingled)

#### Number of Commercial Recycling Accounts

Frequency of Collection (wkly, bi-wkly, other)

Hauler (who provides service – SWMD, municipality, private hauler)

#### Destination

(where do recyclables go first- community recycling hub, transfer station, MRF, outof-state)

### Container Types

- □ Wheeled Carts
- Dumpsters
- Roll-offs
- □ Other:

Commingled or source-separated recycling container(s)?

- Commingled containers
- □ Source-separated containers

90. Is there another commercial program in your district? \*

- O Yes
- O No

## 91. Commercial Recycling Program 2

General

	Response
Service Area (county-wide, cities, multi-county)	
Type of Program (drop-off, collection)	
Material Type (cardboard, commingled)	
Number of Commercial Recycling Accounts	
Frequency of Collection (wkly, bi-wkly, other)	
Hauler (who provides service – SWMD, municipality, private hauler)	
<b>Destination</b> (where do recyclables go first- community recycling hub, transfer station, MRF, out- of-state)	

## Container Types

- □ Wheeled Carts
- Dumpsters
- □ Roll-offs
- Other:

Commingled or source-separated recycling container(s)?

Commingled containers

## □ Source-separated containers

#### Comments

92. Is there a 3rd commercial program in your district? \*

- O Yes
- O No

## 93. Commercial Recycling Program 3

#### General

	Response
Service Area (county-wide, cities, multi-county)	
Type of Program (drop-off, collection)	
Material Type (cardboard, commingled)	
Number of Commercial Recycling Accounts	
Frequency of Collection (wkly, bi-wkly, other)	
Hauler (who provides service – SWMD, municipality, private hauler)	
Destination (where do recyclables go first- community recycling hub, transfer station, MRF, out- of-state)	

#### Container Types

- □ Wheeled Carts
- Dumpsters
- □ Roll-offs
- Other:

Commingled or source-separated recycling container(s)?

- Commingled containers
- □ Source-separated containers

#### Comments

94. Is there a 4th commercial program in your district? \*

- O Yes
- O No

## 95. Commercial Recycling Program 4

General

#### Response

Service Area (county-wide, cities, multi-county)

Type of Program (drop-off, collection)

IVIATERIAI I YPE (cardboard, commingled)

#### Number of Commercial Recycling Accounts

Frequency of Collection (wkly, bi-wkly, other)

Hauler (who provides service – SWMD, municipality, private hauler)

#### Destination

(where do recyclables go first- community recycling hub, transfer station, MRF, outof-state)

### Container Types

- □ Wheeled Carts
- Dumpsters
- Roll-offs
- □ Other:

Commingled or source-separated recycling container(s)?

- Commingled containers
- □ Source-separated containers

96. Is there a 5th commercial program in your district? \*

- O Yes
- O No

## 97. Commercial Recycling Program 5

General

	Response
Service Area (county-wide, cities, multi-county)	
Type of Program (drop-off, collection)	
Material Type (cardboard, commingled)	
Number of Commercial Recycling Accounts	
Frequency of Collection (wkly, bi-wkly, other)	
Hauler (who provides service – SWMD, municipality, private hauler)	
Destination (where do recyclables go first- community recycling hub, transfer station, MRF, out- of-state)	

## Container Types

- □ Wheeled Carts
- Dumpsters
- Roll-offs
- Other:

Commingled or source-separated recycling container(s)?

Commingled containers

#### └── Source-separated containers

#### Comments

## 98. More Commercial Programs

Do you have more commercial programs to report? \*

• Yes

O No

Please list your additional commercial programs

Organics Collection Programs your SWMD is responsible for implementing

## 99. Organics Collections

- Brush Collection for Mulch
- Brush Collection for Compost Facility
- Leaf Collection for Compost Facility
- Leaf Collection for Placement on Fields (Field Spread)
- □ Yard Waste Drop-off
- Other Write In (Required)

## Special Waste / Other Collection Programs your SWMD is responsible for implementing

100. Special Waste / Other Collections	
E-waste Collection	
Appliance Collection	
Used Oil Collection	
Household Hazardous Waste Collection (HHW)	
Tire Collection	
Reuse Collection - Write in Items Collected (Required)	*
Other - Write In (Required)	*

#### **Education and Outreach**

101. <b>Part 3 - Education and Outreach</b> Has your SWMD executed any of the following initiatives?	
Recycling Education Campaign	
Contamination Audit (carts, bins, provided feedback)	
Public Advertisements (radio, flyers, etc)	
District Website	
Educational Presentations (students, civic groups, etc.)	
Other - Write In (Required)	
	*
Other - Write In (Required)	
	*

102. List challenges such as contamination concerns, recycling education initiatives, etc.

Other Programs/Questions

# 103. Part 4 - Other recycling programs in your SWMD but not implemented/operated by the SWMD

(i.e. programs run by communities and not run/implemented by the SWMD)

	Community/Organization Name (city, neighborhood association)	Type of program (curbside, drop-off, other)	Contact Name	Contact Phone Number	Contact Email
1					
2					
3					
4					
5					
6					
7					
8					
9					
10					

104. Are there additional recycling programs in your SWMD but not implemented by the SWMD? \*

- O Yes
- O No


# 105. Additional - Other recycling programs in your SWMD but not implemented/operated by the SWMD

(i.e. programs run by communities and not run/implemented by the SWMD)

	Community/Organization Name (city, neighborhood association)	Type of program (curbside, drop-off, other)	Contact Name	Contact Phone Number	Contact Email
11					
12					
13					
14					
15					
16					
17					
18					
19					
20					

## 106. Part 5 - Areas in your SWMD with limited access to recycling programs

Please include the city or community(s) which do not have either a recycling dropoff or curbside program less than 5 miles away for residential use.



## 107. Part 6 - Waste/recycling hauling, drop-off, processing services available in SWMD service area as offered by private companies

	Company/Organization Name	Service sector (residential, commercial, institutional, industrial)	Type of service (recycling, trash, other)	Contact Name	Contact Phone Number	Contact Email
1						
2						
3						
4						
5						
6						
7						
8						
9						
10						


108. Are there additional waste/recycling hauling, drop-off, processing services available in SWMD service area as offered by private companies? \*

- O Yes
- O No

# 109. Additional waste/recycling hauling, drop-off, processing services available in SWMD service area as offered by private companies

	Company/Organization Name	Service sector (residential, commercial, institutional, industrial)	Type of service (recycling, trash, other)	Contact Name	Contact Phone Number	Contact Email
11						
12						
13						
14						
15						
16						
17						
18						
19						
20						

## 110. Part 7 - Comments:



## **Appendix B**

## 2019 Community Recycling Survey







## 2019 Community Recycling Survey

## 1. Part 1 - General Information \*

	Response
City/Community Name: *	
Mailing Address: *	
Contact Name: *	
Email Address: *	
Phone Number: *	
Website: *	

## 2. Staff Employed by the Community

Number of Employees	Comments

#### **Community Programs**

3. Part 2 - What types of recycling programs is your community responsible for implementing? (please check all that apply) \*

- Drop-off Recycling Program
- □ Curbside Recycling Collection Programs
- Commercial Recycling Collection Program
- Organics Collection Programs
- □ Special Waste / Other Collection Programs
- □ None of the Above

# 4. Is your community responsible for implementing any of the following trash programs?

- Curbside trash collection
- Drop-off trash program
- Commercial trash collection

### Drop-off Programs your Community is Responsible for Implementing

## 5. Drop-off Recycling Program Statistics

	Response
2019 Total Drop-off Recycling Program Tons:	
2019 Total Drop-off Recycling Program Cost to Community:	

## 6. Have many drop-off locations is your community responsible for?

Number of Sites

## 7. Drop-off Site 1

If easier, please email an Excel file or list of drop-offs with the following information to your student representative.

General	
	Response
Location Name	
Address	
City	
Open Hours (i.e. M-F, 24/7, specific days)	
On exerting a Otation	

Operating Status (supervised or unsupervised)	
Collection Method (drive-through, trailers, dumpsters)	
Estimated # of Customer Weekly Visits	
Hauler (who provides service - SWMD, municipality, private hauler)	
Destination (where do recyclables go first- community recycling hub, transfer station, MRF, out- of-state)	

## Commingled container at this location?

- O No
- Yes (Specify number of commingled containers at this site)

#### Source-separated container(s) at this location?

	Number of Containers
Cardboard	
Paper	
Glass	
Plastic	
Aluminum	
Steel	
Other (specify with container #)	

## 8. Do you have a **second** drop-off site? \*

- O Yes
- O No

## 9. Drop-off Site 2

If easier, please email an Excel file or list of drop-offs with the following information to your student representative.

## General Response Location Name Address City Open Hours (i.e. M-F, 24/7, specific days) Operating Status (supervised or unsupervised) Collection Method (drive-through, trailers, dumpsters) Estimated # of Customer Weekly Visits Hauler (who provides service - SWMD, municipality, private hauler)Destination (where do recyclables go first- community recycling hub, transfer station, MRF, outof-state)

#### Commingled container at this location?

- ♥ IN0
- Yes (Specify number of commingled containers at this site)

## $Source-separated\ container(s)\ at\ this\ location?$

	Number of Containers
Cardboard	
Paper	
Glass	
Plastic	
Aluminum	
Steel	
Other (specify with container #)	

- O Yes
- O No

## 11. Drop-off Site 3

If easier, please email an Excel file or list of drop-offs with the following information to your student representative.

General

Glass

		Response
Location Name		
Address		
City		
Open Hours (i.e. M-F, 24/7, specific days)		
Operating Status (supervised or unsupervise	ed)	
Collection Method (drive-through, trailers, d	umpsters)	
Estimated # of Customer Weekly V	lisits	
Hauler (who provides service – SWMD, municipali	ty, private hauler)	
Destination (where do recyclables go first- community recycling h of-state)	ub, transfer station, MRF, out-	
Commingled container at this locatio	on?	
• Yes (Specify number of commin	gled containers at this si	ite)
Source-separated container(s) at thi	s location?	
	Number of Containers	
Cardboard		
Paper		

Plastic	
Aluminum	
Steel	
Other (specify with container #)	

## Comments

## 12. Do you have a **fouth** drop-off site? \*

- Yes
- O No

General

## 13. Drop-off Site 4

If easier, please email an Excel file or list of drop-offs with the following information to your student representative.

	Response
Location Name	
Address	
City	
Open Hours (i.e. M-F, 24/7, specific days)	

Operating Status (supervised or unsupervised)		
Collection Method (drive-through, trailers, dumpsters)		
Estimated # of Customer Weekly Visits		
Hauler (who provides service – SWMD, municipality, private hauler)		
Destination (where do recyclables go first- community recycling hub, transfer station, MRF, out- of-state)		
Commingled container at this location?		
O No		
<ul> <li>Yes (Specify number of commingled containers at this site)</li> </ul>		

## Source-separated container(s) at this location?

### Number of Containers

Cardboard	
Paper	
Glass	
Plastic	
Aluminum	
Steel	
Other (specify with container #)	

## 14. Do you have a fifth drop-off site? \*

- O Yes
- O No

## 15. Drop-off Site 5

If easier, please email an Excel file or list of drop-offs with the following information to your student representative.

General Response Location Name Address City Open Hours (i.e. M-F, 24/7, specific days) Operating Status (supervised or unsupervised) Collection Method (drive-through, trailers, dumpsters) Estimated # of Customer Weekly Visits Hauler (who provides service - SWMD, municipality, private hauler) Destination (where do recyclables go first- community recycling hub, transfer station, MRF, outof-state)

#### Commingled container at this location?


- O No
- Yes (Specify number of commingled containers at this site)

Source-separated container(s) at this location?

Number of Containers

Cardboard	
Paper	
Glass	
Plastic	
Aluminum	
Steel	
Other (specify with container #)	

#### Comments



## 16. Do you have a **sixth** drop-off site? \*

- O Yes
- O No

## 17. Drop-off Site 6

If easier, please email an Excel file or list of drop-offs with the following information to your student representative.

	Response
Location Name	
Address	
City	
Open Hours (i.e. M-F, 24/7, specific days)	
Operating Status (supervised or unsupervised)	
Collection Method (drive-through, trailers, dumpsters)	
Estimated # of Customer Weekly Visits	
Hauler (who provides service – SWMD, municipality, private hauler)	
<b>Destination</b> (where do recyclables go first- community recycling hub, transfer station, MRF, out- of-state)	
Commingled container at this location? • No	
• Yes (Specify number of commingled containers at this s	site)
Source-separated container(s) at this location?	

Number of Containers

Cardboard

Paper

Glass	
Plastic	
Aluminum	
Steel	
Other (specify with container #)	

#### Comments

## 18. Do you have a **seventh** drop-off site? \*

- O Yes
- O No

## 19. Drop-off Site 7

If easier, please email an Excel file or list of drop-offs with the following information to your student representative.

General	5
	Response
Location Name	
Address	
City	

Open Hours (i.e. M-F, 24/7, specific days)	
Operating Status (supervised or unsupervised)	
Collection Method (drive-through, trailers, dumpsters)	
Estimated # of Customer Weekly Visits	
Hauler (who provides service – SWMD, municipality, private hauler)	
Destination (where do recyclables go first- community recycling hub, transfer station, MRF, out- of-state)	

## Commingled container at this location?

- O No
- Yes (Specify number of commingled containers at this site)

#### Source-separated container(s) at this location?

## Number of Containers

Cardboard	
Paper	
Glass	
Plastic	
Aluminum	
Steel	
Other (specify with container #)	



- O Yes
- O No

## 21. Drop-off Site 8

If easier, please email an Excel file or list of drop-offs with the following information to your student representative.

General

	Response
Location Name	
Address	
City	
Open Hours (i.e. M-F, 24/7, specific days)	
Operating Status (supervised or unsupervised)	
Collection Method (drive-through, trailers, dumpsters)	
Estimated # of Customer Weekly Visits	
Hauler (who provides service – SWMD, municipality, private hauler)	
Destination (where do recyclables go first- community recycling hub, transfer station, MRF, out- of-state)	

Commingled container at this location?

O No

• Yes (Specify number of commingled containers at this site)

Source-separated container(s) at this location?

Number of Containers

Cardboard	
Paper	
Glass	
Plastic	
Aluminum	
Steel	
Other (specify with container #)	

## 22. Do you have a **ninth** drop-off site? \*

○ Yes

O No

## 23. Drop-off Site 9

If easier, please email an Excel file or list of drop-offs with the following information to your student representative.

General	
	Response
Location Name	
Address	
City	
Open Hours (i.e. M-F, 24/7, specific days)	
Operating Status (supervised or unsupervised)	
Collection Method (drive-through, trailers, dumpsters)	
Estimated # of Customer Weekly Visits	
Hauler (who provides service – SWMD, municipality, private hauler)	
<b>Destination</b> (where do recyclables go first- community recycling hub, transfer station, MRF, out- of-state)	
Commingled container at this location?	
O No	
• Yes (Specify number of commingled containers at this	site)

Source-separated container(s) at this location?

#### Number of Containers

Cardboard	
Paper	
Glass	
Plastic	
Aluminum	
Steel	
Other (specify with container #)	

#### Comments

## 24. Do you have a 10th drop-off site? \*

- O Yes
- O No

## 25. Drop-off Site 10

If easier, please email an Excel file or list of drop-offs with the following information to your student representative.

General

Response

Location Name		
Address		
City		
Open Hours (i.e. M-F, 24/7, specific days)		
Operating Status (supervised or unsupervise	əd)	
Collection Method (drive-through, trailers, c	lumpsters)	
Estimated # of Customer Weekly V	/isits	
Hauler (who provides service – SWMD, municipal	ity, private hauler)	
Destination (where do recyclables go first- community recycling h of-state)	ub, transfer station, MRF, out-	
Commingled container at this location No Yes (Specify number of commin		te)
Source-separated container(s) at thi	is location?	
	Number of Containers	
Cardboard		
Paper		
Glass		)
Plastic		
Aluminum		

Steel			
Other (specify with container #)			
Comments			

26. Do you have an **11th** drop-off site? \*

- Yes
- O No

## 27. Drop-off Site 11

If easier, please email an Excel file or list of drop-offs with the following information to your student representative.

General	Response
Location Name	
Address	
City	
Open Hours (i.e. M-F, 24/7, specific days)	
Operating Status (supervised or unsupervised)	
Collection Method (drive-through, trailers, dumpsters)	
Estimated # of Customer Mookly Visite	

Hauler (who provides service - SWMD, municipality, private hauler)

#### Destination

(where do recyclables go first- community recycling hub, transfer station, MRF, outof-state)

#### Commingled container at this location?

- O No
- Yes (Specify number of commingled containers at this site)

Source-separated container(s) at this location?

#### Number of Containers

Cardboard	
Paper	
Glass	
Plastic	
Aluminum	
Steel	
Other (specify with container #)	

#### Comments

## 28. Do you have a 12th drop-off site? \*

• Yes

O No

## 29. Drop-off Site 12

If easier, please email an Excel file or list of drop-offs with the following information to your student representative.

General

	Response
Location Name	
Address	
City	
Open Hours (i.e. M-F, 24/7, specific days)	
Operating Status (supervised or unsupervised)	
Collection Method (drive-through, trailers, dumpsters)	
Estimated # of Customer Weekly Visits	
Hauler (who provides service – SWMD, municipality, private hauler)	
<b>Destination</b> (where do recyclables go first- community recycling hub, transfer station, MRF, out- of-state)	

Commingled container at this location?

O No

• Yes (Specify number of commingled containers at this site)

Source-separated container(s) at this location?

	Number of Containers
Cardboard	
Paper	
Glass	
Plastic	
Aluminum	
Steel	
Other (specify with container #)	

#### Comments

30. Do you have a 13th drop-off site? \*

- O Yes
- O No

## 31. Drop-off Site 13

If easier, please email an Excel file or list of drop-offs with the following information to your student representative.

General

		Response
Location Name		
Address		
City		
Open Hours (i.e. M-F, 24/7, specific days)		
Operating Status (supervised or unsupervise	ed)	
Collection Method (drive-through, trailers, c	lumpsters)	
Estimated # of Customer Weekly V	/isits	
Hauler (who provides service – SWMD, municipal	ity, private hauler)	
Destination (where do recyclables go first- community recycling h of-state)	ub, transfer station, MRF, out-	
Commingled container at this location No	on?	
C Yes (Specify number of commin	gled containers at this	site)
Source-separated container(s) at thi	is location?	
	Number of Containers	3
Cardboard		
Paper		
Glass		
Plastic		
Aluminum		

Steel	
Other (specify with container #)	
Comments	

32. Do you have a 14th drop-off site? \*

- O Yes
- O No

## 33. Drop-off Site 14

If easier, please email an Excel file or list of drop-offs with the following information to your student representative.

General

	Response
Location Name	
Address	
City	
Open Hours (i.e. M-F, 24/7, specific days)	
Operating Status (supervised or unsupervised)	
Collection Method (drive-through, trailers, dumpsters)	

#### Estimated # of Customer Weekly Visits

Hauler (who provides service - SWMD, municipality, private hauler)

#### Destination

(where do recyclables go first- community recycling hub, transfer station, MRF, outof-state)

#### Commingled container at this location?


O No

• Yes (Specify number of commingled containers at this site)

#### Source-separated container(s) at this location?

Cardboard	
Paper	
Glass	
Plastic	
Aluminum	
Steel	
Other (specify with container #)	

#### Comments



#### Number of Containers

## 34. Do you have a 15th drop-off site? \*

- O Yes
- O No

## 35. Drop-off Site 15

If easier, please email an Excel file or list of drop-offs with the following information to your student representative.

General	
	Response
Location Name	
Address	
City	
Open Hours (i.e. M-F, 24/7, specific days)	
Operating Status (supervised or unsupervised)	
Collection Method (drive-through, trailers, dumpsters)	
Estimated # of Customer Weekly Visits	
Hauler (who provides service – SWMD, municipality, private hauler)	
<b>Destination</b> (where do recyclables go first- community recycling hub, transfer station, MRF, out- of-state)	
Commingled container at this location? No	
• Yes (Specify number of commingled containers at this	site)

Source-separated container(s) at this location?

# 

#### Comments

## 36. Do you have a 16th drop-off site? \*

- O Yes
- O No

## 37. Drop-off Site 16

If easier, please email an Excel file or list of drop-offs with the following information to your student representative.

General		Response
Location Name		
Address		
City		
Open Hours (i.e. M-F, 24/7, specific days)		
Operating Status (supervised or unsupervise	d)	
Collection Method (drive-through, trailers, d	umpsters)	
Estimated # of Customer Weekly V	ïsits	
Hauler (who provides service – SWMD, municipali	ty, private hauler)	
Destination (where do recyclables go first- community recycling he of-state)	ub, transfer station, MRF, out-	
Commingled container at this locatio	on?	
• Yes (Specify number of commine	gled containers at this si	te)
Source-separated container(s) at thi	s location?	
	Number of Containers	
Cardboard		)
Paper		
Glass		
Plastic		

Aluminum	
Steel	
Other (specify with container #)	

38. Do you have a 17th drop-off site? \*

- Yes
- O No

## 39. Drop-off Site 17

If easier, please email an Excel file or list of drop-offs with the following information to your student representative.

General

	Response
Location Name	
Address	
City	
Open Hours (i.e. M-F, 24/7, specific days)	
Operating Status (supervised or unsupervised)	
Collection Method (drive-through, trailers, dumpsters)	
Estimated # of Customer Weekly Visits	
Hauler (who provides service – SWMD, municipality, private hauler)	
Destination (where do recyclables go first- community recycling hub, transfer station, MRF, out-	

Commingled container at this location?

O No

• Yes (Specify number of commingled containers at this site)

#### Source-separated container(s) at this location?

	Number of Containers
Cardboard	
Paper	
Glass	
Plastic	
Aluminum	
Steel	
Other (specify with container #)	

#### Comments

## 40. Do you have an 18th drop-off site? \*

○ Yes

O No

## 41. Drop-off Site 18

If easier, please email an Excel file or list of drop-offs with the following information to your student representative.

General	
	Response
Location Name	
Address	
City	
Open Hours (i.e. M-F, 24/7, specific days)	
Operating Status (supervised or unsupervised)	
Collection Method (drive-through, trailers, dumpsters)	
Estimated # of Customer Weekly Visits	
Hauler (who provides service – SWMD, municipality, private hauler)	
Destination (where do recyclables go first- community recycling hub, transfer station, MRF, out- of-state)	
Commingled container at this location?	
O No	
• Yes (Specify number of commingled containers at this	site)

Source-separated container(s) at this location?

#### Number of Containers

Cardboard	
Paper	
Glass	
Plastic	
Aluminum	
Steel	
Other (specify with container #)	

#### Comments

## 42. Do you have a 19th drop-off site? \*

- O Yes
- O No

## 43. Drop-off Site 19

If easier, please email an Excel file or list of drop-offs with the following information to your student representative.

General

Response

Location Name			
Address			
City			
Open Hours (i.e. M-F, 24/7, specific days)			
Operating Status (supervised or unsupervised)			
Collection Method (drive-through, trailers, d	umpsters)		
Estimated # of Customer Weekly V	isits		
Hauler (who provides service – SWMD, municipality, private hauler)			
Destination (where do recyclables go first- community recycling hub, transfer station, MRF, out- of-state)			
Commingled container at this location No Yes (Specify number of commine		ite)	
Source-separated container(s) at thi	s location?		
	Number of Containers		
Cardboard			
Paper			
Glass			
Plastic			
Aluminum			

Steel	
Other (specify with container #)	
Comments	

## 44. Do you have a 20th drop-off site? \*

- Yes
- O No

## 45. Drop-off Site 20

If easier, please email an Excel file or list of drop-offs with the following information to your student representative.

General	Response
Location Name	
Address	
City	
Open Hours (i.e. M-F, 24/7, specific days)	
Operating Status (supervised or unsupervised)	
Collection Method (drive-through, trailers, dumpsters)	
Estimated # of Customer Mackly Visite	

Hauler (who provides service - SWMD, municipality, private hauler)

#### Destination

(where do recyclables go first- community recycling hub, transfer station, MRF, outof-state)

#### Commingled container at this location?

- O No
- Yes (Specify number of commingled containers at this site)

Source-separated container(s) at this location?

#### Number of Containers

Cardboard	
Paper	
Glass	
Plastic	
Aluminum	
Steel	
Other (specify with container #)	

#### Comments

## 46. More Drop-offs

Do you have more drop-offs to report? \*

- O Yes
- O No

Please list your additional drop-off sites.

#### Curbside Programs your Community is Responsible for Implementing

## 47. Curbside Program

General

2019 Total Curbside Recycling Program Tons:	
2019 Total Curbside Trash Program Tons:	
2019 Total Curbside Recycling Program Cost to Community:	
Type of Service (i.e. Automatic, Opt-in, subscription, bundled with trash pick-up) $\label{eq:product}$	
Recycling Cost (monthly charge per household)	
Total Households in Service Area	
Number of Household Recycling Accounts	
Frequency of Collection	

Frequency of Conection (wkly, bi-wkly, other)	
<b>Recycling Hauler</b> (who provides service – SWMD, municipality, private hauler)	
Destination (where do recyclables go first- community recycling hub, transfer station, MRF, out- of-state)	

#### **Container Types**

- Trash 95-96 gallon cart
- Trash 64-65 gallon cart
- Trash 32 gallon cart
- Trash bags
- Recycle 95-96 gallon cart
- Recycle 64-65 gallon cart
- Recycle 32 gallon cart
- Recycle bags
- Recycle 18-22 gallon bin/tote
- Volume-based options
- Other:

Commingled or source-separated recycling at curb?

- Commingled
- □ Source-separated

#### Comments

#### Commercial Recycling Programs your Community is Responsible for Implementing

## 48. Commercial Recycling Program 1

Only list programs which your community is responsible for implementing.

#### General

Response

Service Area (city-wide, other cities)	
Type of Program (drop-off, collection)	
2019 Total Tons Collected from Commercial Accounts	
2019 Total Commercial Recycling Program Cost to Community	
Cost to Customer (monthly charge)	
Accepted Material (cardboard, commingled)	
Number of Commercial Recycling Accounts	
Frequency of Collection (wkly, bi-wkly, other)	
Hauler (who provides service – SWMD, community, private hauler)	
Destination (where do recyclables go first- community recycling hub, transfer station, MRF, out-of- state, broker)	

#### Container Types

- □ Wheeled Carts
- Dumpsters
- Roll-offs
- Other:

Commingled or source-separated recycling container(s)?

- Commingled containers
- □ Source-separated containers

#### Comments

#### Organics Collection Programs your Community is Responsible for Implementing

#### 49. Organics Collections

- Brush Collection for Mulch
- Brush Collection for Compost Facility
- Leaf Collection for Compost Facility
- Leaf Collection for Placement on Fields (Field Spread)
- □ Yard Waste Drop-off
- Other Write In (Required)

Special Waste / Other Collection Programs your Community is Responsible for Implementing

50. Special Waste / Other Collections	
E-waste Collection	
Appliance Collection	
Used Oil Collection	
Household Hazardous Waste Collection (HHW)	
Tire Collection	
Reuse Collection - Write in Items Collected (Required)	
*	
Other - Write In (Required)	
*	

#### **Education and Outreach**

#### 51. Part 3 - Education and Outreach

Has your community executed any of the following initiatives?

- Recycling Education Campaign
- Contamination Audit (carts, bins, provided feedback)
- Public Advertisements on Recycling (radio, flyers, etc.)
- Recycling Information on Community Website
- Recycling Education Presentations (students, civic groups, etc.)
- Other Write In (Required)

Other - Write In (Required)

52. List challenges such as contamination concerns, recycling education initiatives, etc.

Other Programs/Questions

# 53. Part 4 - Waste/recycling hauling, drop-off, processing services available in community offered by private companies

	Company/Organization Name	Service sector (residential, commercial, institutional, industrial)	Type of service (recycling, trash, other)	Contact Name	Contact Phone Number	Contact Email
1						
2						
3						
4						
5						
6						
7						
8						
9						
10						

54. Are there additional waste/recycling hauling, drop-off, processing services available in community offered by private companies? \*


O Yes

O No

# 55. Additional waste/recycling hauling, drop-off, processing services available in community offered by private companies

	Company/Organization Name	Service sector (residential, commercial, institutional, industrial)	Type of service (recycling, trash, other)	Contact Name	Contact Phone Number	Contact Email
11						
12						
13						
14						
15						
16						
17						
18						
19						
20						

### 56. Part 5 - Comments:



## **Appendix C**

## 2019 Municipality Recycling Survey Cover Letter

#### **Email sent to AIM Contacts**

Subject: Request for Information on Waste Collection

Good Afternoon,

This is a follow up to an email a couple weeks ago and I would really appreciate your help!

The Indiana Department of Environmental Management (IDEM) in coordination with Accelerate Indiana Municipalities (AIM) is looking to collect information on waste services in your municipality. Please respond to the following questions regarding waste services in your municipality. Your responses will be used as part of a statewide report on Indiana's recycling infrastructure and economic impact and will help guide IDEM and legislator's to improve waste and recycling infrastructure across the state through funding and policy decisions.

If these questions are better filled out by another contact, please forward this email to the appropriate contact. Please respond as soon as you can.

- Do you have Curbside Trash Service in NAME OF MUNICIPALITY?
- --Who provides trash service such as the municipality or private contract (if so which hauler(s))?
- Do you have Curbside Recycling Service in NAME OF MUNICIPALITY?
- --Who provides recycle service such as the municipality or private contract (if so which hauler(s))?
- Are there recycling drop-offs in NAME OF MUNICIPALITY?
- If so, do you have a list of locations?
- Is there a point contact for NAME OF MUNICIPALITY for waste collection (such as a service director, etc)?
- If so, who?

We appreciate your help in helping us understand waste collection services provided in Indiana.

Thank you!

## **Appendix D**

## 2019 End User Recycling Survey







## 2019 End User Recycling Survey

Indiana Recycling Infrastructure & Economic Impact Study

1. Part 1 - General information

	Response
Organization Name: *	
Number of Employees:	
NAICS Code:	
Contact Name: *	
Mailing Address:	
Email Address: *	
Phone Number: *	
Website:	

## 2. Number of Employees Working in Indiana Facilities

	Number of Employees Full-Time	Number of Employees Part-Time (Under 32 Hrs)	Comments
<b>DIRECT</b> Recycling employees (sorters, purchasers, etc.)			
<b>INDIRECT</b> Recycling employees (admin/support, etc.)			

#### 3. Indiana facilities/accounts/stores

Number of in-state facilities/accounts/stores (if applicable)

Please list in-state locations (names and addresses):

4. Does your organization use or purchase recycled material (either directly from generators or processed)? \*

- O Yes
- O No

# 5. What is your primary role that your organization plays in the circular economy?

If you have another facility that has a different role, please fill out a separate survey. \*

- O MRF
- O Broker
- C Processor (breaks down post-consumer recycled material)
- Metal Processor: metal focused (scrap yard, metal recycling, etc.)
- Manufacturer (uses recycled material as feedstock for producing goods)
- Other Write In (Required)

6. Has your organization submitted a 2019 recycling activity report in Re-TRAC, IDEM Solid Waste and Recycling Data Reporting Program?

- O Yes
- O No

7. Part 2 - Number of Indiana accounts that you sell to:

## 8. Recycled Material Inputs for Manufacturers

**Manufacturer** - Refers to a production facility of basic products that use recyclables as a raw material. Types of manufacturers include foundries, minimills, glass container mills, pulp and paper mills, and plastic reclaimers (finished grades of pellets and flake, extruded pipe and tube, containers, bags and sheets). Please complete the following about inputs of recyclables and products distributed from your company's Indiana operations in 2019.

	Response
Total amount of recyclables (include unit of measurement) used as feedstock	
What percent of these recyclables is from Indiana?	

### 9. Part 2 - Input

Please complete the following table by reporting the total amount of recycled materials in 2019 received at your Indiana facility's operations, as listed in Part 1. You may estimate if necessary.


In the "Source" column, please specify where/who you acquired or purchased the recycled material from.

In the "Amount" column, enter the quantity of materials used as feedstock in 2019, then specify the unit of measurement in the "Measurement" column.

In the "% from Indiana" column, note the percentage of that material received from Indiana origins.

	Source(s) of Material Organization, Location(s)	2019 Amount	Measurement (Pounds, Tons, Cubic Yards, etc.)	% from Indiana
Mixed/Commingled Recycling				
Paper (Newsprint, Office, Glossy, Books, etc.)				
			$( \begin{tabular}{c} \begin{tabular}{c} \end{tabular} \end{tabular} \end{tabular}$	

Cardboard/Paperboard		
Glass		
Ferrous Metals (Steel, Iron)		
Non-Ferrous Metals (Aluminum, Copper, Brass)		
Plastics (#1-#7)		
Other Plastic Bags/Film Plastics		
Wood (Except Pallets)		
Wood - Pallets		
Food (Do NOT include Cooking Oil)		
Appliances (White Goods)		
Rubber (Not Tires)		
Used Tires		
Used Motor Oil		
Used Antifreeze		
Electronics (Computers, TVs, Cellphones, etc.)		
Rechargeable/Household Batteries		
Lead-acid Batteries (i.e. Automotive Batteries)		
Ink/Toner Cartridges		
Textiles (Clothing, Fabrics)		
Non-Exempt Foundry Sand		



## 10. General Information for Metal Processors

What percentage of your total metals are sourced from the following?

Municipal Solid Waste: Waste that does not include auto bodies, construction and demolition debris, industrial material, or hazardous material (i.e. from residents and commercial businesses)

	Response Percent %	Comment
Municipal Solid Waste		
Non-Municipal Solid Waste (Autobody, C&D, Industrial, etc.)		

#### 11. Part 2 - Input for Metal Processors

Please complete the following table by reporting the amount of recycled materials received at your Indiana facility's operations in 2019. You may estimate if

necessary.

In the "Source" column, please specify where/who you acquired or purchased the recycled material from.

In the "Amount" column, enter the quantity of materials used as feedstock in 2019, then specify the unit of measurement in the "Measurement" column.

In the "% from Indiana" column, note the percentage of that material received from Indiana origins.

	Source(s) of Material Organization, Location(s)	2019 Amount	Measurement (Pounds, Tons, Cubic Yards, etc.)	% from Indiana
Mixed/Commingled Recycling				
Paper (Newsprint, Office, Glossy, Books, etc.)				
Cardboard/Paperboard				
Glass				
Ferrous Metals (Steel, Iron)				
Non-Ferrous Metals (Aluminum, Copper, Brass)				
Plastics (#1-#7)				
Other Plastic Bags/Film Plastics				
Wood (Except Pallets)				
Wood - Pallets				
Food (Do NOT include Cooking Oil)				
Appliances (White Goods)				
Rubher (Not Tiros)				

Used Tires		
Used Motor Oil		
Used Antifreeze		
Electronics (Computers, TVs, Cellphones, etc.)		
Rechargeable/Household Batteries		
Lead-acid Batteries (i.e. Automotive Batteries)		
Ink/Toner Cartridges		
Textiles (Clothing, Fabrics)		
Non-Exempt Foundry Sand		
Yard Waste (Grass, Leaves, Branches)		
Enter another option		
Enter another option		

## 12. Part 3 - Manufacturer Output

#### General Information

		Response
2019 Total amount (pounds, tons, c (virgin plus recycled) used for the finished products m facilities.		
Product description		
	Average Percent of Recycled Content	Comments
Pellets		
Flake		
Molded packaging products		
Containers		
Ingots, sows, billets, coils		
Furnace grade		
Baled		
Other		

### 13. Part 3 - Output

Please complete the following table by reporting the amount of goods that include recycled material distributed from your company's Indiana operations in 2019. You may estimate if necessary.

In the "Destination" column, please indicate where the material/goods containing recycled materials will go after it leaves your establishment.

In the "Amount" column, enter the quantity of materials for shipment in 2019, then specify the unit of measurement in the "Measurement" column.

	Output - Destination of Material/Goods (Company, Location)	Output - 2019 Amount	Output - Measurement (Pounds, Tons, Cubic Yards, etc.)
Mixed/Commingled Recycling			
Paper (Newsprint, Office, Glossy, Books, etc.)			
Cardboard/Paperboard			
Glass			
Ferrous Metals (Steel, Iron)			
Non-Ferrous Metals (Aluminum, Copper, Brass)			
Plastics (#1-#7)			
Other Plastic Bags/Film Plastics			
Wood (Except Pallets)			
Wood - Pallets			
Food (Do NOT include Cooking Oil)			
Appliances (White Goods)			

Rubber (Not Tires)		
Used Tires		
Used Motor Oil		
Used Antifreeze		
Electronics (Computers, TVs, Cellphones, etc.)		
Rechargeable/Household Batteries		
Lead-acid Batteries (i.e. Automotive Batteries)		
Ink/Toner Cartridges		
Textiles (Clothing, Fabrics)		
Non-Exempt Foundry Sand		
Yard Waste (Grass, Leaves, Branches)		
Enter another option		
Enter another option		

## 14. Part 3 - Output for Metal Processors

Please complete the following table by reporting the amount of goods that include recycled material distributed from your company's Indiana operations in 2019. You may estimate if necessary.

In the "Destination" column, please indicate where the material/goods containing recycled materials will go after it leaves your establishment.

In the "Amount" column, enter the quantity of materials for shipment in 2019, then specify the unit of measurement in the "Measurement" column.

	Output - Destination of Material/Goods (Company, Location)	Output - 2019 Amount	Output - Measurement (Pounds, Tons, Cubic Yards, etc.)
Mixed/Commingled Recycling			
Paper (Newsprint, Office, Glossy, Books, etc.)			
Cardboard/Paperboard			
Glass			
Ferrous Metals (Steel, Iron)			
Non-Ferrous Metals (Aluminum, Copper, Brass)			
Plastics (#1-#7)			
Other Plastic Bags/Film Plastics			
Wood (Except Pallets)			
Wood - Pallets			
Food (Do NOT include Cooking Oil)			
Appliances (White Goods)			

Rubber (Not Tires)		
Used Tires		
Used Motor Oil		
Used Antifreeze		
Electronics (Computers, TVs, Cellphones, etc.)		
Rechargeable/Household Batteries		
Lead-acid Batteries (i.e. Automotive Batteries)		
Ink/Toner Cartridges		
Textiles (Clothing, Fabrics)		
Non-Exempt Foundry Sand		
Yard Waste (Grass, Leaves, Branches)		
Enter another option		
Enter another option		

#### 15. Part 3 - Shipments

Please complete the following table **using only the recycled materials collected from Indiana** locations in 2019.

In the "Destination" column, please indicate where the material/goods containing recycled materials will go after it leaves your establishment.

In the "Amount" column, enter the quantity of materials for shipment in 2019, then specify the unit of measurement in the "Measurement" column. You may estimate if necessary.

	Throughput - Destination of Material/Goods (Company, Location)	Throughput - 2019 Amount	Throughput - Measurement (Pounds, Tons, Cubic Yards, etc.)
Mixed/Commingled Recycling			
Paper (Newsprint, Office, Glossy, Books, etc.)			
Cardboard/Paperboard			
Glass			
Ferrous Metals (Steel, Iron)			
Non-Ferrous Metals (Aluminum, Copper, Brass)			
Plastics (#1-#7)			
Other Plastic Bags/Film Plastics			
Wood (Except Pallets)			
Wood - Pallets			
Food (Do NOT include Cooking Oil)			
Appliances (White Goods)			

Rubber (Not Tires)		
Used Tires		
Used Motor Oil		
Used Antifreeze		
Electronics (Computers, TVs, Cellphones, etc.)		
Rechargeable/Household Batteries		
Lead-acid Batteries (i.e. Automotive Batteries)		
Ink/Toner Cartridges		
Textiles (Clothing, Fabrics)		
Non-Exempt Foundry Sand		
Yard Waste (Grass, Leaves, Branches)		
Enter another option		

16. Part 4 - Any general input sources and output destination of materials and other information about your company's distribution of recycled materials and involvement in the circular economy: