

EPIDEMIOLOGY OF TUBERCULOSIS IN INDIANA- 2023

SCOVIA KIWANUKA, MA
TB EPIDEMIOLOGIST II

03/20/24

OUR MISSION:

To promote, protect, and improve the health and safety of all Hoosiers.

OUR VISION:

Every Hoosier reaches optimal health regardless of where they live, learn, work, or play.



Overview

- I. Cases & Deaths
- II. Demographics
- III. Risk Factors
- IV. Treatment and Laboratory



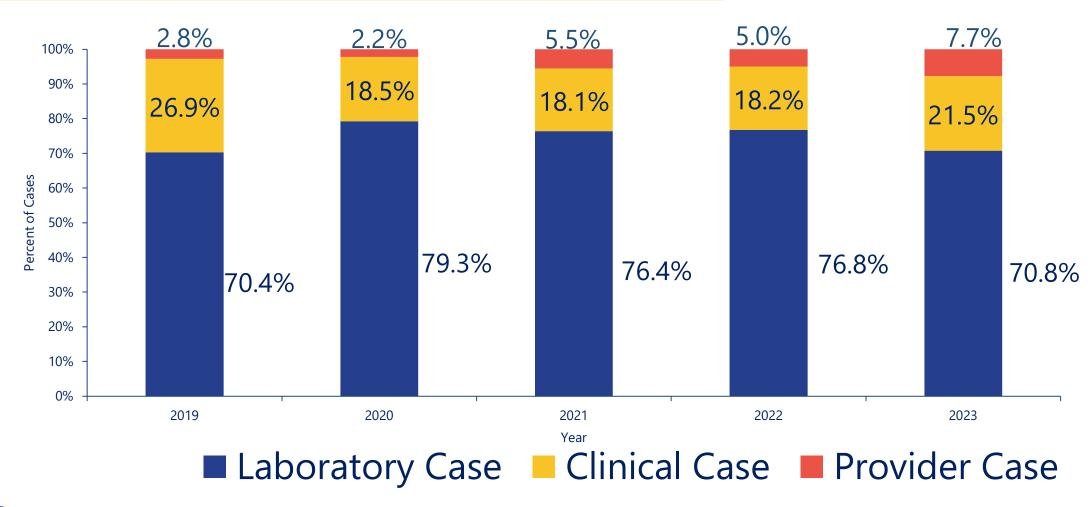


Indiana TB 10-Year Trend, 2014-2023



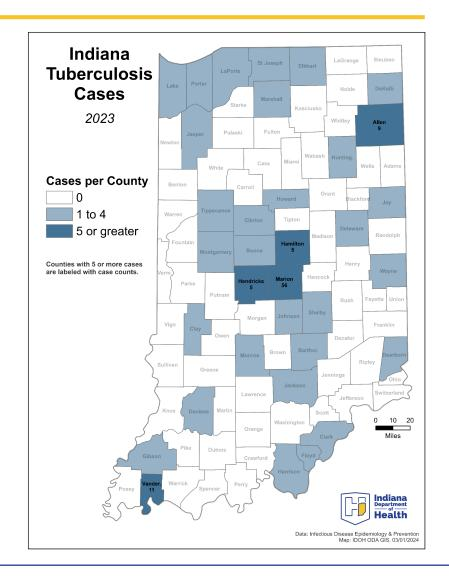


TB Case Definition



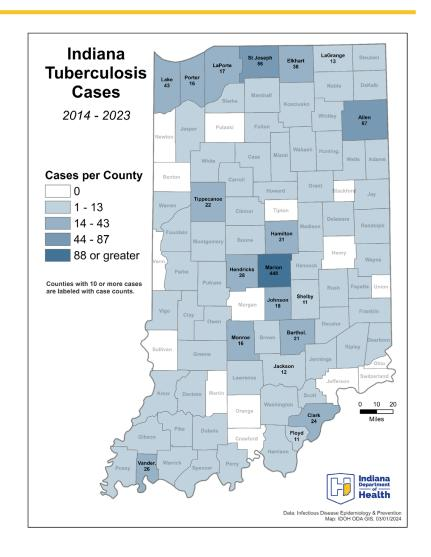


Indiana 2023 TB Cases



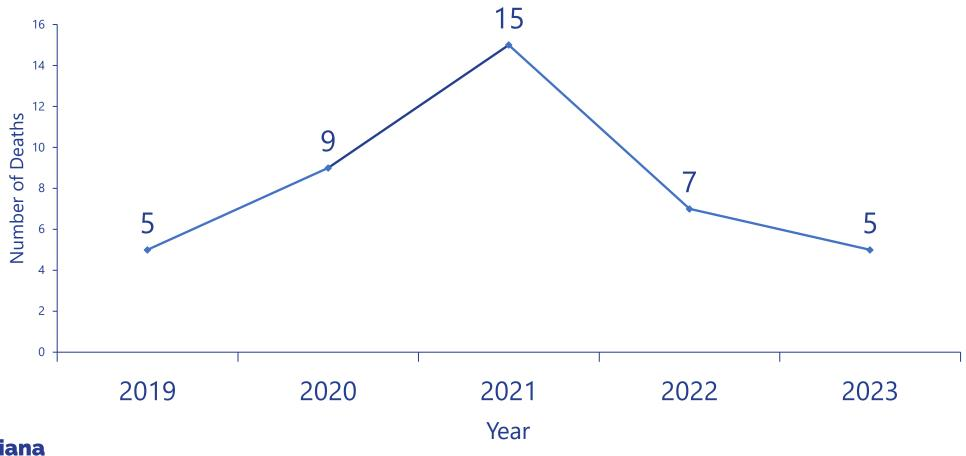


Indiana TB Cases: 2014 to 2023






Indiana TB Deaths: 2019-2023

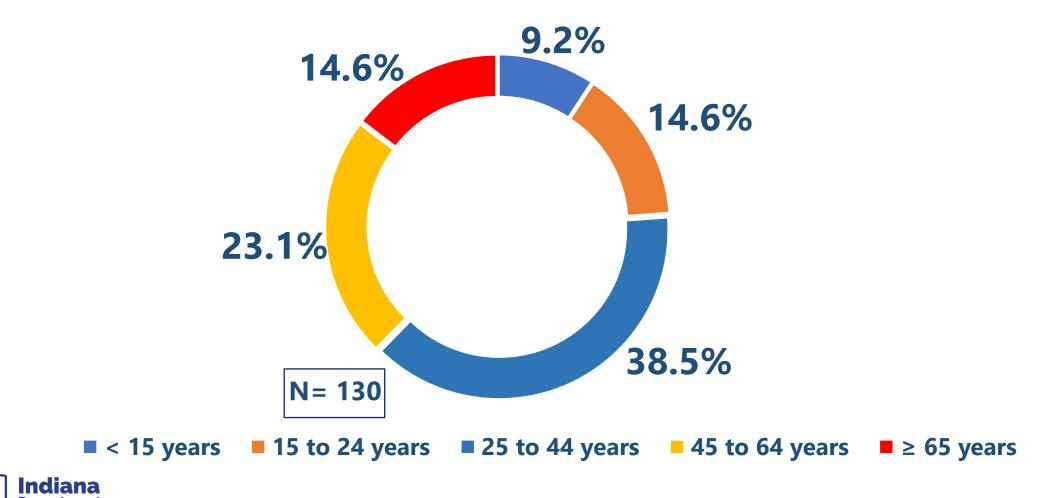




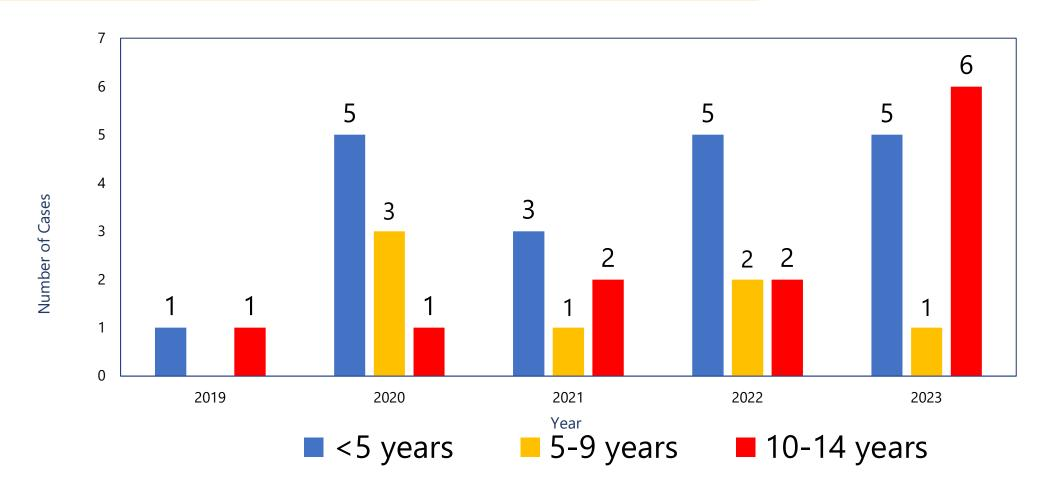




Indiana TB Cases By Age Group, 2023

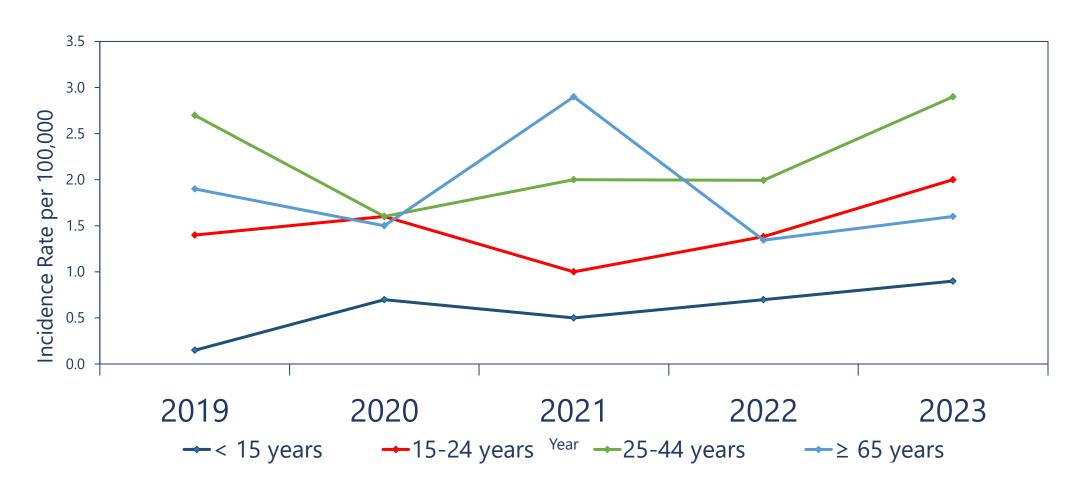


Indiana Pediatric TB Cases, 2023



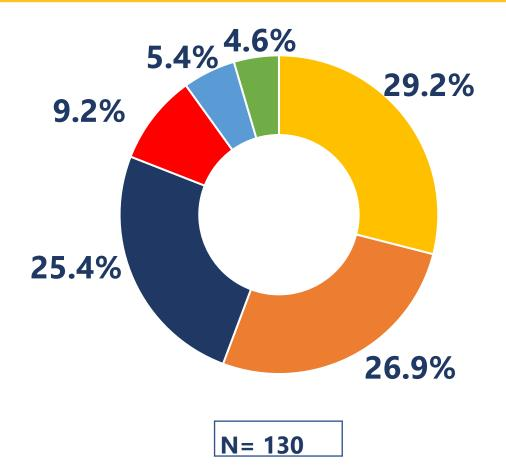


TB Incidence Rate by Age Group, 2019-2023





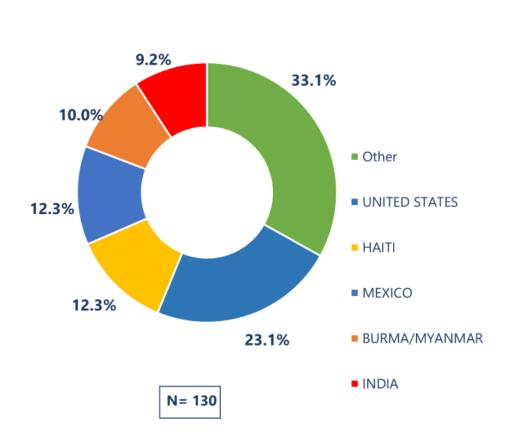
TB Cases by Hispanic Ethnicity and Non-Hispanic Race, Indiana, 2023



- Non Hispanic Black or African American
- Non Hispanic Asian
- **■** Hispanic or Latino
- **Non Hispanic White**
- Multi Race
- Native Hawaiian or Other Pacific Islander



TB Cases by Country of Birth, Indiana, 2023

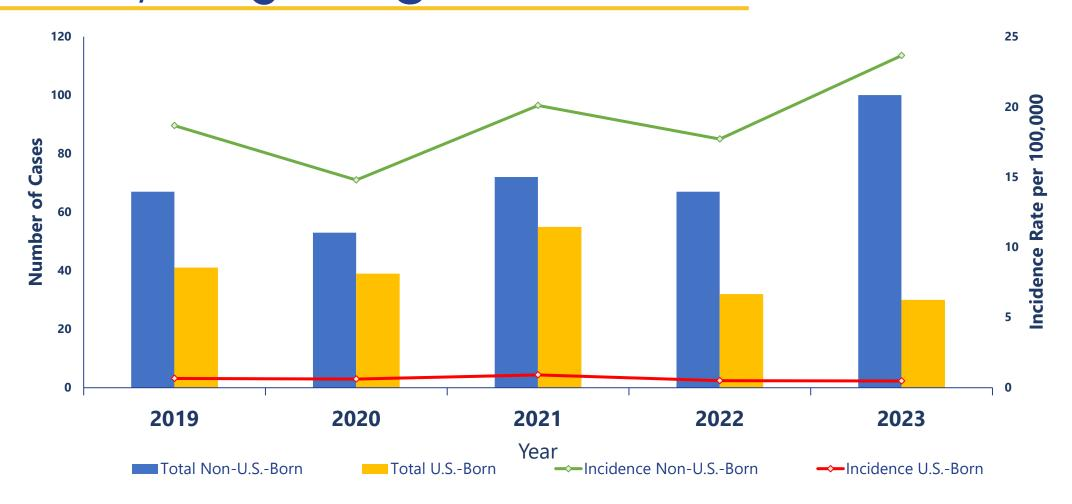


Other

- Guatemala
- Nicaragua
- Philippines
- Eritrea
- Marshall Islands,
- Pakistan
- Senegal
- Sudan
- Venezuela



TB Case Counts and Rates by Country of Birth, Indiana, 2019-2023



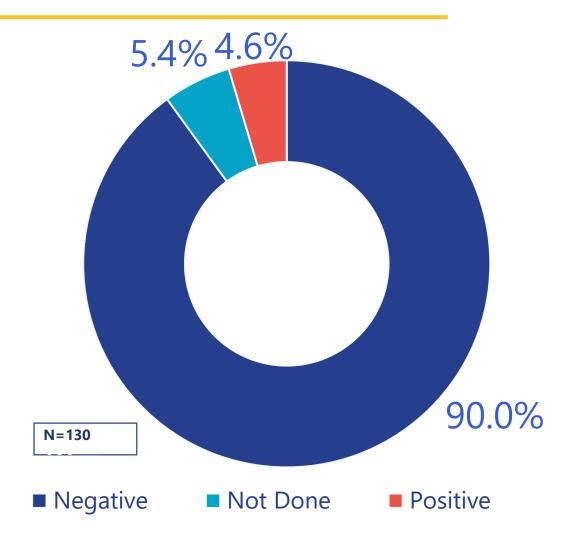






Risk Factors

TB by HIV Status, Indiana, 2023



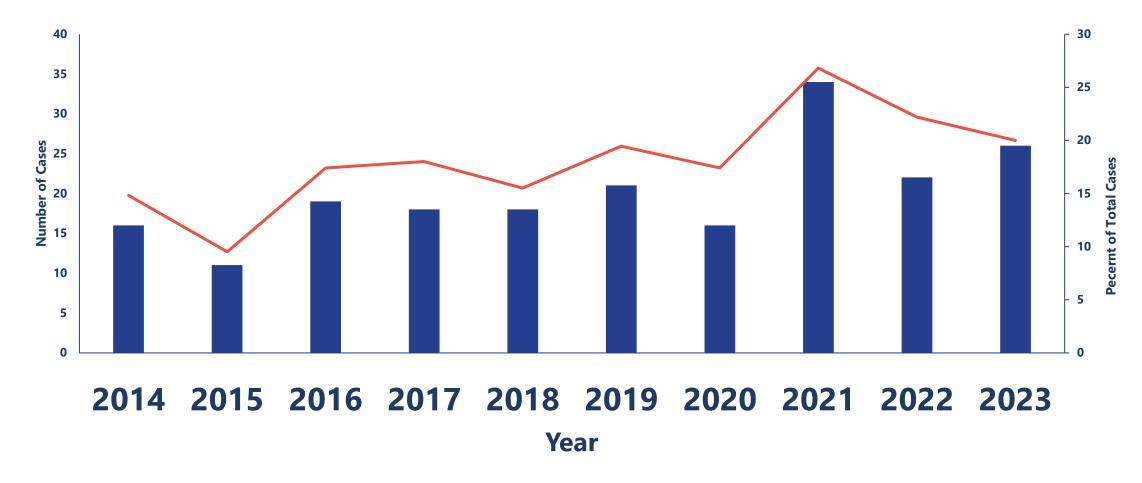


Most Commonly-Reported Risk Factors Among TB Cases, Indiana, 2023

Risk Factor	Percent of Cases
Diabetes Mellitus	20.0%
Co-infection or History of Covid-19	16.9%
Noninjecting Drug Use in the Past 12 Months	8.5%
Heavy Alcohol Use in the Past 12 Months	7.7%
Resident of Correctional Facility Ever/ Incarcerated ever	7.7%
Other Immunocompromise (other than HIV/ AIDS)	3.8%
Homeless Ever	3.1%
Viral Hepatitis (B or C Only)	3.1%
Homeless in the Past 12 Months	2.3%

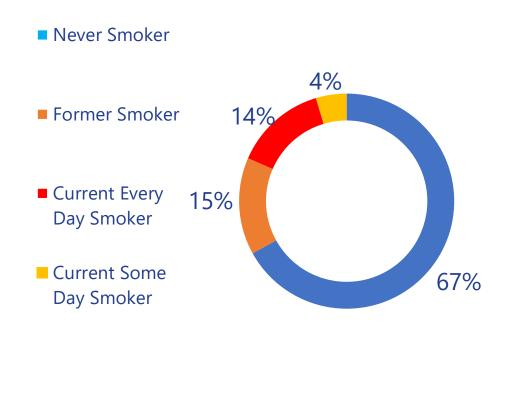


TB Cases with Diabetes Mellitus, Indiana, 2014-2023





Smoking Status Among TB cases, Indiana, 2023



2022 Behavioral Risk Factor Surveillance System Data

- Current Smoking rate (cigarettes only) for Indiana adults (18 and up): 16.2%
- Current E-cigarette use for Indiana adults (18 and up): 8.1%

N= 130







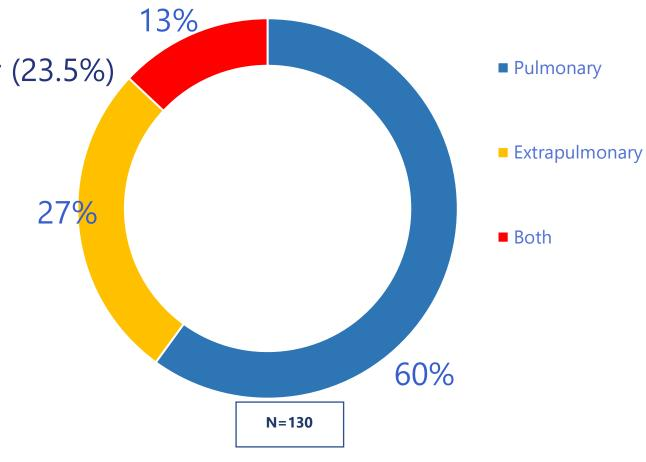
TB Cases by Site of Disease, Indiana, 2023

Extrapulmonary sites include:

• Eye and ear appendages (26.5%)

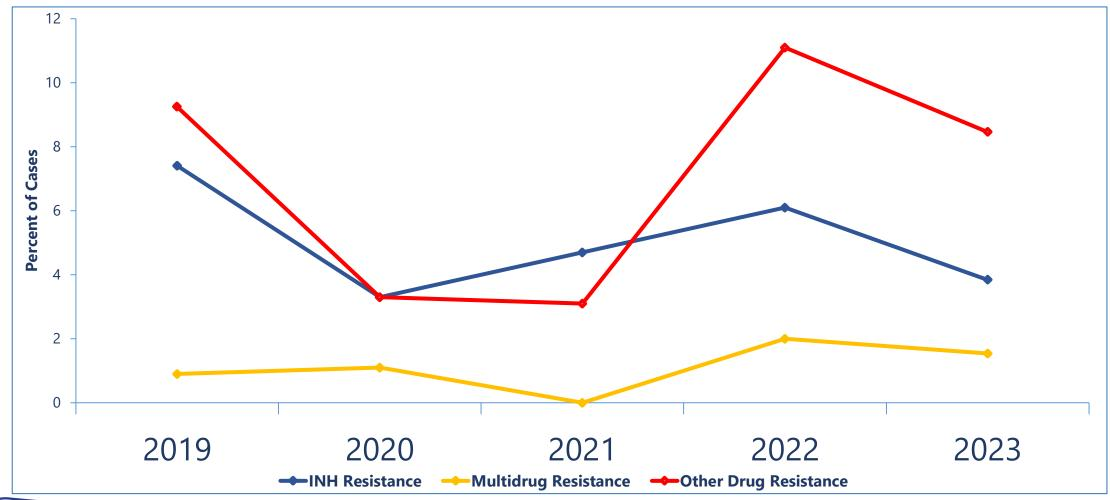
• Lymphatic Cervical/Axillary/Other (23.5%)

- Pleural (8.8%)
- Meningeal (5.9%)
- Peritoneal (5.9%)





TB Cases by Drug Resistance, Indiana 2019-2023





Treatment Metrics, Indiana 2022 to 2023

	Percent of Cases	National Average	Program Goal
RIPE Initiated (2023)	96.9%	89.6%	95.0 %
<pre>Culture Conversion <60 Days (2022)</pre>	68.1%	68.1%	83.0%
Completion of Therapy < 1 Year (2022)	92.5%	77.7%	95.0%



Laboratory Metrics, Indiana, 2023

	Percent of Positive Cultures Reported	National Average	Program Goal
Initial Drug Susceptibilities Results	97.7%	82.5%	100%
Genotyping Results	98.8%	88.0%	100%



Summary

- There were 130 reported cases of TB in 2023.
- TB disease disproportionally affected minority groups in 2023.
- There was a rise cases in the <15 years and 25-44 years age groups.
- The risk factors that showed the most increase in reporting were Noninjecting Drug Use and Excess Alcohol Use.
- The program area met or exceeded the national average in the treatment and laboratory metrics.



Questions?

Scovia Kiwanuka
TB Epidemiologist II
skiwanuka@health.in.gov

