

Indiana Department of Health

Epidemiology of TB

Bradley Allen, MD, PhD, *Medical Consultant* Indiana Department of Health TB Program Indiana University School of Medicine Division of Infectious Diseases Roudebush VAMC

March 23, 2023



- I. Global TB Data
- II. National TB Data
- III. Indiana TB Data



Disclosures

- Medical consultant, TB Program Indiana Department of Health
- Owner of a 39 consecutive streak of negative TB screening tests!
- Genuine Iowa farm boy
- Grandfather of Avery Lynn





Global TB Data

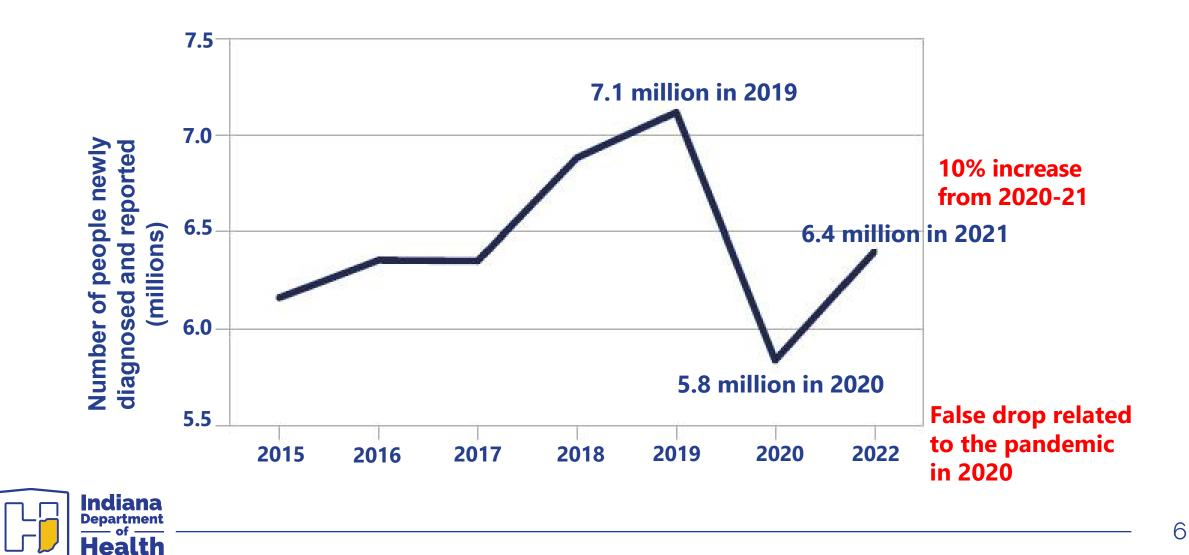


Global TB Burden, 2021

- An estimated 10.6 million new TB <u>disease</u> cases (10.1, '20)
 - Men accounted for 6 million cases
 - Children accounted 1.2 million cases
- 1.6 million deaths due to TB disease (1.5, '20)
 - With 0.2 million deaths from TB among people living with HIV (0.21 last year)
- TB incidence had been falling at about 2% per year but the COVID pandemic has allowed rates to increase

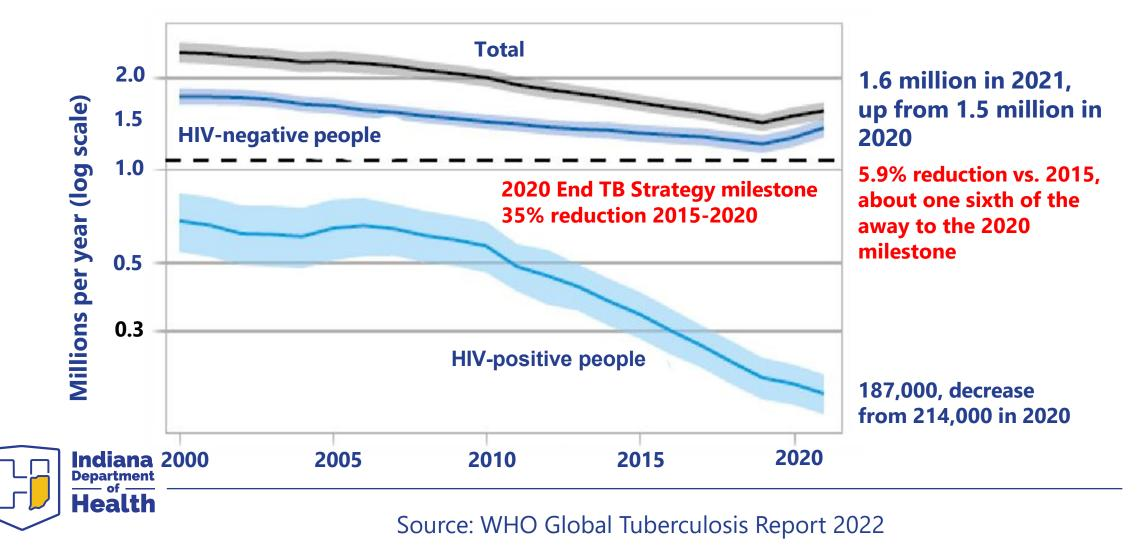


Partial Recovery from Impact of COVID- related Disruptions



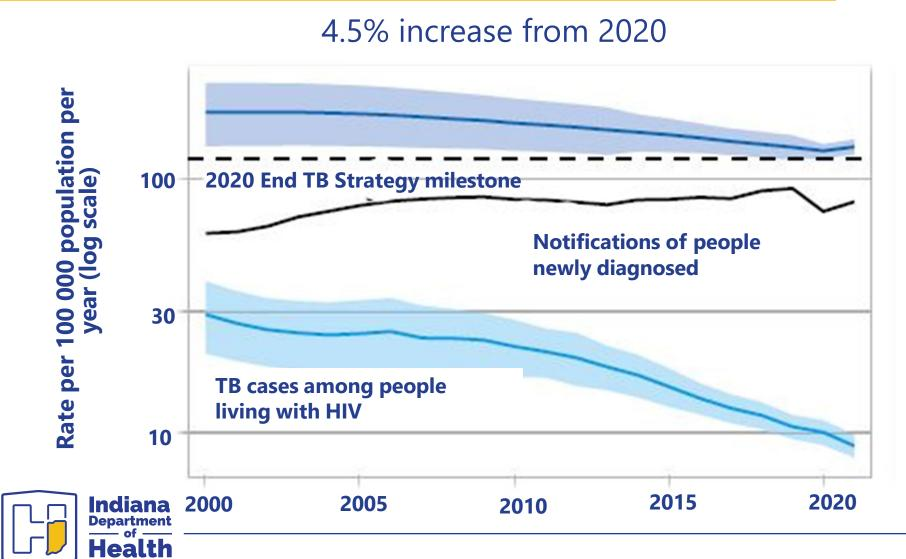
Global Number of TB Deaths Increased in 2021

TB second only to COVID-19 as cause of death from single infectious agent



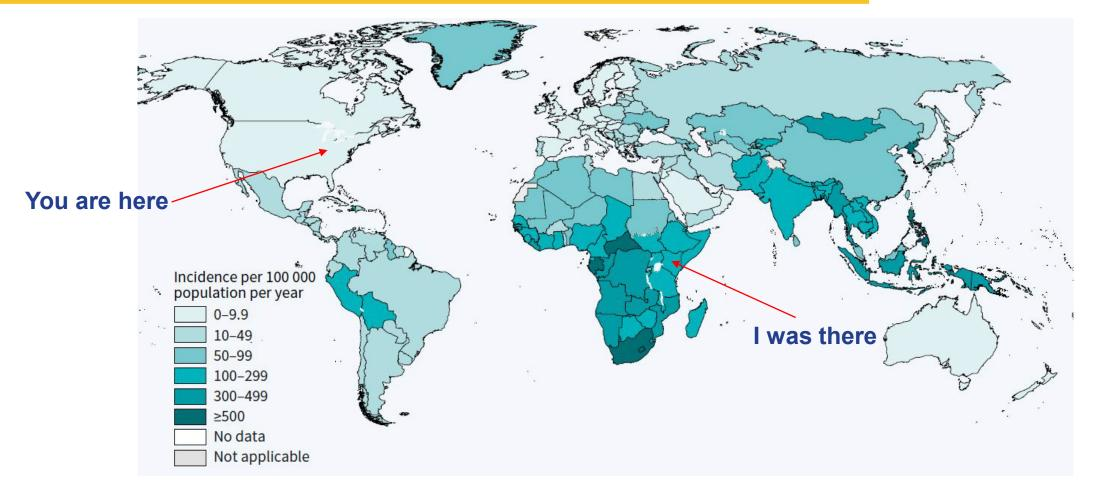
7

Global Number of TB Incidence Increased in 2021



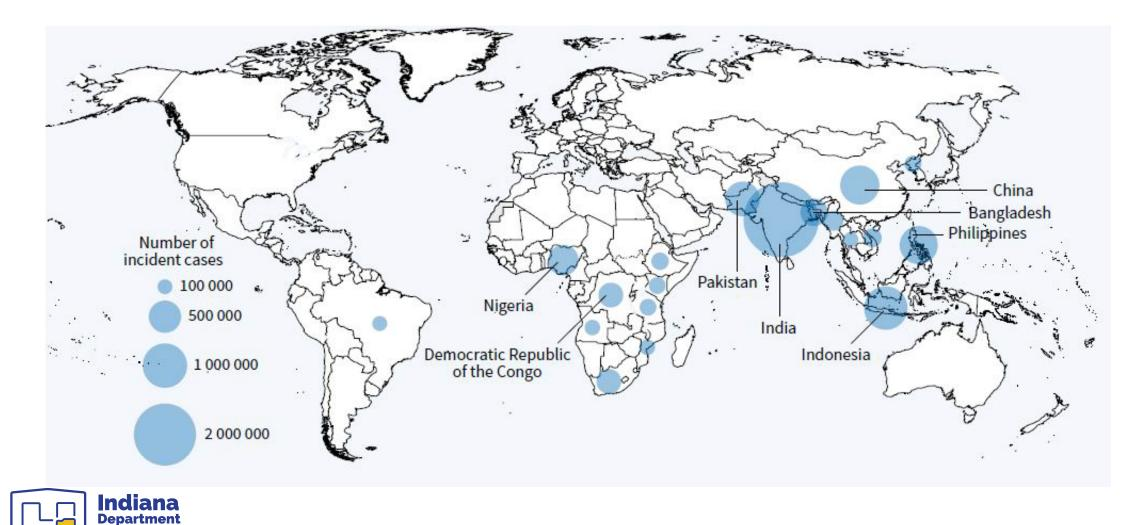
10% reduction since 2015, halfway to 2020 milestone of 20%

Annual Tuberculosis Incidence (per 100,000 population), Worldwide, 2021





8 Countries, Two-thirds of Global Cases in 2021 87% in 30 high TB burden countries

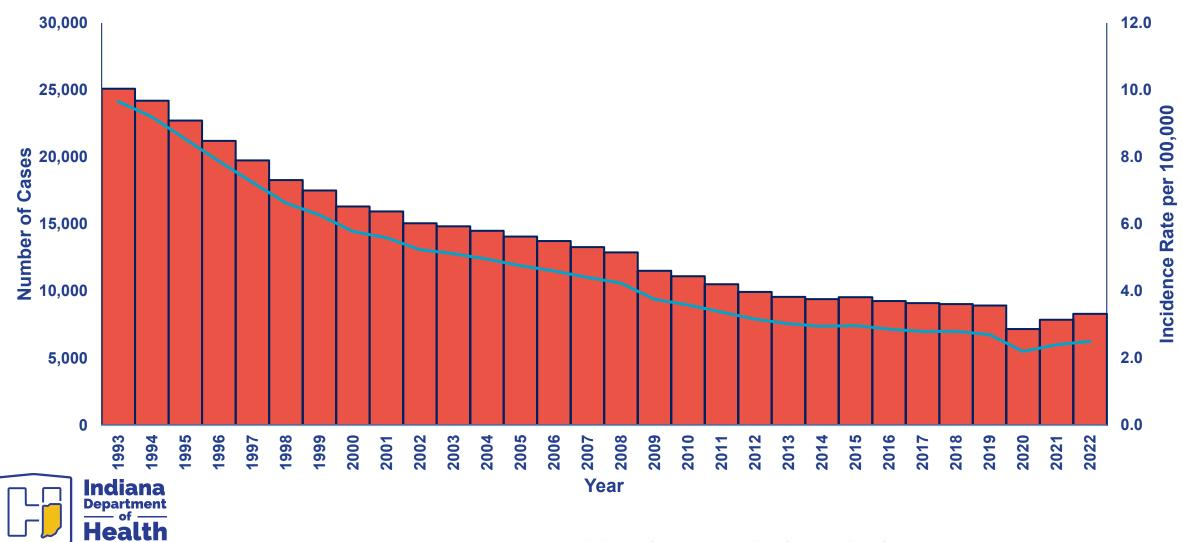


Health

National TB Data



Reported Tuberculosis (TB) Cases and Rates United States, 1993-2022



Source: CDC Provisional TB Data in the United States, 2022

CDC: United States Summary

- Reported TB cases and incidence rates increased from 2021 to 2022, but remain lower compared with years preceding the COVID-19 pandemic
 - United States
 - 2022 TB Case Count: 8,300*
 - * Incidence Rate: 2.5*
 - 2021 TB Case Count: 7,874
- Incidence Rate: 2.4

*provisional data. Incidence rate is cases per 100,000 persons.

• U.S.-born incidence rate appears to be returning to prepandemic trajectory



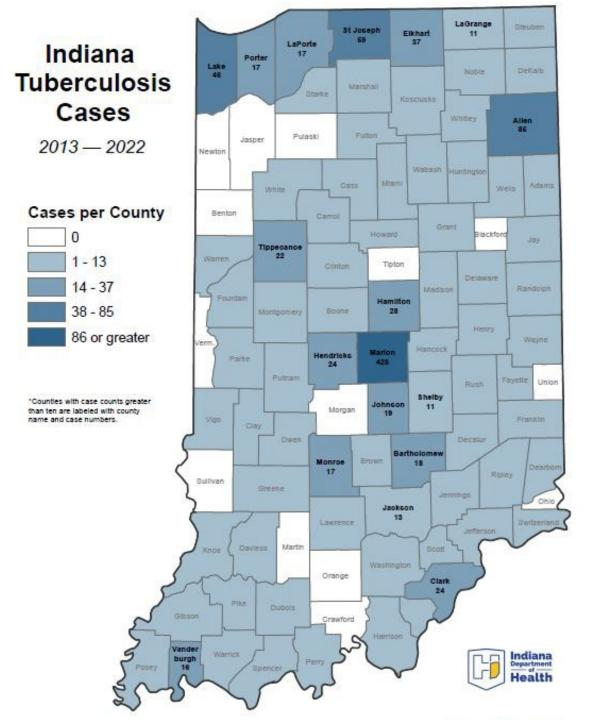
Indiana TB Updates



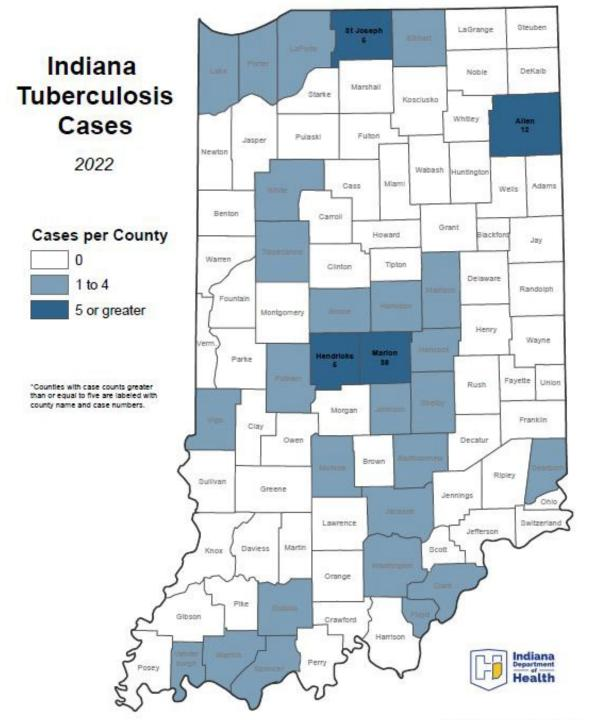
Indiana TB 10-Year Trend, 2013-2022













Overview of TB in Indiana, 2022

- Total TB Cases: 99
 - Top Jurisdictions:
 - 1. Marion (38)
 - 2. Allen (12)
 - 3. Hendrick and St. Joseph (5)
 - Incidence Rate: 1.5 cases of TB per 100,000 population (compare to 2.5 for U.S.)

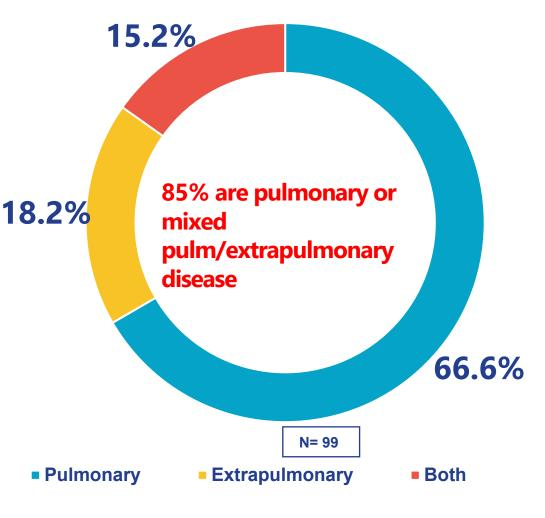
- Total Reported LTBI Cases: 1458 (preliminary report)
 - Top Jurisdictions:
 - 1. Marion (417)
 - 2. Tippecanoe (139)
 - 3. Hendricks (117)
 - 4. Hamilton (104)
 - 5. St. Joseph (96)



TB Cases by Site of Disease, Indiana, 2022

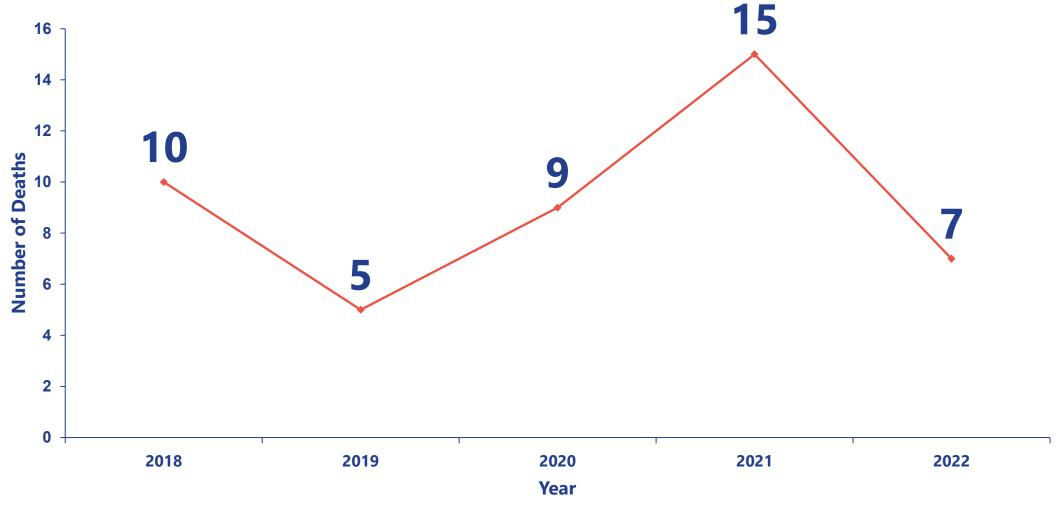
Extrapulmonary sites include:

- Lymphatic (35.0%), adenitis
- Pleural (22.5%)
- Meningeal (10.0%)
- Peritoneal (7.5%)
- Eye and Ear Appendages (5.0%)

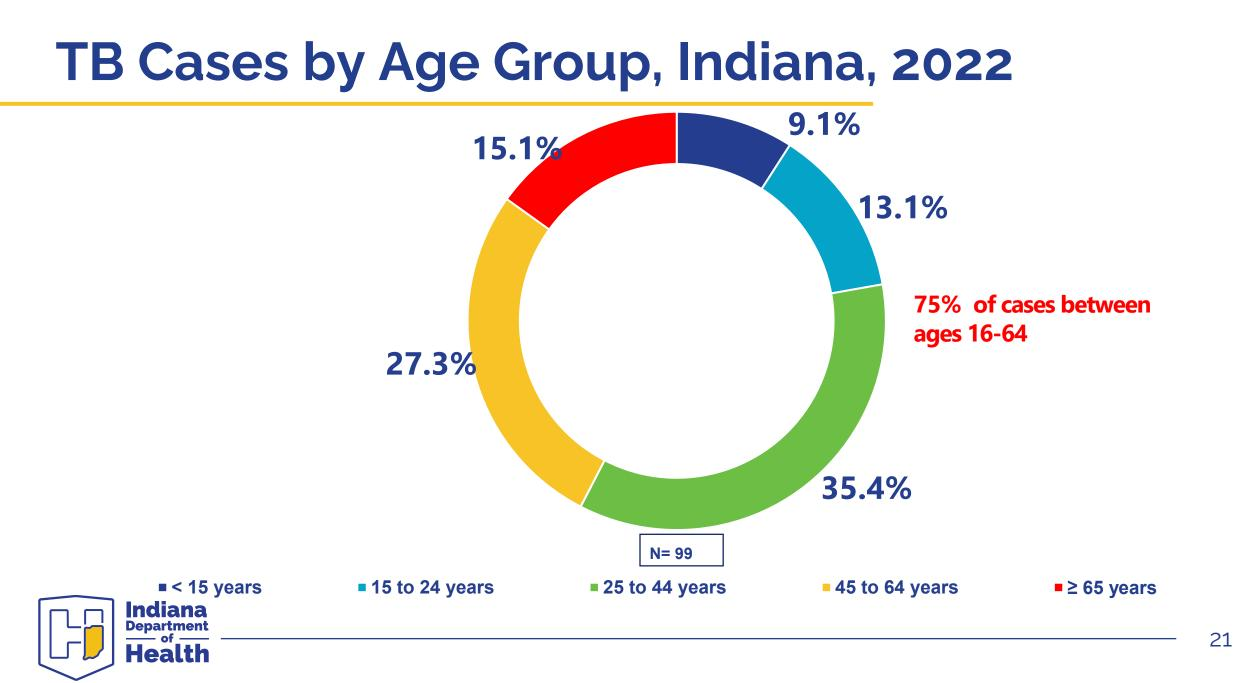




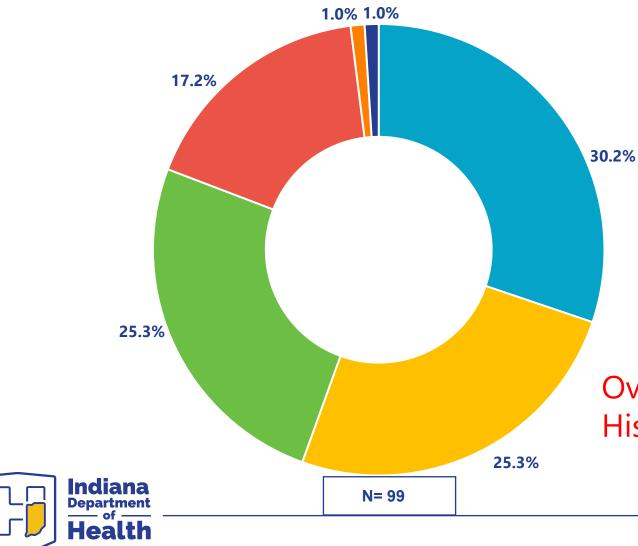
Number of Tuberculosis Deaths, Indiana, 2018-2022







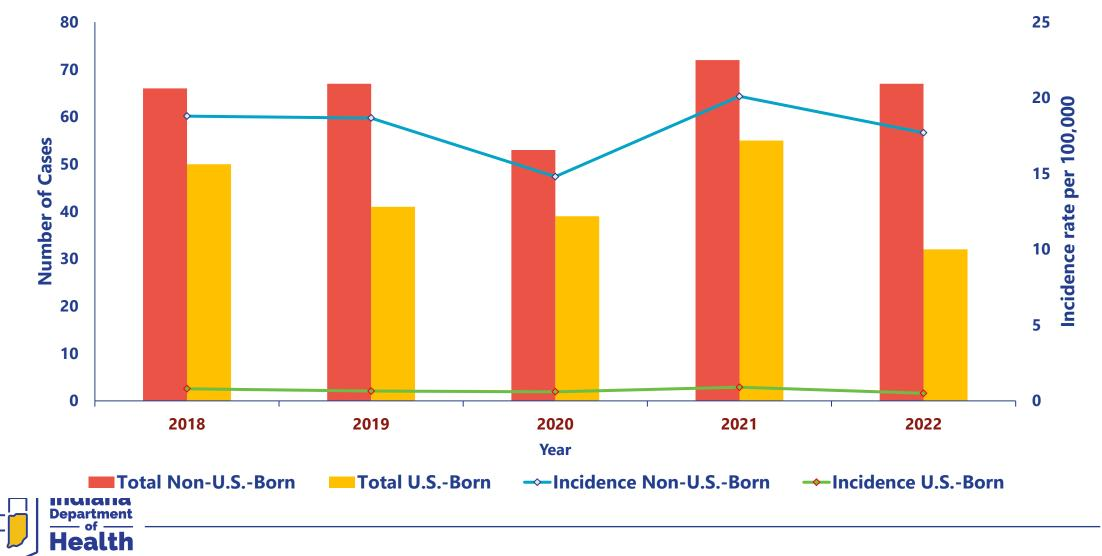
TB Cases by Hispanic Ethnicity and Non-Hispanic Race, Indiana, 2022



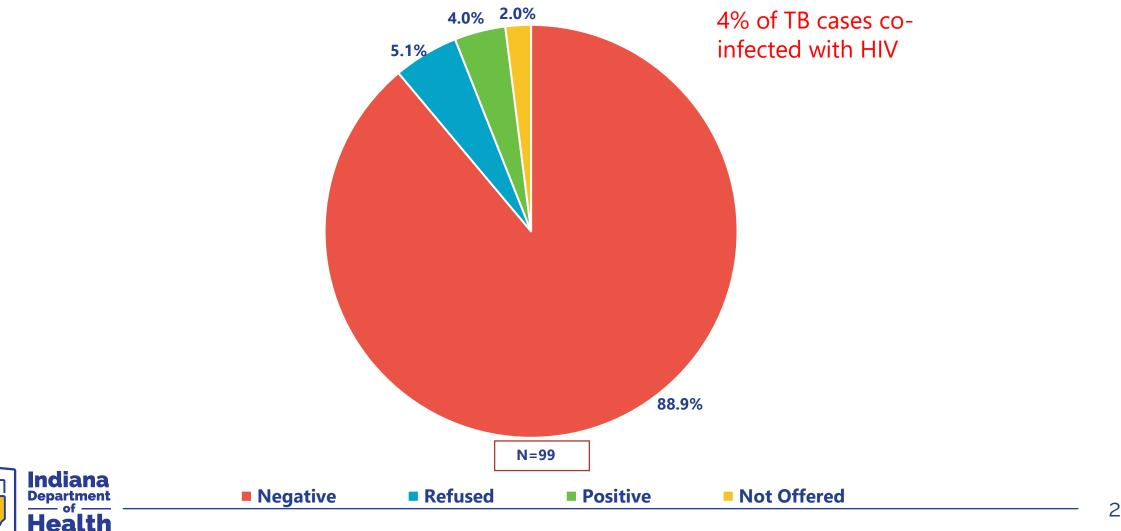
- Non Hispanic Asian
- Non Hispanic Black or African American
- Hispanic or Latino
 - Non Hispanic White
 - Multi Race
 - **Native Hawaiian or Other Pacific Islander**

Over-representation of Asian, Black, and Hispanic patients in Indiana TB cases

TB Case Counts and Rates by Country of Birth, Indiana, 2018-2022



Tuberculosis by HIV Status, Indiana, 2022

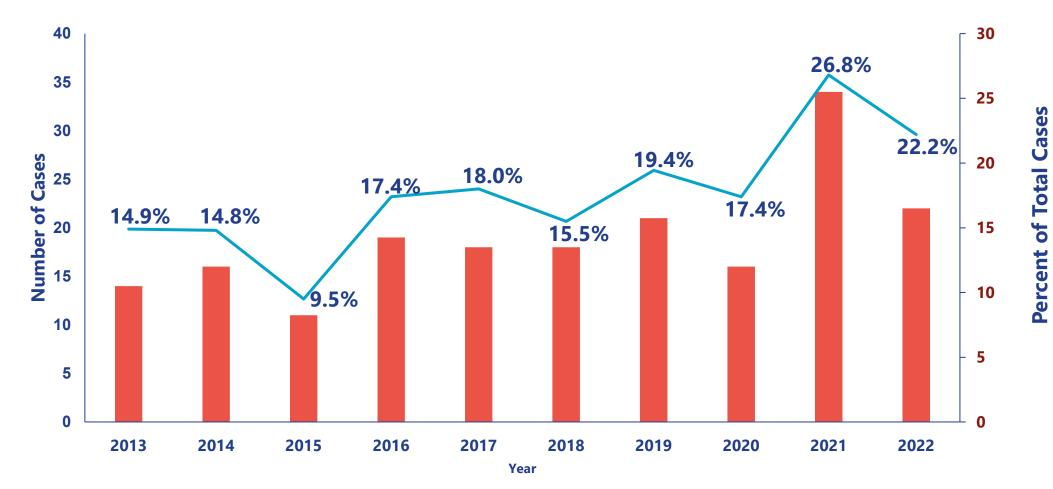


Most Commonly Reported Risk Factors among TB Cases, Indiana, 2022

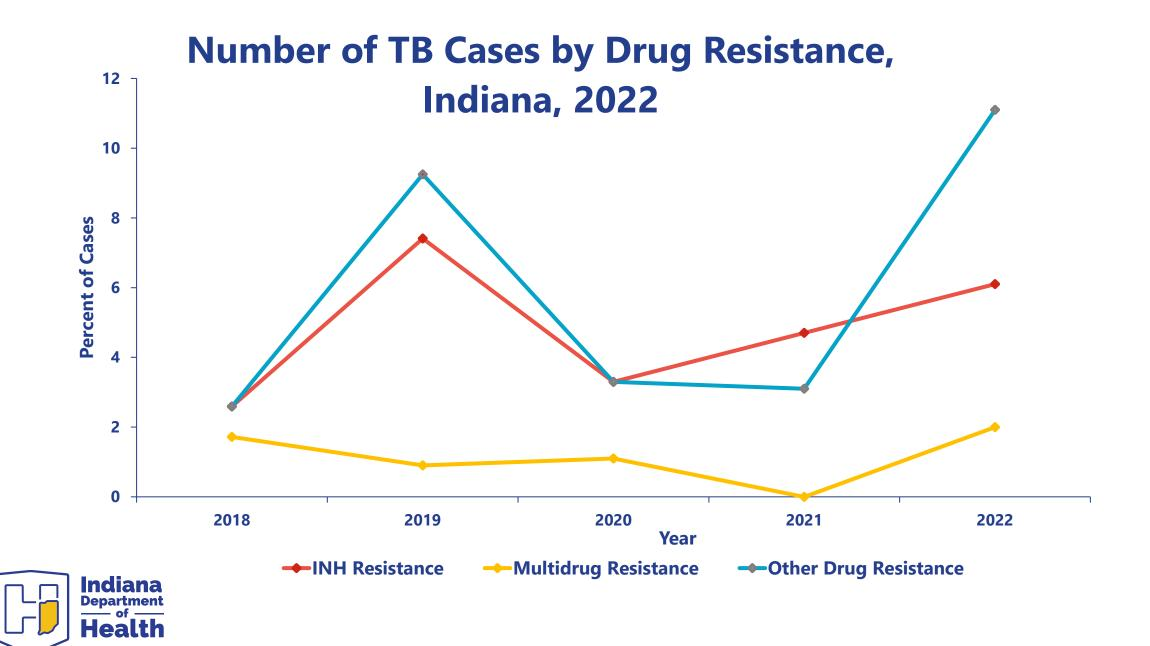
Risk Factor	Percent of Cases
Diabetes Mellitus	22.2%
Contact of Infectious TB Patient	9.1%
Immunosuppression (not HIV/AIDS)	6.1%
End-Stage Renal Disease	5.1%
History of Homelessness	5.1%
Excess Alcohol Use (past year)	4.0%
Non-injection Drug Use (past year)	4.0%
Incomplete LTBI Therapy	2.0%
Missed Contact	2.0%
Indiana	



TB Cases with Diabetes, Indiana, 2013-2022







My Kenya Experience




Moi Teaching & Referral Hospital, Cancer and Chronic Diseases Ctr

CHA DARIA CANCER

C DISEASES (FINTE

MOI TEACHING AND REFERRAL CHANDARIA CANCER AND CHRONIC



TB Director- Dr. Deniero



Overview of TB care in Kenya, 2023

Active TB Cases

- Smear for AFB staining
- Genexpert analysis for DNA detection and detection of rifampin resistance
- NO cultures done on routine cases
- RIPE started, nearly all SAT
- Respiratory isolation is rarely available

- Incidence Rate: **251** cases of TB per 100,000 population (*2.5 for U.S.*)
- HIV positive TB incidence 60
 - Overall incidence for HIV over 5%
- MDR TB incidence 2.6
- 90,000 cases last year in Kenya
- LTBI screening and treatment minimal (other than kids <5 and PLWH) due to high incidence rates
- Contact tracing is minimal



TB "Coughing Corner" and consultation room at a rural clinic site

SMS REMINDER

NUMBER 20381

oughing Corner

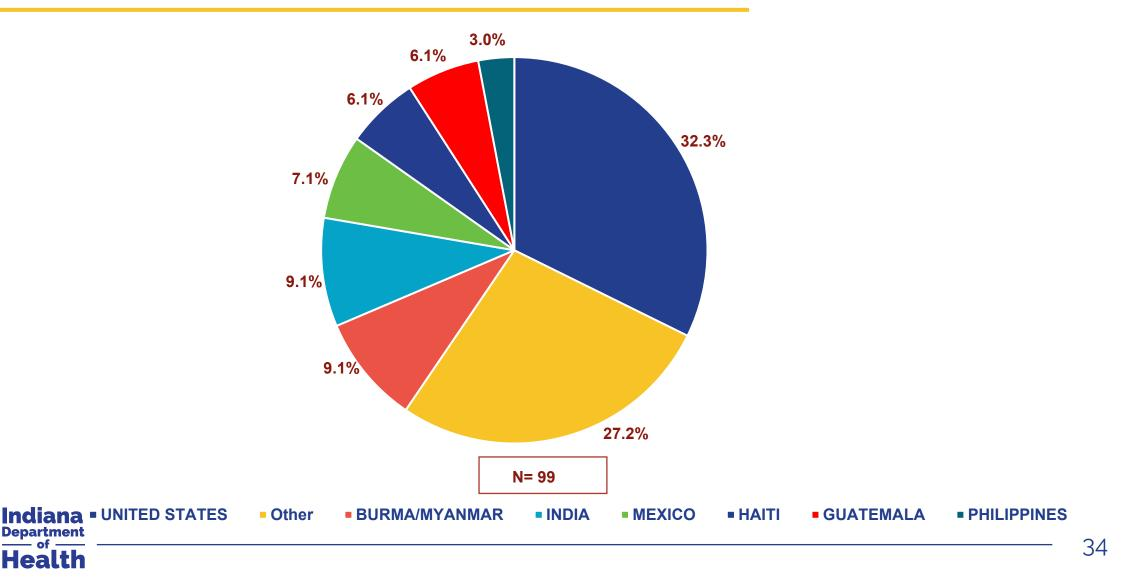


Thank you!

bradalle@iu.edu



TB Cases by Country of Birth, Indiana, 2022



TB Incidence Rate by Age Group, Indiana, 2018-2022

