

Health

2021 INFECTION CONTROL ASSESSMENT RESPONSE (ICAR) AND OUTBREAK REPORT (ORT)

JANUARY 2021-DECEMBER 2021

5/31/2022

BETHANY LAVENDER, RN, MPH IP EPIDEMIOLOGIST

OUR MISSION:

To promote, protect, and improve the health and safety of all Hoosiers.

OUR VISION:

Every Hoosier reaches optimal health regardless of where they live, learn, work, or play.



OVERVIEW

- □ The Numbers
- □ Analysis Information
- □ "What is a Pareto Chart?"
- □ ORT Strengths
- □ ICAR Strengths
- □ ORT Gaps
- □ Outbreak Summaries (Sept-Dec 2021)
- □ ICAR Gaps
- Notable Improvements from 2020
- Resources
- □ Questions/Discussion





Indiana Department of Health

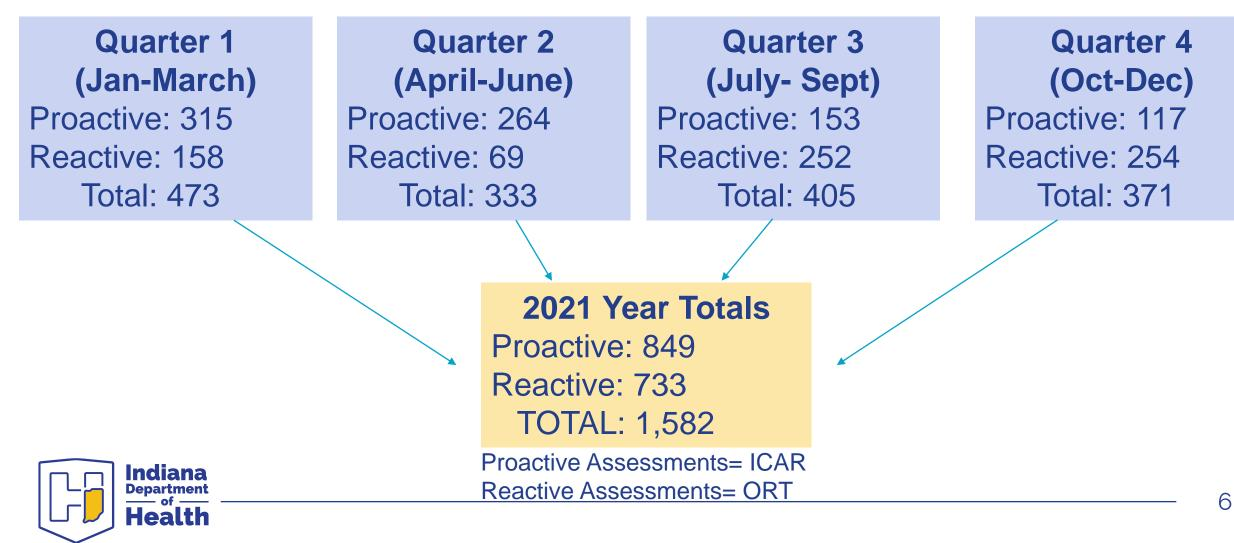
The Numbers

2021 IDOH IP Visit Totals

INDIANA IP DISTRICTS - 2021					
District	Prevention-based Assessments (ICAR)	Outbreak-based Assessments (ORT)	Total Prevention-based (ICAR) & Outbreak-based (ORT) Assessments		
1	93	100	193		
2	101	39	140		
3	80	58	138		
4	71	76	147		
5	162	100	262		
6	71	82	153		
7	65	65	130		
8	63	92	155		
9	54	59	113		
10	89	62	151		
	849	733	1582		



2021 Visit Totals by Quarter



*534 ICAR assessments completed using the comprehensive 2021 IDOH ICAR tool

Information about Analysis

- Things Potentially Affecting Data
 - Updated guidance & recommendations
 - Change in assessments tools (removed, altered, & added questions)
 - Some information is self-reported from the facilities
 - Leaving responses blank
 - Quarter 1 for ICARs, we did not have the IDOH ICAR REDCap

Assessment tools

- 2021 IDOH LTC ICAR (April 2021-Dec 2021)
- 2020 IDOH LTC ORT (Jan 2021 Dec 2021)

> IPC Strengths

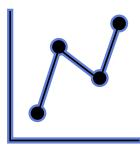
"yes" or "checked"

> IPC Gaps

"no" & "unknown"



|--|





COVID-19 ORT Strengths



2021 COVID-19 ORT Strengths

100.0% 99.6% 99.3% 99.5% 99.2% 99.2% 99.0% 98.8% Percentage of facilities (n=733) 98.7% 98.5% 98.5% 98.4% 98.5% 98.3% 98.3% 98.3% 98.1% 98.0% 97.5% 97.3% 97.0% 96.5% 96.0% 95.5% HCP & Res Visitors and Sinks available HCP screened at PPE supplies **PPE** scources Res screened PPE supplies Facility uses line EPA reg Suspected Preference for Contract tracing COVID-19 available for for HH vendors daily for COVID sufficient disinfectant COVID res ABHR each shift known list reeducated on testing support TBP COVID S&S sufficient screened s/s placed in TBP used

2021 ORT Strengths

Infection Control Strength



COVID-19 ORT Strengths 2021

- COVID Screenings
 - Staff, visitors, vendors, and residents
- PPE supplies are available, and sources are known
- Line lists and contact tracing
- Preference for ABHR
- HCP/residents are educated on s/s of COVID & suspected COVID + residents are placed in TBP

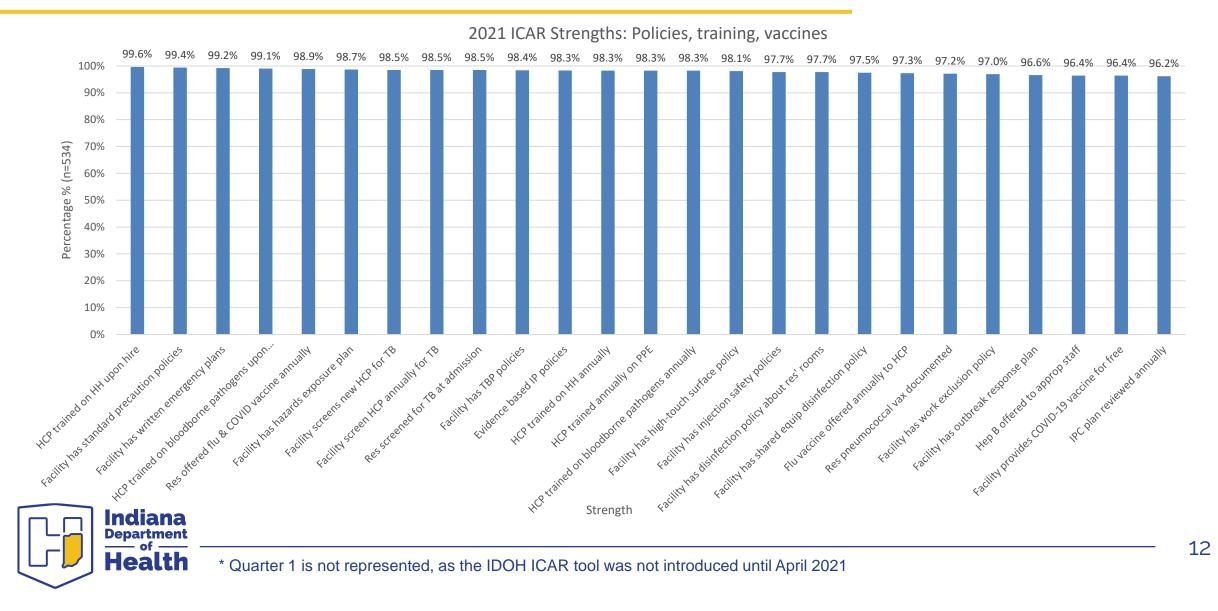




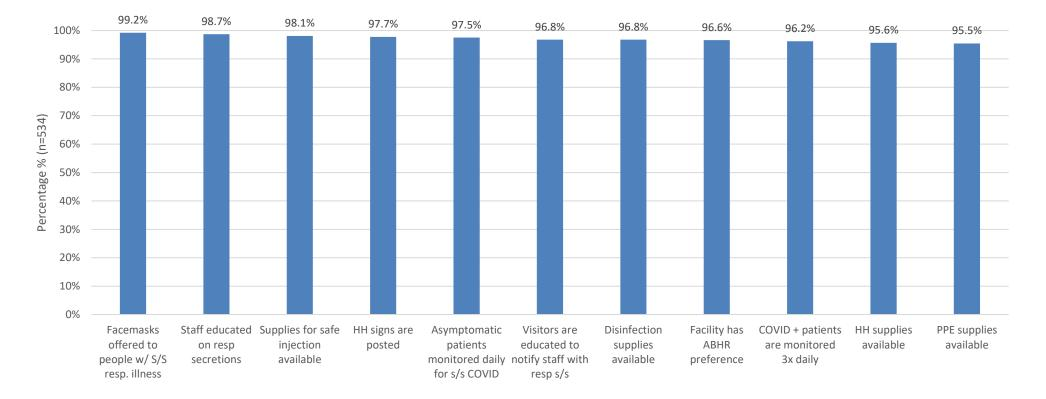


Infection Control (ICAR) Strengths

Infection Control (ICAR) Strengths 2021*



Infection Control (ICAR) Strengths from 2021*



2021 ICAR Strengths



Strength

Infection Control (ICAR) Strengths Reported 2021*

- Policies
 - Ex: TB policies, Injection safety policies, sick/work exclusion policy, standard precaution policies, etc.
- Training
 - Ex: Staff are trained on HH upon hire and annually, Staff trained on PPE annually, HCP trained on bloodborne pathogens, etc.
- Vaccines offered/infectious disease screenings
 - Ex: Residents offered flu vaccine annually, Hep B vaccines offered to appropriate staff, HCP screened annually for TB, etc.
- Supplies available
 - Ex: Supplies are available (injection safety, PPE, HH, disinfection)
- Monitoring for COVID
 - Ex: COVID patients checked for worsening symptoms, visitors are reminded to inform facilities of s/s, etc.
- Preference for ABHR and HH signs are posted





What's a Pareto Chart?



Pareto Charts

- Often used in quality assurance and business
- A bar graph that is made in descending order with cumulative percentage on a second vertical axis and represented by a line graph
- 80/20 Rule
 - Approximately 80% of effects occur due to approximately 20% of causes
- Vital Few vs Trivial Many
- Helps answer "What should I focus on improving?"

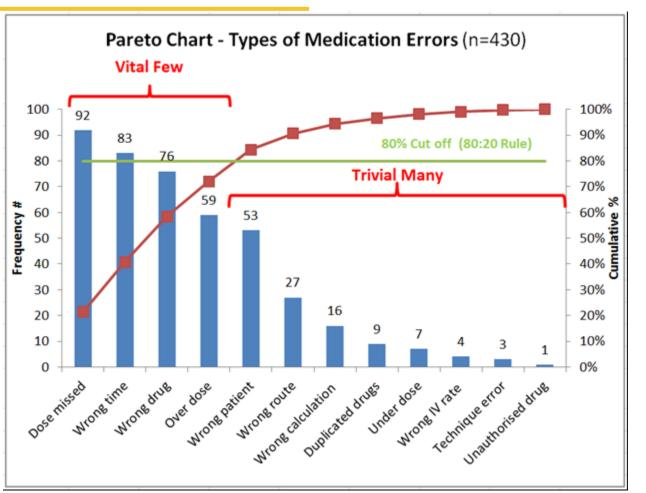


Image from: https://www.cec.health.nsw.gov.au/Quality-Improvement-Academy/quality-improvement-tools/pareto-charts

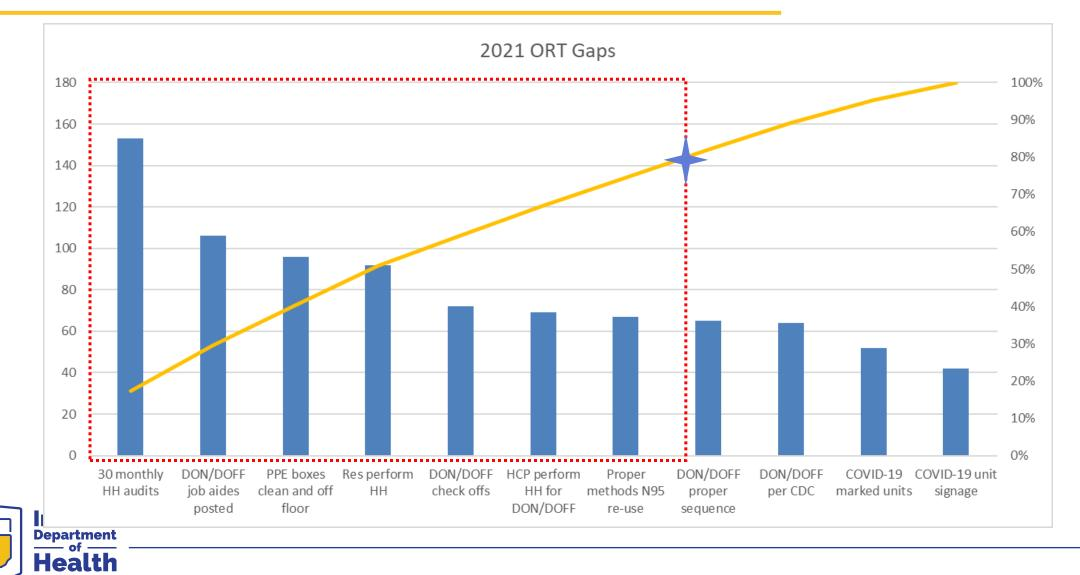






COVID-19 ORT Gaps

COVID-19 ORT Gaps for 2021 (n=733)



Vital Few Gaps for COVID-19 ORTs 2021

IPC Gaps	2021 Q1-Q4 (n=733)
Monthly hand hygiene audits	153 (21%)
Posting Don/Doff job aides	106 (14%)
PPE stored properly	96 (13%)
Residents perform hand hygiene	92 (12%)
Don/Doff competency check offs	72 (10%)
Hand hygiene when Don/Doff PPE	69 (9%)
Correct N95 re-use per CDC guidance	67 (9%)
Indiana Department of Health	19

Data Summary of COVID-19 Outbreak Questions (Sept- Dec 2021)

Who was identified as first case?	n=384
HCP/Staff	55.2% (212)
Resident	40.1%(154)
Staff/Resident case ID'd same time	2.3% (9)
Vaccine Status of First Case	n=384
Vaccine Status of First Case Fully vaccinated	n=384 47.1%(181)
Fully vaccinated	47.1%(181)

Why was the + HCP tested? *more than one choice could be selected*	n=221
Sick/symptomatic	83
Routine Testing	57
Known Exposure	48
Community cases increased	47
Unknown/not assessed	23
Recent travel	11

Potential exposures of + res *more than one choice could be selected*	n=163
Recent visitors	75
Recently Hospitalized	40
Med Appt or Dialysis	28
Excursion	19
Unknown/not assessed	10
ER visit	3



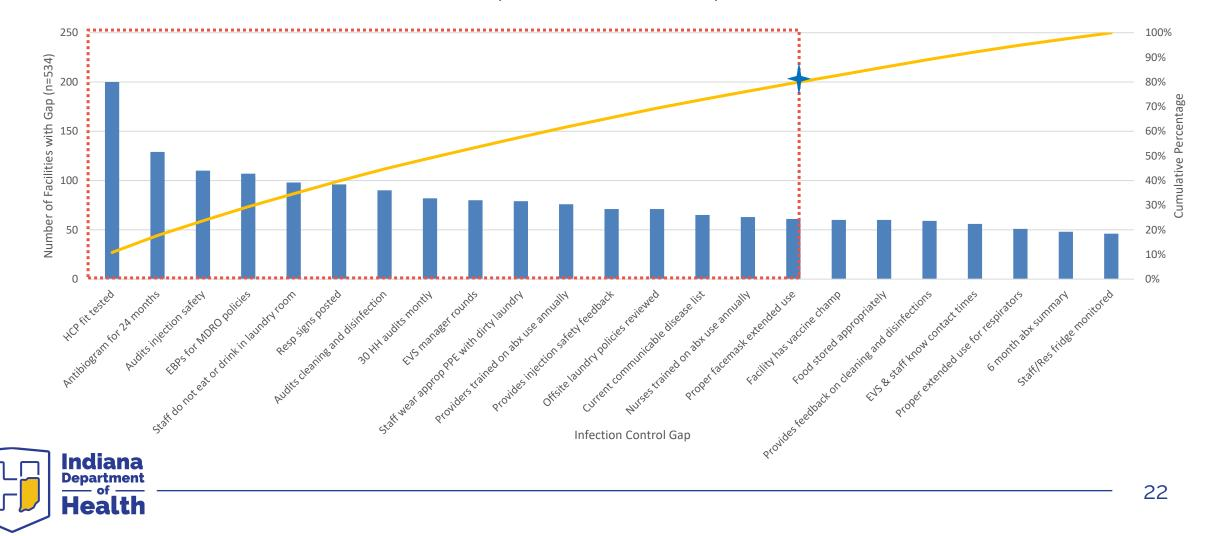


Infection Control (ICAR) Gaps



2021 Infection Control (ICAR) Gaps Pareto Chart

April-December 2021 ICAR Gaps




Vital Few 2021 Infection Control (ICAR) Gaps

	IPC Gaps	2021 Q2-Q4 (n=534) please note, IDOH ICAR tool was not utilized until Q2
	HCP are fit tested	200 (37%)
	Antibiogram for 24 months	129 (24%)
	Facility audits injection safety routinely	110 (21%)
	Evidence based MDRO policies	107 (20%)
	Staff do not eat/drink in the laundry room	98 (18%)
	Respiratory etiquette signs posted	96 (18%)
	Audits cleaning and disinfecting	90 (18%)
	Hand Hygiene audits monthly (30 per 100 residents)	82 (15%)
	EVS Manager rounds	80 (15%)
	Laundry staff wear appropriate PPE	79 (15%)
	Providers trained on antibiotic use annually	76 (14%)
	Provides injection safety feedback	71 (13%)
	Offsite laundry policies reviewed	71 (13%)
	Current communicable disease list	65 (12%)
	Nurses trained on antibiotic use annually	63 (12%)
راً ۲	Proper facemask extended use	61 (11%)

23

ORT

Notable Improvements 2020 Q4 to 2021 Q4





IPC Improvement Highlights (ORT)

Q4 2020

85% of facilities preferred ABHR

93% of facilities have COVID-19 EPA registered disinfectants

75% of facilities' staff were donning and doffing in proper sequence

92% of facilities were cohorting appropriately

90% of facilities had a line list

65% of facilities were completing the recommended amount of HH audits monthly



99% of facilities preferred ABHR

99% of facilities have COVID-19 EPA registered disinfectants

93% of facilities' staff were donning and doffing in proper sequence

96% of facilities were cohorting appropriately

97% of facilities had a line list

77% of facilities were completing the recommended amount of HH audits monthly

The IDOH 2020 LTC ORT used both years

Resources to help decrease the gaps and increase the strengths!





Resources

- IDOH Infection Prevention website
- The IDOH LTC Toolkit
- Project Firstline
- CDC's Long-term Care page
- Your District IP



Long Term Care Infection Prevention Team Districts

Tina Feaster CIC- Healthcare Associated Infections Supervisor Cfeaster@isdh.in.gov 317-233-7825

District 1: 66 facilities Janene Gumz-Pulaski RN, CIC JGumzPulaski@isdh.in.gov 317-499-3877

District 2 -72 facilities Victor Zindoga RN vzindoga@isdh.in.gov 317-509-8964

District 3- 72 facilities Pam Bennett RN pbennett@isdh.in.gov 317-476-0947

District 4: 67 facilities Angela Badibanga MPH <u>Abadibanga@isdh.in.gov</u> 317-695-3335

District 5: (shared 135) 65 facilities each Jason Henderson RN, jahenderson@isdh.IN.gov 317-719-0776 and Deanna Paddack RN dpaddack@isdh.in.gov 317-464-7710

District 6: 68 facilities Tanya Canales RN tcanales@isdh.in.gov 317-677-3583

District 7: 60 facilities Sara Reese RN sreese1@isdh.in.gov 317-450-8049

District 8: 72 facilities Jennifer Brinegar RN, jbrinegar@health.in.gov 317-903-5329

District 9: 68 facilities Mary Land RN <u>maland@isdh.in.gov</u> 317-617-5034

District 10: 63 facilities Mary Enlow RN menlow@isdh.in.gov 317-727-8431

Total 737 Facilities



Jennifer Spivey MSN, RN, CNOR, CIC, FAPIC – Program Manager, Infection Prevention

THANK YOUS FROM FACILITIES

Thanks so much!

Thank you for your time and help.

Thank you again, we greatly enjoyed your visit and support!

Thank you

Thank you for this feedback. You gave us great insight and we will ensure we make the necessary adjustments.

Thank you. We appreciate your time.

THANK You!!!!! Much appreciated.

Thank you for the guidance.

Thank you! We really appreciate you taking the time to come out to help us ensure we do everything in our power to combat this outbreak! The senior **communities** are genuinely blessed to have you working with them to overcome all this. It has been a long couple of years; and we need you all, like never before!!

Thanks for your report and visit! Appreciate your guidance and time.

Thanks so much! It was great to meet you!

Thank you so much! I appreciate you and love the knowledge and passion that you have !!

Your availability and knowledge as an Infection Control Specialist has been of great value to our team!

Thank you - we appreciate your oversight and help.



Thank you so much for visiting and providing information and recommendations. We appreciate your support.

28

THANK YOU FOR ALLOWING **US INTO** YOUR FACILITIES



Questions? Comments?