

INDIANA DEPARTMENT OF EDUCATION

Choice Scholarship Program Annual Report Participation & Payment Data



Table of Contents

INDIANA SCHOOL CHOICE SCHOLARSHIP PROGRAM HISTORY	3
ELIGIBILITY	
STUDENT ELIGIBILITY CRITERIA	3
INCOME ELIGIBILITY CRITERIA	6
STUDENT AND SCHOOL PARTICIPATION	6
PARTICIPATION BY GRADE LEVEL	9
PARTICIPATION BY GENDER	10
PARTICIPATION BY ETHNICITY	
PARTICIPATION BY GEOGRAPHIC AREA	12
TRACKS	
PARTICIPATION BY TRACK	13
PARTICIPATION BY PRIOR INDIANA PUBLIC SCHOOL ATTENDANCE	
2021-2022 NEW CHOICE STUDENT PARTICIPATION BY TRACK AND PRIOR INDIANA PUBLIC SCH ATTENDANCE	
SPECIAL EDUCATION	18
RETENTION	
PARTICIPANT RETENTION DURING THE SCHOOL YEAR	20
PARTICIPANT RETENTION BETWEEN SCHOOL YEARS	20
AWARDS	21
CALCULATION OF AWARD AMOUNT	
AWARD AMOUNT BY TRACK	
AWARD AMOUNT BY GRADE	26
AWARDS BY PUBLIC SCHOOL CORPORATION OF LEGAL SETTLEMENT	
AWARDS BY PARTICIPATING CHOICE SCHOOL	28
CHOICE SCHOLARSHIP PAYMENTS	
2021-2022 Choice Student Summary	
ADDITIONAL INFORMATION	
APPENDIX A: CHOICE SCHOLARSHIP STUDENTS BY SCHOOL CORPORATION OF LEGAL	
SETTLEMENT	
APPENDIX B: CHOICE SCHOLARSHIP STUDENTS BY CHOICE SCHOOL	41
APPENDIX C: CHOICE SCHOLARSHIP AWARD AMOUNTS BY CHOICE SCHOOL	
APPENDIX D: AWARD AMOUNTS BY SCHOOL CORPORATION OF LEGAL SETTLEMENT	63
APPENDIX E: SCHOOL CORPORATION BASED ON CHOICE SCHOOL LOCATION	
APPENDIX F: AWARD TYPES BY CHOICE STUDENT SCHOOL CORPORATION OF LEGAL	
SETTLEMENT	82
APPENDIX G: AWARD TYPES BY CHOICE SCHOOL	

The 2021-2022 Choice Scholarship Program Annual Report is the most up-to-date version of the report that was first released in January 2014. This version of the report reflects data from the 2020-2021 and 2021-2022 school years. Because some data will not be finalized until June, this information will not be available until the end of the school year and will be reflected in the 2022-2023 update of the Choice Scholarship Program Annual Report. Prior year Choice Scholarship Program Annual Reports, dating back to the first report in 2014, can be found on the Choice Scholarship Program website, https://www.in.gov/doe/students/indiana-choice-scholarship-program/.

Part of the Choice Scholarship Annual Report provides an overview of Indiana's Choice Scholarship Program that was passed into law as part of House Enrolled Act 1003-2011 (Public Law 92-2011). The Choice Scholarship Program provides Choice Scholarships to students who meet specific eligibility track and income criteria. Choice Scholarships are used to offset and assist with the cost of tuition and fees at participating Choice schools for eligible families.

The legal foundation for the Choice Scholarship Program can be found in IC 20-51 and 512 IAC 4, or by accessing information on the Choice Scholarship Program website.

ELIGIBILITY

To participate in the Choice Scholarship Program, a student must satisfy track and income eligibility requirements.

STUDENT ELIGIBILITY CRITERIA

All students must satisfy the following two requirements:

- 1. Have legal settlement in Indiana; and
- 2. Be at least five years of age and less than 22 years of age on August 1 of the school year.

After satisfying the two requirements listed above, a student must satisfy the requirements for one of the eligibility tracks.

For first year of the program, 2011-2012 school year, there were two eligibility tracks.

1. Two Semesters in Public School Track

- a. The student was enrolled in first through 12th grade in a public school, including a charter school, in Indiana for at least two semesters immediately preceding the first semester for which the individual receives a Choice Scholarship;
- b. Beginning with the 2013-2014 school year, kindergarten attendance could satisfy the two semesters in public school requirement; and
- c. The student is a member of a household with an annual income equal to or below 150% of the amount to qualify for the Federal Free or Reduced Price Lunch Program.

2. Previous Scholarship Granting Organization (SGO) Award Track

- a. The student received an SGO Scholarship in a previous school year, including a school year that does not immediately precede the school year for which the student is applying for a Choice Scholarship. The eight currently certified Scholarship Granting Organizations (SGOs) are:
 - Community Foundation of Elkhart County
 - Institute for Quality Education, Inc. (Formerly Educational Choice Charitable Trust)
 - LaGrange County Community Foundation, Inc. (Participation ended February 2020)
 - Professional Athletes of Indiana
 - Sagamore Institute Scholarships for Education
 - School Scholarship Granting Organization of Northeast Indiana, Inc.
 - The Lutheran Scholarship Granting Organization of Indiana
 - Tuition Assistance Fund of Southwestern Indiana (Closed February 2013); and
- b. The student is a member of a household with an annual income equal to or below 150% of the amount to qualify for the Federal Free or Reduced Price Lunch Program.

For the 2012-2013 school year, a third track, the Previous Choice Scholarship Student Track, became applicable. The Previous Choice Scholarship Student Track was written into the original statute. However, because the 2011-2012 school year was the first year of the Choice Scholarship Program, no student could have met the criteria for this track prior to the 2012-2013 school year.

3. Previous Choice Scholarship Student Track (Previous Choice)

a. 2012-2013 School Year

• The student received a Choice Scholarship in the previous school year.

b. 2013-2014 School Year

- The student received a Choice Scholarship in a school year that does not immediately precede the school year for which the student is applying for a Choice Scholarship; or
- The student received a Choice Scholarship in the immediately preceding school year, but the student exited the Choice school prior to the end of the school year.
- c. The student is a member of a household with an annual income equal to or below 150% of the amount to qualify for the Federal Free or Reduced Price Lunch Program.

For the 2013-2014 school year, legislative changes increased the number of eligibility tracks to seven.

4. Continuing Choice Scholarship Student Track (Continuing Choice)

- a. The student received a Choice Scholarship in the school year that immediately precedes the school year for which the student is applying for a Choice Scholarship;
- b. The student is required to have remained enrolled at the Choice school for the entirety of the immediately preceding school year; and
- c. The student is a member of a household with an annual income equal to or below 200% of the amount to qualify for the Federal Free or Reduced Price Lunch Program.

5. Special Education Track

- a. The student has a disability that requires special education services;
- b. An Individualized Education Program (IEP) pursuant to IC 20-35 or a Service Plan (SP) pursuant to 511 IAC 7-34 has been developed for the student; and

c. The student is a member of a household with an annual income equal to or below 200% of the amount to qualify for the Federal Free or Reduced Price Lunch Program.

6. "F" Public School Track

- a. The student would be required to attend a specific public school based on his/her residence that has been assigned an "F" grade;
- b. This track does not require prior attendance at the school; and
- c. The student is a member of a household with an annual income equal to or below 150% of the amount to qualify for the Federal Free or Reduced Price Lunch Program.

7. Sibling Track

- a. The sibling of the newly applying student received either a Choice Scholarship or an SGO scholarship in a preceding school year, including a school year that does not immediately precede the school year for which the student is applying for a Choice Scholarship;
- b. For purposes of the Choice Scholarship Program, the term "sibling" shall mean one of two or more individuals having one <u>or</u> both parents, guardians, or custodians in common. The term does not require a consanguineous (blood) relationship between the individuals; and
- c. The student is a member of a household with an annual income equal to or below 150% of the amount to qualify for the Federal Free or Reduced Price Lunch Program.

For the 2017-2018 school year, legislative changes increased the number of eligibility tracks to eight.

8. Pre-K Track

- a. The student received and used an Early Education Grant under IC 12-17.2-7.2 to attend Pre-K at an eligible Choice school;
- b. The student is applying for a Choice Scholarship at the same Choice school where they attended Pre-K with an Early Education Grant; and
- c. The student is a member of a household with annual income equal to or below 127% of the federal poverty level (69% of the amount to qualify for the Federal Free or Reduced Lunch Price Program).

For the 2021-2022 school year, legislative changes increased the number of tracks to nine but consolidated two to keep the number of tracks at eight.

9. Foster Track

- a. The student is placed in foster care, as defined in IC 31-0-2-46.7; and
- b. The student provides supporting documentation from a Department of Child Services (DCS) case worker.

For the 2021-2022 school year, legislative changes consolidated the Previous Choice Track and Continuing Choice Track. Now, only found under the Previous Choice Track, a student must have received a Choice Scholarship in any prior school year. Additionally, the household income limits for all eligibility tracks were raised to 300% of the amount to qualify for the Federal Free or Reduced Lunch Program.

INCOME ELIGIBILITY CRITERIA

The income criteria to participate in the Choice Scholarship Program for the 2021-2022 school year, shown in Table 1 below, are linked to the Federal Free or Reduced Price Lunch Program income guidelines. Due to legislative changes that started in the 2021-2022 school year, any student that is a member of a household with an annual income equal to or below 300% of the amount to qualify for the Federal Free or Reduced Price Lunch Program, qualifies for a 90% Choice Scholarship award. The same legislative changes removed 70% and 50% Choice Scholarship awards so that the award amount of a qualifying student is the lesser of their tuition and fees and the 90% award.

The 90% award amounts are percentages of the tuition support amounts that the respective student's public school corporation of legal settlement would receive if the student were enrolled in a public school in that corporation.

Table 1. Choice Scholarship Program Income Limits by Household Size 2021-2022 School Year						
300% of Reduc	300% of Reduced Lunch Eligibility					
Household Size	Annual Household Income Limit ¹					
1	\$71,484.00					
2	\$96,681.00					
3	\$121,878.00					
4	\$147,075.00					
5	\$172,272.00					
6	\$197,469.00					
7	\$222,666.00					
8	\$247,863.00					
9	\$273,060.00					
10	\$298,257.00					
Note: Income levels are determined in accordance with the Income Verification Rules document available at https://www.in.gov/doe/students/indiana-choice-scholarship-program/.						
¹ For a household size of eleven (11) or more, add \$25,197 to the annual limit for each additional member						

PARTICIPATION

STUDENT AND SCHOOL PARTICIPATION

Beginning with the 2019-2020 school year, a second Choice student application period was put in place. The original, period one, application is open from March 1 to September 1. The second application, period two, is open from November 1 to January 15. For purposes of the Annual Choice Report, a school is only counted as participating if they have one or more students receiving payment and students are only counted as participating if they receive a payment during the 2021-2022 school year.

After seeing the total number of participating students decrease for the first time in program history in the 2020-2021 school year, the 2021-2022 school year saw the largest growth since the 2014-2015 school year. Last year, the 2020-2021 Choice Scholarship Program had 35,112 participating students in period one, 586 participating students in period two, and 324 participating schools. The 2021-2022 school year saw an increase in participating schools to 330. There were 43,559 participating students in period one and 817 participating students for period two, which increased the total number of participating students for the 2021-2022 school year to 44,376.

The period two application was established, by law, to provide an opportunity for eligible Choice students to transfer to a new Choice school and receive a Choice Scholarship after the September 1 deadline. However, 817 students did not participate during period one and were new in participating in the 2021-2022 Choice Scholarship Program. Additionally, there were 95 participating students from period one that participated in period two. Because these students were counted in the student count for period one, they were excluded from the period two count of 817, to avoid a duplicated count.

Table 2. Student Participation							
Year	Application Period	Student Count	Change from Previous Year	% Change from Previous Year			
	Period One	35,112	-1,136	-3.13%			
2020-2021	Period Two	586	127	27.67%			
	Total	35,698	-1,009	-2.75%			
	Period One	43,559	8,447	24.06%			
2021-2022	Period Two	817	231	39.42%			
	Total	44,376	8,678	24.31%			

The change in student participation is illustrated in Table 2.

Table 3 illustrates the participating student applicant types for 2021-2022 period two participating students. The table details whether a student participated in 2021-2022 period one, transferred schools, and participated for 2021-2022 period two; or if the student did not participate during 2021-2022 period one and participated for 2021-2022 period two and received only a period two Choice Scholarship award for the 2021-2022 school year.

Table 3. Period Two Participating Student Applicant Types						
Year	Year New Applicants Transfer Applicants Total					
2020-2021	586	49	635			
2021-2022	817	95	912			

Table 4, below, illustrates students that transferred during the 2021-2022 school year and participated in both application periods. The table shows students that participated during the first period application, left their original Choice school, and whether they returned to the same Choice school to apply and participate for the second period or enrolled, applied, and participated at a different Choice school for the second period. With 87 students changing schools from period one to period two, this means only 9.54% of period two participants and 0.20% of students are utilizing the period two application as it was intended.

Table 4. Period Two Participating Student Transfer Types							
Year	Year Same School Different School Total						
2020-2021	10	39	49				
2021-2022 8 87 95							

The change in school participation from the 2020-2021 school year to the 2021-2022 school year is illustrated in Table 5.

Table 5. School Participation					
Year	% Change from Previous Year				
2020-2021	324	-2	-0.61%		
2021-2022	330	6	1.85%		

Nonpublic schools, consisting of Choice and non-Choice schools, accounted for 7.02% of statewide student enrollment for the 2020-2021 school year. This is a decrease of 0.36% from the 2019-2020 school year. Choice student enrollment decreased 0.03% over the same time period, which is only reflected by the period one count of 35,112. Overall state enrollment decreased, but Traditional Public and Public Charter schools had marginal increase in percentage. All other school types saw a decrease in enrollment percentage.

Table 6a. Count of Statewide Student Enrollment by School Type						
Year	Traditional Public	Public Charter	Non-Public (Excluding Choice Students) *	Choice	Other	Total
2020-2021	982,447	49,691	42,958	35,112	1,876	1,112,084
2021-2022	984,923	50,073	39,818	43,559	1,701	1,120,074
* Includes only a	* Includes only accredited non-public schools that report to the Indiana Department of Education.					

Table 6b. % of Statewide Student Enrollment by School Type							
Year	Traditional Public	Public Charter	Non-Public (Excluding Choice Students) *	Choice	Other	Total	
2020-2021	88.34%	4.47%	3.86%	3.16%	0.17%	100.00%	
2021-2022	87.93%	4.47%	3.56%	3.89%	0.15%	100.00%	
* Includes only a	* Includes only accredited non-public schools that report to the Indiana Department of Education.						

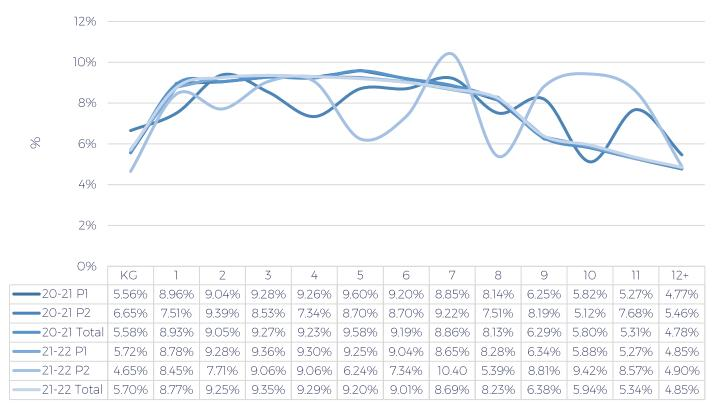
PARTICIPATION BY GRADE LEVEL

The count of program participants by grade level, as well as the percent each grade level accounted for in terms of program participation in each year are detailed in Table 7. From the 2020-2021 school year to the 2021-2022 school year, no grade level increased or decreased by more than 0.39% as a percentage of participating students in the Choice Scholarship Program. The largest decrease, 0.39%, was found in the fifth grade. The largest increase, 0.20%, was found in the second grade.

The graph on the following page shows the marginal changes from the 2020-2021 school year to the 2021-2022 school year. The percentages for period one and total participants in both 2020-2021 and 2021-2022 are similar and with minimal change. The lines for period one and total are so closely aligned that they overlap and a solitary line can hardly be seen in the graph. Both period two for 2020-2021 and 2021-2022 show no pattern or similarity to the other groups of data.

Table 7. Participation by Grade Level						
	2	.020-202	21	2	2021-2022	2
Grade	Period One	Period Two	Total	Period One	Period Two	Total
KG	1,953	39	1,992	2,490	38	2,528
1	3,145	44	3,189	3,823	69	3,892
2	3,176	55	3,231	4,041	63	4,104
3	3,258	50	3,308	4,076	74	4,150
4	3,251	43	3,294	4,050	74	4,124
5	3,370	51	3,421	4,030	51	4,081
6	3,230	51	3,281	3,940	60	4,000
7	3,107	54	3,161	3,770	85	3,855
8	2,859	44	2,903	3,608	44	3,652
9	2,196	48	2,244	2,760	72	2,832
10	2,042	30	2,072	2,561	77	2,638
11	1,850	45	1,895	2,298	70	2,368
12+	1,675	32	1,707	2,112	40	2,152
Total	35,112	586	35,698	43,559	817	44,376

Participation by Grade Level



PARTICIPATION BY GENDER

Tables 8a and 8b provide data on the gender of participating Choice Scholarship students. In each year of the program, slightly more female students have participated than male students. However, there has been a slight decrease each year in the number of female participating students and a slight increase in male participating students. The changes in each year are marginal and female students still make up over 50% of the participating students in the Choice Scholarship Program. Overall, the percentages for male and female participating students were 50% each. From the 2020-2021 school year to the 2021-2022 school year, there was a 0.21% increase in male students and 0.21% decrease in female students for the total.

Table 8a. Count of Participation by Gender						
Year	Application Period	Female	Male	Total		
	Period One	17,700	17,412	35,112		
2020-2021	Period Two	290	296	586		
	Total	17,990	17,708	35,698		
	Period One	21,852	21,707	43,559		
2021-2022	Period Two	417	400	817		
	Total	22,269	22,107	44,376		

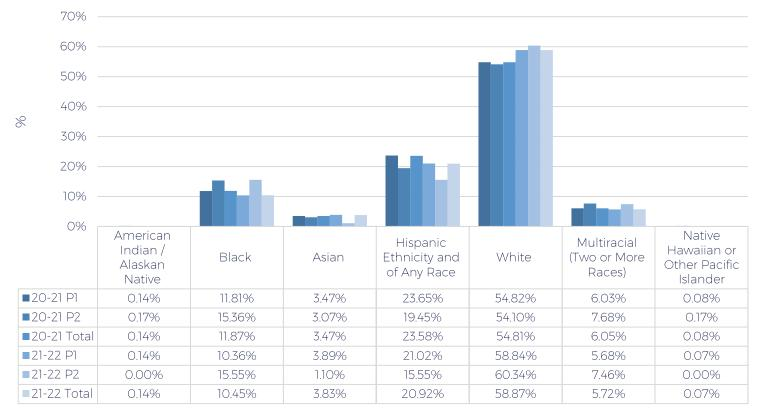
Table 8b. % of Participation by Gender						
Year	Application Period Female Male Tota					
	Period One	50.41%	49.59%	100.00%		
2020-2021	Period Two	49.49%	50.51%	100.00%		
	Total	50.39%	49.61%	100.00%		
	Period One	50.17%	49.83%	100.00%		
2021-2022	Period Two	51.04%	48.96%	100.00%		
	Total	50.18%	49.82%	100.00%		

PARTICIPATION BY ETHNICITY

Table 9 details the reported ethnicity of Choice Scholarship students from the 2020-2021 and 2021-2022 school years.

Table 9. Participation by Ethnicity						
		2020-2021			2021-2022	
Ethnicity	Period One	Period Two	Total	Period One	Period Two	Total
American Indian / Alaskan Native	48	1	49	60	0	60
Black	4,146	90	4,236	4,511	127	4,638
Asian	1,220	18	1,238	1,693	9	1,702
Hispanic Ethnicity and of Any Race	8,304	114	8,418	9,158	127	9,285
White	19,249	317	19,566	25,630	493	26,123
Multiracial (Two or More Races)	2,117	45	2,162	2,476	61	2,537
Native Hawaiian or Other Pacific Islander	28	1	29	31	0	31
Total	35,112	586	35,698	43,559	817	44,376

The graph below depicts the percentage of participation by reported ethnicity of Choice Scholarship students. *Asian* and *white* ethnicities were the only ethnicities that saw an increase from 2020-2021 to 2021-2022. *White* saw the largest increase at 4.06%. While *Hispanic ethnicity and of any race* makes up the second largest group of students, *Hispanic ethnicity and of any race* saw the largest decrease from 2020-2021 to 2021-2022 at 2.66%. All other ethnicities increased by less than 0.66%. The graph illustrates how closely the percentages for period one and total are for both 2019-2020 and 2020-2021. Additionally, the graph illustrates how period two fluctuates from other illustrated periods.



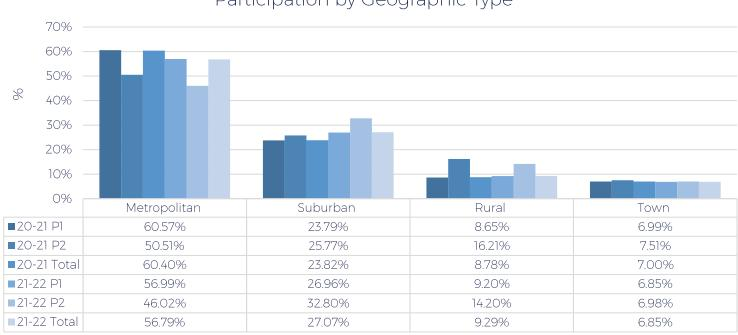
Participation by Ethnicity

PARTICIPATION BY GEOGRAPHIC AREA

Each public school corporation in Indiana is categorized as one of four geographic types *–metropolitan, suburban, rural,* or *town.* The geographic area for each student is determined by the public school corporation where the student lives. As illustrated in Table 10, most students live in a *metropolitan* area. However, *metropolitan* saw the largest decrease from the 2020-2021 school year to the 2021-2022 school year at 3.61%. *Town* also experienced a decrease during the same time period of 0.15%. Meanwhile, *suburban* and *rural* both experienced an increase from the 2020-2021 school year to the 2021-2022 school year of 3.25% and 0.52%, respectively.

Table 10. Participation by Geographic Area								
Year	Application Period	Metropolitan	Suburban	Rural	Town	Total		
	Period One	21,266	8,353	3,038	2,455	35,112		
2020-2021	Period Two	296	151	95	44	586		
	Total	21,562	8,504	3,133	2,499	35,698		
	Period One	24,824	11,744	4,008	2,983	43,559		
2021-2022	Period Two	376	268	116	57	817		
	Total	25,200	12,012	4,124	3,040	44,376		

As illustrated in the graph below, the percentages for most geographic types are similar for period one and total. However, period two data, like many other tables have shown, do not follow the same trend or percentages.



Participation by Geographic Type

TRACKS

PARTICIPATION BY TRACK

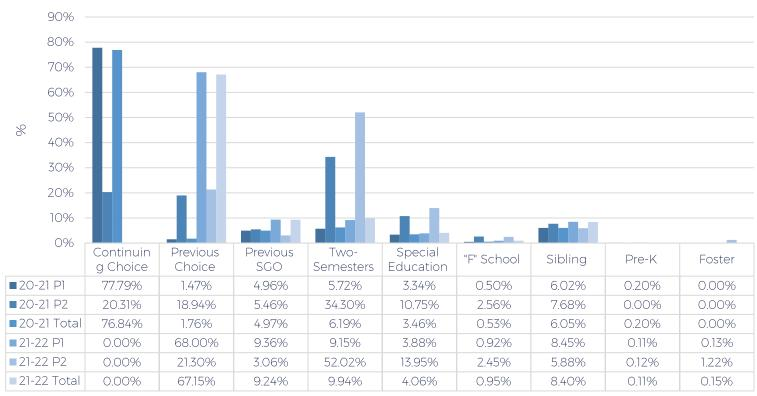
Table 11 depicts the track selected on Choice applications at the time the applications were submitted. A student can satisfy the eligibility criteria of more than one track, but only one can be selected at the time of application. As illustrated in Table 11 and the graph that follows, a majority of students participating in the 2021-2022 Choice Scholarship Program utilized the Previous Choice Track. As described at the

beginning of the report, the Previous Choice Track and Continuing Choice Track were consolidated beginning in the 2021-2022 school year due to legislative changes.

Table 11. Participation by Track								
Eligibility Track		2020-2021			2021-2022			
Eligibility Track	Period One	Period Two	Total	Period One	Period Two	Total		
Continuing Choice	27,312	119	27,431	N/A	N/A	N/A		
Previous Choice	517	111	628	29,622	174	29,796		
Previous SGO	1,743	32	1,775	4,077	25	4,102		
Two-Semesters	2,009	201	2,210	3,987	425	4,412		
Special Education	1,172	63	1,235	1,689	114	1,803		
"F" School	175	15	190	401	20	421		
Sibling	2,114	45	2,159	3,681	48	3,729		
Pre-K	70	0	70	47	1	48		
Foster	N/A	N/A	N/A	55	10	65		
Total	35,112	586	35,698	43,559	817	44,376		

The Continuing Choice Track has long been the most frequently utilized Choice Scholarship eligibility track. The reason behind this is that as students come into the program, they remain in the program, continuing to utilize the Continuing Choice Track while the cumulative number of students grows. However, since it was consolidated into the Previous Choice Track, the Previous Choice Track is now the most frequently used eligibility track. The Previous Choice Track saw the largest percentage increase from 2020-2021 to 2021-2022 at 65.39% due to the consolidation. All other eligibility tracks increased besides the Continuing Choice and Pre-K Tracks that saw a decrease of 76.84%, and 0.09%, respectively.

As can be seen in the graph on the next page, the percentages for period one and total for 2020-2021 and 2021-2022 are consistent, while period two for both years show the opposite growth from the other periods. As stated above, the Continuing Choice Track had the largest decrease year-over-year. Over half of participating period two students utilized the Two Semester Track. This number suggests that the students utilizing the second period application are students that are transferring from their 2021-2022 public school to a Choice school.



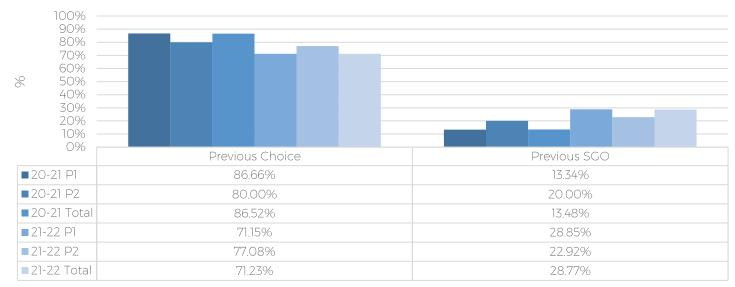
Participation by Track

There are two eligibility branches within the Sibling Track. A sibling of a student who received either a Choice Scholarship or an SGO award in a previous school year is eligible for the Sibling Track. The use of the Sibling Track saw an increase from last year. As illustrated in Table 12 below and the graph on the next page, the majority, 71.23%, of students who applied under the Sibling Track were siblings of previous Choice Scholarship students. With more students using the Previous Choice Track, the use of the Sibling Track through a previous Choice Scholarship continues to grow. However, the use of the Sibling Track due to the sibling receiving a previous SGO award grew from 13.48% in 2020-2021 to 28.77% in 2021-2022.

Table 12. Sibling Track Participation by Sibling Award Type							
Year	Application Period	Previous Choice	Previous SGO	Total			
	Period One	1,832	282	2,114			
2020-2021	Period Two	36	9	45			
	Total	1,868	291	2,159			
	Period One	2,619	1,062	3,681			
2021-2022	Period Two	37	11	48			
	Total	2,656	1073	3,729			

The graph on the next page shows that the Sibling Track is mainly growing due to the number of siblings of students that have received a Choice Scholarship in a prior year.

Sibling Track Participation by Sibling Award Type



PARTICIPATION BY PRIOR INDIANA PUBLIC SCHOOL ATTENDANCE

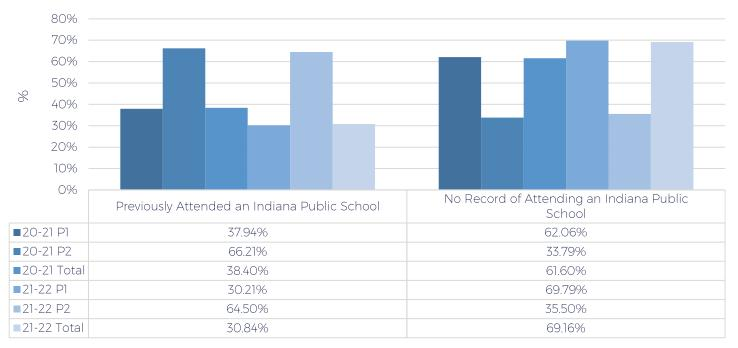
Table 13 below and the graph found on the next page provide the count and percentage of Choice Scholarship students who previously attended an Indiana public school at any point in their educational history.

Table 13. Participation by Student Prior Indiana Public School Attendance							
Year	Application Period	Previously Attended an Indiana Public School	No Record of Attending an Indiana Public School	Total			
	Period One	13,320	21,792	35,112			
2020-2021	Period Two	388	198	586			
	Total	13,708	21,990	35,698			
	Period One	13,158	30,401	43,559			
2021-2022	Period Two	527	290	817			
	Total	13,685	30,691	44,376			

In each subsequent year of the Choice Scholarship Program, the percentage of Choice students who previously attended an Indiana public school at any point in their educational history has decreased. For the 2021-2022 school year, less than 31% of students participating in the Choice Scholarship Program have a record of previously attending an Indiana public school. While students can enter the Choice Scholarship Program through any one of the eight tracks, as more students without an attendance record in an Indiana public school use the Previous Choice Track, the number of students without an attendance record in an Indiana public school will most likely continue to grow.

The percentage change from 2020-2021 to 2021-2022 is consistent with prior years. The percentages for period one and total in 2020-2021 and 2021-2022 are comparable, while the percentages for period two for both years show the opposite of period one and total but are consistent from year to year. As stated on

page 17, much like period two for 2020-2021, participation in 2021-2022 period two suggests that the students left their public school during 2021-2022 and enrolled and applied at a Choice school during the second period application window.



Participation by Student Prior Indiana Public School Attendance

2021-2022 NEW CHOICE STUDENT PARTICIPATION BY TRACK AND PRIOR INDIANA PUBLIC SCHOOL ATTENDANCE

Of the 44,376 students participating in the 2021-2022 Choice Scholarship Program, 29,796 received a Choice Scholarship by applying under the Previous Choice Track. Of the other 14,580 students in the program, 4,412 applied under the Two Semesters in a Public School Track. Excluding the 48 students that used the Pre-K Track, the remaining 10,120 students applied under the "F" School, Previous SGO, Sibling, and Special Education Tracks. The Foster, "F" School, Previous SGO, Sibling, and Special Education Tracks in an Indiana public school.

Table 14 illustrates whether each student who applied under one of these tracks previously attended an Indiana public school at any point in his/her educational history. 2021-2022 period one and 2021-2022 total were very similar in percentages for both students that attended public school and those that did not. For these two different sets of data, "F" School Track saw roughly a 3.30% increase of students that never attended public school, Previous SGO Track saw roughly a 2.85% increase of students that never attended public school, Sibling Track saw roughly a 2.39% increase of students that never attended public school, and the Special Education Track saw roughly a 12.15% increase of students that never attended public school.

Overall, new Choice students using the tracks listed in Table 14 on the next page showed a decrease of 5.38% in period one, a decrease of 2.12% in period two, and a decrease of 5.49% in the percentage of students who have a record of attending an Indiana public school compared to the 2020-2021 school year.

Table 14. 20)21-2022 New		ents by Foste al Education		Previous SGO,	Sibling, and
Track	Application Period	Total Count	Attended an Indiana Public School	%	Never Attended an Indiana Public School	%
	Period One	55	29	52.73%	26	47.27%
Foster	Period Two	10	7	70.00%	3	30.00%
	Total	65	36	55.38%	29	44.62%
	Period One	401	51	12.72%	350	87.28%
"F" School	Period Two	20	6	30.00%	14	70.00%
	Total	421	57	13.54%	364	86.46%
Draviaura	Period One	4,077	524	12.85%	3,553	87.15%
Previous SGO	Period Two	25	6	24.00%	19	76.00%
300	Total	4,102	530	12.92%	3,572	87.08%
	Period One	3,681	245	6.66%	3,436	93.34%
Sibling	Period Two	48	13	27.08%	35	72.92%
	Total	3,729	258	6.92%	3,471	93.08%
	Period One	1,689	569	33.69%	1,120	66.31%
Special Education	Period Two	114	60	52.63%	54	47.37%
	Total	1,803	629	34.89%	1,174	65.11%
	Period One	9,903	1,418	14.32%	8,485	85.68%
Total	Period Two	217	92	42.40%	125	57.60%
	Total	10,120	1,510	14.92%	8,610	85.08%

SPECIAL EDUCATION

During the 2013 legislative session of the Indiana General Assembly, legislation was passed adding the Special Education Track and allowing nonpublic schools to be the designated special education service provider for eligible Choice Scholarship students. Choice schools that are selected as the special education services provider and agree to provide special education services to eligible Choice Scholarship students, may receive state special education funding for eligible Choice students. Prior to this legislation, non-public schools were not eligible to receive state special education funding for any eligible special education student.

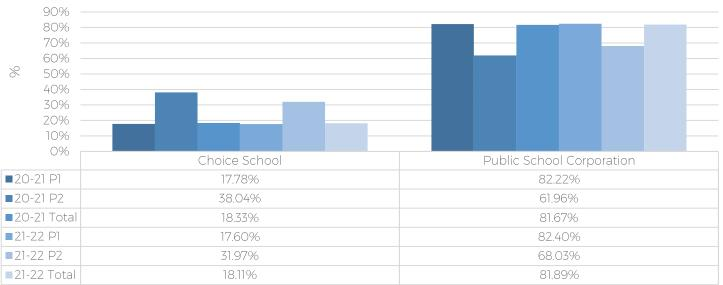
At the time of application, the parent/guardian of a Choice student who qualifies to receive special education services must designate the Choice school or the public school corporation as the special education service provider. If the Choice school is selected as the special education service provider, the school is eligible to receive State special education funding for any eligible special education Choice student.

Table 15 and the graph below detail the special education service provider selection of eligible Choice Scholarship students by their respective parent/guardian. For the 2021-2022 school year, 4,135 participating Choice Scholarship students were eligible for special education as reported on their Choice Scholarship application. Of these students, 749, or 18.11%, selected their Choice school as the special education service provider while the other 3,386, or 81.89%, selected the public school corporation where the Choice school is located.

Compared to the 2020-2021 school year, 0.22% less applicable students chose the Choice school as the special education service provider in 2021-2022. Period one and total percentages for 2020-2021 and 2021-2022 were all between about 18 and 19% for Choice school and between 81 and 82% for the public school corporation. Period two showed much different percentages, coming in around 38 and 32%, for 2020-2021 and 2021-2022, respectively, of students selecting the Choice school as the special education service provider while 62 and 68%, for 2020-2021 and 2021-2022, respectively, selected the public school corporation.

Table 15. Special Education Service Provider Selection Count							
Year	Application Period	Choice School	Public School Corporation*	Total			
	Period One	579	2,678	3,257			
2020-2021	Period Two	35	57	92			
	Total	614	2,735	3,349			
	Period One	702	3,286	3,988			
2021-2022	Period Two	47	100	147			
	Total	749	3,386	4,135			
* The public sch	nool corporation where	the Choice school is l	ocated not the studer	it's school			

* The public school corporation where the Choice school is located, not the student's school corporation of legal settlement



Special Education Service Provider Selection Percentage

For the 2021-2022 school year, 77 Choice schools were selected as the special education service provider for at least one eligible Choice Scholarship student, but only 64 of the schools received a payment for at least one student. The information shown in Table 16 shows the special education payment information for Choice schools for 2020-2021. In 2020-2021, Choice schools received a combined special education payment for eligible Choice students of \$1,672,939.47. In cases where a parent/guardian who designated the Choice school as the service provider exited the Choice school prior to the end of the school year, a prorated refund of the special education funding was returned to IDOE.

Table 16. Special Education Payment and Refunds					
2020-2021					
Payment	\$1,672,939.47				
Refunds	(\$22,538.77)				
Net Payment	\$1,650,400.70				
Note: The 2021-2022 information is not available at this time due to outstanding refunds. 2021-2022 information will be included in the 2022-2023 Choice Annual Report.					

RETENTION

PARTICIPANT RETENTION DURING THE SCHOOL YEAR

Participating Choice schools are required to report a Choice Scholarship student who withdraws from the Choice school to IDOE within five days of the student's exit date. Table 17 provides the count and percentage of participating students who exited a Choice school prior to the last day of school.

Table 17. Students Who Exited Choice School Before Last Day							
Year	Application Period	Total Count	Count Who Exited	%			
	Period One	36,248	1,231	3.40%			
2019-2020	Period Two	459	24	5.23%			
	Total	36,707	1,255	3.42%			
	Period One	35,112	759	2.16%			
2020-2021	Period Two	586	26	4.44%			
	Total	35,698	785	2.20%			
Note: The 2021-20	Note: The 2021-2022 information is not available at this time. It will be included in next year's updated report.						

PARTICIPANT RETENTION BETWEEN SCHOOL YEARS

Table 18 on the next page illustrates participating student retention in the Choice Scholarship Program between school years. Of the 44,376 Choice Scholarship students who participated in the 2021-2022 Choice Scholarship Program, 28,534 of those students participated in the 2020-2021 school year. For the 2021-2022 school year, 29,796 students applied under the Previous Choice Scholarship Track. This means that 544 students were eligible for the Previous Choice Track in the 2021-2022 school year but utilized a different eligibility track on their respective applications.

Table 18. Choice Student Retention from the Previous Year							
Year	Total Students	Participated in the Previous Year	Did Not Participate in the Previous Year	% Retained from Previous Year			
2020-2021	35,698	28,534	7,164	79.93%			
2021-2022	44,376	29,252	15,124	65.92%			

AWARDS

CALCULATION OF AWARD AMOUNT

Currently, the value of the Choice Scholarship is the lesser of two amounts:

- 1) Tuition and fees charged to the student at the eligible Choice school; or
- 2) An amount based off the per-student State funding for the student's public school corporation of residence, determined as follows:
 - 90% of the funding formula amount if household income is up to 300% of Federal Free or Reduced Price Lunch eligibility.

The 90% amount calculation, which use the per-student State funding amount by public school corporation of residence for the 2021-2022 school year, were posted at https://www.in.gov/doe/students/indiana-choice-scholarship-program/. Currently, the 2022-2023 estimated award amounts are found on the Choice website.

Beginning in the 2015-2016 school year, the maximum award amount of \$4,800 for grades one through eight was removed. Thus, the maximum award amount is the lesser of the tuition and fees charged to the student at the eligible Choice school or the 90% Choice Scholarship award amounts based on the funding formula.

AWARDS BY TYPE

The 2021-2022 school year was the first year of the Choice Scholarship Program to have only a 90% award type due to 70% and 50% award amounts being repealed. As stated previously in this report, the award amount for a student is the lesser of their respective Choice school's tuition and fees amount entered on the applying student's application or the 90% tuition support amount for the public school corporation of legal settlement entered on the applying student's application. Table 19 on the next page shows the number of students that had tuition and fees as the lesser amount and the number of students that had tuition and fees as the lesser amount and the number of students that had tuition the settlement.

Table 19 Count of Award Types								
Year	Application Period	90% Award	70% Award	50% Award	Tuition and Fees	Total		
	Period One	13,277	3,125	6,724	11,986	35,112		
2020-2021	Period Two	316	46	78	146	586		
	Total	13,593	3,171	6,802	12,132	35,698		
	Period One	21,313	N/A	N/A	22,246	43,559		
2021-2022	Period Two	536	N/A	N/A	281	817		
	Total	21,849	N/A	N/A	22,527	44,376		

The graph below shows that, due to the repeal of 70% and 50% award types, the 90% award type increased 11.16% and the tuition and fees award type increased 16.77% from the 2020-2021 school year to the 2021-2022 school year. The graph also shows that the distribution of award types is almost even with 90% at 49.24% for 2021-2022 and tuition and fees at 50.76% for 2021-2022.

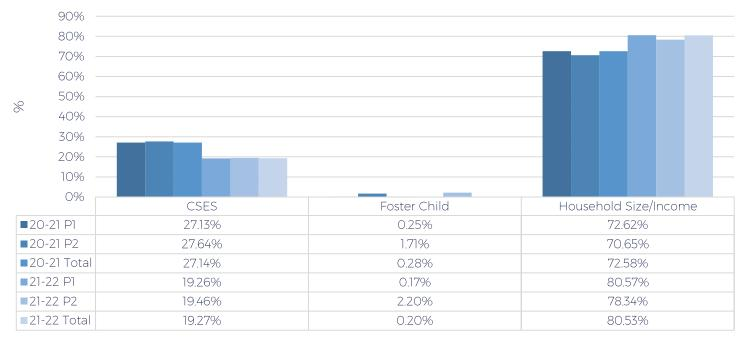


Percent of Award Types

In addition to household income and household size, the Choice Scholarship Program utilizes the Choice Scholarship Eligibility System (CSES) and legal foster child status as verification that Choice students satisfy the income eligibility aspect of the application process. These two means of income verification are not required by law but have been implemented by IDOE to assist schools and families. The CSES is a database compiled of students who qualify for certain benefits from other State administered financial assistance programs. In addition, if a child has legal status as a foster child, the income eligibility criteria for the Choice Scholarship Program is satisfied. Students using CSES and foster child status are eligible if they meet the requirements for one of the eight tracks. The award amount for students using household size and income is dependent on their income and track. Table 20 on the next page outlines the breakdown of students by the avenue in which they satisfied the income criteria.

Table 20. Count of Income Eligibility Types							
Year	Application Period	CSES	Foster Child	Household Size/Income	Total		
	Period One	9,527	89	25,496	35,112		
2020-2021	Period Two	162	10	414	586		
	Total	9,689	99	25,910	35,698		
	Period One	8,390	72	35,097	43,559		
2021-2022	Period Two	159	18	640	817		
	Total	8,549	90	35,737	44,376		

The graph below illustrates that the majority of students utilize household size and income to satisfy income eligibility with 80.53% of students.

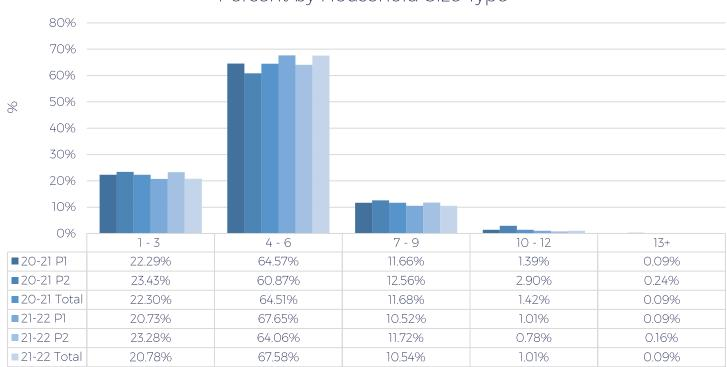


Percent of Income Eligibility Types

Tables 21 and 22 on the following pages, outline the reported household sizes and incomes for the 80.53% of students who applied using household income and size for their income eligibility. Of those students, 88.36% live in a household with six or less people and 79.34% of these students live in a household with an annual household income of \$100,000 or less. The average household size and income for 2021-2022 total are 4.75 and \$68,199.83, respectively. This shows a marginal decrease in the household size from 2020-2021 to 2021-2022 of 0.05 and an increase in household income of \$13,401.09. The increase in income is likely due to the increase of the income guidelines to 300% of the Free and Reduced Price Lunch Program. However, though the limit is 300%, a household size of 4.75 with an income of \$68,199.83 is less than 150% of the Free or Reduced Price Lunch Program.

	Table 22. Count by Household Size Types								
Year	Application Period	1 - 3	4 - 6	7 - 9	10 - 12	13+	Total		
	Period One	5,682	16,463	2,974	355	22	25,496		
2020-2021	Period Two	97	252	52	12]	414		
	Total	5,779	16,715	3,026	367	23	25,910		
	Period One	7,276	23,741	3,693	355	32	35,097		
2021-2022	Period Two	149	410	75	5]	640		
	Total	7,425	24,151	3,768	360	33	35,737		

As shown in the graph below, only the household size type to increase from 2020-2021 to 2021-2022 was 4-6 at 3.07%. The largest decrease from 2020-2021 to 2021-2022 came in household size type of 1-3 with roughly 1.53%.



Percent by Household Size Type

As shown in Table 23 and the graph on the next page, only household income types \$0-\$50,000 and \$50,001-\$100,000 decreased for 2021-2022 period one and 2021-2022 total. The largest increase from 2020-2021 to 2021-2022 came in household income of \$100,001-\$150,000 at roughly 11.06%. However, 2021-2022 period two differed in that the only household type to decrease from 2020-2021 were household incomes \$0-\$50,000 at 17.97%. These changes in income type percentages are also likely due to the changes in the income guidelines to 300% for the Federal Free or Reduced Price Lunch Program.

Table 23. Count of Household Income Types									
Year	Application Period	\$0- \$50,000	\$50,001- \$100,000	\$100,001- \$150,000	\$150,001- \$200,000	\$200,001+	Total		
	Period One	12,087	11,597	1,762	50	0	25,496		
2020-2021	Period Two	240	156	18	0	0	4]4		
	Total	12,327	11,753	1,780	50	0	25,910		
	Period One	13,111	14,746	6,290	886	64	35,097		
2021-2022	Period Two	256	242	116	22	4	640		
	Total	13,367	14,988	6,406	908	68	35,737		





AWARD AMOUNT BY TRACK

Table 24 details the total award amount of Choice Scholarship students by Choice Scholarship Track. As Table 11 on page 14 shows, the Previous Choice Track is the most commonly used track and receives the highest total award amount of all eight tracks. The award amounts shown are based on the qualified award amounts of each student, not the amount paid to the student. The amounts shown are the maximum that would be paid if every student remained enrolled for the full school year and did not receive a prorated award or have a refund owed. Additionally, 2021-2022 period two award amounts are calculated as half the award amount of 2021-2022 period one award amounts due to the Choice Scholarship only being used for half of the 2021-2022 school year.

Table 24. Award Amount by Track										
Eligibility		2020-2021			2021-2022					
Track	Period One	Period Two	Total	Period One	Period Two	Total				
Continuing Choice	\$130,762,172.24	\$276,817.09	\$131,038,989.33	N/A	N/A	N/A				
Previous Choice	\$2,633,089.45	\$285,147.44	\$2,918,236.89	\$164,148,816.26	\$530,031.77	\$164,678,848.04				
Previous SGO	\$8,359,952.47	\$72,412.00	\$8,432,364.47	\$21,505,309.38	\$70,962.94	\$21,576,272.32				
Two- Semesters	\$10,913,727.30	\$552,740.83	\$11,466,468.13	\$22,945,807.85	\$1,247,721.40	\$24,193,529.25				
Special Education	\$5,370,548.04	\$157,576.20	\$5,528,124.24	\$9,003,724.27	\$319,558.27	\$9,323,282.54				
"F" School	\$1,006,933.20	\$44,777.92	\$1,051,711.12	\$2,357,413.05	\$57,453.58	\$2,414,866.63				
Sibling	\$9,727,034.75	\$110,976.27	\$9,838,011.02	\$18,411,774.90	\$135,793.74	\$18,547,568.64				
Pre-K	\$411,238.60	\$0.00	\$411,238.60	\$285,329.39	\$2,867.65	\$288,197.04				
Foster	N/A	N/A	N/A	\$318,927.61	\$29,719.61	\$348,647.22				
Total	\$169,184,696.05	\$1,500,447.75	\$170,685,143.80	\$238,977,102.71	\$2,394,108.95	\$241,371,211.68				

AWARD AMOUNT BY GRADE

Table 25 on the next page details the total award amount of Choice Scholarship students by grade level. In correlation with Table 7 on page 9, the same distribution of total award amounts by grade can be seen in total participation by grade. Both tables illustrate the elementary and middle school grade levels as having the highest population in count and amount. However, high school grades are seeing larger increases due to students continuing to participate from year to year. The amounts shown are the maximum that would be paid if every student remained enrolled for the full school year and did not receive a prorated award amount or have a refund owed, it is not the amount that has been paid. Additionally, 2021-2022 period two award amounts are calculated to half the award amount of 2021-2022 period one award amounts due to the Choice Scholarship only being used for half of the 2021-2022 school year.

Table 25. Awards by Grade										
		2020-2021			2021-2022					
Grade	Period One	Period Two	Total	Period One	Period Two	Total				
KG	\$9,138,704.95	\$95,756.23	\$9,234,461.18	\$12,842,908.08	\$107,185.28	\$12,950,093.36				
1	\$15,134,850.62	\$111,361.57	\$15,246,212.19	\$20,384,745.99	\$190,483.04	\$20,575,229.03				
2	\$15,046,646.24	\$138,568.90	\$15,185,215.14	\$21,402,658.58	\$179,334.90	\$21,581,993.48				
3	\$15,350,596.70	\$123,578.11	\$15,474,174.81	\$21,638,126.87	\$208,326.44	\$21,846,453.31				
4	\$15,102,069.78	\$108,631.81	\$15,210,701.59	\$21,348,356.69	\$207,600.39	\$21,555,957.08				
5	\$15,888,373.95	\$121,089.01	\$16,009,462.96	\$21,170,840.72	\$146,098.38	\$21,316,939.10				
6	\$15,217,729.60	\$124,463.42	\$15,342,193.02	\$21,145,382.92	\$173,968.66	\$21,319,351.58				
7	\$14,793,346.85	\$142,964.59	\$14,936,311.44	\$20,318,427.65	\$247,228.60	\$20,565,656.25				
8	\$13,619,683.62	\$111,703.26	\$13,731,386.88	\$19,495,396.79	\$131,559.10	\$19,626,955.89				
9	\$11,382,984.29	\$132,546.64	\$11,515,530.93	\$16,809,025.51	\$217,164.67	\$17,026,190.18				
10	\$10,513,892.29	\$83,551.49	\$10,597,443.78	\$15,618,189.60	\$241,394.68	\$15,859,584.28				
11	\$9,486,253.66	\$121,409.93	\$9,607,663.59	\$13,987,287.37	\$216,265.55	\$14,203,552.92				
12+	\$8,509,563.50	\$84,822.79	\$8,594,386.29	\$12,815,755.94	\$127,499.28	\$12,943,255.22				
Total	\$169,184,696.05	\$1,500,447.75	\$170,685,143.80	\$238,977,102.71	\$2,394,108.95	\$241,371,211.67				

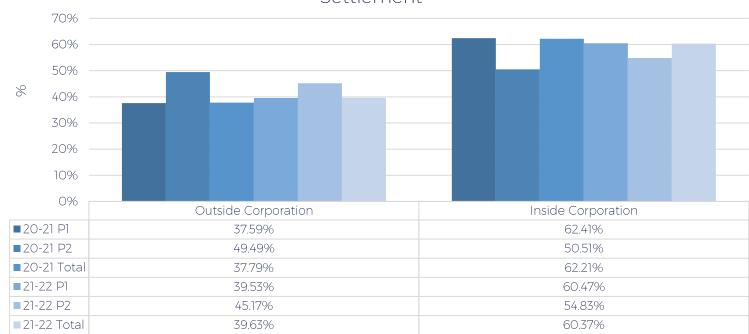
AWARDS BY PUBLIC SCHOOL CORPORATION OF LEGAL SETTLEMENT

Table 26 provides the count of public school corporations where Choice students had legal settlement in the 2020-2021 and 2021-2022 school years. The Choice student count by public school corporation of legal settlement is provided in Appendix A. Please note that students may not have attended a public school in their public school corporation of legal settlement prior to participating in the Choice Scholarship Program. For 2021-2022 period two, two additional public school corporations were included that were not part of 2021-2022 period one. Overall, 2021-2022 Total saw an increase of one public school corporation from 2020-2021, or 0.38%.

Table 26. Corporation of Legal Settlement of Choice Students										
Year Application Period		Public School Corporation of Legal Settlement	Change from Previous Year	% Change from Previous Year						
	Period One	265	1	0.38%						
2020-2021	Period Two	0	-2	-100.00%						
	Total	265	-]	-0.38%						
	Period One	264	-]	-0.38%						
2021-2022	Period Two	2	2	N/A						
	Total	266]	0.38%						

Choice Scholarship students may apply for, and use, the award at any participating Choice school. Table 27 and the graph below show the count and percentage of Choice Scholarship students who used their award to attend a Choice school located inside or outside the boundaries of the student's public school corporation of legal settlement. For the 2021-2022 school year, about 60% of students attend a Choice school within the boundaries of their respective public school corporation of legal settlement. This is roughly a two percent decrease from 2020-2021. There is no evident reason why this data would change from the previous year. A list of Choice Scholarship student counts by participating Choice school is available in Appendix B.

Table 27. Choice Awards Used Inside or Outside of Corporation of Legal Settlement									
Year	Application Period	Outside Corporation	Inside Corporation	Total					
	Period One	13,199	21,913	35,112					
2020-2021	Period Two	290	296	586					
	Total	13,489	22,209	35,698					
	Period One	17,218	26,341	43,559					
2021-2022	Period Two	369	448	817					
	Total	17,587	26,789	44,376					



Choice Awards Used Inside or Outside of Corporation of Legal Settlement

AWARDS BY PARTICIPATING CHOICE SCHOOL

Table 28 provides the total award amount that all Choice Scholarship students were eligible to receive in each of the past two years of the Choice Scholarship Program. <u>This is not the amount that is paid, but</u> <u>the total of all award amounts</u>. <u>The amount paid for 2020-2021 can be found in Table 31 which is</u> <u>different than the amount in Table 28.</u> A complete listing of the total eligible award amount by Choice

school is provided in Appendix C. The amounts shown are the maximum that would be paid if every student remained enrolled for the full school year and did not receive a prorated award amount or have a refund owed. Additionally, 2021-2022 period two award amounts are calculated to half the award amount of 2021-2022 period one award amounts due to the Choice Scholarship only being used for half of the 2021-2022 school year.

Table 28. Yearly Choice Summary								
Year	Choice Schools	Choice Students	Choice Students as % of Statewide Enrollment	Total Qualified Award Amount				
2020-2021	324	35,698	3.16%	\$170,685,143.80				
2021-2022	330	44,376	3.89%	\$241,371,211.66				

Table 29 depicts the different amounts of tuition and fees charged to participating students. Roughly 67% of participating Choice students have a tuition and fee amount of \$5,001 to \$10,000.

Table 29. Count of Tuition and Fee Types										
Year	Application Period	\$0-\$5,000	\$5,001- \$10,000	\$10,001- \$15,000	\$15,001- \$20,000	\$20,001+	Total			
	Period One	10,418	29,136	3,150	842	13	43,559			
2021-2022	Period Two	78	677	56	6	0	817			
	Total	10,496	29,813	3,206	848	13	44,376			

Table 30 depicts the different payment scenarios for the 44,376 students who participated in the 2021-2022 Choice Scholarship Program. As also stated in Table 28, if all Choice students remained at their Choice school for the full year, the total amount that would be paid in Choice awards would be \$241,371,211.66. Based on the reported tuition and fees for those same students at their respective Choice school, the full tuition and fees for all participating Choice students would total \$294,433,715.65 for the 2021-2022 school year. Since 22,527 students received an award amount equal to their reported tuition and fees amount, that leaves \$53,062,503.99 in tuition and fees to be paid by the families of the 21,849 students who did not receive their full tuition and fees as their award amount, averaging \$2,428.60 due to Choice schools per student. Additionally, if the same 44,376 Choice students were to attend his/her public school corporation of legal settlement for the 2021-2022 school year, the amount that would be paid in public tuition support would total \$306,611,498.55. Three caveats made in Table 30 are that \$241,371,211.66 would be paid due to no students withdrawing early, \$294,433,715.65 is the full tuition that Choice schools would charge students in both 2021-2022 period one and 2021-2022 period two, and that if all Choice students were not enrolled at a Choice school, they would enroll at their respective public school corporation even though data indicates that a majority of Choice students have never attended a public school.

Table 30. Total Choice Student Eligible Payment Amount									
Payment		2020-2021			2021-2022				
Туре	Period One	Period Two	Total	Period One	Period Two	Total			
Choice Award*	\$169,184,696.05	\$1,500,447.75	\$170,685,143.80	\$238,977,102.71	\$2,394,108.95	\$241,371,211.66			
Choice School Tuition	\$225,538,731.19	\$3,867,245.83	\$229,405,977.02	\$288,636,026.07	\$5,797,689.58	\$294,433,715.65			
Public Tuition Support	\$233,607,417.37	\$3,871,995.20	\$237,479,412.57	\$300,995,919.96	\$5,615,578.59	\$306,611,498.55			
*Potential award amount all participating student are eligible to receive									

CHOICE SCHOLARSHIP PAYMENTS

Choice Scholarship award payments are made to the Choice school on the student's behalf at least once each semester. The student (if 18 years of age or older) or the student's parent or guardian signs an Endorsement Form authorizing IDOE to disburse the Choice Scholarship funds directly to the participating Choice school on behalf of the Choice student.

IC 20-51-4-6 specifies, (a) If an eligible Choice Scholarship student enrolls in an eligible school for less than an entire school year, the Choice Scholarship provided under this chapter for that school year shall be reduced on a prorated basis to reflect the shorter school term.

The payment and prorated refund amounts for the 2020-2021 Choice Scholarship Program are detailed in Table 31. The information for the 2021-2022 school year will not be available until the end of the 2021-2022 school year and the data will not be published until the 2022-2023 version of the Choice Scholarship Program Annual Report.

Table 31. 2020-2021 Choice Payments					
Fall Payment	\$83,431,478.76				
Spring Payment	\$84,399,230.13				
Total Payments	\$167,830,708.89				
Refunds	\$525,495.04				
Net Payment	\$167,305,213.85				
Note: The 2021-2022 informat time. It will be included in ne					

The following summary of the "average" Choice student is based on data found within the Choice Scholarship Report. "Average" refers to where a majority of Choice students are found within each data set.

The "average" Choice student is of white ethnicity, from a metropolitan area, from a household with a size of 4.75 people and income of \$68,199.83 Due to lower tuition and fees, the "average" Choice student has an award equal to their respective tuition and fees at their Choice school. The average actual award amount is \$5,439.23 and the average tuition and fees amount is \$6,634.98.

Additionally, the "average" Choice Scholarship student applies during the period one application, utilizes the Previous Choice Track for track eligibility, utilizes household size and income for income eligibility, has no record of attending an Indiana public school, and attends a Choice school within the boundaries of their corporation of legal settlement.

ADDITIONAL INFORMATION

Data contained in this report was provided by Indiana Department of Education, Office of Information Technology. Data sources used in this report include the STN Application Center, the State Aid Application Center, Choice Scholarship Student Applications, Choice School Applications, and the Federal Poverty Guidelines. Data for the Choice Scholarship Program Annual Report is specifically for the context of this report. Any questions regarding the data used should be directed to the author of the report.

For additional information on the Choice Scholarship Program, please visit our website at <u>https://www.in.gov/doe/students/indiana-choice-scholarship-program/</u>.

Prior year Appendices E and F that outlined Choice student enrollment at Choice schools by public school corporation of legal settlement can now be found at <u>https://www.in.gov/doe/it/data-center-and-reports/</u> under the Public Corporation Transfer Report section.

Award amounts shown in the following appendices are not amounts paid. The amounts shown in the appendices are the amounts that students qualified for and would receive if none of the students were to withdraw and have awards prorated.

For questions concerning the Choice Scholarship Program, please email <u>choiceschool@doe.in.gov</u>.

APPENDICES

APPENDIX A: CHOICE SCHOLARSHIP STUDENTS BY SCHOOL CORPORATION OF LEGAL SETTLEMENT

A	Appendix A: Choice Scholarship Students by School Corporation of Legal Settlement							
Corp.		2020	-2021	2021-	2022			
No.	Corporation Name	Period One	Period Two	Period One	Period Two			
0015	Adams Central Community Schools			13	-			
5265	Alexandria Community School Corporation	61	*	57	-			
5275	Anderson Community School Corporation	671	29	723	26			
5470	Argos Community Schools	*	-	*	-			
2435	Attica Consolidated School Corporation	*	_	*	-			
3315	Avon Community School Corporation	218	*	350	10			
1315	Barr-Reeve Community Schools	*	_	*	-			
0365	Bartholomew Consolidated School Corporation	460	13	593	*			
6895	Batesville Community School Corporation	103	_	145	*			
2260	Baugo Community Schools	38	*	47	*			
5380	Beech Grove City Schools	113	*	121	*			
0395	Benton Community School Corporation	68	*	78	*			
0515	Blackford County Schools	*	-	*	_			
2920	Bloomfield School District	-	-	-	-			
3405	Blue River Valley Schools	*	-	*	_			
0935	Borden-Henryville School Corporation	47	-	76	-			
5480	Bremen Public Schools	*	-	*	-			
0670	Brown County School Corporation	23	-	19	*			
3305	Brownsburg Community School Corporation	207	*	315	10			
3695	Brownstown Central Community School Corporation	29	-	41	-			
3455	C A Beard Memorial School Corporation	*	*	*	-			
6340	Cannelton City Schools	-	-	-	-			
3060	Carmel Clay Schools	76	-	145	*			
0750	Carroll Consolidated School Corporation	10	*	12	-			
2650	Caston School Corporation	-	-	_	-			
4205	Center Grove Community School Corporation	214	-	306	11			
8360	Centerville-Abington Community Schools	18	-	20	-			
6055	Central Noble Community School Corporation	*	*	10	-			
4145	Clark-Pleasant Community School Corporation	209	*	263	*			

Арр	Appendix A: Choice Scholarship Students by School Corporation of Legal Settlement							
Corp		2020	-2021	2021-	2022			
Corp. No.	Corporation Name	Period One	Period Two	Period One	Period Two			
1000	Clarksville Community School Corporation	56		59	*			
1125	Clay Community Schools	*	-	*	*			
1150	Clinton Central School Corporation			15	*			
1160	Clinton Prairie School Corporation	19	-	28	-			
6750	Cloverdale Community Schools				-			
1170	Community Schools of Frankfort	18	*	20	*			
2270	Concord Community Schools	99		131	*			
2440	Covington Community School Corporation	19	-	35	*			
1900	Cowan Community School Corporation	*	_	*	*			
1300	Crawford County Community School Corporation	*	-	*	*			
5855	Crawfordsville Community Schools				-			
3710	Crothersville Community Schools	12	-	14	-			
4660	Crown Point Community School Corporation	183		242	10			
5455	Culver Community Schools Corporation	*	-	13	-			
1940	Daleville Community Schools				-			
3325	Danville Community School Corporation	32	*	34	*			
1655	Decatur County Community Schools	19		16	-			
1835	DeKalb County Central United School District	109	*	177	*			
1805	DeKalb County Eastern Community School District	17		15	*			
1875	Delaware Community School Corporation	23	-	25	*			
0755	Delphi Community School Corporation	74		16	-			
6470	Duneland School Corporation	31	*	73	*			
0255	East Allen County Schools	1,046	17	1,308	*			
2725	East Gibson School Corporation	12	-	10	*			
6060	East Noble School Corporation	77	-	125	*			
6510	East Porter County School Corporation	19	-	43	*			
8215	East Washington School Corporation			10	-			
2815	Eastbrook Community School Corporation	14	*	23	*			
2940	Eastern Greene Schools	11		24	-			
3145	Eastern Hancock County Community School Corporation	*	-	*	-			
3480	Eastern Howard School Corporation				*			
6620	Eastern Pulaski Community School Corporation	-	-	-	-			
4215	Edinburgh Community School Corporation	10	*	18	-			
2305	Elkhart Community Schools	397	*	465	23			
5280	Elwood Community School Corporation	13	-	11	-			

Ар	pendix A: Choice Scholarship Students by School Corpor	ation of	Legal Se	ettleme	nt
		2020	-2021	2021-	-2022
Corp. No.	Corporation Name	Period One	Period Two	Period One	Period Two
5910	Eminence Community School Corporation	*	*	*	-
7995	Evansville Vanderburgh School Corporation	1,489	26	1,977	28
2155	Fairfield Community Schools	37		33	-
2395	Fayette County School Corporation	70	-	75	-
0370	Flat Rock-Hawcreek School Corporation	*	*	15	*
0235	Fort Wayne Community Schools	4,048	44	4,769	42
4225	Franklin Community School Corporation	97	*	146	*
2475	Franklin County Community School Corporation	51	*	75	-
5310	Franklin Township Community School Corporation	489	*	700	14
5245	Frankton-Lapel Community Schools	20	-	21	-
7605	Fremont Community Schools	-	_	-	-
8525	Frontier School Corporation	*	-	*	-
1820	Garrett-Keyser-Butler Community	35	-	45	*
4690	Gary Community School Corporation	538	16	576	19
2315	Goshen Community Schools	250	*	297	*
1010	Greater Clark County Schools	280	*	381	*
2120	Greater Jasper Consolidated Schools	84	*	125	*
6755	Greencastle Community School Corporation	*	-	-	-
3125	Greenfield-Central Community Schools	59	*	86	*
1730	Greensburg Community Schools	13	*	16	-
4245	Greenwood Community School Corporation	86	*	122	*
4700	Griffith Public Schools	63	*	97	*
7610	Hamilton Community Schools	-	_	-	-
3025	Hamilton Heights School Corporation	18	-	30	-
3005	Hamilton Southeastern Schools	334	*	625	*
4580	Hanover Community School Corporation	74	*	127	-
3625	Huntington County Community School Corporation	100	*	139	*
5385	Indianapolis Public Schools	3,809	40	4,052	46
6900	Jac-Cen-Del Community School Corporation	*	*	*	-
3945	Jay School Corporation	88	*	126	10
4015	Jennings County Schools	97	*	141	*
7150	John Glenn School Corporation	32	*	43	-
3785	Kankakee Valley School Corporation	159	*	210	*
7525	Knox Community School Corporation	17	*	26	-
3500	Kokomo-Center Township Consolidated School Corporation	119	*	142	*

Appendix A: Choice Scholarship Students by School Corporation of Legal Settlement								
Com	2020-2021		2021-2022					
Corp. Corporation Name No.	Period One	Period Two	Period One	Period Two				
7855 Lafayette School Corporation	429		483	*				
4615 Lake Central School Corporation	162	*	243	*				
4650 Lake Ridge Schools	88	*	89	*				
4680 Lake Station Community Schools	54	-	69	-				
4535 Lakeland School Corporation	*	_	*	-				
3160 Lanesville Community School Corporation	*	-	20	-				
4945 LaPorte Community School Corporation	100		119	*				
1620 Lawrenceburg Community School Corporation	13	-	16	*				
0665 Lebanon Community School Corporation	59	*	67	12				
1895 Liberty-Perry Community School Corporation	*	-	*	-				
2950 Linton-Stockton School Corporation	-	-	-	-				
0875 Logansport Community School Corporation	*	-	*	-				
5525 Loogootee Community School Corporation				*				
8445 M S D Bluffton-Harrison	*	-	*	-				
6460 M S D Boone Township			12	-				
5300 M S D Decatur Township	206	*	206	*				
5330 M S D Lawrence Township	685	11	841	11				
5925 M S D Martinsville Schools	219	*	297	*				
6590 M S D Mount Vernon	73		159	*				
6600 M S D North Posey County Schools	72	*	122	-				
4860 M S D of New Durham Township	11		14	-				
5340 M S D Perry Township	1,250	*	1,661	*				
5350 M S D Pike Township	636		762	18				
2960 M S D Shakamak Schools	-	-	-	-				
0125 M S D Southwest Allen County	227		391	*				
7615 M S D Steuben County	*	-	10	-				
8050 M S D Wabash County Schools	22		22	*				
8115 M S D Warren County	-	-	*	-				
5360 M S D Warren Township	717	11	821	10				
5370 M S D Washington Township	557	*	666	12				
5375 M S D Wayne Township	482	*	550	*				
5615 Maconaquah School Corporation	10	-	11	-				
3995 Madison Consolidated Schools	258	*	274	*				
2825 Madison-Grant United School Corporation	34	*	29	-				
8045 Manchester Community Schools	14	-	16	-				

Appendix A: Choice Scholarship Students by School Corporation of Legal Settlement								
Carro	Corp. No.	2020-2021		2021-2022				
		Period One	Period Two	Period One	Period Two			
2865	Marion Community Schools	237	*	244	*			
3640	Medora Community School Corporation	*	-	-	-			
4600	Merrillville Community School	288		360	*			
4925	Michigan City Area Schools	371	*	380	17			
2275	Middlebury Community Schools	45		73	*			
6910	Milan Community Schools	21	_	29	-			
3335	Mill Creek Community School Corporation	10		15	*			
2855	Mississinewa Community School Corporation	23	-	12	-			
5085	Mitchell Community Schools				-			
6820	Monroe Central School Corporation	*	_	*	-			
5740	Monroe County Community School Corporation	240		274	*			
5900	Monroe-Gregg School District	22	-	39	*			
5930	Mooresville Consolidated School Corporation	116		178	*			
3135	Mount Vernon Community School Corporation	95	*	131	*			
1970	Muncie Community Schools	138		175	*			
8305	Nettle Creek School Corporation	*	-	*	-			
2400	New Albany-Floyd County Consolidated School Corporation	283		412	12			
3445	New Castle Community School Corporation	*	-	*	-			
4805	New Prairie United School Corporation	19		24	*			
4255	Nineveh-Hensley-Jackson United Corporation	20	-	28	-			
3070	Noblesville Schools	184	*	309	*			
0025	North Adams Community Schools	137	*	186	*			
6375	North Central Parke Community School Corporation				*			
1375	North Daviess Community Schools	*	-	*	*			
2735	North Gibson School Corporation	45	*	47	*			
3180	North Harrison Community School Corporation	16	-	25	*			
7515	North Judson-San Pierre School Corporation	61	*	76	-			
4315	North Knox School Corporation	20	*	23	-			
5075	North Lawrence Community Schools	99	*	135	*			
5620	North Miami Community Schools	-	-	-	-			
5835	North Montgomery Community School Corporation	*	-	*	-			
5945	North Newton School Corporation	15	-	14	-			
6715	North Putnam Community Schools	*	-	*	-			
7385	North Spencer County School Corporation	10	*	20	*			
8010	North Vermillion Community School Corporation	*	-	*	-			

Ар	pendix A: Choice Scholarship Students by School Corpor	ation of	Legal Se	ettleme	nt
Corp		2020	-2021	2021-	-2022
Corp. No.	Corporation Name	Period One	Period Two	Period One	Period Two
3295	North West Hendricks Schools	36	*	52	*
8515	North White School Corporation	-	-	*	-
2040	Northeast Dubois County School Corporation				-
7645	Northeast School Corporation	*	-	*	-
8375	Northeastern Wayne Schools				-
8435	Northern Wells Community Schools	20	-	25	-
0225	Northwest Allen County Schools	226		391	13
7350	Northwestern Consolidated School Corporation	17	-	17	-
3470	Northwestern School Corporation	13		14	-
5625	Oak Hill United School Corporation	16	-	23	-
7495	Oregon-Davis School Corporation				-
6145	Orleans Community Schools	-	-	-	-
6155	Paoli Community School Corporation				-
7175	Penn-Harris-Madison School Corporation	295	14	410	14
6325	Perry Central Community Schools Corporation				-
5635	Peru Community Schools	-	-	-	-
6445	Pike County School Corporation				-
0775	Pioneer Regional School Corporation	*	-	*	-
3330	Plainfield Community School Corporation	66		86	*
5485	Plymouth Community School Corporation	84	-	97	-
6550	Portage Township Schools	142		189	*
6520	Porter Township School Corporation	21	*	31	*
4515	Prairie Heights Community School Corporation				-
6825	Randolph Central School Corporation	*	-	*	*
6835	Randolph Eastern School Corporation				-
6805	Randolph Southern School Corporation	*	-	*	-
3815	Rensselaer Central School Corporation	32		36	-
5705	Richland-Bean Blossom Community School Corporation	64	-	60	*
8385	Richmond Community Schools	246		263	*
6080	Rising Sun-Ohio County Community School Corporation	*	-	10	-
4590	River Forest Community School Corporation	28	*	43	-
2645	Rochester Community School Corporation	-	-	-	-
6300	Rockville Community School Corporation	-	-	_	-
1180	Rossville Consolidated School District	13	*	21	*
6995	Rush County Schools	49	-	59	-

Ap	pendix A: Choice Scholarship Students by School Corpor	ation of	Legal Se	ettleme	nt
Carp		2020	-2021	2021-	2022
Corp. No.	Corporation Name	Period One	Period Two	Period One	Period Two
8205	Salem Community Schools	*	-	*	-
4670	School City of East Chicago	376	*	369	24
4710	School City of Hammond	988		984	18
4730	School City of Hobart	57	-	68	*
7200	School City of Mishawaka	216	-	257	*
4720	School Town of Highland	93	*	120	*
4740	School Town of Munster	33		57	*
5400	School Town of Speedway	41	-	36	*
7230	Scott County School District I	18		17	-
7255	Scott County School District II	59	*	72	*
3675	Seymour Community Schools	278		362	*
7285	Shelby Eastern Schools	*	-	12	-
7365	Shelbyville Central Schools	45		60	*
3435	Shenandoah School Corporation	10	*	19	*
3055	Sheridan Community Schools	10			*
5520	Shoals Community School Corporation	*	*	*	-
0945	Silver Creek School Corporation	79		126	*
8625	Smith-Green Community Schools	17	-	22	-
0035	South Adams Schools				-
7205	South Bend Community School Corporation	2,618	31	3,082	58
4940	South Central Community School Corporation	*	_	12	-
1600	South Dearborn Community School Corporation	70	*	101	-
2765	South Gibson School Corporation	81	_	106	*
3190	South Harrison Community Schools	62	*	84	*
3415	South Henry School Corporation	*	-	*	-
4325	South Knox School Corporation	28	-	25	-
5255	South Madison Community School Corporation	23	_	38	*
5845	South Montgomery Community School Corporation	*	-	*	-
5995	South Newton School Corporation	-	_	*	-
6705	South Putnam Community Schools	-	-	-	-
6865	South Ripley Community School Corporation	19	-	25	-
7445	South Spencer County School Corporation	34	*	53	*
8020	South Vermillion Community School Corporation	*	-	*	*
2100	Southeast Dubois County School Corporation	*	-	*	-
2455	Southeast Fountain School Corporation	*	-	*	-

A	opendix A: Choice Scholarship Students by School Corpor	ation of	Legal Se	ettleme	nt
Carp		2020	-2021	2021-	2022
Corp. No.	Corporation Name	Period One	Period Two	Period One	Period Two
0815	Southeastern School Corporation	*	-	*	-
3115	Southern Hancock County Community School Corporation	44	*	63	*
8425	Southern Wells Community Schools				-
2110	Southwest Dubois County School Corporation	*	-	*	-
6260	Southwest Parke Community School Corporation	-	-	-	-
7715	Southwest School Corporation	*	-	-	-
7360	Southwestern Consolidated School District Shelby County	*	-	*	-
4000	Southwestern-Jefferson County Consolidated Schools	52	*	58	*
6195	Spencer-Owen Community Schools	15	*	31	*
6160	Springs Valley Community School Corporation	-	-	*	-
1560	Sunman-Dearborn Community School Corporation	97	*	113	*
7775	Switzerland County School Corporation	*	-	*	-
3460	Taylor Community School Corporation	13	_	20	-
6350	Tell City-Troy Township School Corporation	*	-	*	-
7865	Tippecanoe School Corporation	420	*	566	16
4445	Tippecanoe Valley School Corporation	*	-	*	*
7945	Tipton Community School Corporation	*	_	10	_
4915	Tri Township Consolidated School Corporation	*	-	-	-
7935	Tri-Central Community Schools	*	_	*	_
8535	Tri-County School Corporation	-	-	-	-
4645	Tri-Creek School Corporation	45	_	71	*
5495	Triton School Corporation	*	-	*	-
6310	Turkey Run Community School Corporation	-	_	_	_
8565	Twin Lakes School Corporation	15	-	14	-
7950	Union County/College Corner Joint School District	*	-	*	-
6795	Union School Corporation	-	-	*	-
6530	Union Township School Corporation	11	-	19	*
7215	Union-North United School Corporation	15	-	25	-
6560	Valparaiso Community Schools	92	*	130	*
8030	Vigo County School Corporation	144	*	162	-
4335	Vincennes Community School Corporation	103	*	119	*
8060	Wabash City Schools	14	*	13	-
2285	Wa-Nee Community Schools	36	*	41	*
8130	Warrick County School Corporation	223	*	364	-
4415	Warsaw Community Schools	130	*	193	*

Appendix A: Choice Scholarship Students by School Corporation of Legal Settlement						
C		2020-2021		2021-2022		
Corp. No.	Corporation Name	Period One	Period Two	Period One	Period Two	
1405	Washington Community Schools	172	*	203	-	
4345	Wawasee Community School Corporation	14	-	23	-	
1885	Wes-Del Community Schools	13		15		
6630	West Central School Corporation	*	-	13	-	
0940	West Clark Community Schools	-	-	-	-	
7875	West Lafayette Community School Corporation	10	*	25	-	
6065	West Noble School Corporation	10				
8220	West Washington School Corporation	-	-	*	*	
0615	Western Boone County Community School District			10		
3490	Western School Corporation	21	-	20	-	
8355	Western Wayne Schools			12		
3030	Westfield-Washington Schools	48	*	98	*	
4525	Westview School Corporation			16		
2980	White River Valley School District	*	-	-	-	
4760	Whiting School City	14		15		
4455	Whitko Community School Corporation	17	-	31	*	
8665	Whitley County Consolidated Schools	57		77		
1910	Yorktown Community Schools	28	-	31	*	
0630	Zionsville Community Schools	35		56		
- Public s	school corporations with no Choice students have been marked with a hyphen.					

- Public school corporations with no Choice students have been marked with a hyphen.

- For data for public school corporations that show no data in the table above, please refer to previous versions of the Choice Scholarship Program Annual Report.

* Counts of less than 10 have been asterisked to comply with FERPA.

	Appendix B: Choice Scholarship Students by Choice School						
School			2020	-2021	2021-	-2022	
No.	School Name	County	Period One	Period Two	Period One	Period Two	
A260	Aboite Christian School	Huntington	27		29	-	
C905	Adventist Christian Elementary	Monroe	10	*	*	*	
D912	Al-Haqq Foundation Academy	Marion	18		32	-	
A515	All Saints Catholic School	Cass	-	-	-	-	
D918	Alyssum Montessori School	Allen	13	-	20	-	
B806	Ambassador Christian Academy	Lake	140	*	137	*	
C250	Anderson Christian School	Madison	31		33	*	
B760	Andrean High School	Lake	152	*	200	*	
A149	Apogee School for the Gifted	Marion				*	
B755	Aquinas School at Saint Andrew's	Lake	160	-	158	*	
B892	Ascension Lutheran Christian School	Lake	40		45	-	
A248	Ascension Lutheran School	Allen	56	-	59	-	
B764	Avicenna Academy	Lake	47	-	34	*	
D196	Bais Yaakov High School of Indiana	St Joseph	*	-	13	-	
C575	Baptist Academy	Marion	158	17	162	*	
B015	Bethany Christian School	Elkhart	144	*	184	*	
B290	Bethesda Christian School	Hendricks	86	*	183	*	
C705	Bishop Chatard High School	Marion	187	*	244	*	
A120	Bishop Dwenger High School	Allen	423		547	*	
A125	Bishop Luers High School	Allen	346	*	404	*	
B970	Bishop Noll Institute	Lake	319		357	*	
A172	Blackhawk Christian Elementary School	Allen	279	*	361	-	
A170	Blackhawk Christian Jr/Sr High School	Allen	202		242	*	
A009	Bloomington Islamic School	Monroe	-	-	-	-	
C360	Brebeuf Jesuit Preparatory School	Marion	107	-	114	-	
C396	Burge Terrace Christian School	Marion	50	-	52	*	
B815	Calumet Christian School	Lake	138		153	*	
C580	Calvary Christian School	Marion	135	-	171	*	
C315	Calvary Lutheran School	Marion	122	-	152	-	
C690	Capitol City SDA Church School	Marion	16	*	27	*	
C715	Cardinal Ritter High School	Marion	437	*	491	*	
C700	Cathedral High School	Marion	243	*	345	*	
D415	Central Catholic Jr/Sr High School	Tippecanoe	201	-	243	*	

	Appendix B: Choice Scholarship Students by Choice School							
Calaad			2020	-2021	2021-	-2022		
School No.	School Name	County	Period One	Period Two	Period One	Period Two		
C625	Central Catholic School	Marion	198	*	206	_		
A249	Central Christian School	Allen	78	*	75	-		
A370	Central Lutheran School	Allen	138		187			
D545	Christ the King School	Vanderburgh	66	*	77	-		
C585	Christ the King School	Marion	90		153			
D230	Christ the King School	St Joseph	121	-	173	*		
B045	Christian Academy of Indiana	Floyd	263		362	12		
B493	Christian Academy of Madison	Jefferson	83	-	96	*		
B195	Cicero Adventist School	Hamilton						
B985	City Baptist Schools	Lake	-	-	-	-		
C933	Clear Creek Christian School	Monroe	38		56			
A479	ClearView Education	Boone	-	-	-	-		
A875	Clinton Christian School	Elkhart	113		126			
C495	Colonial Christian School	Marion	85	*	125	*		
A450	Columbus Christian School Inc.	Bartholomew	102	10	165	12		
D305	Community Baptist Christian School	St Joseph	86	*	110	*		
D862	Community Christian School	Wayne	66		73			
A205	Concordia Evangelical Lutheran School	Allen	252	*	290	*		
A195	Concordia Lutheran High School	Allen	294		392			
C281	Cornerstone Baptist Academy	Marion	72	-	52	*		
A236	Cornerstone College Preparatory School	Allen	72		38			
D550	Corpus Christi School	Vanderburgh	58	*	78	-		
D235	Corpus Christi School	St Joseph	81		104			
B469	Covenant Christian High School	Jasper	55	-	64	*		
C527	Covenant Christian High School	Marion	127	-	157	*		
C910	Covenant Christian School	Monroe	89	*	117	*		
D189	Covenant Christian School	St Joseph	67	*	100	*		
B085	Covington Christian School	Fountain	27	-	44	*		
C215	Cross Street Christian School	Madison	41	_	40	_		
B009	Crossing Educational Center	Elkhart	188	65	245	91		
C514	Crosspointe Christian Academy	Marion	114	-	137	*		
A275	Crossroad Academy	Allen	31	*	11	22		
B771	Crown Point Christian School	Lake	160	-	237	*		
A119	Dana Christian School	Vermillion	*	-	*	*		
C223	Delaware Christian Academy	Delaware	-	_	_	_		

	Appendix B: Choice Scholarship Students by Choice School						
Cabaal			2020	-2021	2021-	-2022	
School No.	School Name	County	Period One	Period Two	Period One	Period Two	
B470	DeMotte Christian School	Jasper	135	*	204	*	
C112	Door Prairie Adventist School	LaPorte	-	-	-	-	
A990	Elkhart Christian Academy	Elkhart	244		323	*	
B160	Eman Schools	Hamilton	205	*	264	-	
D063	Emmanuel Baptist Academy	Porter	33		52	-	
A215	Emmanuel Saint Michael Lutheran School	Allen	152	*	201	*	
C680	Emmaus Lutheran School	Marion	54		58	-	
A220	Emmaus Lutheran School	Allen	82	*	109	-	
D485	Evansville Christian School	Vanderburgh	288		87	-	
D489	Evansville Christian School - Newburgh	Vanderburgh	97	*	456	*	
D525	Evansville Day School	Vanderburgh	31	*	60	-	
D526	Evansville Day School PK-08	Vanderburgh	-	-	-	-	
D625	Evansville Lutheran School	Vanderburgh	79	*	109	*	
B748	Faith Academy	Lake	-	-	-	-	
B037	Faith Christian School	Fayette	-	-	-	-	
D452	Faith Christian School	Tippecanoe	290	*	366	*	
B161	Fishers Christian Academy	Hamilton	51	*	86	*	
B565	Flaget Elementary School	Knox	82	*	91	-	
A304	GEO Focus Academy	Marion	-	-	45	-	
A724	Good Shepherd Christian Academy	Decatur	15	*	12	-	
D555	Good Shepherd School	Vanderburgh	57	*	98	*	
D329	Grace Christian Academy	Scott	85	*	98	-	
D310	Granger Christian School	St Joseph	79	*	99	*	
C966	Greenwood Christian Academy	Johnson	224	*	248	12	
C954	Greenwood Christian Academy High School	Johnson	-	-	79	-	
B249	Guerin Catholic High School	Hamilton	60	-	86	*	
B790	Hammond Baptist Elementary & High School	Lake	-	-	-	-	
A306	Harriet Tubman School of Excellence	Marion	-	-	*	-	
C475	Hasten Hebrew Academy of Indianapolis	Marion	31	-	37	-	
C275	Heritage Christian School	Marion	324	*	513	*	
A746	Heritage Hall Christian School	Delaware	123	*	143	*	
C020	Highland Christian School	Lake	189	-	214	*	
C590	Holy Angels Catholic School	Marion	91	-	99	-	
C595	Holy Cross Central School	Marion	154	*	153	-	
C267	Holy Cross Lutheran School	Marion	50	*	103	*	

	Appendix B: Choice Scholarship Students by Choice School							
Cobool			2020	-2021	2021-	-2022		
School No.	School Name	County	Period One	Period Two	Period One	Period Two		
A225	Holy Cross Lutheran School	Allen	187	*	247	-		
D725	Holy Cross School	Vigo	-	-	-	-		
B115	Holy Cross School	Gibson	50		56	*		
D240	Holy Cross School	St Joseph	211	-	238	-		
C211	Holy Cross School	Madison	146		133	-		
A865	Holy Family School	Dubois	-	-	-	-		
B050	Holy Family School	Floyd	46		57	*		
D245	Holy Family School	St Joseph	201	-	237	*		
C545	Holy Name School	Marion	133		160	*		
D560	Holy Redeemer School	Vanderburgh	86	*	123	*		
D565	Holy Rosary School	Vanderburgh	122		141	-		
D570	Holy Spirit School	Vanderburgh	132	*	151	11		
C390	Holy Spirit School	Marion	270	13	282	*		
A871	Holy Trinity Catholic School	Dubois	93	*	143	*		
A309	Horizon Christian Academy	Allen	_	-	_	-		
A302	Horizon Christian Academy II	Allen	-	-	-	-		
A307	Horizon Christian Academy III	Allen	47	-	_	-		
C282	Horizon Christian School	Marion	177	*	210	*		
C563	Horizon Christian School-Shepherd Campus	Marion	102		100	-		
B725	Howe School	LaGrange	-	-	-	-		
B418	Huntington Catholic School	Huntington	65		89	*		
A122	Illiana Christian High School	Lake	52	*	102	-		
C600	Immaculate Heart of Mary School	Marion	22		43	-		
B445	Immanuel Lutheran School	Jackson	121	-	164	-		
D090	Immanuel Lutheran School	Porter	54		78	-		
B190	Indiana Academy	Hamilton	80	*	79	-		
C175	Indiana Christian Academy	Madison	183		195	*		
B821	Indiana Horizon Academy	Lake	38	-	49	-		
C455	Indianapolis Junior Academy	Marion	45	*	49	-		
C679	Indianapolis Southside Christian School	Marion	31	-	41	-		
D914	International Leadership School	Allen	188	11	247	*		
C677	International School of Indiana (9-12)	Marion	17	-	14	-		
C513	Islamic Academy of Indianapolis	Marion	34	*	39	*		
A308	Islamic Academy of Kendallville	Noble	-	-	41	-		
B302	Islamic School of Plainfield	Hendricks	34	-	28	-		

	Appendix B: Choice Scholarship Students by Choice School					
School			2020	-2021	2021-	-2022
No.	School Name	County	Period One	Period Two	Period One	Period Two
D913	Israel School of Excellence	Lake	82	*	67	10
B483	Jay County Christian Academy	Jay	91	*	133	12
D722	John Paul II Catholic High School	Vigo				-
B295	Kingsway Christian School	Hendricks	149	*	213	10
D440	Lafayette Christian School	Tippecanoe	151		206	*
B595	Lakeland Christian Academy	Kosciusko	124	*	182	*
B145	Lakeview Christian School	Grant	164		121	-
A740	Lakewood Park Christian School	DeKalb	206	*	323	10
B248	Legacy Christian School	Hamilton	75	-	144	*
B299	Legacy Learning Center	Marion	149	*	156	*
C226	Liberty Christian Elementary	Madison	148	*	147	*
C225	Liberty Christian School	Madison	147	*	165	*
C224	Liberty Christian School (7-8)	Madison	-	_	-	-
B129	Life Christian STEAM Academy	Lake	-	-	17	-
C927	Lighthouse Christian Academy	Monroe	150	*	163	*
B465	Lutheran Central School	Jackson	10	-	13	-
C270	Lutheran High School	Marion	101	*	141	*
A235	Lutheran South Unity School	Allen	124	-	141	*
D165	Marian High School	St Joseph	358	*	444	25
C125	Marquette Catholic High School	LaPorte	107	*	117	*
D530	Mater Dei High School	Vanderburgh	153	*	238	*
D315	Michiana Christian School	St Joseph	36	-	44	-
B747	Midwest Elite Preparatory Academy	Lake	-	-	-	-
D177	Mishawaka Catholic School	St Joseph	126	-	143	-
B915	Mizpah Seventh-Day Adventist School	Lake	-	_	-	-
C965	Mooresville Christian Academy	Morgan	159	*	239	11
B951	Morning Star Academy	Lake	48	_	40	-
B904	Mosaic Middle School	Lake	-	-	-	-
A130	Most Precious Blood School	Allen	128	_	144	_
C628	MTI School of Knowledge	Marion	302	*	269	*
D065	Nativity of Our Savior School	Porter	76	*	104	-
C265	Nativity School	Marion	123	-	140	*
D249	New Vision Christian Academy	St Joseph	20	-	19	*
D158	North Liberty Christian School	St Joseph	29	-	43	-
A405	North Star Montessori School	Bartholomew	_	_	_	-

	Appendix B: Choice Scholarship Students by Choice School						
School			2020	-2021	2021-	-2022	
No.	School Name	County	Period One	Period Two	Period One	Period Two	
C105	Notre Dame Elementary School	LaPorte	52	*	72	-	
D135	Oldenburg Academy	Franklin	67	-	82	*	
B246	Our Lady of Grace School	Hamilton	95	*	133	*	
C025	Our Lady of Grace School	Lake	91	-	91	-	
D250	Our Lady of Hungary School	St Joseph	161	*	144	-	
C605	Our Lady of Lourdes School	Marion	90	-	105	*	
B060	Our Lady of Perpetual School	Floyd	75	-	112	*	
A575	Our Lady of Providence High School	Clark	83	-	126	*	
B535	Our Lady of the Greenwood School	Johnson	165	*	204	*	
A106	Our Lady School	Allen	55	-	87	-	
C512	Our Shepherd Lutheran School	Hendricks	70	-	94	*	
B167	Paddock View Residential Center	Grant	-	-	-	-	
C899	Pinnacle School	Monroe				-	
B510	Pope John XXIII School	Jefferson	126	*	154	-	
D080	Portage Christian School	Porter	153		196	*	
A870	Precious Blood School	Dubois	-	-	-	-	
C623	Providence Cristo Rey High School	Marion	172		190	-	
C110	Queen of All Saints School	LaPorte	102	*	120	*	
A135	Queen of Angels School	Allen	127		132	*	
D198	Queen of Peace School	St Joseph	81	*	92	*	
B367	Redeemer Lutheran School	Howard	55		85	*	
D535	Reitz Memorial High School	Vanderburgh	180	*	227	*	
D317	Resurrection Lutheran Academy	St Joseph	39		55	-	
D610	Resurrection School	Vanderburgh	86	*	139	*	
D860	Richmond Academy	Wayne				-	
A042	River Montessori High School	St Joseph	*	-	19	-	
A121	Riverview Adventist Christian Academy	Vanderburgh	18		20	-	
B560	Rivet Middle & High School	Knox	70	*	78	*	
C320	Roncalli High School	Marion	367	-	514	*	
A470	Sacred Heart School	Benton	50	*	49	*	
B605	Sacred Heart School	Kosciusko	47	*	80	*	
A570	Sacred Heart School	Clark	78	-	101	*	
D255	Saint Adalbert School	St Joseph	193	-	184	*	
A270	Saint Aloysius Catholic School	Allen	32	*	36	-	
C205	Saint Ambrose School	Madison	-	-	_	-	

	Appendix B: Choice Scholarship Students by Choice School						
Cobool			2020	-2021	2021-2022		
School No.	School Name	County	Period One	Period Two	Period One	Period Two	
B440	Saint Ambrose School	Jackson	84	*	100	-	
C615	Saint Anthony Catholic School	Marion	220	-	220	-	
D260	Saint Anthony De Padua School	St Joseph	129		143	*	
A560	Saint Anthony School	Clark	120	*	135	*	
B475	Saint Augustine School	Jasper	36		43	-	
C295	Saint Barnabas School	Marion	182	-	241	-	
A425	Saint Bartholomew School	Bartholomew	165		183	*	
D590	Saint Benedict Cathedral School	Vanderburgh	77	*	102	-	
D805	Saint Bernard Elementary School	Wabash	35		36	*	
D370	Saint Bernard School	Spencer	46	*	72	*	
D420	Saint Boniface School	Tippecanoe	74	-	85	-	
C040	Saint Bridget School	Lake	-	-	-	-	
B950	Saint Casimir School	Lake	309		313	*	
C900	Saint Charles Borromeo School	Monroe	60	-	70	*	
A145	Saint Charles Borromeo School	Allen	413		504	*	
C795	Saint Christopher School	Marion	119	*	132	-	
B800	Saint Edward School	Lake				-	
D840	Saint Elizabeth Ann Seton School	Wayne	128	*	127	*	
B035	Saint Gabriel Parochial School	Fayette	71		84	-	
D435	Saint James Lutheran School	Tippecanoe	56	*	92	*	
B120	Saint James School	Gibson	53		81	*	
C645	Saint Joan of Arc School	Marion	148	*	169	*	
B960	Saint John Bosco School	Lake	157		155	-	
A695	Saint John Evangelical Lutheran School	Dearborn	36	-	43	-	
C400	Saint John Evangelical Lutheran School	Marion	68		88	*	
B780	Saint John Evangelist School	Lake	32	-	48	-	
B020	Saint John Evangelist School	Elkhart	94		106	-	
B450	Saint John Lutheran School	Jackson	*	-	10	-	
B275	Saint John Lutheran School	Harrison	21		36	-	
C150	Saint John Lutheran School	LaPorte	61	*	70	*	
C985	Saint John Lutheran School	Noble	44	-	59	*	
A355	Saint John the Baptist Catholic School	Allen	121	-	147	-	
D465	Saint John the Baptist School	Tippecanoe	_	-	_	-	
D265	Saint John the Baptist School	St Joseph	76	*	90	*	
B965	Saint John the Baptist School	Lake	96	*	89	-	

	Appendix B: Choice Scholarship Students by Choice School						
Cobool			2020	-2021	2021-	2022	
School No.	School Name	County	Period One	Period Two	Period One	Period Two	
D815	Saint John the Baptist School	Warrick	84	-	131	-	
A150	Saint John the Baptist School	Allen	140	-	180	*	
A365	Saint John-Emmanuel Lutheran School	Allen	30		51	-	
A340	Saint Joseph Catholic School	Allen	53	-	67	-	
A350	Saint Joseph Hessen Cassel Catholic School	Allen	85		98	-	
C145	Saint Joseph School	LaPorte	-	-	-	-	
A735	Saint Joseph School	Dekalb	30		54	-	
D335	Saint Joseph School	Shelby	45	-	54	*	
D605	Saint Joseph School	Vanderburgh	36		59	-	
B280	Saint Joseph School	Harrison	54	*	73	*	
B105	Saint Joseph School	Gibson	39		43	*	
D270	Saint Joseph School	St Joseph	73	*	152	*	
A035	Saint Joseph School	Adams	122		169	-	
D225	Saint Joseph's High School	St Joseph	333	*	390	*	
A155	Saint Joseph-Saint Elizabeth Campus I	Allen	144		154	*	
A104	Saint Joseph-Saint Elizabeth Campus II	Allen	173	*	260	*	
D275	Saint Jude Catholic School	St Joseph	111		134	*	
C300	Saint Jude Elementary School	Marion	153	*	219	*	
A160	Saint Jude Elementary School	Allen	219		268	-	
D425	Saint Lawrence Elementary School	Tippecanoe	104	*	106	*	
A790	Saint Lawrence School	Delaware	35			-	
A700	Saint Lawrence School	Dearborn	33	*	40	*	
C280	Saint Lawrence School	Marion	161		195		
A360	Saint Louis Besancon Catholic School	Allen	78	-	80	-	
B227	Saint Louis de Montfort Catholic School	Hamilton			64	-	
D130	Saint Louis School	Ripley	88	-	129	*	
C435	Saint Luke School	Marion	86	-	119	*	
B285	Saint Malachy School	Hendricks	107	-	148	*	
C305	Saint Mark School	Marion	313	-	378	*	
D430	Saint Mary Cathedral School	Tippecanoe	77	-	93	*	
B835	Saint Mary Catholic Community School	Lake	109	*	148	*	
D140	Saint Mary Elementary School	Rush	46	-	62	-	
C980	Saint Mary Elementary School	Noble	52	-	61	-	
B067	Saint Mary of-the-Knobs Catholic School	Floyd	27	-	57	-	
C210	Saint Mary School	Madison	-	_	_	-	

	Appendix B: Choice Scholarship Students by Choice School						
School			2020	-2021	2021-	-2022	
No.	School Name	County	Period One	Period Two	Period One	Period Two	
A730	Saint Mary School	Decatur	*	-	*	-	
A690	Saint Mary School	Dearborn	50	*	57	-	
C190	Saint Mary School	Madison	51		63	-	
B515	Saint Mary School	Jennings	59	-	81	*	
A795	Saint Mary School	Delaware	63		123	*	
B930	Saint Mary School	Lake	91	*	116	*	
B065	Saint Mary's Catholic School	Floyd				-	
D285	Saint Matthew Cathedral School	St Joseph	229	*	255	*	
D095	Saint Matthew School	Posey	20		38	*	
C440	Saint Matthew School	Marion	115	-	130	*	
B775	Saint Michael School	Lake	45		55	-	
B095	Saint Michael School	Franklin	45	-	57	-	
B265	Saint Michael School	Hancock	40		62	-	
C855	Saint Michael School	Marshall	92	-	108	-	
C650	Saint Michael the Archangel School	Marion	304		287	*	
C445	Saint Monica School	Marion	237	-	243	*	
A680	Saint Nicholas School	Ripley	66		90	-	
D050	Saint Patrick School	Porter	*	-	21	-	
D720	Saint Patrick School	Vigo	146		162	*	
A685	Saint Paul Catholic School	Dearborn	-	-	-	-	
D085	Saint Paul Catholic School	Porter	17		30	-	
C130	Saint Paul Lutheran School	LaPorte	113	-	73	*	
A245	Saint Paul Lutheran School	Allen	111		139	-	
B155	Saint Paul Parish School	Grant	60	-	75	*	
A550	Saint Paul School	Clark	68		130	*	
C065	Saint Paul's Lutheran School	Lake	49	*	73	*	
A040	Saint Peter Immanuel Lutheran School	Adams	19		28	-	
D375	Saint Peter Lutheran School	Starke	79	*	105	-	
A435	Saint Peter Lutheran School	Bartholomew	183		234	*	
A250	Saint Peter's Lutheran School	Allen	99	*	144	*	
C655	Saint Philip Neri School	Marion	229		225	*	
D100	Saint Philip School	Posey	29	*	74	-	
D164	Saint Pius X Catholic School	St Joseph	113	-	142	*	
C450	Saint Pius X School	Marion	69	-	87	-	
C310	Saint Roch School	Marion	96	-	157	-	

	Appendix B: Choice Scholarship Students by Choice School						
School			2020	-2021	2021-	-2022	
School No.	School Name	County	Period One	Period Two	Period One	Period Two	
B518	Saint Rose of Lima School	Johnson	70	*	91	*	
C665	Saint Simon the Apostle School	Marion	59	*	84	-	
C120	Saint Stanislaus Kostka School	LaPorte	62		68	*	
B865	Saint Stanislaus School	Lake	142	-	151	-	
B300	Saint Susanna School	Hendricks	72		111	*	
D615	Saint Theresa School	Vanderburgh	-	-	-	-	
C670	Saint Therese Little Flower School	Marion	233		246	*	
A175	Saint Therese School	Allen	116	*	115	-	
C675	Saint Thomas Aquinas School	Marion	26	-	35	-	
A311	Saint Thomas More Academy	St Joseph	-	-	22	-	
C060	Saint Thomas More School	Lake	87	-	112	*	
A975	Saint Thomas the Apostle School	Elkhart	74	-	74	*	
C160	Saint Vincent DePaul School	Lawrence	79		101	*	
A980	Saint Vincent DePaul School	Elkhart	159	-	159	*	
A180	Saint Vincent DePaul School	Allen	288		403	*	
D105	Saint Wendel School	Posey	47	-	82	-	
B540	Saints Francis and Clare Catholic School	Johnson	71	-	86	*	
B395	Saints Joan of Arc & Patrick School	Howard	121	*	122	*	
B125	Saints Peter & Paul School	Gibson				-	
C710	Scecina Memorial School	Marion	318	*	367	-	
C791	School for Community Learning	Marion	49		57	-	
D842	Seton Catholic High School	Wayne	92	*	103	*	
B455	Seymour Christian Academy	Jackson	91		111	-	
B505	Shawe Memorial High School	Jefferson	122	*	128	*	
D195	South Bend Hebrew Day School	St Joseph	123		141	-	
D300	South Bend Junior Academy School	St Joseph	30	*	33	-	
C349	Southport Presbyterian Christian School	Marion	39	-	48	-	
B928	Spirit of God Accelerated School	Lake	-	-	-	-	
A200	Suburban Bethlehem Lutheran School	Allen	92		131	*	
C325	Suburban Christian School	Marion	272	*	435	-	
C940	Tabernacle Christian Schools	Morgan	256		339	12	
D748	Terre Haute SDA School	Vigo	-	-	-	-	
C589	The Independence Academy	Marion	14	_	18	*	
B136	The King's Academy	Grant	109	*	129	*	
C773	The Oaks Academy	Marion	198	-	238	-	

			2020	-2021	2021	-2022
School No.	School Name	County	Period One	Period Two	Period One	Perioc Two
B297	The Oaks Academy - Brookside	Marion	156	-	198	*
C774	The Oaks Academy - Middle School	Marion	140	-	181	*
C918	The Prep School	Monroe				
D458	Tippecanoe Christian School	Tippecanoe	-	-	-	-
B293	Todd Academy	Marion				
C699	TP Schools	Marion	169	*	164	*
C375	Traders Point Christian Academy	Boone	146		168	20
C561	Trinity Christian School	Marion	134	*	128	*
B901	Trinity Educational Daycare & Academy	Lake				
B452	Trinity Lutheran High School	Jackson	45	-	79	-
C050	Trinity Lutheran School	Lake	25		32	
A985	Trinity Lutheran School	Elkhart	54	*	88	*
C395	Trinity Lutheran School	Marion	71		79	
B850	Trinity Lutheran School	Lake	84	*	95	*
D217	Trinity School at Greenlawn	St Joseph	75		102	
D907	TROY Center	Whitley	23	*	30	-
B205	Union Bible Academy	Hamilton	-	-	*	-
B241	University High School of Indiana	Hamilton	-	-	-	-
D073	Victory Christian Academy	Porter	112		179	
B600	Warsaw Christian School	Kosciusko	-	-	-	-
A665	Washington Catholic Elementary School	Daviess	77		83	
A660	Washington Catholic Middle/High School	Daviess	103	*	129	*
D580	Westside Catholic School	Vanderburgh	97		107	
A430	White Creek Lutheran School	Bartholomew	39	*	54	*
A375	Woodburn Lutheran School	Allen	58		82	
D281	Yeshiva of South Bend	St Joseph	*	-	*	-
B260	Zion Lutheran School	Hancock	42		69	

 * Counts of less than 10 have been asterisked to comply with FERPA.

APPENDIX C: CHOICE SCHOLARSHIP AWARD AMOUNTS BY CHOICE SCHOOL

Appendix C: Award Amounts By Choice School					
School			2021-	2022	
No.	School Name	County	Period One	Period Two	
A260	Aboite Christian School	Huntington	\$154,200.00	-	
C905	Adventist Christian Elementary	Monroe	*	*	
D912	Al-Haqq Foundation Academy	Marion	\$202,708.26	-	
A515	All Saints Catholic School	Cass	-	-	
D918	Alyssum Montessori School	Allen	\$127,600.15	-	
B806	Ambassador Christian Academy	Lake	\$1,010,704.51	*	
C250	Anderson Christian School	Madison	\$220,117.13	*	
B760	Andrean High School	Lake	\$1,281,720.44	*	
A149	Apogee School for the Gifted	Marion		*	
B755	Aquinas School at Saint Andrew's	Lake	\$953,630.36	*	
B892	Ascension Lutheran Christian School	Lake	\$321,108.54	-	
A248	Ascension Lutheran School	Allen	\$164,688.00	-	
B764	Avicenna Academy	Lake	\$202,439.30		
D196	Bais Yaakov High School of Indiana	St Joseph	\$86,229.39	-	
C575	Baptist Academy	Marion	\$1,081,334.59		
B015	Bethany Christian School	Elkhart	\$1,062,024.97	*	
B290	Bethesda Christian School	Hendricks	\$974,708.95		
C705	Bishop Chatard High School	Marion	\$1,513,346.96	*	
A120	Bishop Dwenger High School	Allen	\$3,127,293.74		
A125	Bishop Luers High School	Allen	\$2,424,559.81	*	
B970	Bishop Noll Institute	Lake	\$2,386,842.11		
A172	Blackhawk Christian Elementary School	Allen	\$2,164,755.06	-	
A170	Blackhawk Christian Jr/Sr High School	Allen	\$1,479,543.90		
A009	Bloomington Islamic School	Monroe	-	-	
C360	Brebeuf Jesuit Preparatory School	Marion	\$695,619.23		
C396	Burge Terrace Christian School	Marion	\$310,520.11	*	
B815	Calumet Christian School	Lake	\$904,041.29		
C580	Calvary Christian School	Marion	\$894,374.86	*	
C315	Calvary Lutheran School	Marion	\$794,453.42	-	
C690	Capitol City SDA Church School	Marion	\$136,100.00	*	
C715	Cardinal Ritter High School	Marion	\$3,128,800.26	*	
C700	Cathedral High School	Marion	\$2,159,005.02	*	
D415	Central Catholic Jr/Sr High School	Tippecanoe	\$1,448,516.31	*	

Appendix C: Award Amounts By Choice School					
School		County	2021-2022		
No.	School Name		Period One	Period Two	
C625	Central Catholic School	Marion	\$1,354,786.76	-	
A249	Central Christian School	Allen	\$378,485.65	-	
A370	Central Lutheran School	Allen	\$981,750.00	-	
D545	Christ the King School	Vanderburgh	\$474,740.61	-	
C585	Christ the King School	Marion	\$720,072.38	-	
D230	Christ the King School	St Joseph	\$839,102.93	*	
B045	Christian Academy of Indiana	Floyd	\$2,092,635.49	\$35,521.06	
B493	Christian Academy of Madison	Jefferson	\$506,301.60	*	
B195	Cicero Adventist School	Hamilton	-	-	
B985	City Baptist Schools	Lake	-	-	
C933	Clear Creek Christian School	Monroe	\$264,772.50	-	
A479	ClearView Education	Boone	-	-	
A875	Clinton Christian School	Elkhart	\$735,181.42	*	
C495	Colonial Christian School	Marion	\$696,942.77	*	
A450	Columbus Christian School Inc.	Bartholomew	\$897,584.68	\$35,103.85	
D305	Community Baptist Christian School	St Joseph	\$707,768.74	*	
D862	Community Christian School	Wayne	\$353,512.00	-	
A205	Concordia Evangelical Lutheran School	Allen	\$1,498,471.95	*	
A195	Concordia Lutheran High School	Allen	\$2,458,059.83	*	
C281	Cornerstone Baptist Academy	Marion	\$301,712.80	*	
A236	Cornerstone College Preparatory School	Allen	\$238,824.61	_	
D550	Corpus Christi School	Vanderburgh	\$231,820.44	-	
D235	Corpus Christi School	St Joseph	\$518,474.32		
B469	Covenant Christian High School	Jasper	\$378,438.63	*	
C527	Covenant Christian High School	Marion	\$964,781.80		
C910	Covenant Christian School	Monroe	\$690,200.00	*	
D189	Covenant Christian School	St Joseph	\$618,850.58		
B085	Covington Christian School	Fountain	\$228,047.50	*	
C215	Cross Street Christian School	Madison	\$199,260.81		
B009	Crossing Educational Center	Elkhart	\$1,860,207.78	\$297,281.01	
C514	Crosspointe Christian Academy	Marion	\$741,910.23	*	
A275	Crossroad Academy	Allen	\$129,332.16	\$65,064.73	
B771	Crown Point Christian School	Lake	\$1,372,695.53	*	
A119	Dana Christian School	Vermillion	*	*	
C223	Delaware Christian Academy	Delaware	-	-	
B470	DeMotte Christian School	Jasper	\$1,178,767.29	*	

Appendix C: Award Amounts By Choice School					
School			2021-2022		
No.	School Name	County	Period One	Period Two	
C112	Door Prairie Adventist School	LaPorte			
A990	Elkhart Christian Academy	Elkhart	\$1,968,456.03	*	
B160	Eman Schools	Hamilton	\$1,507,617.46		
D063	Emmanuel Baptist Academy	Porter	\$226,670.00	-	
A215	Emmanuel Saint Michael Lutheran School	Allen	\$738,768.78		
C680	Emmaus Lutheran School	Marion	\$371,386.85	-	
A220	Emmaus Lutheran School	Allen	\$561,250.00		
D485	Evansville Christian School	Vanderburgh	\$525,969.72	_	
D489	Evansville Christian School - Newburgh	Vanderburgh	\$2,758,743.75		
D525	Evansville Day School	Vanderburgh	\$363,158.10	_	
D526	Evansville Day School PK-08	Vanderburgh	-	-	
D625	Evansville Lutheran School	Vanderburgh	\$546,736.26	*	
B748	Faith Academy	Lake	-	-	
B037	Faith Christian School	Fayette	-	-	
D452	Faith Christian School	Tippecanoe	\$2,125,990.99	*	
B161	Fishers Christian Academy	Hamilton	\$477,937.50	*	
B565	Flaget Elementary School	Knox	\$371,372.84	-	
A304	GEO Focus Academy	Marion	\$369,763.40	\$84,629.41	
A724	Good Shepherd Christian Academy	Decatur	\$62,500.00	-	
D555	Good Shepherd School	Vanderburgh	\$456,390.03	*	
D329	Grace Christian Academy	Scott	\$591,399.32	-	
D310	Granger Christian School	St Joseph	\$642,488.97	*	
C966	Greenwood Christian Academy	Johnson	\$1,493,931.55	\$34,636.53	
C954	Greenwood Christian Academy High School	Johnson	\$473,195.53	*	
B249	Guerin Catholic High School	Hamilton	\$496,483.03	*	
B790	Hammond Baptist Elementary & High School	Lake	-	-	
A306	Harriet Tubman School of Excellence	Marion	*	-	
C475	Hasten Hebrew Academy of Indianapolis	Marion	\$227,504.68	-	
C275	Heritage Christian School	Marion	\$3,066,640.63	*	
A746	Heritage Hall Christian School	Delaware	\$756,107.50	*	
C020	Highland Christian School	Lake	\$1,365,797.35	*	
C590	Holy Angels Catholic School	Marion	\$625,995.78	_	
C595	Holy Cross Central School	Marion	\$1,016,324.44	-	
C267	Holy Cross Lutheran School	Marion	\$588,998.52	*	
A225	Holy Cross Lutheran School	Allen	\$1,213,412.01		
D725	Holy Cross School	Vigo	-	_	

Appendix C: Award Amounts By Choice School					
School		Coursela	2021-	2022	
No.	School Name	County	Period One	Period Two	
B115	Holy Cross School	Gibson	\$159,200.00	*	
D240	Holy Cross School	St Joseph	\$1,450,265.98	-	
C211	Holy Cross School	Madison	\$789,450.30		
A865	Holy Family School	Dubois	-	-	
B050	Holy Family School	Floyd	\$309,550.48		
D245	Holy Family School	St Joseph	\$1,383,765.66	*	
C545	Holy Name School	Marion	\$765,297.41		
D560	Holy Redeemer School	Vanderburgh	\$543,523.32	*	
D565	Holy Rosary School	Vanderburgh	\$677,526.72		
D570	Holy Spirit School	Vanderburgh	\$974,055.66	\$34,194.05	
C390	Holy Spirit School	Marion	\$1,494,971.86		
A871	Holy Trinity Catholic School	Dubois	\$459,634.82	*	
A309	Horizon Christian Academy	Allen			
A302	Horizon Christian Academy II	Allen	-	-	
A307	Horizon Christian Academy III	Allen			
C282	Horizon Christian School	Marion	\$1,339,413.89	*	
C563	Horizon Christian School-Shepherd Campus	Marion	\$667,506.95		
B725	Howe School	LaGrange	-	-	
B418	Huntington Catholic School	Huntington	\$381,660.88		
A122	Illiana Christian High School	Lake	\$605,334.77	-	
C600	Immaculate Heart of Mary School	Marion	\$221,914.92		
B445	Immanuel Lutheran School	Jackson	\$451,225.02	-	
D090	Immanuel Lutheran School	Porter	\$449,034.05		
B190	Indiana Academy	Hamilton	\$500,600.59	-	
C175	Indiana Christian Academy	Madison	\$1,121,513.94		
B821	Indiana Horizon Academy	Lake	\$292,834.11	-	
C455	Indianapolis Junior Academy	Marion	\$254,800.00	_	
C679	Indianapolis Southside Christian School	Marion	\$196,800.00	-	
D914	International Leadership School	Allen	\$1,561,229.58		
C677	International School of Indiana (9-12)	Marion	\$91,620.07		
C513	Islamic Academy of Indianapolis	Marion	\$241,799.23	*	
A308	Islamic Academy of Kendallville	Noble	\$237,251.03	_	
B302	Islamic School of Plainfield	Hendricks	\$162,461.72	-	
D913	Israel School of Excellence	Lake	\$517,073.24	\$35,599.02	
B483	Jay County Christian Academy	Jay	\$825,086.53	\$35,613.59	
D722	John Paul II Catholic High School	Vigo	-	-	

Appendix C: Award Amounts By Choice School					
School		Courter	2021-2022		
No.	School Name	County	Period One	Period Two	
B295	Kingsway Christian School	Hendricks	\$1,267,326.23	\$28,482.17	
D440	Lafayette Christian School	Tippecanoe	\$1,145,377.55	*	
B595	Lakeland Christian Academy	Kosciusko	\$1,083,595.69		
B145	Lakeview Christian School	Grant	\$801,180.44	_	
A740	Lakewood Park Christian School	DeKalb	\$1,943,177.42	\$28,302.85	
B248	Legacy Christian School	Hamilton	\$821,944.73	*	
B299	Legacy Learning Center	Marion	\$1,023,497.02		
C226	Liberty Christian Elementary	Madison	\$883,971.68	*	
C225	Liberty Christian School	Madison	\$1,044,378.07	*	
C224	Liberty Christian School (7-8)	Madison	-	-	
B129	Life Christian STEAM Academy	Lake	\$124,948.30	-	
C927	Lighthouse Christian Academy	Monroe	\$939,107.27	*	
B465	Lutheran Central School	Jackson	\$28,350.00	-	
C270	Lutheran High School	Marion	\$880,926.12	*	
A235	Lutheran South Unity School	Allen	\$893,469.07	*	
D165	Marian High School	St Joseph	\$2,800,023.06	\$78,581.02	
C125	Marquette Catholic High School	LaPorte	\$765,518.28	*	
D530	Mater Dei High School	Vanderburgh	\$1,460,404.80	*	
D315	Michiana Christian School	St Joseph	\$239,420.00	-	
B747	Midwest Elite Preparatory Academy	Lake	-	-	
D177	Mishawaka Catholic School	St Joseph	\$629,170.12	-	
B915	Mizpah Seventh-Day Adventist School	Lake	-	-	
C965	Mooresville Christian Academy	Morgan	\$1,456,824.78	\$32,155.81	
B951	Morning Star Academy	Lake	\$231,775.00	_	
B904	Mosaic Middle School	Lake			
A130	Most Precious Blood School	Allen	\$838,471.85	_	
C628	MTI School of Knowledge	Marion	\$1,742,303.53	*	
D065	Nativity of Our Savior School	Porter	\$581,100.00	-	
C265	Nativity School	Marion	\$635,581.69	*	
D249	New Vision Christian Academy	St Joseph	\$123,202.99	*	
D158	North Liberty Christian School	St Joseph	\$176,300.00	-	
A405	North Star Montessori School	Bartholomew	-	_	
C105	Notre Dame Elementary School	LaPorte	\$451,577.12	_	
D135	Oldenburg Academy	Franklin	\$479,401.12	*	
B246	Our Lady of Grace School	Hamilton	\$676,885.60	*	
C025	Our Lady of Grace School	Lake	\$507,889.95	_	

Appendix C: Award Amounts By Choice School					
School		Country	2021-	2022	
No.	School Name	County	Period One	Period Two	
D250	Our Lady of Hungary School	St Joseph	\$916,207.35	-	
C605	Our Lady of Lourdes School	Marion	\$525,438.97	*	
B060	Our Lady of Perpetual School	Floyd	\$563,031.24		
A575	Our Lady of Providence High School	Clark	\$746,014.94	*	
B535	Our Lady of the Greenwood School	Johnson	\$964,249.97	*	
A106	Our Lady School	Allen	\$505,064.39	-	
C512	Our Shepherd Lutheran School	Hendricks	\$512,172.86	*	
B167	Paddock View Residential Center	Grant	-	-	
C899	Pinnacle School	Monroe	-	-	
B510	Pope John XXIII School	Jefferson	\$714,673.20	-	
D080	Portage Christian School	Porter	\$1,133,553.40	*	
A870	Precious Blood School	Dubois	-	-	
C623	Providence Cristo Rey High School	Marion	\$1,259,938.50	-	
C110	Queen of All Saints School	LaPorte	\$548,049.11	*	
A135	Queen of Angels School	Allen	\$807,924.86	*	
D198	Queen of Peace School	St Joseph	\$527,975.05	*	
B367	Redeemer Lutheran School	Howard	\$511,292.64	*	
D535	Reitz Memorial High School	Vanderburgh	\$1,382,088.39	*	
D317	Resurrection Lutheran Academy	St Joseph	\$317,560.30	_	
D610	Resurrection School	Vanderburgh	\$473,914.00	*	
D860	Richmond Academy	Wayne	-	_	
A042	River Montessori High School	St Joseph	\$124,202.22	-	
A121	Riverview Adventist Christian Academy	Vanderburgh	\$126,528.70	-	
B560	Rivet Middle & High School	Knox	\$321,281.66	*	
C320	Roncalli High School	Marion	\$3,155,049.58	*	
A470	Sacred Heart School	Benton	\$183,525.00	*	
B605	Sacred Heart School	Kosciusko	\$292,756.59	*	
A570	Sacred Heart School	Clark	\$528,613.11	*	
D255	Saint Adalbert School	St Joseph	\$1,218,538.19	*	
A270	Saint Aloysius Catholic School	Allen	\$196,718.65	_	
C205	Saint Ambrose School	Madison	· 		
B440	Saint Ambrose School	Jackson	\$448,824.00	_	
C615	Saint Anthony Catholic School	Marion	\$1,452,499.01	_	
D260	Saint Anthony De Padua School	St Joseph	\$900,837.49	*	
A560	Saint Anthony School	Clark	\$654,654.92	*	
B475	Saint Augustine School	Jasper	\$229,255.00	_	

Appendix C: Award Amounts By Choice School					
School		Country	2021-	2022	
No.	School Name	County	Period One	Period Two	
C295	Saint Barnabas School	Marion	\$687,050.54		
A425	Saint Bartholomew School	Bartholomew	\$815,120.27	*	
D590	Saint Benedict Cathedral School	Vanderburgh	\$514,173.98		
D805	Saint Bernard Elementary School	Wabash	\$213,646.50	*	
D370	Saint Bernard School	Spencer	\$334,105.00		
D420	Saint Boniface School	Tippecanoe	\$469,167.78	_	
C040	Saint Bridget School	Lake			
B950	Saint Casimir School	Lake	\$1,567,500.00	*	
C900	Saint Charles Borromeo School	Monroe	\$305,280.90		
A145	Saint Charles Borromeo School	Allen	\$2,756,275.84	*	
C795	Saint Christopher School	Marion	\$724,591.64	-	
B800	Saint Edward School	Lake	-	-	
D840	Saint Elizabeth Ann Seton School	Wayne	\$604,785.00	*	
B035	Saint Gabriel Parochial School	Fayette	\$388,926.71	-	
D435	Saint James Lutheran School	Tippecanoe	\$551,350.78	*	
B120	Saint James School	Gibson	\$264,025.00	*	
C645	Saint Joan of Arc School	Marion	\$944,751.13	*	
B960	Saint John Bosco School	Lake	\$918,050.80	-	
A695	Saint John Evangelical Lutheran School	Dearborn	\$175,663.13	-	
C400	Saint John Evangelical Lutheran School	Marion	\$521,743.62	*	
B780	Saint John Evangelist School	Lake	\$215,735.54	-	
B020	Saint John Evangelist School	Elkhart	\$564,238.00	-	
B450	Saint John Lutheran School	Jackson	\$52,000.00	-	
B275	Saint John Lutheran School	Harrison	\$158,100.00	-	
C150	Saint John Lutheran School	LaPorte	\$324,598.00	*	
C985	Saint John Lutheran School	Noble	\$239,131.00	*	
A355	Saint John the Baptist Catholic School	Allen	\$566,745.20	-	
D465	Saint John the Baptist School	Tippecanoe	-	_	
D265	Saint John the Baptist School	St Joseph	\$584,186.94	*	
B965	Saint John the Baptist School	Lake	\$393,400.00	_	
D815	Saint John the Baptist School	Warrick	\$567,394.54		
A150	Saint John the Baptist School	Allen	\$928,104.70	*	
A365	Saint John-Emmanuel Lutheran School	Allen	\$275,400.00	-	
A340	Saint Joseph Catholic School	Allen	\$365,677.56	_	
A350	Saint Joseph Hessen Cassel Catholic School	Allen	\$412,150.00	-	
C145	Saint Joseph School	LaPorte	-	_	

Appendix C: Award Amounts By Choice School					
School			2021-2022		
No.	School Name	County	Period One	Period Two	
A735	Saint Joseph School	Dekalb	\$229,424.74	-	
D335	Saint Joseph School	Shelby	\$229,480.52	*	
D605	Saint Joseph School	Vanderburgh	\$176,520.00		
B280	Saint Joseph School	Harrison	\$398,634.60	*	
B105	Saint Joseph School	Gibson	\$157,251.04	*	
D270	Saint Joseph School	St Joseph	\$811,519.83	*	
A035	Saint Joseph School	Adams	\$583,838.82	-	
D225	Saint Joseph's High School	St Joseph	\$2,509,765.25	*	
A155	Saint Joseph-Saint Elizabeth Campus I	Allen	\$982,721.89	*	
A104	Saint Joseph-Saint Elizabeth Campus II	Allen	\$1,050,822.80	*	
D275	Saint Jude Catholic School	St Joseph	\$666,118.84	*	
C300	Saint Jude Elementary School	Marion	\$934,723.81	*	
A160	Saint Jude Elementary School	Allen	\$1,246,152.88	-	
D425	Saint Lawrence Elementary School	Tippecanoe	\$571,076.53	*	
A790	Saint Lawrence School	Delaware	-	-	
A700	Saint Lawrence School	Dearborn	\$182,086.63	*	
C280	Saint Lawrence School	Marion	\$1,181,148.47	*	
A360	Saint Louis Besancon Catholic School	Allen	\$463,935.79	-	
B227	Saint Louis de Montfort Catholic School	Hamilton	\$273,587.17	-	
D130	Saint Louis School	Ripley	\$485,483.33	*	
C435	Saint Luke School	Marion	\$640,763.42	*	
B285	Saint Malachy School	Hendricks	\$679,856.77	*	
C305	Saint Mark School	Marion	\$1,730,220.73	*	
D430	Saint Mary Cathedral School	Tippecanoe	\$516,219.30	*	
B835	Saint Mary Catholic Community School	Lake	\$831,403.01	*	
D140	Saint Mary Elementary School	Rush	\$269,800.98	-	
C980	Saint Mary Elementary School	Noble	\$215,661.95	-	
B067	Saint Mary of-the-Knobs Catholic School	Floyd	\$236,829.18	-	
C210	Saint Mary School	Madison	-	-	
A730	Saint Mary School	Decatur	*	_	
A690	Saint Mary School	Dearborn	\$236,308.60	-	
C190	Saint Mary School	Madison	\$285,600.00	_	
B515	Saint Mary School	Jennings	\$296,054.95	*	
A795	Saint Mary School	Delaware	\$563,164.38	*	
B930	Saint Mary School	Lake	\$480,738.48	*	
B065	Saint Mary's Catholic School	Floyd	-	_	

Appendix C: Award Amounts By Choice School					
School		Coursela	2021-	2022	
No.	School Name	County	Period One	Period Two	
D285	Saint Matthew Cathedral School	St Joseph	\$1,513,216.43	*	
D095	Saint Matthew School	Posey	\$125,250.02	*	
C440	Saint Matthew School	Marion	\$740,120.42		
B775	Saint Michael School	Lake	\$279,292.67	-	
B095	Saint Michael School	Franklin	\$127,400.00	-	
B265	Saint Michael School	Hancock	\$300,558.52	-	
C855	Saint Michael School	Marshall	\$594,420.00	-	
C650	Saint Michael the Archangel School	Marion	\$1,578,770.95	*	
C445	Saint Monica School	Marion	\$1,294,054.55	*	
A680	Saint Nicholas School	Ripley	\$472,660.00	-	
D050	Saint Patrick School	Porter	\$106,356.99	-	
D720	Saint Patrick School	Vigo	\$739,623.00	*	
A685	Saint Paul Catholic School	Dearborn	-	-	
D085	Saint Paul Catholic School	Porter	\$122,293.88	-	
C130	Saint Paul Lutheran School	LaPorte	\$425,600.00	*	
A245	Saint Paul Lutheran School	Allen	\$813,188.48	_	
B155	Saint Paul Parish School	Grant	\$455,742.73	*	
A550	Saint Paul School	Clark	\$616,812.36	*	
C065	Saint Paul's Lutheran School	Lake	\$443,983.65	*	
A040	Saint Peter Immanuel Lutheran School	Adams	\$86,410.00	-	
D375	Saint Peter Lutheran School	Starke	\$658,018.70	-	
A435	Saint Peter Lutheran School	Bartholomew	\$1,277,887.51	*	
A250	Saint Peter's Lutheran School	Allen	\$689,265.82	*	
C655	Saint Philip Neri School	Marion	\$1,490,287.18	*	
D100	Saint Philip School	Posey	\$232,234.60	-	
D164	Saint Pius X Catholic School	St Joseph	\$707,709.15	*	
C450	Saint Pius X School	Marion	\$383,879.09	-	
C310	Saint Roch School	Marion	\$756,584.61	-	
B518	Saint Rose of Lima School	Johnson	\$490,010.48	*	
C665	Saint Simon the Apostle School	Marion	\$405,983.28	_	
C120	Saint Stanislaus Kostka School	LaPorte	\$417,622.73	*	
B865	Saint Stanislaus School	Lake	\$905,847.93	_	
B300	Saint Susanna School	Hendricks	\$601,244.94	*	
D615	Saint Theresa School	Vanderburgh	-	-	
C670	Saint Therese Little Flower School	Marion	\$1,527,305.87	*	
A175	Saint Therese School	Allen	\$549,574.67	-	

Appendix C: Award Amounts By Choice School						
School		Country	2021-	2022		
No.	School Name	County	Period One	Period Two		
C675	Saint Thomas Aquinas School	Marion	\$188,954.92			
A311	Saint Thomas More Academy	St Joseph	\$144,092.99	-		
C060	Saint Thomas More School	Lake	\$549,572.03			
A975	Saint Thomas the Apostle School	Elkhart	\$463,622.98	*		
C160	Saint Vincent DePaul School	Lawrence	\$493,129.20	*		
A980	Saint Vincent DePaul School	Elkhart	\$918,750.00	*		
A180	Saint Vincent DePaul School	Allen	\$1,536,518.58	*		
D105	Saint Wendel School	Posey	\$281,444.93	-		
B540	Saints Francis and Clare Catholic School	Johnson	\$412,229.88	*		
B395	Saints Joan of Arc & Patrick School	Howard	\$594,680.99	*		
B125	Saints Peter & Paul School	Gibson	*	-		
C710	Scecina Memorial School	Marion	\$2,391,562.71	_		
C791	School for Community Learning	Marion	\$368,774.42	-		
D842	Seton Catholic High School	Wayne	\$604,937.65	*		
B455	Seymour Christian Academy	Jackson	\$469,300.00	_		
B505	Shawe Memorial High School	Jefferson	\$743,800.95	*		
D195	South Bend Hebrew Day School	St Joseph	\$934,812.71	_		
D300	South Bend Junior Academy School	St Joseph	\$164,950.00	_		
C349	Southport Presbyterian Christian School	Marion	\$266,510.00	_		
B928	Spirit of God Accelerated School	Lake	-	_		
A200	Suburban Bethlehem Lutheran School	Allen	\$551,760.00	*		
C325	Suburban Christian School	Marion	\$2,422,260.00	_		
C940	Tabernacle Christian Schools	Morgan	\$2,025,846.18	\$35,080.14		
D748	Terre Haute SDA School	Vigo	-	_		
C589	The Independence Academy	Marion	\$117,971.15	*		
B136	The King's Academy	Grant	\$635,525.00	*		
C773	The Oaks Academy	Marion	\$1,517,343.58	_		
B297	The Oaks Academy - Brookside	Marion	\$1,289,066.23	*		
C774	The Oaks Academy - Middle School	Marion	\$1,160,865.77	*		
C918	The Prep School	Monroe	-	_		
D458	Tippecanoe Christian School	Tippecanoe				
B293	Todd Academy	Marion	-	_		
C699	TP Schools	Marion	\$1,026,674.00	*		
C375	Traders Point Christian Academy	Boone	\$1,046,055.72	\$58,850.14		
C561	Trinity Christian School	Marion	\$808,702.58	*		
B901	Trinity Educational Daycare & Academy	Lake	-	_		

Appendix C: Award Amounts By Choice School					
School	Cobool Norse	County	2021-	2022	
No.	School Name	County	Period One	Period Two	
B452	Trinity Lutheran High School	Jackson	\$453,883.67		
C050	Trinity Lutheran School	Lake	\$122,680.00	_	
A985	Trinity Lutheran School	Elkhart	\$506,842.77		
C395	Trinity Lutheran School	Marion	\$470,826.99	*	
B850	Trinity Lutheran School	Lake	\$570,924.94	*	
D217	Trinity School at Greenlawn	St Joseph	\$634,486.81	*	
D907	TROY Center	Whitley	\$170,920.24		
B205	Union Bible Academy	Hamilton	*	-	
B241	University High School of Indiana	Hamilton			
D073	Victory Christian Academy	Porter	\$1,009,144.10	*	
B600	Warsaw Christian School	Kosciusko			
A665	Washington Catholic Elementary School	Daviess	\$462,284.73	-	
A660	Washington Catholic Middle/High School	Daviess	\$708,157.78		
D580	Westside Catholic School	Vanderburgh	\$639,763.36	*	
A430	White Creek Lutheran School	Bartholomew	\$306,367.49		
A375	Woodburn Lutheran School	Allen	\$387,375.00	-	
D281	Yeshiva of South Bend	St Joseph	*	-	
B260	Zion Lutheran School	Hancock	\$294,291.34	*	
	ools who did not participate in the Program or did not have ^r Choice schools that show no data in the table above, plea:				

Program Annual Report.
* Counts of less than 10 have been asterisked to comply with FERPA.

Corp.	Corporation Nono		2021-	-2022	
No.	Corporation Name	F	Period One	Pe	eriod Two
0015	Adams Central Community Schools	\$	47,343.76		
5265	Alexandria Community School Corporation	\$	280,949.70		-
5275	Anderson Community School Corporation	\$	4,320,015.89	\$	84,318.5
5470	Argos Community Schools		*		-
2435	Attica Consolidated School Corporation				
3315	Avon Community School Corporation	\$	1,918,426.38	\$	28,198.0
1315	Barr-Reeve Community Schools				
0365	Bartholomew Consolidated School Corporation	\$	3,036,365.59		*
6895	Batesville Community School Corporation	\$	605,091.27		
2260	Baugo Community Schools	\$	252,227.20		*
5380	Beech Grove City Schools	\$	650,156.31		
0395	Benton Community School Corporation	\$	332,645.54		*
0515	Blackford County Schools				
2920	Bloomfield School District		-		-
3405	Blue River Valley Schools				
0935	Borden-Henryville School Corporation	\$	380,797.72		-
5480	Bremen Public Schools				
0670	Brown County School Corporation	\$	110,002.52		*
3305	Brownsburg Community School Corporation	\$	1,623,762.88	\$	28,198.3
3695	Brownstown Central Community School Corporation	\$	149,278.61		-
3455	C A Beard Memorial School Corporation				
6340	Cannelton City Schools		-		-
3060	Carmel Clay Schools	\$	775,380.02		
0750	Carroll Consolidated School Corporation	\$	69,669.00		-
2650	Caston School Corporation				
4205	Center Grove Community School Corporation	\$	1,503,920.87	\$	29,473.5
8360	Centerville-Abington Community Schools	\$	90,951.30		-
6055	Central Noble Community School Corporation	\$	44,903.38		-
4145	Clark-Pleasant Community School Corporation	\$	1,389,580.63		*
1000	Clarksville Community School Corporation	\$	305,335.57		*
1125	Clay Community Schools		*		*
1150	Clinton Central School Corporation	\$	88,457.40		*
1160	Clinton Prairie School Corporation	\$	154,165.36		_

Apper	ndix D: Award Amounts by School Corporation of Legal	Sett	lement of C	hoice	e Students
Corp.	Corporation Name		2021-	-2022	
No.	Corporation Name	F	Period One		eriod Two
6750	Cloverdale Community Schools		*		-
1170	Community Schools of Frankfort	\$	120,904.80		*
2270	Concord Community Schools	\$	757,585.04		
2440	Covington Community School Corporation	\$	175,290.00		*
1900	Cowan Community School Corporation				
1300	Crawford County Community School Corporation		*		*
5855	Crawfordsville Community Schools				
3710	Crothersville Community Schools	\$	58,221.58		_
4660	Crown Point Community School Corporation	\$	1,352,775.29	\$	28,180.92
5455	Culver Community Schools Corporation	\$	75,860.15		-
1940	Daleville Community Schools				
3325	Danville Community School Corporation	\$	187,166.05		*
1655	Decatur County Community Schools	\$	72,470.18		
1835	DeKalb County Central United School District	\$	934,615.88		*
1805	DeKalb County Eastern Community School District	\$	84,101.88		*
1875	Delaware Community School Corporation	\$	124,783.00		*
0755	Delphi Community School Corporation	\$	93,322.24		-
6470	Duneland School Corporation	\$	365,836.46		*
0255	East Allen County Schools	\$	6,924,197.44		*
2725	East Gibson School Corporation	\$	43,350.31		*
6060	East Noble School Corporation	\$	562,150.78		*
6510	East Porter County School Corporation	\$	227,875.74		*
8215	East Washington School Corporation	\$	51,293.56		-
2815	Eastbrook Community School Corporation	\$	116,531.98		*
2940	Eastern Greene Schools	\$	129,798.65		-
3145	Eastern Hancock County Community School Corporation		*		-
3480	Eastern Howard School Corporation		*		*
6620	Eastern Pulaski Community School Corporation		-		-
4215	Edinburgh Community School Corporation	\$	96,295.39		-
2305	Elkhart Community Schools	\$	2,746,462.61	\$	70,453.58
5280	Elwood Community School Corporation	\$	58,466.57		-
5910	Eminence Community School Corporation		*		-
7995	Evansville Vanderburgh School Corporation	\$	10,511,903.47	\$	78,631.40
2155	Fairfield Community Schools	\$	182,697.52		_
2395	Fayette County School Corporation	\$	345,187.43		-
0370	Flat Rock-Hawcreek School Corporation	\$	75,105.64		*

Apper	Appendix D: Award Amounts by School Corporation of Legal Settlement of Choice Students					
Corp.	Corporation Name		2021-	2022	-	
No.	Corporation Name		Period One	Р	eriod Two	
0235	Fort Wayne Community Schools	\$	25,968,534.40	\$	127,078.36	
4225	Franklin Community School Corporation	\$	796,440.27		*	
2475	Franklin County Community School Corporation	\$	217,100.75		-	
5310	Franklin Township Community School Corporation	\$	3,555,029.51	\$	40,544.68	
5245	Frankton-Lapel Community Schools	\$	109,707.01		-	
7605	Fremont Community Schools		-		_	
8525	Frontier School Corporation					
1820	Garrett-Keyser-Butler Community	\$	236,342.44		*	
4690	Gary Community School Corporation	\$	3,841,325.30	\$	64,584.15	
2315	Goshen Community Schools	\$	1,668,502.12		*	
1010	Greater Clark County Schools	\$	2,029,704.21			
2120	Greater Jasper Consolidated Schools	\$	396,644.82		*	
6755	Greencastle Community School Corporation					
3125	Greenfield-Central Community Schools	\$	445,011.00		*	
1730	Greensburg Community Schools	\$	75,519.95	Ì	-	
4245	Greenwood Community School Corporation	\$	634,137.94		*	
4700	Griffith Public Schools	\$	470,601.51			
7610	Hamilton Community Schools		-		-	
3025	Hamilton Heights School Corporation	\$	163,710.32	Ì	_	
3005	Hamilton Southeastern Schools	\$	3,350,780.30		*	
4580	Hanover Community School Corporation	\$	689,695.31	Ì	_	
3625	Huntington County Community School Corporation	\$	620,380.46		*	
5385	Indianapolis Public Schools	\$:	25,560,949.38	\$	142,602.99	
6900	Jac-Cen-Del Community School Corporation		*		-	
3945	Jay School Corporation	\$	747,080.46	\$	29,646.05	
4015	Jennings County Schools	\$	570,625.04		*	
7150	John Glenn School Corporation	\$	193,889.76	Ì	_	
3785	Kankakee Valley School Corporation	\$	1,215,591.70		*	
7525	Knox Community School Corporation	\$	155,502.40			
3500	Kokomo-Center Township Consolidated School Corporation	\$	764,728.87		*	
7855	Lafayette School Corporation	\$	2,919,399.30		*	
4615	Lake Central School Corporation	\$	1,298,807.77		*	
4650	Lake Ridge Schools	\$	512,296.53		*	
4680	Lake Station Community Schools	\$	392,943.98		-	
4535	Lakeland School Corporation		*		-	
3160	Lanesville Community School Corporation	\$	93,467.20		_	

Appendix	x D: Award Amounts by School Corporation of Lega	l Seti	tlement of C	hoice	e Students
Corp.	Company line Name		2021-	-2022	
No.	Corporation Name	ŀ	Period One	P	eriod Two
4945	LaPorte Community School Corporation	\$	587,615.82		*
1620	Lawrenceburg Community School Corporation	\$	74,864.44		*
0665	Lebanon Community School Corporation	\$	367,690.63	\$	34,195.16
1895	Liberty-Perry Community School Corporation		*		-
2950	Linton-Stockton School Corporation		-		-
0875	Logansport Community School Corporation		*		-
5525	Loogootee Community School Corporation		-		*
8445	M S D Bluffton-Harrison		*		-
6460	M S D Boone Township	\$	68,956.71		
5300	M S D Decatur Township	\$	1,222,434.10		*
5330	M S D Lawrence Township	\$	4,885,314.17	\$	33,179.19
5925	M S D Martinsville Schools	\$	1,745,227.12		*
6590	M S D Mount Vernon	\$	666,881.17		
6600	M S D North Posey County Schools	\$	449,099.31		_
4860	M S D of New Durham Township	\$	72,586.32		
5340	M S D Perry Township	\$	8,372,120.94		*
5350	M S D Pike Township	\$	4,455,169.66	\$	55,891.08
2960	M S D Shakamak Schools		-		_
0125	M S D Southwest Allen County	\$	1,743,869.90		
7615	M S D Steuben County	\$	53,030.85		_
8050	M S D Wabash County Schools	\$	118,944.40		
8115	M S D Warren County		*		-
5360	M S D Warren Township	\$	4,836,500.24	\$	30,334.68
5370	M S D Washington Township	\$	3,747,380.32	\$	34,499.43
5375	M S D Wayne Township	\$	3,234,470.68		
5615	Maconaquah School Corporation	\$	67,740.97		-
3995	Madison Consolidated Schools	\$	1,397,618.70		
2825	Madison-Grant United School Corporation	\$	147,681.79		_
8045	Manchester Community Schools	\$	81,679.70		
2865	Marion Community Schools	\$	1,467,871.82		*
3640	Medora Community School Corporation				-
4600	Merrillville Community School	\$	2,141,041.80		*
4925	Michigan City Area Schools	\$	2,164,232.68	\$	49,427.28
2275	Middlebury Community Schools	\$	404,223.04		*
6910	Milan Community Schools	\$	154,426.22		-
3335	Mill Creek Community School Corporation	\$	84,869.88		*

Apper	ndix D: Award Amounts by School Corporation of Legal	Seti	lement of C	hoice	e Students
Corp.			2021-	-2022	
No.	Corporation Name	F	Period One	Pe	eriod Two
2855	Mississinewa Community School Corporation	\$	63,221.40		-
5085	Mitchell Community Schools		*		-
6820	Monroe Central School Corporation				
5740	Monroe County Community School Corporation	\$	1,461,855.31		*
5900	Monroe-Gregg School District	\$	222,043.77		
5930	Mooresville Consolidated School Corporation	\$	1,027,048.40		*
3135	Mount Vernon Community School Corporation	\$	694,724.40		
1970	Muncie Community Schools	\$	875,390.96		*
8305	Nettle Creek School Corporation				
2400	New Albany-Floyd County Consolidated School Corporation	\$	2,196,193.15	\$	32,959.60
3445	New Castle Community School Corporation				
4805	New Prairie United School Corporation	\$	125,743.79		*
4255	Nineveh-Hensley-Jackson United Corporation	\$	161,399.82		
3070	Noblesville Schools	\$	1,680,546.32		*
0025	North Adams Community Schools	\$	659,796.96		
6375	North Central Parke Community School Corporation		-		*
1375	North Daviess Community Schools				
2735	North Gibson School Corporation	\$	163,878.98		*
3180	North Harrison Community School Corporation	\$	132,924.62		
7515	North Judson-San Pierre School Corporation	\$	480,447.68		-
4315	North Knox School Corporation	\$	109,073.86		
5075	North Lawrence Community Schools	\$	680,525.55		*
5620	North Miami Community Schools				
5835	North Montgomery Community School Corporation		*		-
5945	North Newton School Corporation	\$	81,302.00		
6715	North Putnam Community Schools		*		_
7385	North Spencer County School Corporation	\$	86,960.00		
8010	North Vermillion Community School Corporation		*		-
3295	North West Hendricks Schools	\$	248,292.74		*
8515	North White School Corporation		*		-
2040	Northeast Dubois County School Corporation		*		-
7645	Northeast School Corporation		*		-
8375	Northeastern Wayne Schools		*		-
8435	Northern Wells Community Schools	\$	127,292.02		-
0225	Northwest Allen County Schools	\$	1,791,311.37	\$	34,431.95
7350	Northwestern Consolidated School Corporation	\$	88,079.59		-

Appen	dix D: Award Amounts by School Corporation of Legal	Set	tlement of C	hoice	e Students
Corp.	Corporation None		2021-	2022	2
No.	Corporation Name		Period One	Р	eriod Two
3470	Northwestern School Corporation	\$	52,432.24		-
5625	Oak Hill United School Corporation	\$	118,612.90		-
7495	Oregon-Davis School Corporation		*		-
6145	Orleans Community Schools		-		-
6155	Paoli Community School Corporation		*		-
7175	Penn-Harris-Madison School Corporation	\$	2,178,096.18	\$	38,805.69
6325	Perry Central Community Schools Corporation		-		-
5635	Peru Community Schools		-		-
6445	Pike County School Corporation		*		-
0775	Pioneer Regional School Corporation		*		-
3330	Plainfield Community School Corporation	\$	474,721.83		*
5485	Plymouth Community School Corporation	\$	535,672.40		-
6550	Portage Township Schools	\$	1,058,362.50		*
6520	Porter Township School Corporation	\$	170,132.28		*
4515	Prairie Heights Community School Corporation		*		-
6825	Randolph Central School Corporation		*		*
6835	Randolph Eastern School Corporation		-		-
6805	Randolph Southern School Corporation		*		-
3815	Rensselaer Central School Corporation	\$	193,820.87		-
5705	Richland-Bean Blossom Community School Corporation	\$	313,375.72		*
8385	Richmond Community Schools	\$	1,370,631.26		*
6080	Rising Sun-Ohio County Community School Corporation	\$	44,490.00		-
4590	River Forest Community School Corporation	\$	244,647.88		-
2645	Rochester Community School Corporation		-		-
6300	Rockville Community School Corporation		-		-
1180	Rossville Consolidated School District	\$	105,351.98		*
6995	Rush County Schools	\$	258,061.90		-
8205	Salem Community Schools		*		-
4670	School City of East Chicago	\$	2,277,171.72	\$	85,494.96
4710	School City of Hammond	\$	5,598,207.78	\$	57,721.83
4730	School City of Hobart	\$	341,122.60		*
7200	School City of Mishawaka	\$	1,431,921.52		*
4720	School Town of Highland	\$	679,655.23		*
4740	School Town of Munster	\$	276,619.40		*
5400	School Town of Speedway	\$	203,437.60		*
7230	Scott County School District I	\$	102,429.60		-

Apper	ndix D: Award Amounts by School Corporation of Legal	Sett	lement of C	hoice Students
Corp.	Corporation Name		2021-	2022
No.	Corporation Name	F	Period One	Period Two
7255	Scott County School District II	\$	430,005.20	*
3675	Seymour Community Schools	\$	1,429,067.75	*
7285	Shelby Eastern Schools	\$	61,859.04	-
7365	Shelbyville Central Schools	\$	269,075.39	*
3435	Shenandoah School Corporation	\$	97,780.44	*
3055	Sheridan Community Schools		*	*
5520	Shoals Community School Corporation		*	-
0945	Silver Creek School Corporation	\$	616,394.84	*
8625	Smith-Green Community Schools	\$	111,275.94	-
0035	South Adams Schools		*	-
7205	South Bend Community School Corporation	\$	18,479,763.85	\$ 182,867.38
4940	South Central Community School Corporation	\$	64,950.50	-
1600	South Dearborn Community School Corporation	\$	441,487.53	
2765	South Gibson School Corporation	\$	338,161.43	*
3190	South Harrison Community Schools	\$	435,344.25	
3415	South Henry School Corporation		*	-
4325	South Knox School Corporation	\$	94,005.16	
5255	South Madison Community School Corporation	\$	215,232.97	*
5845	South Montgomery Community School Corporation			
5995	South Newton School Corporation		*	-
6705	South Putnam Community Schools			
6865	South Ripley Community School Corporation	\$	124,362.84	-
7445	South Spencer County School Corporation	\$	249,507.07	
8020	South Vermillion Community School Corporation		*	*
2100	Southeast Dubois County School Corporation			
2455	Southeast Fountain School Corporation		*	-
0815	Southeastern School Corporation			
3115	Southern Hancock County Community School Corporation	\$	294,206.00	*
8425	Southern Wells Community Schools		_	-
2110	Southwest Dubois County School Corporation		*	_
6260	Southwest Parke Community School Corporation			
7715	Southwest School Corporation		_	-
7360	Southwestern Consolidated School District Shelby County		*	·
4000	Southwestern-Jefferson County Consolidated Schools	\$	309,802.28	*
6195	Spencer-Owen Community Schools	\$	181,902.62	*
6160	Springs Valley Community School Corporation		*	-

Appenc	ix D: Award Amounts by School Corporation of Lega	al Sett	lement of C	hoice Students
Corp.			2021-	2022
No.	Corporation Name	F	Period One	Period Two
1560	Sunman-Dearborn Community School Corporation	\$	548,083.25	*
7775	Switzerland County School Corporation		*	-
3460	Taylor Community School Corporation	\$	116,065.00	
6350	Tell City-Troy Township School Corporation		*	-
7865	Tippecanoe School Corporation	\$	3,097,148.40	\$ 45,608.08
4445	Tippecanoe Valley School Corporation		*	*
7945	Tipton Community School Corporation	\$	55,397.00	
4915	Tri Township Consolidated School Corporation		_	-
7935	Tri-Central Community Schools			
8535	Tri-County School Corporation		_	-
4645	Tri-Creek School Corporation	\$	405,340.05	
5495	Triton School Corporation		*	-
6310	Turkey Run Community School Corporation			
8565	Twin Lakes School Corporation	\$	77,971.80	-
7950	Union County/College Corner Joint School District			
6795	Union School Corporation		*	-
6530	Union Township School Corporation	\$	88,826.52	
7215	Union-North United School Corporation	\$	131,271.60	-
6560	Valparaiso Community Schools	\$	695,646.49	*
8030	Vigo County School Corporation	\$	727,420.00	-
4335	Vincennes Community School Corporation	\$	482,402.50	
8060	Wabash City Schools	\$	78,129.87	-
2285	Wa-Nee Community Schools	\$	230,923.10	
8130	Warrick County School Corporation	\$	1,823,310.26	-
4415	Warsaw Community Schools	\$	972,458.24	
1405	Washington Community Schools	\$	1,115,247.99	-
4345	Wawasee Community School Corporation	\$	122,379.40	
1885	Wes-Del Community Schools	\$	78,322.59	-
6630	West Central School Corporation	\$	76,389.02	
0940	West Clark Community Schools		_	-
7875	West Lafayette Community School Corporation	\$	135,442.44	·
6065	West Noble School Corporation		*	-
8220	West Washington School Corporation		*	*
0615	Western Boone County Community School District	\$	55,351.76	*
3490	Western School Corporation	\$	94,127.72	·
8355	Western Wayne Schools	\$	61,848.41	-

Appendix D: Award Amounts by School Corporation of Legal Settlement of Choice Students					
Corp.	Corporation Name	2021-2022			
Corp. No.	Corporation Name	Period One	Period Two		

\$

531,910.14

4525	Westview School Corporation	\$ 89,345.92	-
2980	White River Valley School District		
4760	Whiting School City	\$ 72,909.06	*
4455	Whitko Community School Corporation	\$ 167,606.00	
8665	Whitley County Consolidated Schools	\$ 387,341.49	-
1910	Yorktown Community Schools	\$ 142,842.52	
0630	Zionsville Community Schools	\$ 290,845.42	*

- Public school corporations with no Choice students have been marked with a hyphen.

Westfield-Washington Schools

- For data For Public school corporations that show no data in the table above, please refer to previous versions of the Choice Scholarship Program Annual Report.

* Counts less than 10 have been asterisked to comply with FERPA

3030

Appendix E: School Corporation Based on Choice School Location			
Corp. No.	Corp. Name	School No.	School Name
5265	Alexandria Community School Corporation	C190	Saint Mary School
5275	Anderson Community School Corporation	C250	Anderson Christian School
5275	Anderson Community School Corporation	C211	Holy Cross School
5275	Anderson Community School Corporation	C226	Liberty Christian Elementary
5275	Anderson Community School Corporation	C225	Liberty Christian School
3315	Avon Community School Corporation	B295	Kingsway Christian School
3315	Avon Community School Corporation	C512	Our Shepherd Lutheran School
0365	Bartholomew Consolidated School Corporation	A450	Columbus Christian School Inc.
0365	Bartholomew Consolidated School Corporation	A425	Saint Bartholomew School
0365	Bartholomew Consolidated School Corporation	A435	Saint Peter Lutheran School
0365	Bartholomew Consolidated School Corporation	A430	White Creek Lutheran School
6895	Batesville Community School Corporation	D135	Oldenburg Academy
6895	Batesville Community School Corporation	D130	Saint Louis School
5380	Beech Grove City Schools	C545	Holy Name School
0395	Benton Community School Corporation	A470	Sacred Heart School
3305	Brownsburg Community School Corporation	B290	Bethesda Christian School
3305	Brownsburg Community School Corporation	B285	Saint Malachy School
3695	Brownstown Central Community School Corporation	B465	Lutheran Central School
4205	Center Grove Community School Corporation	C954	Greenwood Christian Academy High School
4205	Center Grove Community School Corporation	B540	Saints Francis and Clare Catholic School
4145	Clark-Pleasant Community School Corporation	C966	Greenwood Christian Academy
1000	Clarksville Community School Corporation	A560	Saint Anthony School
2270	Concord Community Schools	B009	Crossing Educational Center
2270	Concord Community Schools	A990	Elkhart Christian Academy
2440	Covington Community School Corporation	B085	Covington Christian School
4660	Crown Point Community School Corporation	B835	Saint Mary Catholic Community School
4660	Crown Point Community School Corporation	B850	Trinity Lutheran School
1835	DeKalb County Central United School District	A740	Lakewood Park Christian School
6470	Duneland School Corporation	D050	Saint Patrick School
0255	East Allen County Schools	A370	Central Lutheran School
0255	East Allen County Schools	A355	Saint John the Baptist Catholic School
0255	East Allen County Schools	A365	Saint John-Emmanuel Lutheran School
0255	East Allen County Schools	A340	Saint Joseph Catholic School

Appendix E: School Corporation Based on Choice School Location				
Corp. No.	Corp. Name	School No.	School Name	
0255	East Allen County Schools	A350	Saint Joseph Hessen Cassel Catholic School	
0255	East Allen County Schools	A360	Saint Louis Besancon Catholic School	
0255	East Allen County Schools	A375	Woodburn Lutheran School	
6060	East Noble School Corporation	A308	Islamic Academy of Kendallville	
6060	East Noble School Corporation	C985	Saint John Lutheran School	
6060	East Noble School Corporation	C980	Saint Mary Elementary School	
6510	East Porter County School Corporation	D073	Victory Christian Academy	
2305	Elkhart Community Schools	A975	Saint Thomas the Apostle School	
2305	Elkhart Community Schools	A980	Saint Vincent DePaul School	
2305	Elkhart Community Schools	A985	Trinity Lutheran School	
7995	Evansville Vanderburgh School Corporation	D545	Christ the King School	
7995	Evansville Vanderburgh School Corporation	D550	Corpus Christi School	
7995	Evansville Vanderburgh School Corporation	D485	Evansville Christian School	
7995	Evansville Vanderburgh School Corporation	D525	Evansville Day School	
7995	Evansville Vanderburgh School Corporation	D625	Evansville Lutheran School	
7995	Evansville Vanderburgh School Corporation	D555	Good Shepherd School	
7995	Evansville Vanderburgh School Corporation	D560	Holy Redeemer School	
7995	Evansville Vanderburgh School Corporation	D565	Holy Rosary School	
7995	Evansville Vanderburgh School Corporation	D570	Holy Spirit School	
7995	Evansville Vanderburgh School Corporation	D530	Mater Dei High School	
7995	Evansville Vanderburgh School Corporation	D535	Reitz Memorial High School	
7995	Evansville Vanderburgh School Corporation	D610	Resurrection School	
7995	Evansville Vanderburgh School Corporation	A121	Riverview Adventist Christian Academy	
7995	Evansville Vanderburgh School Corporation	D590	Saint Benedict Cathedral School	
7995	Evansville Vanderburgh School Corporation	D605	Saint Joseph School	
7995	Evansville Vanderburgh School Corporation	D580	Westside Catholic School	
2155	Fairfield Community Schools	A875	Clinton Christian School	
2395	Fayette County School Corporation	B035	Saint Gabriel Parochial School	
0235	Fort Wayne Community Schools	D918	Alyssum Montessori School	
0235	Fort Wayne Community Schools	A248	Ascension Lutheran School	
0235	Fort Wayne Community Schools	A120	Bishop Dwenger High School	
0235	Fort Wayne Community Schools	A125	Bishop Luers High School	
0235	Fort Wayne Community Schools	A172	Blackhawk Christian Elementary School	
0235	Fort Wayne Community Schools	A170	Blackhawk Christian Jr/Sr High School	
0235	Fort Wayne Community Schools	A249	Central Christian School	
0235	Fort Wayne Community Schools	A205	Concordia Evangelical Lutheran School	

Appendix E: School Corporation Based on Choice School Location				
Corp. No.	Corp. Name	School No.	School Name	
0235	Fort Wayne Community Schools	A195	Concordia Lutheran High School	
0235	Fort Wayne Community Schools	A236	Cornerstone College Preparatory School	
0235	Fort Wayne Community Schools	A275	Crossroad Academy	
0235	Fort Wayne Community Schools	A215	Emmanuel Saint Michael Lutheran School	
0235	Fort Wayne Community Schools	A225	Holy Cross Lutheran School	
0235	Fort Wayne Community Schools	D914	International Leadership School	
0235	Fort Wayne Community Schools	A235	Lutheran South Unity School	
0235	Fort Wayne Community Schools	A130	Most Precious Blood School	
0235	Fort Wayne Community Schools	A106	Our Lady School	
0235	Fort Wayne Community Schools	A135	Queen of Angels School	
0235	Fort Wayne Community Schools	A270	Saint Aloysius Catholic School	
0235	Fort Wayne Community Schools	A145	Saint Charles Borromeo School	
0235	Fort Wayne Community Schools	A150	Saint John the Baptist School	
0235	Fort Wayne Community Schools	A155	Saint Joseph-Saint Elizabeth Campus I	
0235	Fort Wayne Community Schools	A160	Saint Jude Elementary School	
0235	Fort Wayne Community Schools	A245	Saint Paul Lutheran School	
0235	Fort Wayne Community Schools	A250	Saint Peter's Lutheran School	
0235	Fort Wayne Community Schools	A175	Saint Therese School	
0235	Fort Wayne Community Schools	A180	Saint Vincent DePaul School	
0235	Fort Wayne Community Schools	A200	Suburban Bethlehem Lutheran School	
4225	Franklin Community School Corporation	B518	Saint Rose of Lima School	
2475	Franklin County Community School Corporation	B095	Saint Michael School	
5310	Franklin Township Community School Corporation	C270	Lutheran High School	
5310	Franklin Township Community School Corporation	C265	Nativity School	
5245	Frankton-Lapel Community Schools	C215	Cross Street Christian School	
5245	Frankton-Lapel Community Schools	C175	Indiana Christian Academy	
1820	Garrett-Keyser-Butler Community	A735	Saint Joseph School	
4690	Gary Community School Corporation	B806	Ambassador Christian Academy	
4690	Gary Community School Corporation	B892	Ascension Lutheran Christian School	
4690	Gary Community School Corporation	B129	Life Christian STEAM Academy	
2315	Goshen Community Schools	B015	Bethany Christian School	
2315	Goshen Community Schools	B020	Saint John Evangelist School	
1010	Greater Clark County Schools	A575	Our Lady of Providence High School	
1010	Greater Clark County Schools	A570	Sacred Heart School	
2120	Greater Jasper Consolidated Schools	A871	Holy Trinity Catholic School	
3125	Greenfield-Central Community Schools	B265	Saint Michael School	

Appendix E: School Corporation Based on Choice School Location				
Corp. No.	Corp. Name	School No.	School Name	
1730	Greensburg Community Schools	A724	Good Shepherd Christian Academy	
1730	Greensburg Community Schools	A730	Saint Mary School	
4245	Greenwood Community School Corporation	B535	Our Lady of the Greenwood School	
4700	Griffith Public Schools	B815	Calumet Christian School	
4700	Griffith Public Schools	B930	Saint Mary School	
3025	Hamilton Heights School Corporation	B190	Indiana Academy	
3005	Hamilton Southeastern Schools	B160	Eman Schools	
3005	Hamilton Southeastern Schools	B161	Fishers Christian Academy	
3005	Hamilton Southeastern Schools	B227	Saint Louis de Montfort Catholic School	
4580	Hanover Community School Corporation	B771	Crown Point Christian School	
4580	Hanover Community School Corporation	A122	Illiana Christian High School	
3625	Huntington County Community School Corporation	B418	Huntington Catholic School	
5385	Indianapolis Public Schools	A149	Apogee School for the Gifted	
5385	Indianapolis Public Schools	C575	Baptist Academy	
5385	Indianapolis Public Schools	C705	Bishop Chatard High School	
5385	Indianapolis Public Schools	C690	Capitol City SDA Church School	
5385	Indianapolis Public Schools	C715	Cardinal Ritter High School	
5385	Indianapolis Public Schools	C700	Cathedral High School	
5385	Indianapolis Public Schools	C625	Central Catholic School	
5385	Indianapolis Public Schools	C585	Christ the King School	
5385	Indianapolis Public Schools	C680	Emmaus Lutheran School	
5385	Indianapolis Public Schools	A304	GEO Focus Academy	
5385	Indianapolis Public Schools	A306	Harriet Tubman School of Excellence	
5385	Indianapolis Public Schools	C590	Holy Angels Catholic School	
5385	Indianapolis Public Schools	C595	Holy Cross Central School	
5385	Indianapolis Public Schools	C563	Horizon Christian School-Shepherd Campus	
5385	Indianapolis Public Schools	C600	Immaculate Heart of Mary School	
5385	Indianapolis Public Schools	B299	Legacy Learning Center	
5385	Indianapolis Public Schools	C628	MTI School of Knowledge	
5385	Indianapolis Public Schools	C605	Our Lady of Lourdes School	
5385	Indianapolis Public Schools	C623	Providence Cristo Rey High School	
5385	Indianapolis Public Schools	C615	Saint Anthony Catholic School	
5385	Indianapolis Public Schools	C645	Saint Joan of Arc School	
5385	Indianapolis Public Schools	C650	Saint Michael the Archangel School	
5385	Indianapolis Public Schools	C655	Saint Philip Neri School	
5385	Indianapolis Public Schools	C670	Saint Therese Little Flower School	

Appendix E: School Corporation Based on Choice School Location				
Corp. No.	Corp. Name	School No.	School Name	
5385	Indianapolis Public Schools	C675	Saint Thomas Aquinas School	
5385	Indianapolis Public Schools	C710	Scecina Memorial School	
5385	Indianapolis Public Schools	C791	School for Community Learning	
5385	Indianapolis Public Schools	C589	The Independence Academy	
5385	Indianapolis Public Schools	C773	The Oaks Academy	
5385	Indianapolis Public Schools	B297	The Oaks Academy - Brookside	
5385	Indianapolis Public Schools	C774	The Oaks Academy - Middle School	
5385	Indianapolis Public Schools	C561	Trinity Christian School	
3945	Jay School Corporation	B483	Jay County Christian Academy	
4015	Jennings County Schools	B515	Saint Mary School	
7150	John Glenn School Corporation	D158	North Liberty Christian School	
3785	Kankakee Valley School Corporation	B469	Covenant Christian High School	
3785	Kankakee Valley School Corporation	B470	DeMotte Christian School	
3500	Kokomo-Center Township Consolidated School Corporation	B367	Redeemer Lutheran School	
7855	Lafayette School Corporation	D415	Central Catholic Jr/Sr High School	
7855	Lafayette School Corporation	D440	Lafayette Christian School	
7855	Lafayette School Corporation	D420	Saint Boniface School	
7855	Lafayette School Corporation	D435	Saint James Lutheran School	
7855	Lafayette School Corporation	D425	Saint Lawrence Elementary School	
7855	Lafayette School Corporation	D430	Saint Mary Cathedral School	
4615	Lake Central School Corporation	B780	Saint John Evangelist School	
4615	Lake Central School Corporation	B775	Saint Michael School	
4650	Lake Ridge Schools	D913	Israel School of Excellence	
3160	Lanesville Community School Corporation	B275	Saint John Lutheran School	
4945	LaPorte Community School Corporation	C150	Saint John Lutheran School	
1620	Lawrenceburg Community School Corporation	A700	Saint Lawrence School	
0665	Lebanon Community School Corporation	C375	Traders Point Christian Academy	
5330	M S D Lawrence Township	C281	Cornerstone Baptist Academy	
5330	M S D Lawrence Township	C275	Heritage Christian School	
5330	M S D Lawrence Township	C267	Holy Cross Lutheran School	
5330	M S D Lawrence Township	C282	Horizon Christian School	
5330	M S D Lawrence Township	C280	Saint Lawrence School	
5330	M S D Lawrence Township	C665	Saint Simon the Apostle School	
5330	M S D Lawrence Township	C699	TP Schools	
5925	M S D Martinsville Schools	C940	Tabernacle Christian Schools	
6590	M S D Mount Vernon	D095	Saint Matthew School	

Appendix E: School Corporation Based on Choice School Location				
Corp. No.	Corp. Name	School No.	School Name	
6590	M S D Mount Vernon	D100	Saint Philip School	
6600	M S D North Posey County Schools	D105	Saint Wendel School	
5340	M S D Perry Township	C580	Calvary Christian School	
5340	M S D Perry Township	C315	Calvary Lutheran School	
5340	M S D Perry Township	C679	Indianapolis Southside Christian School	
5340	M S D Perry Township	C320	Roncalli High School	
5340	M S D Perry Township	C295	Saint Barnabas School	
5340	M S D Perry Township	C300	Saint Jude Elementary School	
5340	M S D Perry Township	C305	Saint Mark School	
5340	M S D Perry Township	C310	Saint Roch School	
5340	M S D Perry Township	C349	Southport Presbyterian Christian School	
5340	M S D Perry Township	C325	Suburban Christian School	
5350	M S D Pike Township	D912	Al-Haqq Foundation Academy	
5350	M S D Pike Township	C360	Brebeuf Jesuit Preparatory School	
0125	M S D Southwest Allen County	A260	Aboite Christian School	
0125	M S D Southwest Allen County	A220	Emmaus Lutheran School	
0125	M S D Southwest Allen County	A104	Saint Joseph-Saint Elizabeth Campus II	
5360	M S D Warren Township	C396	Burge Terrace Christian School	
5360	M S D Warren Township	C390	Holy Spirit School	
5360	M S D Warren Township	C400	Saint John Evangelical Lutheran School	
5360	M S D Warren Township	C395	Trinity Lutheran School	
5370	M S D Washington Township	C495	Colonial Christian School	
5370	M S D Washington Township	C475	Hasten Hebrew Academy of Indianapolis	
5370	M S D Washington Township	C455	Indianapolis Junior Academy	
5370	M S D Washington Township	C677	International School of Indiana (9-12)	
5370	M S D Washington Township	C435	Saint Luke School	
5370	M S D Washington Township	C440	Saint Matthew School	
5370	M S D Washington Township	C445	Saint Monica School	
5370	M S D Washington Township	C450	Saint Pius X School	
5375	M S D Wayne Township	C527	Covenant Christian High School	
5375	M S D Wayne Township	C514	Crosspointe Christian Academy	
5375	M S D Wayne Township	C513	Islamic Academy of Indianapolis	
3995	Madison Consolidated Schools	B493	Christian Academy of Madison	
3995	Madison Consolidated Schools	B510	Pope John XXIII School	
3995	Madison Consolidated Schools	B505	Shawe Memorial High School	
2865	Marion Community Schools	B145	Lakeview Christian School	

	Appendix E: School Corporation Based on Choice School Location				
Corp. No.	Corp. Name	School No.	School Name		
2865	Marion Community Schools	B155	Saint Paul Parish School		
4600	Merrillville Community School	B760	Andrean High School		
4600	Merrillville Community School Corporation	B755	Aquinas School at Saint Andrew's		
4600	Merrillville Community School Corporation	B764	Avicenna Academy		
4600	Merrillville Community School Corporation	B821	Indiana Horizon Academy		
4925	Michigan City Area Schools	C125	Marquette Catholic High School		
4925	Michigan City Area Schools	C105	Notre Dame Elementary School		
4925	Michigan City Area Schools	C110	Queen of All Saints School		
4925	Michigan City Area Schools	C130	Saint Paul Lutheran School		
4925	Michigan City Area Schools	C120	Saint Stanislaus Kostka School		
2855	Mississinewa Community School Corporation	B136	The King's Academy		
5740	Monroe County Community School Corporation	C905	Adventist Christian Elementary		
5740	Monroe County Community School Corporation	C933	Clear Creek Christian School		
5740	Monroe County Community School Corporation	C910	Covenant Christian School		
5740	Monroe County Community School Corporation	C927	Lighthouse Christian Academy		
5740	Monroe County Community School Corporation	C900	Saint Charles Borromeo School		
5930	Mooresville Consolidated School Corporation	C965	Mooresville Christian Academy		
1970	Muncie Community Schools	A795	Saint Mary School		
2400	New Albany-Floyd County Consolidated School Corporation	B045	Christian Academy of Indiana		
2400	New Albany-Floyd County Consolidated School Corporation	B050	Holy Family School		
2400	New Albany-Floyd County Consolidated School Corporation	B060	Our Lady of Perpetual School		
2400	New Albany-Floyd County Consolidated School Corporation	B067	Saint Mary of-the-Knobs Catholic School		
3070	Noblesville Schools	B249	Guerin Catholic High School		
3070	Noblesville Schools	B248	Legacy Christian School		
3070	Noblesville Schools	B246	Our Lady of Grace School		
0025	North Adams Community Schools	A035	Saint Joseph School		
0025	North Adams Community Schools	A040	Saint Peter Immanuel Lutheran School		
2735	North Gibson School Corporation	B105	Saint Joseph School		
7515	North Judson-San Pierre School Corporation	D375	Saint Peter Lutheran School		
5075	North Lawrence Community Schools	C160	Saint Vincent DePaul School		
7175	Penn-Harris-Madison School Corporation	D189	Covenant Christian School		
7175	Penn-Harris-Madison School Corporation	D165	Marian High School		
7175	Penn-Harris-Madison School Corporation	D164	Saint Pius X Catholic School		
3330	Plainfield Community School Corporation	B302	Islamic School of Plainfield		
3330	Plainfield Community School Corporation	B300	Saint Susanna School		
5485	Plymouth Community School Corporation	C855	Saint Michael School		

Appendix E: School Corporation Based on Choice School Location				
Corp. No.	Corp. Name	School No.	School Name	
6550	Portage Township Schools	D063	Emmanuel Baptist Academy	
6550	Portage Township Schools	D065	Nativity of Our Savior School	
6550	Portage Township Schools	D080	Portage Christian School	
3815	Rensselaer Central School Corporation	B475	Saint Augustine School	
8385	Richmond Community Schools	D862	Community Christian School	
8385	Richmond Community Schools	D840	Saint Elizabeth Ann Seton School	
8385	Richmond Community Schools	D842	Seton Catholic High School	
6995	Rush County Schools	D140	Saint Mary Elementary School	
4670	School City of East Chicago	B865	Saint Stanislaus School	
4710	School City of Hammond	B970	Bishop Noll Institute	
4710	School City of Hammond	B951	Morning Star Academy	
4710	School City of Hammond	B950	Saint Casimir School	
4710	School City of Hammond	B960	Saint John Bosco School	
4710	School City of Hammond	B965	Saint John the Baptist School	
4730	School City of Hobart	C050	Trinity Lutheran School	
7200	School City of Mishawaka	D196	Bais Yaakov High School of Indiana	
7200	School City of Mishawaka	D177	Mishawaka Catholic School	
7200	School City of Mishawaka	D249	New Vision Christian Academy	
7200	School City of Mishawaka	D198	Queen of Peace School	
4720	School Town of Highland	C020	Highland Christian School	
4720	School Town of Highland	C025	Our Lady of Grace School	
4740	School Town of Munster	C065	Saint Paul's Lutheran School	
4740	School Town of Munster	C060	Saint Thomas More School	
5400	School Town of Speedway	C795	Saint Christopher School	
7255	Scott County School District II	D329	Grace Christian Academy	
3675	Seymour Community Schools	B445	Immanuel Lutheran School	
3675	Seymour Community Schools	B440	Saint Ambrose School	
3675	Seymour Community Schools	B450	Saint John Lutheran School	
3675	Seymour Community Schools	B455	Seymour Christian Academy	
3675	Seymour Community Schools	B452	Trinity Lutheran High School	
7365	Shelbyville Central Schools	D335	Saint Joseph School	
7205	South Bend Community School Corporation	D230	Christ the King School	
7205	South Bend Community School Corporation	D305	Community Baptist Christian School	
7205	South Bend Community School Corporation	D235	Corpus Christi School	
7205	South Bend Community School Corporation	D310	Granger Christian School	
7205	South Bend Community School Corporation	D240	Holy Cross School	

	Appendix E: School Corporation Based on Choice School Location					
Corp. No.	Corp. Name	School No.	School Name			
7205	South Bend Community School Corporation	D245	Holy Family School			
7205	South Bend Community School Corporation	D315	Michiana Christian School			
7205	South Bend Community School Corporation	D250	Our Lady of Hungary School			
7205	South Bend Community School Corporation	D317	Resurrection Lutheran Academy			
7205	South Bend Community School Corporation	A042	River Montessori High School			
7205	South Bend Community School Corporation	D255	Saint Adalbert School			
7205	South Bend Community School Corporation	D260	Saint Anthony De Padua School			
7205	South Bend Community School Corporation	D265	Saint John the Baptist School			
7205	South Bend Community School Corporation	D270	Saint Joseph School			
7205	South Bend Community School Corporation	D225	Saint Joseph's High School			
7205	South Bend Community School Corporation	D275	Saint Jude Catholic School			
7205	South Bend Community School Corporation	D285	Saint Matthew Cathedral School			
7205	South Bend Community School Corporation	A311	Saint Thomas More Academy			
7205	South Bend Community School Corporation	D195	South Bend Hebrew Day School			
7205	South Bend Community School Corporation	D300	South Bend Junior Academy School			
7205	South Bend Community School Corporation	D217	Trinity School at Greenlawn			
7205	South Bend Community School Corporation	D281	Yeshiva of South Bend			
1600	South Dearborn Community School Corporation	A695	Saint John Evangelical Lutheran School			
1600	South Dearborn Community School Corporation	A690	Saint Mary School			
2765	South Gibson School Corporation	B115	Holy Cross School			
2765	South Gibson School Corporation	B120	Saint James School			
2765	South Gibson School Corporation	B125	Saints Peter & Paul School			
3190	South Harrison Community Schools	B280	Saint Joseph School			
7445	South Spencer County School Corporation	D370	Saint Bernard School			
8020	South Vermillion Community School Corporation	A119	Dana Christian School			
3115	Southern Hancock County Community School Corporation	B260	Zion Lutheran School			
1560	Sunman-Dearborn Community School Corporation	A680	Saint Nicholas School			
7865	Tippecanoe School Corporation	D452	Faith Christian School			
6560	Valparaiso Community Schools	D090	Immanuel Lutheran School			
6560	Valparaiso Community Schools	D085	Saint Paul Catholic School			
8030	Vigo County School Corporation	D720	Saint Patrick School			
4335	Vincennes Community School Corporation	B565	Flaget Elementary School			
4335	Vincennes Community School Corporation	B560	Rivet Middle & High School			
8060	Wabash City Schools	D805	Saint Bernard Elementary School			
8130	Warrick County School Corporation	D489	Evansville Christian School - Newburgh			
8130	Warrick County School Corporation	D815	Saint John the Baptist School			

Appendix E: School Corporation Based on Choice School Location						
Corp. No.						
4415	Warsaw Community Schools	B595	Lakeland Christian Academy			
4415	Warsaw Community Schools	B605	Sacred Heart School			
1405	Washington Community Schools	A665	Washington Catholic Elementary School			
1405	Washington Community Schools	A660	Washington Catholic Middle/High School			
0940	West Clark Community Schools	A550	Saint Paul School			
3490	Western School Corporation	B395	Saints Joan of Arc & Patrick School			
3030	Westfield-Washington Schools	B205	Union Bible Academy			
8665	Whitley County Consolidated Schools	D907	TROY Center			
1910	Yorktown Community Schools	A746	Heritage Hall Christian School			
- Crossing Educational Center, B009, has multiple campuses throughout Indiana but all are listed under a single school number which is tied to one public school corporation.						

APPENDIX F: AWARD TYPES BY CHOICE STUDENT SCHOOL CORPORATION OF LEGAL SETTLEMENT

Appendix F: Award Types by Choice Student School Corporation of Legal Settlement					
			2021-	2022	
Corp.	Corporation Name	90% /	Award		n and es
No.		Period One	Period Two	Period One	Period Two
0015	Adams Central Community Schools	*	-	*	-
5265	Alexandria Community School Corporation	*	-	51	-
5275	Anderson Community School Corporation	195	16	528	10
5470	Argos Community Schools	-	-	*	-
2435	Attica Consolidated School Corporation	*	-	*	-
3315	Avon Community School Corporation	274	*	76	*
1315	Barr-Reeve Community Schools	*	-	-	-
0365	Bartholomew Consolidated School Corporation	364	*	229	*
6895	Batesville Community School Corporation	29	*	116	*
2260	Baugo Community Schools	40	*	*	-
5380	Beech Grove City Schools	45	*	76	*
0395	Benton Community School Corporation	14	-	64	*
0515	Blackford County Schools				-
2920	Bloomfield School District	-	-	-	-
3405	Blue River Valley Schools				-
0935	Borden-Henryville School Corporation	39	-	37	-
5480	Bremen Public Schools				-
0670	Brown County School Corporation	*	*	10	*
3305	Brownsburg Community School Corporation	214	10	101	-
3695	Brownstown Central Community School Corporation	*	-	34	-
3455	C A Beard Memorial School Corporation				-
6340	Cannelton City Schools	-	-	-	-
3060	Carmel Clay Schools	112		33	*
0750	Carroll Consolidated School Corporation	12	-	-	-
2650	Caston School Corporation	_	-	-	-
4205	Center Grove Community School Corporation	135	*	171	*
8360	Centerville-Abington Community Schools			15	-
6055	Central Noble Community School Corporation	*	-	*	-

Appendix F: Award Types by Choice Student School Corporation of Legal Settlement						
			2021-	-2022		
Corp.	Corporation Name	90% Award		Tuition and Fees		
No.		Period One	Period Two	Period One	Period Two	
4145	Clark-Pleasant Community School Corporation	149	*	114	*	
1000	Clarksville Community School Corporation	28	*	31	-	
1125	Clay Community Schools					
1150	Clinton Central School Corporation	15	*	-	-	
1160	Clinton Prairie School Corporation	24				
6750	Cloverdale Community Schools	*	-	*	-	
1170	Community Schools of Frankfort	20				
2270	Concord Community Schools	97	*	34	*	
2440	Covington Community School Corporation			35		
1900	Cowan Community School Corporation	-	*	*	-	
1300	Crawford County Community School Corporation	*	-	*	*	
5855	Crawfordsville Community Schools	-	-	-	-	
3710	Crothersville Community Schools					
4660	Crown Point Community School Corporation	171	*	71	*	
5455	Culver Community Schools Corporation					
1940	Daleville Community Schools	*	-	*	-	
3325	Danville Community School Corporation	27	*	*	-	
1655	Decatur County Community Schools	*	-	13	-	
1835	DeKalb County Central United School District	132		45		
1805	DeKalb County Eastern Community School District	14	*	*	-	
1875	Delaware Community School Corporation	*	*	22	*	
0755	Delphi Community School Corporation	16	-	-	-	
6470	Duneland School Corporation	29	-	44	*	
0255	East Allen County Schools	550	*	758	*	
2725	East Gibson School Corporation	*	-	*	*	
6060	East Noble School Corporation	46	-	79	*	
6510	East Porter County School Corporation	18	*	25	*	
8215	East Washington School Corporation	*	-	*	-	
2815	Eastbrook Community School Corporation	*	-	20	*	
2940	Eastern Greene Schools	*	-	19	-	
3145	Eastern Hancock County Community School Corporation	*	-	*	-	
3480	Eastern Howard School Corporation	*	*	*	-	
6620	Eastern Pulaski Community School Corporation	-	_	_	_	

Appendix F: Award Types by Choice Student School Corporation of Legal Settlement					
			2021-	-2022	
Corp.	Corporation Name	90% Award		Tuition and Fees	
No.		Period One	Period Two	Period One	Period Two
4215	Edinburgh Community School Corporation	*	-	15	-
2305	Elkhart Community Schools	282	17	183	*
5280	Elwood Community School Corporation	*	_	*	-
5910	Eminence Community School Corporation	*	-	*	-
7995	Evansville Vanderburgh School Corporation	993	18	984	10
2155	Fairfield Community Schools	27	-	*	-
2395	Fayette County School Corporation	11	_	64	-
0370	Flat Rock-Hawcreek School Corporation	*	*	*	-
0235	Fort Wayne Community Schools	2,380	26	2,389	16
4225	Franklin Community School Corporation	79	*	67	-
2475	Franklin County Community School Corporation	11	-	64	-
5310	Franklin Township Community School Corporation	341	11	359	*
5245	Frankton-Lapel Community Schools	*	-	20	-
7605	Fremont Community Schools	-	-	-	-
8525	Frontier School Corporation	*	-	-	-
1820	Garrett-Keyser-Butler Community	32	*	13	-
4690	Gary Community School Corporation	147	*	429	12
2315	Goshen Community Schools	195	*	102	-
1010	Greater Clark County Schools	200	*	181	*
2120	Greater Jasper Consolidated Schools	*	-	120	*
6755	Greencastle Community School Corporation	-	-	-	-
3125	Greenfield-Central Community Schools	18	*	68	-
1730	Greensburg Community Schools	*	-	13	-
4245	Greenwood Community School Corporation	60	*	62	-
4700	Griffith Public Schools	27	*	70	*
7610	Hamilton Community Schools	-	-	-	-
3025	Hamilton Heights School Corporation	23	-	*	-
3005	Hamilton Southeastern Schools	500	*	125	*
4580	Hanover Community School Corporation	111		16	
3625	Huntington County Community School Corporation	51	*	88	-
5385	Indianapolis Public Schools	2,733	29	1,319	17
6900	Jac-Cen-Del Community School Corporation	-	-	*	-
3945	Jay School Corporation	126	10	-	-

Appendix F: Award Types by Choice Student School Corporation of Legal Settlement						
			2021-	2022		
Corp.	Corporation Name	90% Award		Tuition and Fees		
No.		Period One	Period Two	Period One	Period Two	
4015	Jennings County Schools	27	*	114	*	
7150	John Glenn School Corporation	*	-	35	-	
3785	Kankakee Valley School Corporation	176	*	34	_	
7525	Knox Community School Corporation	18	-	*	-	
3500	Kokomo-Center Township Consolidated School Corporation			141		
7855	Lafayette School Corporation	295	*	188	-	
4615	Lake Central School Corporation	180		63		
4650	Lake Ridge Schools	29	*	60	*	
4680	Lake Station Community Schools	11		58		
4535	Lakeland School Corporation	-	-	*	-	
3160	Lanesville Community School Corporation			18		
4945	LaPorte Community School Corporation	32	-	87	*	
1620	Lawrenceburg Community School Corporation			12		
0665	Lebanon Community School Corporation	53	11	14	*	
1895	Liberty-Perry Community School Corporation					
2950	Linton-Stockton School Corporation	-	-	-	-	
0875	Logansport Community School Corporation					
5525	Loogootee Community School Corporation	-	*	-	-	
8445	M S D Bluffton-Harrison					
6460	M S D Boone Township	11	-	*	-	
5300	M S D Decatur Township	135		71		
5330	M S D Lawrence Township	563	*	278	*	
5925	M S D Martinsville Schools	49	_	248	*	
6590	M S D Mount Vernon	45	*	114	*	
6600	M S D North Posey County Schools	29	-	93	-	
4860	M S D of New Durham Township	*	-	13	-	
5340	M S D Perry Township	492	*	1,169	*	
5350	M S D Pike Township	510	18	252	-	
2960	M S D Shakamak Schools	-	-	-	-	
0125	M S D Southwest Allen County	105	*	286	*	
7615	M S D Steuben County	*	-	*	-	
8050	M S D Wabash County Schools	16	*	*	-	
8115	M S D Warren County	*	-	*	-	

Appendix F: Award Types by Choice Student School Corporation of Legal Settlement							
			2021-	-2022			
Corp.	Corporation Name	90% Award		Tuition and Fees			
No.		Period One	Period Two	Period One	Period Two		
5360	M S D Warren Township	407	*	414	*		
5370	M S D Washington Township	396	*	270	*		
5375	M S D Wayne Township	359	*	191	-		
5615	Maconaquah School Corporation	*	-	*	-		
3995	Madison Consolidated Schools	62	*	212	*		
2825	Madison-Grant United School Corporation	*	-	20	-		
8045	Manchester Community Schools	10	-	*	-		
2865	Marion Community Schools	21	*	223	*		
3640	Medora Community School Corporation	-	-	-	-		
4600	Merrillville Community School	172	*	188	*		
4925	Michigan City Area Schools	97	*	283	14		
2275	Middlebury Community Schools	61	-	12	*		
6910	Milan Community Schools	*	-	27	-		
3335	Mill Creek Community School Corporation	13	*	*	-		
2855	Mississinewa Community School Corporation	*	-	10	_		
5085	Mitchell Community Schools	*	-	*	-		
6820	Monroe Central School Corporation	_	-	*	-		
5740	Monroe County Community School Corporation	96	*	178	*		
5900	Monroe-Gregg School District	39	*	-	*		
5930	Mooresville Consolidated School Corporation	136	*	42	-		
3135	Mount Vernon Community School Corporation	86	*	45	*		
1970	Muncie Community Schools	*	-	172	*		
8305	Nettle Creek School Corporation	*	-	*	-		
2400	New Albany-Floyd County Consolidated School Corporation	232	*	180	*		
3445	New Castle Community School Corporation	*	-	*	-		
4805	New Prairie United School Corporation	13	*	11	-		
4255	Nineveh-Hensley-Jackson United Corporation	25	-	*	-		
3070	Noblesville Schools	244	*	65	*		
0025	North Adams Community Schools	26	*	160			
6375	North Central Parke Community School Corporation	-	*	-	-		
1375	North Daviess Community Schools	*	*	*			
2735	North Gibson School Corporation	*	-	44	*		
3180	North Harrison Community School Corporation	*	*	17			

Appendix F: Award Types by Choice Student School Corporation of Legal Settlement						
			2021-	-2022		
Corp.	Corporation Name	90% Award		Tuition and Fees		
No.		Period One	Period Two	Period One	Period Two	
7515	North Judson-San Pierre School Corporation	76	-	-	-	
4315	North Knox School Corporation	*	-	22	-	
5075	North Lawrence Community Schools	54		81	-	
5620	North Miami Community Schools	-	-	-	-	
5835	North Montgomery Community School Corporation	*	-	-	-	
5945	North Newton School Corporation	10	-	*	-	
6715	North Putnam Community Schools	*	-	-	-	
7385	North Spencer County School Corporation	-	*	20	-	
8010	North Vermillion Community School Corporation	-	-	*	-	
3295	North West Hendricks Schools	28	*	24	*	
8515	North White School Corporation	-	_	*	-	
2040	Northeast Dubois County School Corporation	-	-	*	-	
7645	Northeast School Corporation	-	_	*	-	
8375	Northeastern Wayne Schools	*	-	*	-	
8435	Northern Wells Community Schools	11	_	14	-	
0225	Northwest Allen County Schools	158	10	233	*	
7350	Northwestern Consolidated School Corporation	*	-	*	-	
3470	Northwestern School Corporation	*	-	*	-	
5625	Oak Hill United School Corporation	*	-	17	-	
7495	Oregon-Davis School Corporation	*	-	-	-	
6145	Orleans Community Schools	-	-	-	-	
6155	Paoli Community School Corporation	*	-	*	-	
7175	Penn-Harris-Madison School Corporation	307	13	103	*	
6325	Perry Central Community Schools Corporation	-	-	-	-	
5635	Peru Community Schools	-	-	-	-	
6445	Pike County School Corporation	-	-	*	-	
0775	Pioneer Regional School Corporation	*	_	-	-	
3330	Plainfield Community School Corporation	64	*	22	-	
5485	Plymouth Community School Corporation	10	-	87	-	
6550	Portage Township Schools	35	_	154	*	
6520	Porter Township School Corporation	26	*	*	-	
4515	Prairie Heights Community School Corporation	*	- *	- *	-	
6825	Randolph Central School Corporation	*	*	*	-	

Appendix F: Award Types by Choice Student School Corporation of Legal Settlement							
			2021-	2022			
Corp.	Corporation Name	90% Award		Tuition and Fees			
No.		Period One	Period Two	Period One	Period Two		
6835	Randolph Eastern School Corporation	_	-	-	-		
6805	Randolph Southern School Corporation	-	-	*	-		
3815	Rensselaer Central School Corporation	*	_	33	-		
5705	Richland-Bean Blossom Community School Corporation	20	-	40	*		
8385	Richmond Community Schools	57		206			
6080	Rising Sun-Ohio County Community School Corporation	-	-	10	-		
4590	River Forest Community School Corporation			35			
2645	Rochester Community School Corporation	-	-	-	-		
6300	Rockville Community School Corporation						
1180	Rossville Consolidated School District	18	*	*	*		
6995	Rush County Schools			57			
8205	Salem Community Schools	*	-	*	-		
4670	School City of East Chicago	134	24	235			
4710	School City of Hammond	321	15	663	*		
4730	School City of Hobart	14		54			
7200	School City of Mishawaka	134	*	123	*		
4720	School Town of Highland	91		29			
4740	School Town of Munster	33	*	24	-		
5400	School Town of Speedway	20		16			
7230	Scott County School District I	15	-	*	-		
7255	Scott County School District II	66					
3675	Seymour Community Schools	90	*	272	*		
7285	Shelby Eastern Schools						
7365	Shelbyville Central Schools	*	-	56	*		
3435	Shenandoah School Corporation			13			
3055	Sheridan Community Schools	*	*	*	-		
5520	Shoals Community School Corporation						
0945	Silver Creek School Corporation	41	*	85	-		
8625	Smith-Green Community Schools	13	_	*	-		
0035	South Adams Schools	*	-	-	-		
7205	South Bend Community School Corporation	1,167	34	1,915	24		
4940	South Central Community School Corporation	*	-	*	-		
1600	South Dearborn Community School Corporation	21	_	80	-		

Appendix F: Award Types by Choice Student School Corporation of Legal Settlement						
			2021-	2022		
Corp.	Corporation Name	90% Award		Tuition and Fees		
No.		Period One	Period Two	Period One	Period Two	
2765	South Gibson School Corporation	*	-	100	*	
3190	South Harrison Community Schools	17	*	67	*	
3415	South Henry School Corporation				-	
4325	South Knox School Corporation	*	-	24	-	
5255	South Madison Community School Corporation	31			-	
5845	South Montgomery Community School Corporation	*	-	-	-	
5995	South Newton School Corporation				-	
6705	South Putnam Community Schools	-	-	-	-	
6865	South Ripley Community School Corporation	*	-	23	-	
7445	South Spencer County School Corporation	*	-	52	*	
8020	South Vermillion Community School Corporation	-	-	*	*	
2100	Southeast Dubois County School Corporation	-	-	*	-	
2455	Southeast Fountain School Corporation	_	-	*	-	
0815	Southeastern School Corporation	-	-	*	-	
3115	Southern Hancock County Community School Corporation	22	-	41	*	
8425	Southern Wells Community Schools	-	-	-	-	
2110	Southwest Dubois County School Corporation	-	-	*	-	
6260	Southwest Parke Community School Corporation	-	-	-	-	
7715	Southwest School Corporation	_	-	_	-	
7360	Southwestern Consolidated School District Shelby County	*	-	*	-	
4000	Southwestern-Jefferson County Consolidated Schools	19	_	39	*	
6195	Spencer-Owen Community Schools	13	-	18	*	
6160	Springs Valley Community School Corporation	*	_	-	-	
1560	Sunman-Dearborn Community School Corporation	25	*	88	*	
7775	Switzerland County School Corporation	*	_	*	-	
3460	Taylor Community School Corporation	-	-	20	-	
6350	Tell City-Troy Township School Corporation	*	-	-	-	
7865	Tippecanoe School Corporation	440	14	126	*	
4445	Tippecanoe Valley School Corporation	*	*	*	-	
7945	Tipton Community School Corporation	*	-	*	-	
4915	Tri Township Consolidated School Corporation	-	_	-	-	
7935	Tri-Central Community Schools	-	-	*	-	
8535	Tri-County School Corporation	-	_	-	-	

Appendix F: Award Types by Choice Student School Corporation of Legal Settlement						
			2021-	2022		
Corp.	Corporation Name	90% Award		Tuition and Fees		
No.		Period One	Period Two	Period One	Period Two	
4645	Tri-Creek School Corporation	65	_	*	*	
5495	Triton School Corporation	*	-	*	-	
6310	Turkey Run Community School Corporation				-	
8565	Twin Lakes School Corporation	10	-	*	-	
7950	Union County/College Corner Joint School District				-	
6795	Union School Corporation	-	-	*	-	
6530	Union Township School Corporation			11	-	
7215	Union-North United School Corporation	14	-	11	-	
6560	Valparaiso Community Schools	80	*	50	*	
8030	Vigo County School Corporation	-	-	162	-	
4335	Vincennes Community School Corporation	-	_	119	*	
8060	Wabash City Schools	13	-	-	-	
2285	Wa-Nee Community Schools	38	*	*	-	
8130	Warrick County School Corporation	235	-	129	-	
4415	Warsaw Community Schools	131	*	62	*	
1405	Washington Community Schools	86	-	117	-	
4345	Wawasee Community School Corporation	15	-	*	-	
1885	Wes-Del Community Schools	*	-	14	-	
6630	West Central School Corporation					
0940	West Clark Community Schools	-	-	-	-	
7875	West Lafayette Community School Corporation	16	-	*	-	
6065	West Noble School Corporation	*	-	*	-	
8220	West Washington School Corporation	*	*	*	-	
0615	Western Boone County Community School District	*	*	*	-	
3490	Western School Corporation	12	_	*	-	
8355	Western Wayne Schools	*	-	11	-	
3030	Westfield-Washington Schools	77	*	21	*	
4525	Westview School Corporation	16	-	-	-	
2980	White River Valley School District	-	-	-	-	
4760	Whiting School City	*	*	13	-	
4455	Whitko Community School Corporation	25	*	*	-	
8665	Whitley County Consolidated Schools	47	-	30	-	
1910	Yorktown Community Schools	*	*	29	-	

Appendix F: Award Types by Choice Student School Corporation of Legal Settlement									
Corp. No.	Corporation Name		2021-	2022					
		90% Award		Tuition and Fees					
		Period One	Period Two	Period One	Period Two				
0630	Zionsville Community Schools	43	*	13	-				
- Public s	chool corporations with no Choice students have been marked with a hyphen.								
- For data for public school corporations that show no data in the table above, please refer to previous versions of the Choice Scholarship Program Annual Report.									
* Counts	less than 10 have been asterisked to comply with FERPA.								

	Appendix G: Award Types by Choice School Corporation	n of Legal	Settlem	ent	
			2021-	2022	
Corp.	Corporation Name	90% <i>i</i>	Award	Tuition and Fees	
No.	Corporation Name	Period One	Period Two	Period One	Period Two
A260	Aboite Christian School	-	-	29	-
C905	Adventist Christian Elementary	-	-	*	*
D912	Al-Haqq Foundation Academy	32			-
A515	All Saints Catholic School	-	-	-	-
D918	Alyssum Montessori School	20			-
B806	Ambassador Christian Academy	14	-	123	*
C250	Anderson Christian School	19		14	-
B760	Andrean High School	200	*	-	-
A149	Apogee School for the Gifted	*	*	-	-
B755	Aquinas School at Saint Andrew's	*	-	150	*
B892	Ascension Lutheran Christian School	*	-	42	-
A248	Ascension Lutheran School	-	-	59	-
B764	Avicenna Academy	34	*	-	-
D196	Bais Yaakov High School of Indiana	13	-	-	-
C575	Baptist Academy	162	*	-	-
B015	Bethany Christian School	174	*	10	-
B290	Bethesda Christian School	131	*	52	*
C705	Bishop Chatard High School	231	*	13	-
A120	Bishop Dwenger High School	482	*	65	-
A125	Bishop Luers High School	379	*	25	-
B970	Bishop Noll Institute	349	*	*	-
A172	Blackhawk Christian Elementary School	295	-	66	-
A170	Blackhawk Christian Jr/Sr High School	223	*	19	-
A009	Bloomington Islamic School	-	-	-	-
C360	Brebeuf Jesuit Preparatory School	114	-	_	-
C396	Burge Terrace Christian School	*	-	43	*
B815	Calumet Christian School	23	-	130	*
C580	Calvary Christian School	67	*	104	*
C315	Calvary Lutheran School	*	_	143	-

Appendix G: Award Types by Choice School Corporation of Legal Settlement							
			2021-2022				
Corp.	Corporation Name	90% /	Award	Tuition and Fees			
No.	Corporation Nume	Period One	Period Two	Period One	Period Two		
C690	Capitol City SDA Church School	-	_	27	*		
C715	Cardinal Ritter High School	424	*	67	*		
C700	Cathedral High School	345	*	-	-		
D415	Central Catholic Jr/Sr High School	212	*	31	-		
C625	Central Catholic School	206	-	-	-		
A249	Central Christian School	-	-	75	-		
A370	Central Lutheran School	-	-	187	-		
D545	Christ the King School	48	-	29	-		
C585	Christ the King School	16	_	137	-		
D230	Christ the King School	31	*	142	*		
B045	Christian Academy of Indiana	290	12	72	-		
B493	Christian Academy of Madison	-	-	96	*		
B195	Cicero Adventist School	-	-	-	-		
B985	City Baptist Schools	-	-	-	-		
C933	Clear Creek Christian School			56	-		
A479	ClearView Education	-	-	-	-		
A875	Clinton Christian School	107		19	-		
C495	Colonial Christian School	25	-	100	*		
A450	Columbus Christian School Inc.	110	11	55	*		
D305	Community Baptist Christian School	25	-	85	*		
D862	Community Christian School			73	-		
A205	Concordia Evangelical Lutheran School	*	-	285	*		
A195	Concordia Lutheran High School	392			-		
C281	Cornerstone Baptist Academy	*	-	50	*		
A236	Cornerstone College Preparatory School	27		11	-		
D550	Corpus Christi School	*	-	76	-		
D235	Corpus Christi School			103	*		
B469	Covenant Christian High School	58	*	*	-		
C527	Covenant Christian High School	157	*	-	-		
C910	Covenant Christian School	-	-	117	*		
D189	Covenant Christian School	55	*	45	_		
B085	Covington Christian School	-	-	44	*		
C215	Cross Street Christian School	*	-	39	-		

Appendix G: Award Types by Choice School Corporation of Legal Settlement							
	Corporation Name	2021-2022					
Corp. No.		90% /	90% Award		n and es		
		Period One	Period Two	Period One	Period Two		
B009	Crossing Educational Center	245	91	_	-		
C514	Crosspointe Christian Academy	20	*	117	*		
A275	Crossroad Academy	*	*	*	13		
B771	Crown Point Christian School	234	*	*	-		
A119	Dana Christian School	-	-	*	*		
C223	Delaware Christian Academy	-	-	-	-		
B470	DeMotte Christian School	175	*	29	-		
C112	Door Prairie Adventist School	-	-	-	-		
A990	Elkhart Christian Academy	323	*	_	-		
B160	Eman Schools	260	-	*	-		
D063	Emmanuel Baptist Academy	-	-	52	-		
A215	Emmanuel Saint Michael Lutheran School	*	-	199	*		
C680	Emmaus Lutheran School	22		36	-		
A220	Emmaus Lutheran School	-	-	109	-		
D485	Evansville Christian School	76		11	-		
D489	Evansville Christian School - Newburgh	382	*	74	*		
D525	Evansville Day School	60			-		
D526	Evansville Day School PK-08	-	-	-	-		
D625	Evansville Lutheran School	50		59	-		
B748	Faith Academy	-	-	-	-		
B037	Faith Christian School				-		
D452	Faith Christian School	344	*	22	*		
B161	Fishers Christian Academy			86	*		
B565	Flaget Elementary School	-	-	91	-		
A304	GEO Focus Academy	45	28		-		
A724	Good Shepherd Christian Academy	-	-	12	-		
D555	Good Shepherd School	*	-	90	*		
D329	Grace Christian Academy	97	-	*	-		
D310	Granger Christian School	96	*	*	-		
C966	Greenwood Christian Academy	245	12	*	-		
C954	Greenwood Christian Academy High School	79	*	-	-		
B249	Guerin Catholic High School	81	*	*	-		
B790	Hammond Baptist Elementary & High School	_	_	_	-		

Appendix G: Award Types by Choice School Corporation of Legal Settlement							
	Corporation Name		2021-2022				
Corp. No.		90% /	Award	Tuition and Fees			
		Period One	Period Two	Period One	Period Two		
A306	Harriet Tubman School of Excellence	*	-	-	-		
C475	Hasten Hebrew Academy of Indianapolis	37	-	-	-		
C275	Heritage Christian School	496		17	-		
A746	Heritage Hall Christian School	-	-	143	*		
C020	Highland Christian School	159		55	-		
C590	Holy Angels Catholic School	94	-	*	-		
C595	Holy Cross Central School	153			-		
C267	Holy Cross Lutheran School	84	*	19	-		
A225	Holy Cross Lutheran School	18		229	-		
D725	Holy Cross School	-	-	-	-		
B115	Holy Cross School	-	-	56	*		
D240	Holy Cross School	*	-	236	-		
C211	Holy Cross School	*	-	131	-		
A865	Holy Family School	-	-	-	-		
B050	Holy Family School	27	*	30	-		
D245	Holy Family School	*	-	235	*		
C545	Holy Name School	19	-	141	*		
D560	Holy Redeemer School	24	*	99	*		
D565	Holy Rosary School	61		80	-		
D570	Holy Spirit School	110	11	41	-		
C390	Holy Spirit School	52	*	230	-		
A871	Holy Trinity Catholic School	*	-	138	*		
A309	Horizon Christian Academy	-	-	-	-		
A302	Horizon Christian Academy II	-	-	-	-		
A307	Horizon Christian Academy III				-		
C282	Horizon Christian School	210	*	-	-		
C563	Horizon Christian School-Shepherd Campus	100	-	-	-		
B725	Howe School	-	-	-	-		
B418	Huntington Catholic School	21	*	68	-		
A122	Illiana Christian High School	102	-	-	-		
C600	Immaculate Heart of Mary School			37	-		
B445	Immanuel Lutheran School	30	-	134	-		
D090	Immanuel Lutheran School	76	-	*	-		

Appendix G: Award Types by Choice School Corporation of Legal Settlement						
		2021-2022				
Corp. No.	Corporation Name	90% /	Award	Tuition and Fees		
		Period One	Period Two	Period One	Period Two	
B190	Indiana Academy	79	-	-	_	
C175	Indiana Christian Academy	*	-	189	*	
B821	Indiana Horizon Academy	48	-	*	-	
C455	Indianapolis Junior Academy	-	-	49	-	
C679	Indianapolis Southside Christian School	_	-	41	-	
D914	International Leadership School	247	*	-	-	
C677	International School of Indiana (9-12)	14	-	-	-	
C513	Islamic Academy of Indianapolis	39	*	-	-	
A308	Islamic Academy of Kendallville	41			-	
B302	Islamic School of Plainfield	28	-	-	-	
D913	Israel School of Excellence	67	10	-	-	
B483	Jay County Christian Academy	133	12	-	-	
D722	John Paul II Catholic High School				-	
B295	Kingsway Christian School	212	10	*	-	
D440	Lafayette Christian School	132		74	-	
B595	Lakeland Christian Academy	181	*	*	-	
B145	Lakeview Christian School	20		101	-	
A740	Lakewood Park Christian School	305	10	18	-	
B248	Legacy Christian School	144			-	
B299	Legacy Learning Center	156	*	-	-	
C226	Liberty Christian Elementary			140	*	
C225	Liberty Christian School	123	*	42	*	
C224	Liberty Christian School (7-8)				-	
B129	Life Christian STEAM Academy	17	-	-	-	
C927	Lighthouse Christian Academy	130		33	-	
B465	Lutheran Central School	-	-	13	-	
C270	Lutheran High School	140			-	
A235	Lutheran South Unity School	141	*	-	-	
D165	Marian High School	421	25	23	-	
C125	Marquette Catholic High School	117	*	-	-	
D530	Mater Dei High School	226		12	-	
D315	Michiana Christian School	-	-	44	-	
B747	Midwest Elite Preparatory Academy	-	-	-	-	

Appendix G: Award Types by Choice School Corporation of Legal Settlement							
	Corporation Name		2021-2022				
Corp. No.		90% /	90% Award		Tuition and Fees		
	Corporation Name	Period One	Period Two	Period One	Period Two		
D177	Mishawaka Catholic School	36	_	107	-		
B915	Mizpah Seventh-Day Adventist School	-	-	-	-		
C965	Mooresville Christian Academy	239	11	-	-		
B951	Morning Star Academy	-	-	40	-		
B904	Mosaic Middle School	-	_	-	-		
A130	Most Precious Blood School	14	-	130	-		
C628	MTI School of Knowledge	269	*	-	-		
D065	Nativity of Our Savior School	-	-	104	-		
C265	Nativity School	23		117	*		
D249	New Vision Christian Academy	*	-	18	*		
D158	North Liberty Christian School	_	-	43	-		
A405	North Star Montessori School	-	-	-	-		
C105	Notre Dame Elementary School	16	_	56	-		
D135	Oldenburg Academy	82	*	-	-		
B246	Our Lady of Grace School	74	_	59	*		
C025	Our Lady of Grace School	37	-	54	-		
D250	Our Lady of Hungary School	*	_	143	-		
C605	Our Lady of Lourdes School	17	*	88	-		
B060	Our Lady of Perpetual School	15	-	97	*		
A575	Our Lady of Providence High School	126	*	-	-		
B535	Our Lady of the Greenwood School	47	-	157	*		
A106	Our Lady School	*	-	86	-		
C512	Our Shepherd Lutheran School	57	*	37	-		
B167	Paddock View Residential Center	-	-	-	-		
C899	Pinnacle School	-	-	-	-		
B510	Pope John XXIII School	-	-	154	-		
D080	Portage Christian School	*	-	191	*		
A870	Precious Blood School	-	-	-	-		
C623	Providence Cristo Rey High School	190		-	-		
C110	Queen of All Saints School	28	*	92	-		
A135	Queen of Angels School	85	*	47	*		
D198	Queen of Peace School	57	*	35	-		
B367	Redeemer Lutheran School	24	· 	61	*		

Appendix G: Award Types by Choice School Corporation of Legal Settlement							
	Corporation Name		2021-2022				
Corp. No.		90% /	90% Award		Tuition and Fees		
	corporation nume	Period One	Period Two	Period One	Period Two		
D535	Reitz Memorial High School	209	*	18	-		
D317	Resurrection Lutheran Academy	*	-	54	-		
D610	Resurrection School	-	-	139	*		
D860	Richmond Academy	-	-	-	-		
A042	River Montessori High School	19	-	-	-		
A121	Riverview Adventist Christian Academy	-	-	20	-		
B560	Rivet Middle & High School			78	*		
C320	Roncalli High School	499	*	15	-		
A470	Sacred Heart School			49	*		
B605	Sacred Heart School	*	*	75	-		
A570	Sacred Heart School	33		68	*		
D255	Saint Adalbert School	54	*	130	-		
A270	Saint Aloysius Catholic School	15		21	-		
C205	Saint Ambrose School	-	-	-	-		
B440	Saint Ambrose School	24		76	-		
C615	Saint Anthony Catholic School	218	-	*	-		
D260	Saint Anthony De Padua School	69		74	*		
A560	Saint Anthony School	55	*	80	*		
B475	Saint Augustine School			43	-		
C295	Saint Barnabas School	18	-	223	-		
A425	Saint Bartholomew School	42		141	*		
D590	Saint Benedict Cathedral School	21	-	81	-		
D805	Saint Bernard Elementary School	34			-		
D370	Saint Bernard School	-	-	72	*		
D420	Saint Boniface School	44	-	41	-		
C040	Saint Bridget School	-	-	-	-		
B950	Saint Casimir School	-	-	313	*		
C900	Saint Charles Borromeo School	20	*	50	*		
A145	Saint Charles Borromeo School	363	*	141	-		
C795	Saint Christopher School	22	-	110	-		
B800	Saint Edward School				-		
D840	Saint Elizabeth Ann Seton School	-	-	127	*		
B035	Saint Gabriel Parochial School	11	-	73	-		

Appendix G: Award Types by Choice School Corporation of Legal Settlement							
	Corporation Name		2021-2022				
Corp.		90% /	90% Award		Tuition and Fees		
No.	corporation nume	Period One	Period Two	Period One	Period Two		
D435	Saint James Lutheran School	28	*	64	*		
B120	Saint James School	-	-	81	*		
C645	Saint Joan of Arc School	43	*	126	*		
B960	Saint John Bosco School	*	-	154	-		
A695	Saint John Evangelical Lutheran School	-	-	43	-		
C400	Saint John Evangelical Lutheran School	47	*	41	*		
B780	Saint John Evangelist School	*	-	40	-		
B020	Saint John Evangelist School	-	-	106	-		
B450	Saint John Lutheran School	-	-	10	-		
B275	Saint John Lutheran School	-	-	36	-		
C150	Saint John Lutheran School	-	-	70	*		
C985	Saint John Lutheran School	-	-	59	*		
A355	Saint John the Baptist Catholic School	10	-	137	-		
D465	Saint John the Baptist School	-	-	-	-		
D265	Saint John the Baptist School	_	_	90	*		
B965	Saint John the Baptist School	-	-	89	-		
D815	Saint John the Baptist School	29	_	102	-		
A150	Saint John the Baptist School	10	-	170	*		
A365	Saint John-Emmanuel Lutheran School	-	-	51	-		
A340	Saint Joseph Catholic School	48	-	19	-		
A350	Saint Joseph Hessen Cassel Catholic School	-	_	98	-		
C145	Saint Joseph School	-	-	-	-		
A735	Saint Joseph School	12	-	42	-		
D335	Saint Joseph School	-	-	54	*		
D605	Saint Joseph School	-	-	59	-		
B280	Saint Joseph School	*	-	72	*		
B105	Saint Joseph School	-	_	43	*		
D270	Saint Joseph School	25	*	127	-		
A035	Saint Joseph School	24	-	145	-		
D225	Saint Joseph's High School	380	*	10	-		
A155	Saint Joseph-Saint Elizabeth Campus I	154	*	-			
A104	Saint Joseph-Saint Elizabeth Campus II	*	-	256	*		
D275	Saint Jude Catholic School	69	*	65	*		

Appendix G: Award Types by Choice School Corporation of Legal Settlement						
		2021-2022				
Corp.	Corporation Name	90% /	90% Award		Tuition and Fees	
No.	Corporation Name	Period One	Period Two	Period One	Period Two	
C300	Saint Jude Elementary School	12	*	207	*	
A160	Saint Jude Elementary School	*	-	264	-	
D425	Saint Lawrence Elementary School	45	*	61	-	
A790	Saint Lawrence School	-	-	-	-	
A700	Saint Lawrence School	*	-	35	*	
C280	Saint Lawrence School	80	-	115	*	
A360	Saint Louis Besancon Catholic School	*	-	73	-	
B227	Saint Louis de Montfort Catholic School	26	-	38	-	
D130	Saint Louis School	*	-	128	*	
C435	Saint Luke School	34	*	85	*	
B285	Saint Malachy School	41	*	107	-	
C305	Saint Mark School	*	-	371	*	
D430	Saint Mary Cathedral School	36	*	57	-	
B835	Saint Mary Catholic Community School	12	-	136	*	
D140	Saint Mary Elementary School			62	-	
C980	Saint Mary Elementary School	*	-	53	-	
B067	Saint Mary of-the-Knobs Catholic School			53	-	
C210	Saint Mary School	-	-	-	-	
A730	Saint Mary School				-	
A690	Saint Mary School	*	-	48	-	
C190	Saint Mary School			63	-	
B515	Saint Mary School	-	-	81	*	
A795	Saint Mary School			123	*	
B930	Saint Mary School	-	-	116	*	
B065	Saint Mary's Catholic School				-	
D285	Saint Matthew Cathedral School	29	*	226	*	
D095	Saint Matthew School			38	*	
C440	Saint Matthew School	57	*	73	-	
B775	Saint Michael School	23	_	32	_	
B095	Saint Michael School	-	-	57	-	
B265	Saint Michael School			58	-	
C855	Saint Michael School	-	-	108	-	
C650	Saint Michael the Archangel School	37	*	250	*	

Appendix G: Award Types by Choice School Corporation of Legal Settlement							
			2021-2022				
Corp.	Corporation Name	90% /	90% Award		Tuition and Fees		
No.	Corporation Name	Period One	Period Two	Period One	Period Two		
C445	Saint Monica School	41	*	202	*		
A680	Saint Nicholas School	-	-	90	-		
D050	Saint Patrick School	*	-	19	-		
D720	Saint Patrick School	-	-	162	*		
A685	Saint Paul Catholic School	-	-	-	-		
D085	Saint Paul Catholic School	*	-	22	-		
C130	Saint Paul Lutheran School	-	-	73	*		
A245	Saint Paul Lutheran School	12	-	127	-		
B155	Saint Paul Parish School	19		56	*		
A550	Saint Paul School	12	-	118	*		
C065	Saint Paul's Lutheran School	41	*	32	-		
A040	Saint Peter Immanuel Lutheran School	-	-	28	-		
D375	Saint Peter Lutheran School	105			-		
A435	Saint Peter Lutheran School	182	*	52	-		
A250	Saint Peter's Lutheran School	43		101	*		
C655	Saint Philip Neri School	223	*	*	-		
D100	Saint Philip School			73	-		
D164	Saint Pius X Catholic School	34	-	108	*		
C450	Saint Pius X School			79	-		
C310	Saint Roch School	23	-	134	-		
B518	Saint Rose of Lima School	28		63	*		
C665	Saint Simon the Apostle School	*	-	78	-		
C120	Saint Stanislaus Kostka School			68	*		
B865	Saint Stanislaus School	*	-	149	-		
B300	Saint Susanna School	45		66	*		
D615	Saint Theresa School	-	-	-	-		
C670	Saint Therese Little Flower School	52		194	*		
A175	Saint Therese School	68	-	47	-		
C675	Saint Thomas Aquinas School	*	-	27	-		
A311	Saint Thomas More Academy	*	-	21	-		
C060	Saint Thomas More School	13	*	99	-		
A975	Saint Thomas the Apostle School	74	*	-	-		
C160	Saint Vincent DePaul School	35	*	66	-		

Appendix G: Award Types by Choice School Corporation of Legal Settlement							
	Corporation Name		2021-2022				
Corp.		90% /	90% Award		Tuition and Fees		
No.	corporation marrie	Period One	Period Two	Period One	Period Two		
A980	Saint Vincent DePaul School	-	_	159	*		
A180	Saint Vincent DePaul School	10	-	393	*		
D105	Saint Wendel School	-	_	82	-		
B540	Saints Francis and Clare Catholic School	-	-	86	*		
B395	Saints Joan of Arc & Patrick School			118	*		
B125	Saints Peter & Paul School	_	-	*	-		
C710	Scecina Memorial School	362			-		
C791	School for Community Learning	57	-	-	-		
D842	Seton Catholic High School	61		42	*		
B455	Seymour Christian Academy	-	-	111	-		
B505	Shawe Memorial High School	87		41	*		
D195	South Bend Hebrew Day School	141	-	-	-		
D300	South Bend Junior Academy School			33	-		
C349	Southport Presbyterian Christian School	_	-	48	-		
B928	Spirit of God Accelerated School				-		
A200	Suburban Bethlehem Lutheran School	-	-	131	*		
C325	Suburban Christian School			435	-		
C940	Tabernacle Christian Schools	39	*	300	*		
D748	Terre Haute SDA School				-		
C589	The Independence Academy	18	*	-	-		
B136	The King's Academy			129	*		
C773	The Oaks Academy	238	-	-	-		
B297	The Oaks Academy - Brookside	198			*		
C774	The Oaks Academy - Middle School	181	*	-	-		
C918	The Prep School				-		
D458	Tippecanoe Christian School	-	-	-	-		
B293	Todd Academy				-		
C699	TP Schools	55	*	109	*		
C375	Traders Point Christian Academy	155	20	13	-		
C561	Trinity Christian School	48	*	80	*		
B901	Trinity Educational Daycare & Academy	-	-	-	-		
B452	Trinity Lutheran High School	73	-	*	-		
C050	Trinity Lutheran School	-	_	32	-		

Appendix G: Award Types by Choice School Corporation of Legal Settlement							
Corp. No.	Corporation Name	2021-2022					
		90% Award		Tuition and Fees			
		Period One	Period Two	Period One	Period Two		
A985	Trinity Lutheran School	45	*	43	*		
C395	Trinity Lutheran School	*	-	76	*		
B850	Trinity Lutheran School	87			-		
D217	Trinity School at Greenlawn	93	*	*	-		
D907	TROY Center	29			-		
B205	Union Bible Academy	-	-	*	-		
B241	University High School of Indiana				-		
D073	Victory Christian Academy	41	*	138	*		
B600	Warsaw Christian School				-		
A665	Washington Catholic Elementary School	41	-	42	-		
A660	Washington Catholic Middle/High School	51		78	-		
D580	Westside Catholic School	*	-	103	*		
A430	White Creek Lutheran School	47	*	*	-		
A375	Woodburn Lutheran School	-	-	82	-		
D281	Yeshiva of South Bend	*	_	_	-		
B260	Zion Lutheran School	*	-	67	*		

- Public school corporations with no Choice students have been marked with a hyphen.

- For data for public school corporations that show no data in the table above, please refer to previous versions of the Choice Scholarship Program Annual Report.

* Counts less than 10 have been asterisked to comply with FERPA.