Indiana Probation Report

HONORED TO SERVE

Summary & Statistics



2020 INDIANA PROBATION REPORT

Summary & Statistics



The Supreme Court of Indiana

The Honorable Loretta H. Rush, Chief Justice The Honorable Steven H. David The Honorable Mark S. Massa The Honorable Geoffrey G. Slaughter The Honorable Christopher M. Goff

Justin P. Forkner, Chief Administrative Officer Office of Judicial Administration 251 North Illinois St., Ste. 1600 Indianapolis, IN 46204 317-232-2542

courts.in.gov

ON THE COVER

History of the Parke County Courthouse

Parke County was formed in 1821 from a portion of Vigo County. The county was named for Benjamin Parke, a distinguished attorney, jurist, and lawmaker during the Indiana territorial and early statehood periods. Parke served as Attorney General of the Indiana Territory from 1804-1808. In 1805, he was elected as the first territorial representative from Indiana to the United States House of Representatives. From 1808-1816 he served as a judge of the Supreme Court of the Indiana Territory. Later, he served as a judge for the United States District Court for Indiana from 1817-1835. The county seat of Parke County was first located in Roseville; it then moved to Armiesburg. In 1822, the county seat was moved permanently to Rockville.

The first courthouse, a two-story log house that also served as a church, was completed in 1826. The structure was located at the southern end of the courthouse square. Construction on the second courthouse, built of brick, began in 1829 and was completed in 1832. The original log building burned down in 1858, and many records were lost in the fire. The brick building remained the courthouse until 1879 when construction began on the current stone courthouse building.

The current courthouse was completed in 1882 at a cost of \$79,000. A clock and bell were added a few years later at an additional cost of \$1,500. The four faces of the clock are each six feet in diameter. It was designed by the Fort Wayne firm of Thomas Tolan and Son, which also designed seven other courthouses in Indiana and several courthouses in Ohio, Illinois, and Iowa. The architectural style of the structure is known as the Second Empire style, the most popular style for public buildings, churches, and cathedrals built in the second half of the nineteenth century and the first decade of the twentieth century in Europe, the United States, and Canada. The eclectic Second Empire style was created in France during the period of Napoleon III from 1852 to 1871 and combined many design elements from earlier periods such as the French Gothic, French Renaissance, and the French Baroque periods. A central feature of this style of architecture is a mansard roof, which is characterized by two slopes on all four sides of the structure with the lower slope often containing dormer windows. The steep slope with windows creates an extra floor of habitable space.

The boulders located at the Ohio Street entrance to the courthouse are reportedly the boulders for which the town of Rockville is named. The courthouse is located in the Rockville Historic District and was added to the National Register of Historic Places in 1993.

Front Cover: External Photo of Park County Courthouse Back Cover: Internal Photo of Park County Courthouse Photo Credit: Josh Hicks, Office of Communication Education & Outreach

TABLE OF CONTENTS

| Introduction | 1 |
|---|--------------------------------|
| The Organization and Structure of Probation Services in Indiana | |
| Home Detention | |
| Funding of Probation Services | |
| Summary of 2020 Caseload Data | |
| | |
| Summary of 2020 Fiscal Data | |
| Probation Report Definitions | |
| Probation Abbreviations | |
| Adult probation | |
| Adult Probation Supervision | |
| Supervisions Pending January 1 | |
| Adult Supervisions Received | |
| Adult Supervisions Disposed | |
| Adult Supervisions, Pending December 31 | |
| Adult Supervision Method of Disposition | |
| Felony Probation Dispositions – Method of Disposition | |
| Misdemeanor Probation Dispositions – Method of Disposition | |
| Felony Probation Dispositions | |
| Misdemeanor Probation Dispositions | |
| Felony Probation Dispositions | |
| Misdemeanor Probation Dispositions | |
| Adult Supervision Levels | |
| Felony Probation Supervision Levels | 13 |
| Misdemeanor Probation Supervision Levels | 13 |
| Adult Supervisions as the Result of Substance Abuse Convictions | |
| Felony Supervisions as the Result of Substance Abuse Convictions | |
| Misdemeanor Supervisions as the result of Substance Abuse Convictions | |
| Presentence Investigations | |
| Juvenile Probation | |
| Juvenile Probation Referrals | |
| 2020 Juvenile Probation Referrals | |
| Non-Status and Status Referrals Received | |
| Disposition of 2020 Juvenile Referrals | |
| Summary of Juvenile Referral Dispositions | |
| Juvenile Probation Supervisions | |
| 2020 Juvenile Probation Supervisions | |
| Total Supervisions Received & Disposed | |
| Juvenile Probation Supervisions Received | |
| Interstate/Intrastate Supervisions Received | |
| Juvenile Probation Supervisions: Method of Disposition | |
| 2020 Method of Disposition | |
| Completed Probation | |
| Committed to DOC | |
| | ······························ |

| Interstate/Intrastate Transfer | 21 |
|---|----|
| Juvenile Supervision Levels | |
| 2020 Supervision Levels | |
| Juvenile Supervisions as the Result of Substance Abuse Offenses | |
| Juvenile Supervisions as the Result of Sex Offenses | |
| Completed Predisposition (PDR) & Progress Reports for Juvenile Supervisions | |
| Juvenile Law Services Report | |
| 2020 Juvenile Law Services Demographic Report | 25 |
| Juvenile Delinquency (JD) | 25 |
| Juvenile Status (JS) | |
| Juvenile Miscellaneous (JM) | |
| 2020 Juvenile Law Services Financial Report | |
| Probation Personnel & Expenses | |
| 2020 Probation Personnel | |
| 10-Year Comparison of Probation Personnel | 29 |
| 2020 Probation Personnel Expenses | 29 |
| Total All Probation Personnel Expenses | |
| Average Chief Probation Officer Salary | |
| Average Probation Officer Salary | |
| Probation Restitution | 31 |
| Probation Restitution by Year | 31 |
| Additional Judicial Branch Reports | |
| Indiana Supreme Court Annual Reports | |
| Indiana Court of Appeals Reports | |
| Indiana Tax Court Reports | |

INTRODUCTION

Administrative Rule 1(C) of the Indiana Rules of Court requires all probation departments to report to the Indiana Office of Court Services (IOCS) the information required by Indiana Code § 11-13-1-4. IOCS compiles information from these individual reports and publishes the annual Indiana Probation Report. For 2020, the report incorporates the state summary and the individual court and county statistics in one volume. The report represents workload data and an overview of funds expended on probation services in Indiana. Also included within the Probation Report is the Juvenile Law Services Report, which provides demographic and financial information related to juvenile law services provided to delinquent children as required by Ind. Code § 31-31-10-2.

The report provides, in graphic format, a statewide view of the workload of Indiana's probation departments, information about probation personnel expenses, and restitution collected over a ten-year period. In 2012, the juvenile demographic statistics reported per the guidelines established by the Federal Office of Management and Budget were expanded to include age, race, and totals by ethnicity. As a result, the section on demographics will not have a 10-year comparison as in past years. The Probation Report also provides detailed information for 2020 by individual department and county.

The 2020 year brought the unforeseen challenge of adapting to the pandemic. With emergency orders, operational adjustments, remote work, and seemingly constant change, the Indiana judiciary remained steadfast in its approach to serving the people of the state.

The information compiled in this report would not be possible without the cooperation and contribution of Indiana's probation departments.

The Organization and Structure of Probation Services in Indiana

Probation services in Indiana fall within the jurisdiction of the judiciary; the probationer remains under court jurisdiction until the term of probation is complete. Probation officers are local court employees and are subject to the appointment and supervisory power of the courts they serve. By contrast, parole services are provided by the Indiana Department of Correction, an executive branch agency.

The Judicial Conference of Indiana (Conference), chaired by the Chief Justice, sets probation administration standards and minimum qualifications for Indiana probation officers. By statute, the Conference is also authorized to set minimum compensation schedules for probation officers.

In addition, the Conference sets certain policies, such as probation departments' use of actuarial risk and needs assessments for court-involved adults and juveniles. Probation officers administer the Indiana Youth Assessment System (IYAS) for juveniles and the Indiana Risk Assessment System (IRAS) for adults. These assessments are used to assist courts when making detention and

pretrial release decisions, dispositional and sentencing decisions, and to assist probation officers in developing individualized case plans for probationers.

IOCS, staff agency to the Conference, provides probation officer training, administers the probation officer examination, and certifies probation officers.

The Conference also administers, through IOCS, the Interstate Compact for the transfer of supervision of adult and juvenile probationers in and out of Indiana and serves as the intermediary for the return of juvenile runaways, absconders, and escapees. In 2020, 1,172 probationers transferred into Indiana and 1,401 probationers transferred out of Indiana under the Interstate Compact.

Home Detention

Since 1988, Ind. Code § 35-38-2.5 has authorized Indiana trial courts to order home detention as a condition of probation for criminal offenders. A trial court may order the supervision of an offender's home detention be conducted by the probation department or a community corrections program. Home detention supervisions are counted as "Other" supervisions for purposes of this report and are included in the aggregate supervisions reflected in this volume.

Statute requires that offenders ordered to home detention pay a home detention fee. Probation departments supervise adult and juvenile probationers through home detention, either with or without electronic monitoring. The detailed 2020 Home Detention report can be found at <u>courts.in.gov</u>. The report includes fees collected by the probation and community correction departments from October 1, 2019, through September 30, 2020.

Funding of Probation Services

As with other trial court operations, local county revenues, derived primarily through property taxes, fund probation services. Depending on the size of the county and budget, many courts include the court's probation functions within the court's operations budget. In the more populous counties where the probation offices are larger, the probation office prepares a separate budget for the local funding authority. Counties that have established and maintain juvenile detention facilities reflect this substantial expenditure as a probation expense.

Probation user fees, adult and juvenile, provide another significant funding source for probation services. The user fees are paid by probationers as a condition of probation and may be used by the courts to provide probation services. Because many counties do not have a separate probation budget, non-personnel expenditures are absorbed within the court's expenditures, making it impossible to derive a complete picture of all probation-related expenditures. This report does include probation personnel positions, a range of compensation, and other probation expenditures reported by probation departments.

Probation officers and staff constitute the largest segment of trial court personnel in Indiana. During 2020, approximately 1,376 certified probation officers and approximately 478 other employees provided probation services throughout Indiana.

Summary of 2020 Caseload Data

Beginning in 1996, Indiana's probation departments began mandatory use of a probation supervision classification and workload measures system. The statistical information reflects the supervision levels of probationers as of December 31, 2020.

The probation caseload information in this report was reported to the IOCS on a quarterly basis. It reflects the number of adult and juvenile supervisions pending at the beginning and end of the calendar year, the number of supervisions and referrals received, and the number of supervisions and referrals closed during the reporting year. The number of supervisions reflects the actual number of people (not cases) on probation at the end of the period/ year. The report also reflects information about how the supervision was terminated. A probation department includes in the referral category any allegation of juvenile misconduct, whether it stems from the police, parents, school, commercial businesses, or other adults.

In 2020, there was an overall decrease of 20.9% in the number of new probation supervisions. Felony supervisions decreased by 25.5%, misdemeanor supervisions decreased by 14.1%, and juvenile supervisions were down 28.6%.

Along with the decrease in the number of new supervisions received in 2020, the total number of supervisions pending at the end of the year decreased from 2019. At the end of 2020, Indiana probation departments were supervising 109,029 adults and juveniles, a decrease of 11.5% from the previous year.

Summary of 2020 Fiscal Data

The 2020 data indicates circuit and superior courts spent \$87,006,851 on the salaries of probation officers and probation office staff. The salary expenditure by the city and town court probation departments was an additional \$1,424,302. This represents approximately 26.1% of all court operational expenditures. This amount, however, was partially offset by the collection of probation user fees. In 2020, \$10,471,808 was collected statewide in adult probation user fees and \$316,936 in juvenile user fees, for a total of \$10,788,744.

Many probationers are ordered to pay restitution as a condition of probation. These funds are collected and distributed to the appropriate recipient by the clerk's office or the probation department. In 2020, probationers paid a total of \$5,510,672 in restitution.

Probation Report Definitions

The following definitions will be used throughout the 2020 Indiana Probation Report:

Absconded: Persons who have left the jurisdiction of the court without proper authorization.

CHINS (Child in Need of Services): Cases in which a child is alleged to be "in need of services" because the child's physical or mental condition is seriously impaired or endangered due to the inability, refusal, or neglect of the child's parent, guardian, or custodian to supply the child with necessary food, clothing, shelter, medical care, education, supervision (Ind. Cod § 31-34-1-1,) or any of the other circumstances in which a child is alleged to be a CHINS as outlined in Ind. Code § 31-34-1-2 through Ind. Code § 31-34-1-16.

Delinquent or Non-Status Delinquent: A child who has allegedly committed an offense prior to attaining 18 years of age that would be considered an offense if committed by an adult (Ind. Code § 31-37-1-1).

Interstate Received: Persons accepted for supervision from other states through the Interstate Compact (Ind. Code § 11-13-4.5).

Intrastate Received: Persons accepted for supervision from other counties in Indiana.

Post-Sentence Supervisions: Persons ordered under supervision after conviction and sentencing. Generally, post-sentence supervisions represent convictions where the entire sentence is suspended to probation only. Pursuant to Ind. Code § 35-38-2.6-3, this category includes placement in a community correction program as an alternative to commitment to the department of correction, subject to residential bed or home detention unavailability.

Predispositional Report (PDR): Upon a finding by a court that a child is a delinquent child, Ind. Code § 31-37-17-1 requires a probation officer or caseworker to complete a predispositional report. Predispositional reports contain (1) a statement of the needs of the child for care, treatment, rehabilitation, or placement; and (2) a recommendation for the care, treatment, rehabilitation, or placement of the child.

Pre-Sentence Investigation (PSI): Except as provided in Ind. Code § 35-38-1-8(c), a defendant convicted of a felony may not be sentenced before a written presentence investigation report is prepared by a probation officer. The PSI reports contain information regarding the commission of the offense, the defendant's criminal, social, employment, family, economic, education, and personal histories. The PSI report also includes information regarding the victim of the offense.

Referral: An allegation of juvenile misconduct, whether it stems from the police, parents, school, commercial businesses, or other adults. Examples of referrals include police reports of juvenile misconduct, complaints of incorrigibility by a parent, reports from a school as to truancy, or allegations by a neighbor regarding misconduct by the juvenile.

Split-Sentence Supervisions: Persons ordered under supervision after serving a commitment to the Indiana Department of Correction or commitment to a local facility. These cases are not

counted for the purposes of probation supervision until the convicted person is released from the institution and is being supervised by the probation department. The category includes any sentence that is a combination of confinement and probation and almost always involves felony convictions rather than misdemeanors, although some misdemeanor convictions will result in split sentences. The key to this category is that the sentence involves a period of commitment in a secure facility, such as the Department of Correction, county jail, Community Correction facilities, and rehabilitation units, followed by a term of probation.

Status Delinquent: A juvenile who is charged with committing an act that would not be considered a crime if committed by an adult, such as truancy, incorrigibility, violations of curfew, and violations of Ind. Code § 7.1-5-7 (minors and alcoholic beverages) (see Ind. Code § 31-37-2-2 through Ind. Code § 31-37-2-7).

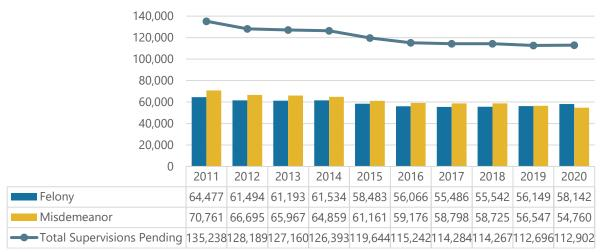
Supervision in Lieu of Prosecution: Persons ordered under supervision as an alternative to prosecution. If a court determines that supervision is a better alternative to prosecution for a crime (generally misdemeanors), which may include court-ordered treatment, the probation department will report the supervision in this category. There must be a court order before any supervision is reported in this category. Ind. Code § 12-23-5-1 permits this type of supervision when the court "takes judicial notice of the fact that proper early intervention, medical, advisory or rehabilitative treatment of the defendant is likely to decrease the defendant's tendency to engage in antisocial behavior."

Probation Abbreviations

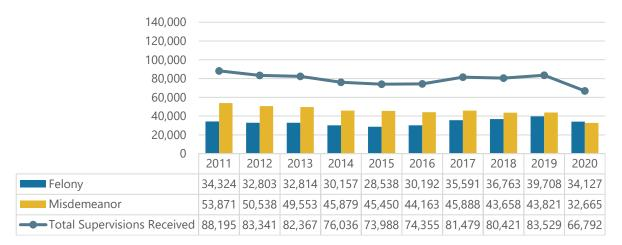
| Probation | Abbreviation | Term | | | | | | | |
|------------------------------|----------------------------------|---|--|--|--|--|--|--|--|
| Adult Felony and Misdemeanor | Absconded | Absconded and/or Warrant Active | | | | | | | |
| - | In Lieu of Prosecution | Supervision in Lieu of Prosecution | | | | | | | |
| | Interstate | Interstate Accepted (from another state) | | | | | | | |
| | Intrastate | Intrastate Accepted (from another county in Indiana) | | | | | | | |
| | Other | Other | | | | | | | |
| | Post | Post-Sentence Supervision | | | | | | | |
| | Pre | Pre-Trial Supervision | | | | | | | |
| | Probation Completed | Discharged | | | | | | | |
| | Revoke New Offense | Revoked Because of New Offense | | | | | | | |
| | Revoke New Violation | Revoked Because of New Violation | | | | | | | |
| | Split | Split-Sentence Supervision | | | | | | | |
| | Withheld | Judgment Withheld | | | | | | | |
| | | · · · · · | | | | | | | |
| Juvenile Referral | Another Agency | Preliminary Inquiry with Recommendation to Refer to Another Agency or County | | | | | | | |
| | Dismiss | Preliminary Inquiry with Recommendation to Dismiss | | | | | | | |
| | File Petition | Preliminary Inquiry with Recommendation to File Petition | | | | | | | |
| | Informal Adjustment | Preliminary Inquiry with Recommendation for Informal Adjustment | | | | | | | |
| | Non-Status Delinq | Non-Status Delinquent | | | | | | | |
| | Other (Incoming) | Other Referrals, primarily Child in Need of Services | | | | | | | |
| | Other (Method of Disposition) | Other Disposition of Referral | | | | | | | |
| | Status Delinq | Status Delinquent | | | | | | | |
| | Waiver | Preliminary Inquiry with Recommendation for Waiver | | | | | | | |
| | | | | | | | | | |
| Juvenile Supervisions | Absconded | Absconded | | | | | | | |
| | Probation Completed | | | | | | | | |
| | DOC New Offense | Modified & Committed to Correctional Facility (DOC) (New Offense) | | | | | | | |
| | DOC Technical Violation | Modified & Committed to Correctional Facility (DOC) (Technical Violation) | | | | | | | |
| | In-State New Off | Modified and Placed in an In-State Residential Facility (New Offense) | | | | | | | |
| | In-State Tech Viol | Modified and Placed in an In-State Residential Facility (Technical Violation) | | | | | | | |
| | Interstate | Interstate (from or to another state) | | | | | | | |
| | Intrastate | Intrastate (from or to another county in Indiana) | | | | | | | |
| | New Offense | Removed from Supervision Because of New Offense | | | | | | | |
| | Non-St Delinq | Post Adjudication or Informal Adjustment Non-Status Delinquent | | | | | | | |
| | Other (Incoming) | Other Supervisions Received | | | | | | | |
| | Other Closed | Other Closed Supervisions | | | | | | | |
| | Out-State New Off | Modified and Placed in an Out-of-State Facility (New Offense) | | | | | | | |
| | Out-State Tech Viol | Modified and Placed in an Out-of-State Facility (Technical Violation) | | | | | | | |
| | Stand Sup | Standard Supervision | | | | | | | |
| | Status Deling | Post Adjudication or Informal Adjustment Status Delinquent | | | | | | | |
| | Trans Progrm | Placed in Community Transition Program (Actively Providing Services) | | | | | | | |

Adult Probation Supervision

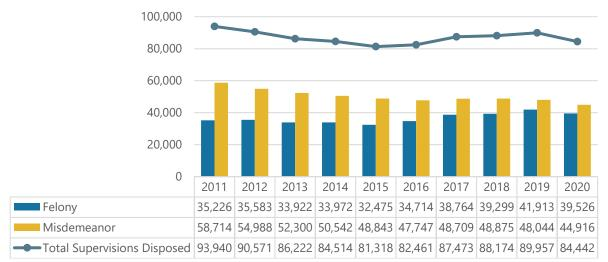
Supervisions Pending January 1



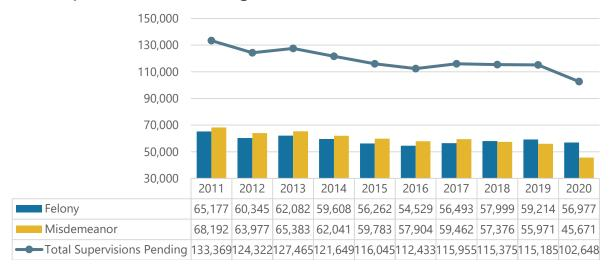
Adult Supervisions Received



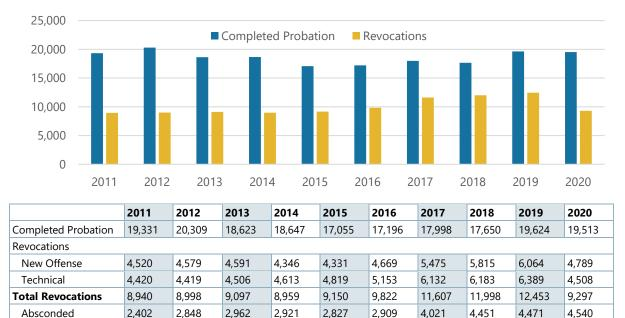
Adult Supervisions Disposed



Adult Supervisions, Pending December 31



Adult Supervision Method of Disposition



Felony Probation Dispositions – Method of Disposition

Misdemeanor Probation Dispositions - Method of Disposition

3,445

33,972

3,443

32,475

4,787

34,714

5,138

38,764

5,200

39,299

5,365

41,913

6,176

39,526

Other

Total Dispositions

Absconded

Total Dispositions

Other

4,553

35,226

4,799

2,601

63,980

4,182

3,503

58,714

4,269

2,474

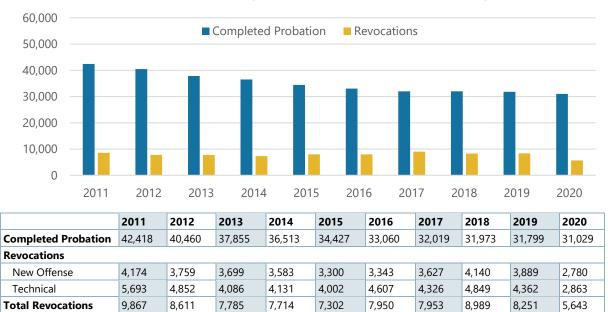
54,988

3,428

35,583

3,240

33,922



4,088

2,643

52,300

3,894

2,833

50,542

3,872

2,594

48,843

4,178

2,556

47,747

4,669

3,032

48,709

4,760

3,891

48,875

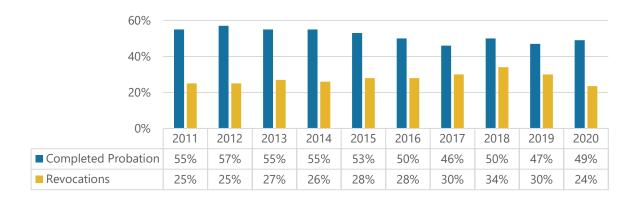
3,869

4,375

44,916

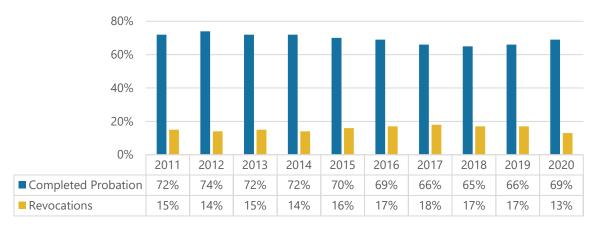
Felony Probation Dispositions

Probation Completed and Probation Revocations as a Percentage of Total Dispositions



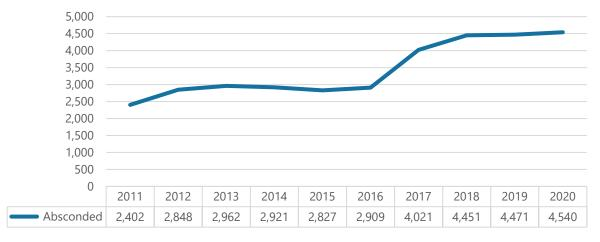
Misdemeanor Probation Dispositions

Probation Completed and Probation Revocations as a Percentage of Total Dispositions



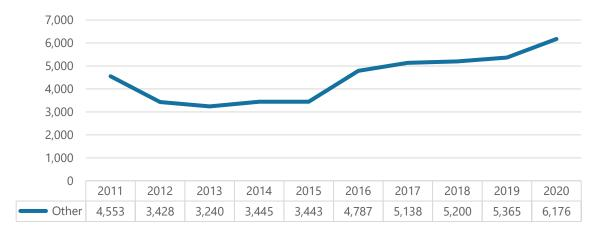
Felony Probation Dispositions

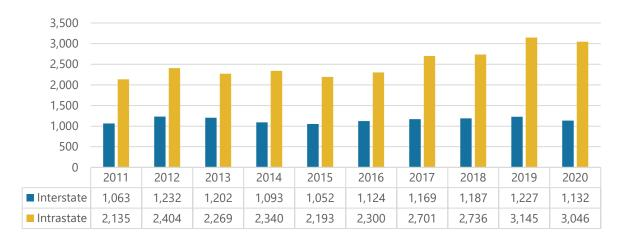
Supervisions Disposed by Absconding*



*Persons who have left the jurisdiction of the court without proper authorization and whose whereabouts are currently unknown.

Supervisions Disposed by Other-Home Detention

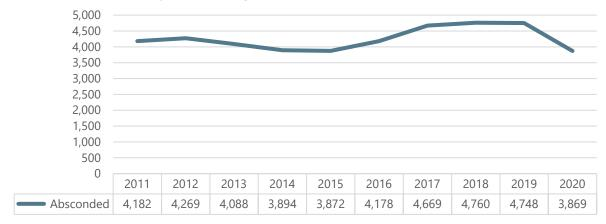




Supervisions Disposed by Interstate/Intrastate Transfer

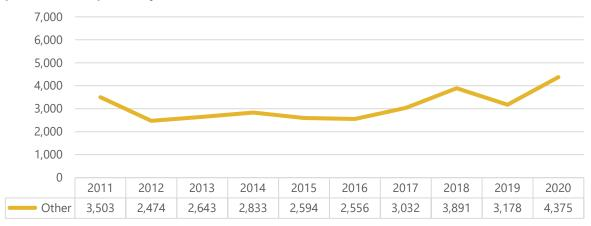
Misdemeanor Probation Dispositions

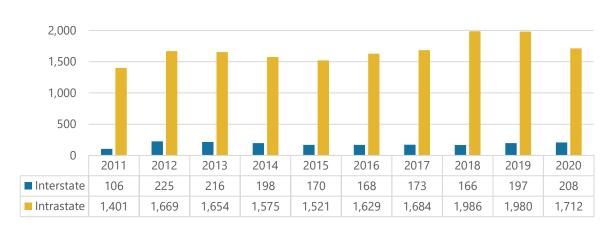
Supervisions Disposed by Absconding*



*Persons who have left the jurisdiction of the court without proper authorization and whose whereabouts are currently unknown.

Supervisions Disposed by Other-Home Detention



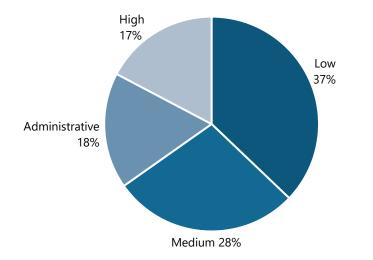


Supervisions Disposed by Interstate/Intrastate Transfer

Adult Supervision Levels

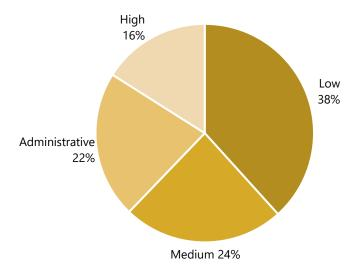
Felony Probation Supervision Levels

Probationers are assigned to a supervision level, high, medium, or low, based on the relative risk of committing a new offense while on probation. When offenders have not been assigned a supervision level, they are assigned and counted as administrative for statistical purposes only.



| Felony Supervision Levels | | | | | | | | |
|---------------------------|--------|--|--|--|--|--|--|--|
| High | 11,913 | | | | | | | |
| Medium | 19,368 | | | | | | | |
| Low | 25,592 | | | | | | | |
| Administrative | 12,057 | | | | | | | |
| Total 68,930 | | | | | | | | |

Misdemeanor Probation Supervision Levels

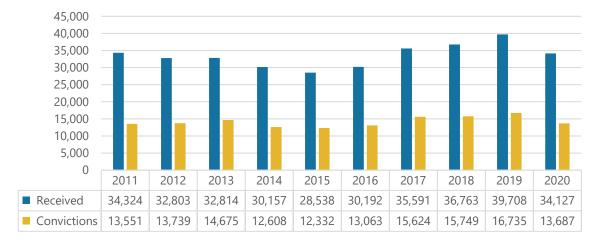


| Misdemeanor Supervision Levels | | | | | | | | | |
|--------------------------------|--------|--|--|--|--|--|--|--|--|
| High | 4,328 | | | | | | | | |
| Medium | 6,451 | | | | | | | | |
| Low | 10,345 | | | | | | | | |
| Administrative | 5,888 | | | | | | | | |
| Total 27,012 | | | | | | | | | |

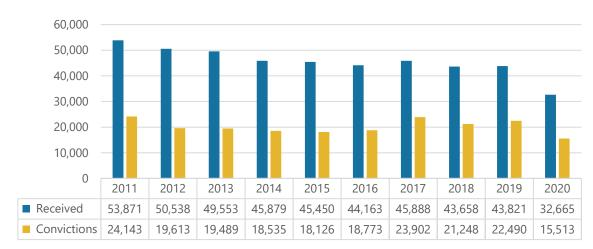
Adult Supervisions as the Result of Substance Abuse Convictions

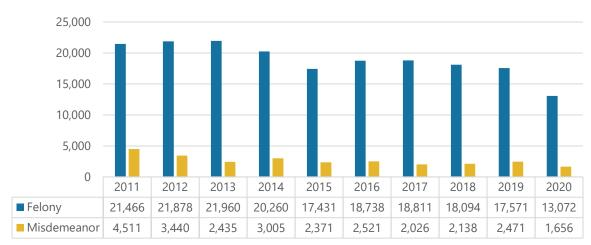
From the total number of supervisions received during the reporting period, the probation department will report how many were based on substance abuse convictions or charges. Examples of this conviction may include, furnishing alcohol to a minor, dealing in paraphernalia, and/or public intoxication.

Felony Supervisions as the Result of Substance Abuse Convictions



Misdemeanor Supervisions as the result of Substance Abuse Convictions





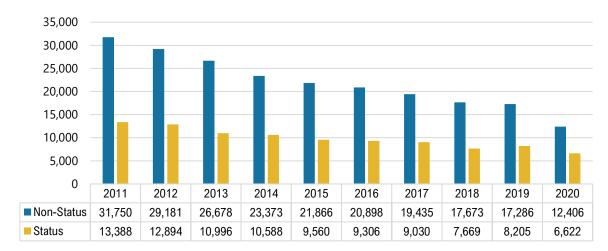
Presentence Investigations

Juvenile Probation Referrals

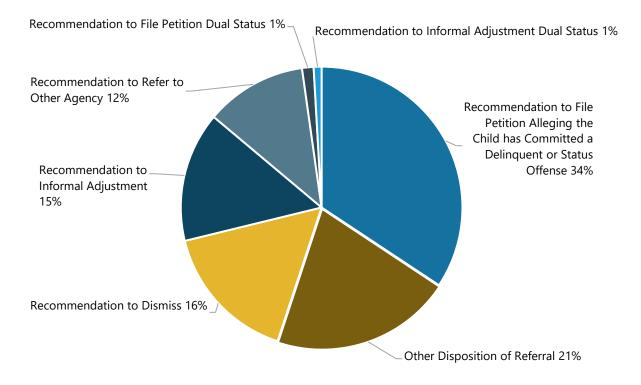
2020 Juvenile Probation Referrals

| | Pending 1/1/20 | Referrals Received | Referrals Disposed | Pending 12/31/20 |
|--------------------------|-------------------|-----------------------|-----------------------|---------------------|
| Non-Status Delinquent | 5,509 | 12,406 | 12,703 | 5,212 |
| Status Delinquent | 2,413 | 6,622 | 6,842 | 2,193 |
| Other | 35 | 53 | 55 | 33 |
| Total | 7,957 | 19,081 | 19,600 | 7,438 |

Non-Status and Status Referrals Received

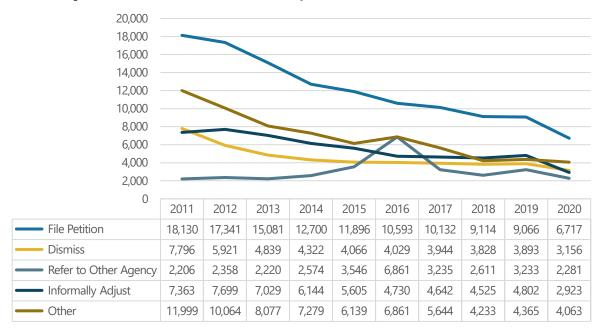


Disposition of 2020 Juvenile Referrals



*Recommendation for Waiver percentage too low to be shown on chart above.

Summary of Juvenile Referral Dispositions

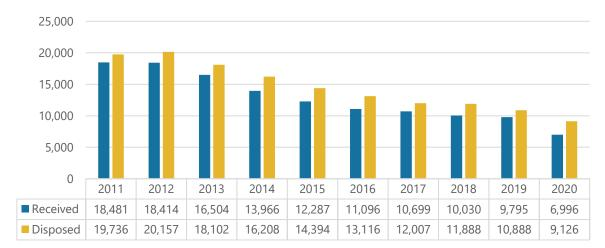


Juvenile Probation Supervisions

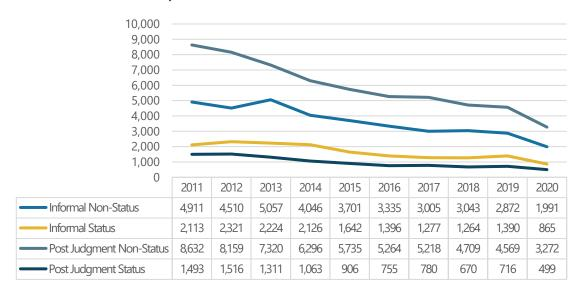
2020 Juvenile Probation Supervisions

| | Pending 1/1/20 | Supervisions Received | Supervisions Reopened | Supervisions Disposed | Pending 12/31/20 |
|----------------------------|-------------------|--------------------------|--------------------------|--------------------------|---------------------|
| Informal Supervision | | * | | | |
| Non-Status Delinquent | 1,414 | 1,991 | 34 | 2.364 | 1,075 |
| Status Delinquent | 551 | 865 | 5 | 920 | 501 |
| Post-Adjudication Superv | vision | | | | |
| Non-Status Delinquent | 4,299 | 3,272 | 548 | 4,680 | 3,439 |
| Status Delinquent | 592 | 499 | 16 | 637 | 470 |
| Intra/Inter State Supervis | ions | | | | |
| Intrastate Accepted | 64 | 111 | 16 | 120 | 71 |
| Interstate Accepted | 57 | 57 | 0 | 61 | 53 |
| Other | 906 | 201 | 9 | 344 | 772 |
| Total Supervisions | 7,883 | 6,996 | 628 | 9,126 | 6,381 |

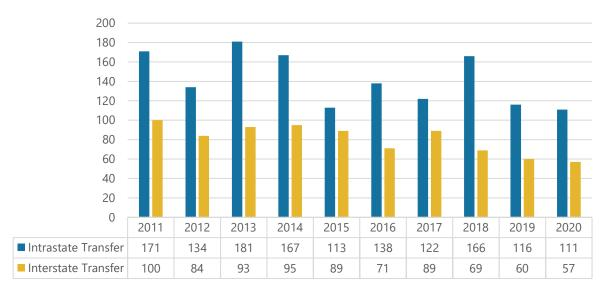
Total Supervisions Received & Disposed



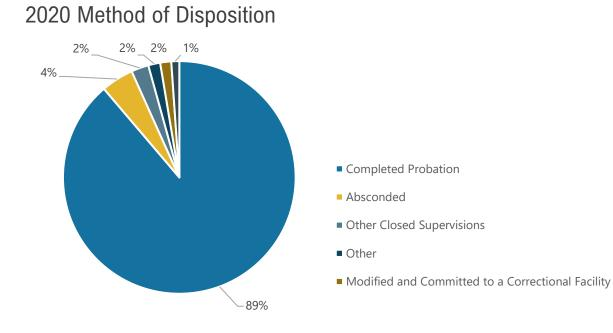
Juvenile Probation Supervisions Received



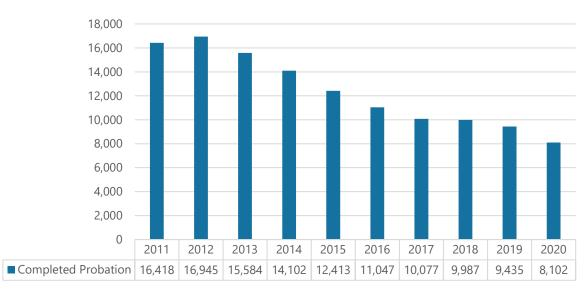
Interstate/Intrastate Supervisions Received



Juvenile Probation Supervisions: Method of Disposition



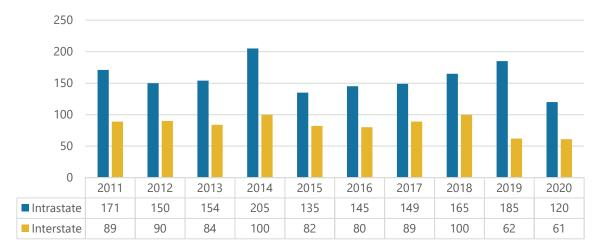
Completed Probation



Committed to DOC



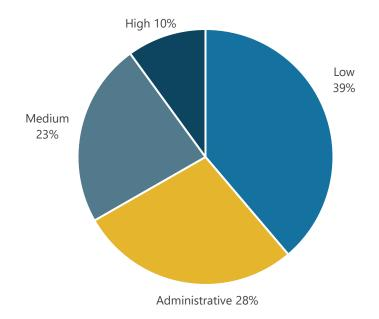
Interstate/Intrastate Transfer



Juvenile Supervision Levels

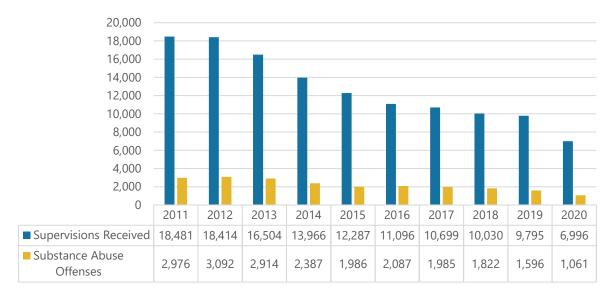
Probationers are assigned to a supervision level, high, medium, or low, based on the relative risk of committing a new delinquent act while on probation. Administrative is a category used for those not classified.

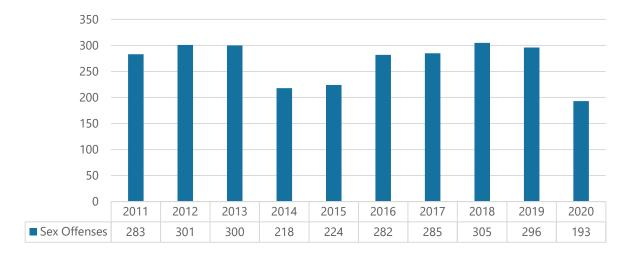
2020 Supervision Levels



| Juvenile Supervision Levels | | | | | | | |
|-----------------------------|-------|--|--|--|--|--|--|
| High | 559 | | | | | | |
| Medium | 1,298 | | | | | | |
| Low | 2,165 | | | | | | |
| Administrative | 1,559 | | | | | | |
| Total 5,581 | | | | | | | |

Juvenile Supervisions as the Result of Substance Abuse Offenses





Juvenile Supervisions as the Result of Sex Offenses

Completed Predisposition (PDR) & Progress Reports for Juvenile Supervisions



Juvenile Law Services Report

Ind. Code § 31-31-10-1 *et seq*. requires the probation department of the juvenile court to maintain demographic information relating to delinquent children and children in need of services who receive juvenile law services and all financial information relating to each juvenile law service.

The terms "juvenile law services" and "all financial information" are not defined by statute. For the purpose of complying with the reporting requirements of the law, IOCS and the Juvenile Justice Improvement Committee of the Indiana Judicial Conference (Committee) have defined the terms.

"Juvenile law services": The filing with a court of a JD (Juvenile Delinquent), JS (Juvenile Status), or JM (Juvenile Miscellaneous) case, as defined by Indiana Administrative Rule (AR) 8. The interpretation of case types in AR 8 generally refers to the following:

Juvenile Delinquency (JD): Cases in which a child is alleged to be delinquent as a result of committing an act prior to attaining 18 years of age that would be considered an offense if committed by an adult. (Ind. Code § 31-37-1-1).

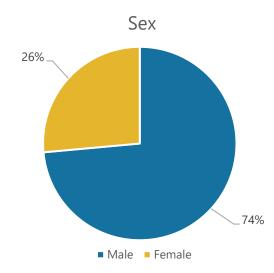
Juvenile Status (JS): Cases in which a juvenile is charged with committing an act that would not be considered a crime if committed by an adult, such as truancy, incorrigibility, violations of curfew, and violations of Ind. Code § 7.1-5-7 (minors and alcoholic beverages) (see Ind. Code § 31-37-2-2 to Ind. Code § 31-37-2-7).

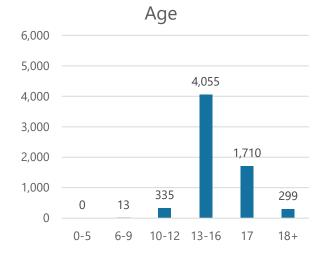
Juvenile Miscellaneous (JM): Cases involving juvenile matters not reflected in other categories, including court approval of informal adjustments.

"All financial information": The financial information available to courts and to probation departments is often limited to expenditures made through the court's budget. Related expenditures made from the county general fund could be made available to the probation department and the court if identified as such by the county auditor. The bulk of the financial information on children receiving "juvenile law services" is collected and reported by the Department of Child Services (DCS).

For purposes of this publication, reimbursement is the amount of money collected by programs from insurance refunds, parents, the Department of Child Services, and other sources.

2020 Juvenile Law Services Demographic Report

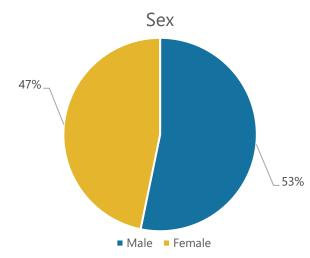


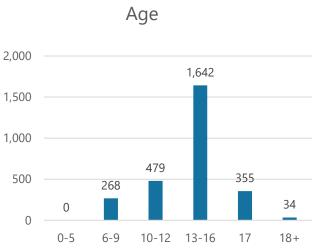


| | | | | | | | | | Age | | | | | | |
|------------------------------|--------|-----|-----|-----|-----|-------|------|-------|----------|-------|-----|-----|----|-------|--|
| | | 0-5 | 0-5 | | | 10-12 | | 13-1 | 6 | 17 | | 18+ | | Total | |
| Totale by Cov/Age | Male | 0 | 9 | | | 261 | | 2,94 | 4 | 1,275 | | 227 | 4, | 716 | |
| Totals by Sex/Age | Female | 0 | | 4 | | 74 | | 1,11 | 1 | 435 | | 72 | 1, | 696 | |
| Total | | 0 | | 13 | | 335 | | 4,05 | 5 | 1,710 | | 299 | 6, | 412 | |
| | | | | | | | A | \ge/ | 'Ethnici | ty | | | | | |
| | | 0-5 | | 6-9 | | 10-12 | | 13-1 | 6 | 17 | | 18+ | Тс | otal | |
| Hispanic | | 0 | | 0 | | 24 | | 277 | | 115 | | 14 | 43 | 0 | |
| Non-Hispanic | | 0 | | 0 | | 153 | | 2,34 | 4 | 992 | | 163 | 3, | 652 | |
| Ethnicity Unknown | | 0 | 0 | | | 158 | | 1,434 | | 603 | | 122 | 2, | 2,330 | |
| | | | | | | A | ge/S | Sex/ | ex/Race | | | | | | |
| | 0- | 5 | 6 | -9 | | 10-12 | | 13-16 | | 17 | | 1 | 8+ | | |
| | М | F | М | F | М | F | М | | F | М | F | М | F | Total | |
| Asian | 0 | 0 | 0 | 0 | 0 | 0 | 18 | | 2 | 5 | 1 | 3 | 1 | 30 | |
| Native Amer./Alas. Native | 0 | 0 | 0 | 0 | 1 | 0 | 4 | | 2 | 2 | 0 | 0 | 0 | 9 | |
| Black/African American | 0 | 0 | 3 | 3 | 67 | 19 | 846 | 6 | 301 | 333 | 134 | 53 | 17 | 1,776 | |
| Hawaiian/Pacific Islander | 0 | 0 | 0 | 0 | 0 | 0 | 0 | | 0 | 0 | 0 | 0 | 0 | 0 | |
| White | 0 | 0 | 5 | 0 | 157 | 39 | 1,7 | 61 | 649 | 781 | 255 | 153 | 46 | 3,846 | |
| Multi-Racial | 0 | 0 | 0 | 1 | 20 | 7 | 208 | В | 103 | 105 | 33 | 9 | 6 | 492 | |
| Other | 0 | 0 | 1 | 0 | 16 | 9 | 107 | 7 | 54 | 49 | 12 | 9 | 2 | 259 | |
| Total | 0 | 0 | 9 | 4 | 261 | 74 | 2,9 | 944 | 1,111 | 1,275 | 435 | 227 | 72 | 6,412 | |

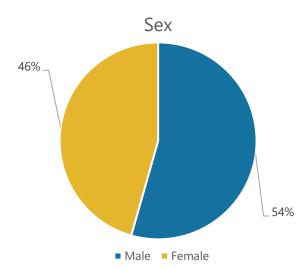
Juvenile Delinquency (JD)

Juvenile Status (JS)

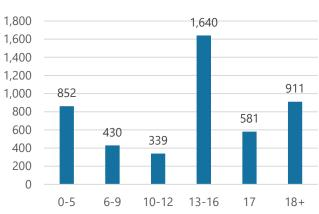




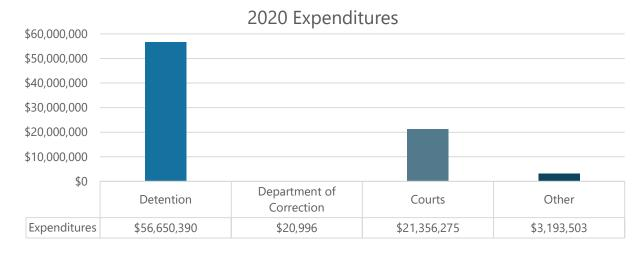
| | | | | | | | | F | Age | | | | | | |
|---------------------------|------|----|-----|-----|-----|-------------|--------|-------|-------|------|-----|-----|----|-------|--|
| | | | 0-5 | 6 | -9 | 10-12 | | 13-16 | 6 | 17 | | 18+ | ŀ | Total | |
| Totals by Sex/Age | Male | | 0 | 1 | 33 | 265 | | 866 | | 195 | | 20 | | 1,479 | |
| | Fema | e | 0 | 1 | 35 | 214 | | 776 | | 160 | | 14 | | 1,299 | |
| Total | | | 0 | 2 | 68 | 479 | | 1,642 | 2 | 355 | | 34 | | 2,778 | |
| | | | | | | | | Age/E | Ethni | city | | | | | |
| | | | 0-5 | 6 | -9 | 10-12 | | 13-16 | 6 | 17 | | 18+ | • | Total | |
| Hispanic | | | 0 | 1 | | 3 | | 70 | | 22 | | 0 | 1 | 96 | |
| Non-Hispanic | | | 0 | 8 | | 24 | 24 456 | | | 175 | | 14 | | 677 | |
| Ethnicity Unknown | | | 0 2 | | 59 | 452 1,1 | | 1,116 | 5 | 158 | | 20 | | 2,005 | |
| | | | | | | Ag | e/Se | x/Rad | ce | | | | | | |
| | C | -5 | 6 | -9 | 10 | 10-12 13-16 | | | 17 | | 18+ | | | | |
| | М | F | М | F | М | F | М | F | | М | F | М | F | Total | |
| Asian | 0 | 0 | 6 | 4 | 14 | 4 | 32 | 27 | 7 | 3 | 3 | 0 | 0 | 93 | |
| Native Amer./Alas. Native | 0 | 0 | 2 | 0 | 0 | 0 | 2 | 3 | | 0 | 1 | 0 | 0 | 8 | |
| Black/African American | 0 | 0 | 65 | 62 | 114 | 82 | 227 | 18 | 38 | 17 | 21 | 1 | 0 | 777 | |
| Hawaiian/Pacific Islander | 0 | 0 | 0 | 0 | 0 | 0 | 17 | 2 | | 1 | 0 | 0 | 0 | 20 | |
| White | 0 | 0 | 21 | 30 | 77 | 57 | 398 | 40 |)7 | 150 | 117 | 18 | 13 | 1,288 | |
| Multi-Racial | 0 | 0 | 21 | 25 | 29 | 32 | 86 | 62 | 2 | 17 | 12 | 0 | 1 | 285 | |
| Other | 0 | 0 | 18 | 14 | 31 | 39 | 104 | 87 | 7 | 7 | 6 | 1 | 0 | 307 | |
| Total | 0 | 0 | 133 | 135 | 265 | 214 | 866 | 5 77 | 76 | 195 | 160 | 20 | 14 | 2,778 | |



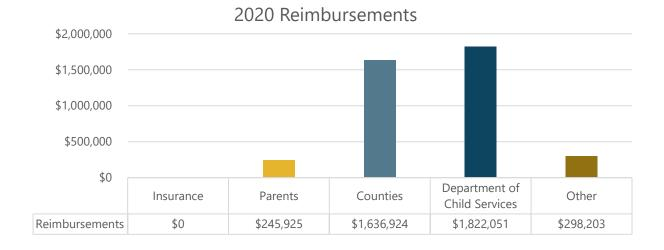
Juvenile Miscellaneous (JM)



| | | | Age | | | | | | | | | | | | | | |
|------------------------------|-------|-----|-----|------|-----|-----|---------|------|------------------|---------|--------|-----|--------------|-----|-------|-------|--|
| | | (| 0-5 | | 6-9 | | 10-12 | | 13-1 | 16 | 17 | 1 | 18+ | | Tot | al | |
| Tatala hu Cau (A na | Male | 4 | 446 | | 220 | | 195 | | 669 | | 389 | З | 367 | | 2,586 | | |
| Totals by Sex/Age | Femal | e 4 | 406 | | 210 | | 144 | | 671 | | 192 | 5 | 544 | | 2,1 | 67 | |
| Total | | 8 | 852 | | 430 | | 339 | | 1,64 | 10 | 581 | g | 911 | | 4,7 | 53 | |
| | | | | | | | | Α | ge/E | thnicit | ty | | | | | | |
| | | (| 0-5 | | 6-9 | | 10-12 | | 13- ⁻ | 16 | 17 | 1 | 18+ | | Tot | al | |
| Hispanic | | Ļ | 59 | | 41 | | 33 | | 148 | | 48 | 7 | 76 | | 405 | 5 | |
| Non-Hispanic | | - | 746 | | 362 | | 265 1,0 | | 1,03 | 0 | 325 77 | | 770 | | 3,4 | 3,498 | |
| Ethnicity Unknown | | 4 | 47 | 7 27 | | | 41 | | 462 | | 208 65 | | 65 85 | | 850 | 850 | |
| | | | | | | | Age, | /Se | x/Ra | nce | | | | | | | |
| | (| 0-5 | | 6-9 | | 1 | 0-12 | 0-12 | | -16 | | 17 | | 18· | + | | |
| | М | F | 1 | М | F | М | F | М | | F | М | F | N | Л | F | Total | |
| Asian | 5 | 3 | 5 | 5 | 0 | 0 | 0 | 13 | } | 2 | 3 | 0 | 8 | 3 | 10 | 49 | |
| Native Amer./Alas. Native | 0 | 0 | • | 1 | 0 | 4 | 0 | 1 | | 3 | 0 | 0 | 0 |) | 1 | 10 | |
| Black/African American | 154 | 153 | 8 | 87 | 80 | 66 | 48 | 14 | 13 | 100 | 37 | 17 | 1 | 19 | 232 | 1,236 | |
| Hawaiian/Pacific Islander | 0 | 0 | (| 0 | 0 | 0 | 0 | 2 | | 1 | 0 | 1 | 0 |) | 0 | 4 | |
| White | 209 | 205 | - | 106 | 116 | 110 | 86 | 72 | 22 | 505 | 309 | 151 | 2 | 217 | 270 | 3,006 | |
| Multi-Racial | 36 | 29 | - | 17 | 11 | 9 | 8 | 52 | <u>)</u> | 35 | 18 | 9 | 6 | 5 | 21 | 251 | |
| Other | 42 | 16 | 4 | 4 | 3 | 6 | 2 | 36 | 5 | 25 | 22 | 14 | 1 | 7 | 10 | 197 | |
| Total | 446 | 406 | 2 | 220 | 210 | 195 | 144 | 96 | 59 | 671 | 389 | 192 | 3 | 67 | 544 | 4,753 | |



2020 Juvenile Law Services Financial Report



2020 Probation Personnel

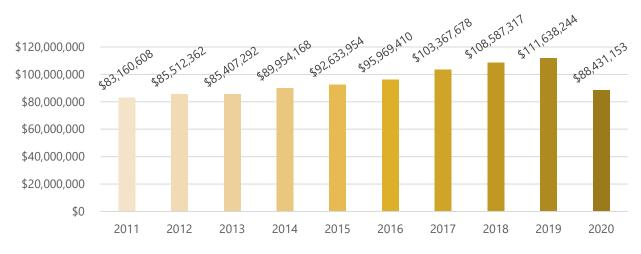
| | Courts of Record | City/Town Courts | Total |
|--------------------------|---------------------|------------------|-------|
| Chief Probation Officers | 105 | 14p | 119 |
| Probation Officers | 1,245 | 12 | 1,257 |
| Clerical Personnel | 391 | 18 | 409 |
| Other Personnel | 68 | 1 | 69 |
| Total | 1,809 | 44 | 1,854 |

10-Year Comparison of Probation Personnel

| | 2011 | 2012 | 2013 | 2014 | 2015 | 2016 | 2017 | 2018 | 2019 | 2020 |
|--------------------------|-------|-------|-------|-------|-------|-------|-------|-------|-------|-------|
| Chief Probation Officers | 145 | 130 | 122 | 125 | 125 | 122 | 123 | 125 | 125 | 119 |
| Probation Officers | 1,155 | 1,217 | 1,214 | 1,221 | 1,208 | 1,296 | 1,335 | 1,367 | 1,412 | 1,257 |
| Clerical Personnel | 361 | 357 | 401 | 403 | 395 | 403 | 398 | 395 | 390 | 409 |
| Other Personnel | 212 | 211 | 226 | 188 | 172 | 190 | 189 | 192 | 191 | 69 |
| Total | 1,873 | 1,915 | 1,963 | 1,937 | 1,900 | 2,011 | 2,045 | 2,079 | 2,118 | 1,854 |

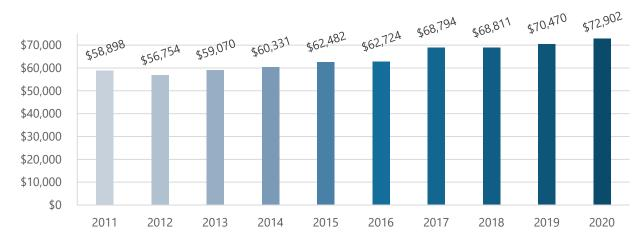
2020 Probation Personnel Expenses

| | Courts of Record | City/Town Courts | Total |
|--------------------------|------------------|------------------|--------------|
| Chief Probation Officers | \$7,654,805 | \$589,881 | \$8,244,686 |
| Probation Officers | \$65,882,717 | \$450,781 | \$66,333,498 |
| Clerical Personnel | \$11,199,132 | \$362,512 | \$11,561,644 |
| Other Personnel | \$2,270,197 | \$21,128 | \$2,291,325 |
| Total | \$87,006,851 | \$1,424,302 | \$88,431,153 |

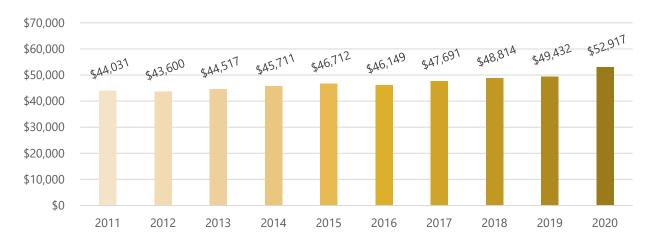


Total All Probation Personnel Expenses

Average Chief Probation Officer Salary

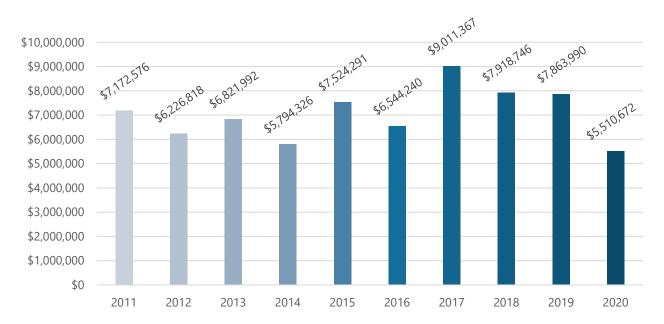


Average Probation Officer Salary



30 | Indiana Probation Report

PROBATION RESTITUTION



Probation Restitution by Year

ADDITIONAL JUDICIAL BRANCH REPORTS

Indiana Supreme Court Annual Reports

Indiana Court of Appeals Reports

Indiana Tax Court Reports



INDIANA SUPREME COURT



Office of Judicial Administration 251 North Illinois Street, Suite 1600 Indianapolis, Indiana 46204 317-232-2542

courts.in.gov