HONORED TO SERVE

Indiana Judicial Service Report

2017

JUDICIAL YEAR IN REVIEW



2017

INDIANA JUDICIAL SERVICE REPORT

Judicial Year in Review



The Supreme Court of Indiana

The Honorable Loretta H. Rush, Chief Justice The Honorable Steven H. David, Assoc. Justice The Honorable Mark S. Massa, Assoc. Justice The Honorable Geoffrey G. Slaughter, Assoc. Justice The Honorable Christopher M. Goff, Assoc. Justice

Justin P. Forkner, Chief Administrative Officer Office of Judicial Administration 251 N. Illinois St., Ste. 1600 Indianapolis, IN 46204 Phone: (317) 232-2542

courts.in.gov

ON THE COVER

History of the DeKalb County Courthouse

DeKalb County was named for Revolutionary War Hero General Johann de Kalb, a Bavarian baron, who was fatally wounded at the Battle of Camden in South Carolina during the Revolutionary War. The Indiana General Assembly created the county in 1835, and it was organized in 1837. Initially, the area that is now DeKalb County had been part of LaGrange County. Auburn, the county seat, was platted in 1835 by founders Wesley Park and John Badlam Howe.

The current courthouse is the fourth building to serve as the DeKalb County Courthouse. Founder Wesley Park's cabin served as courthouse and jail until 1843. The first public building built on the public square was completed in 1843. It was a thirty-by-forty feet wood frame structure. In 1863, a more substantial courthouse was constructed. The 1843 wood framed building was purposely burned in a bonfire to celebrate the siege of Richmond, Virginia, during the Civil War. The 1863 courthouse was demolished in 1910 when construction on the current building began. During the construction phase, a devastating fire occurred on February 8,1913, causing the loss of many court records including many early probate records. The current courthouse was dedicated on June 18, 1914.

The current courthouse has a Greek Ionic architectural style, and it is constructed mainly with Indiana Bedford oolitic limestone and Vermont marble. The courthouse was designed by the architectural firm of Mahurin and Mahurin from Fort Wayne, Indiana.

The interior of the courthouse has many features for which the building is best known including a famous Florentine glass dome that is contained within the attic area.

Inside the building are two large murals that decorate the walls between the second and third floors. These murals are eighteen feet wide and twelve feet high. They are named: "Spirit of Progress" and "Spirit of Industry."

On the first floor there is a pendulum clock that serves as the master clock for all the clocks in the building. Captured in the light from the dome and centered on the first floor is the Soldier's Monument that contains plaques of the names of all DeKalb County veterans who have been killed in action.

The courthouse currently serves as home to three courts: a circuit court and two superior courts.

TABLE OF CONTENTS

Introduction	1
Trends and Highlights: New Filings	2
Courts of Record	2
City and Town Courts	3
Marion County Small Claims Courts	3
Trends and Highlights: Dispositions	3
Courts of Record	4
2017 Fiscal Highlights	5
Financial Comparison for Indiana Judicial System	6
2017 Report of the Office of Judicial Administration	8
Overview	8
Special Judges	8
Senior Judge Program	9
Additional Information Regarding Senior Judge Service in Trial Courts	10
Indiana Trial Rules 53.1, 53.2, and Criminal Rule 15	
Appointed Judicial Officers	12
Department Reports	14
Fiscal Department	14
Trial and Appellate Court Technology	
Trial Court Technology	14
Appellate Court Technology	15
Indiana Office of Court Services	17
Judicial Branch Education	17
Justice Services	
Legal Support and Statistics	20
Programming and Projects	57
Fiscal Report of Indiana Trial Courts (Overview)	
Expenditures	
2017 Expenditures	
State Funded Expenditures on Judicial System (FY 2016-2017)	
Expenditures by All Courts	
Special Notes on Expenditures for Probation Services and Juvenile Detention Centers	
Indiana Juvenile Detention Centers	
Special Note on Expenditures for Criminal Indigent Expenses	
Judicial Salaries 2008-2017	
Total Judicial Officer Positions and County Population	80

Revenue	83
Revenue References	83
Revenues Generated by All Courts	84
Cost and Fees Routinely Charged in all Cases	90
Fees Charged Routinely in Criminal, Civil Violation (Infraction and Ordinance Violation),	
Deferral and Pretrial Diversion Cases	93
Other Sources of Revenue	
Filing Fees	
Filing Fees/Costs by Case Type Collected by the Clerk	109
Distribution of Revenue	115
2017 Indiana Trial Courts Report – Caseload Statistics	118
Summary of Caseload Reports	119
Criminal Case Types	119
Civil Violations	120
Juvenile Case Types	121
Civil Case Types	121
Court Business Record	123
Methods of Disposition	123
Movement of Cases	124
Court Services Information	125
Case Types and Abbreviations	127
Comparison of Cases from 2008-2017	128
Cases Filed-All Courts	128
Cases Filed-Circuit, Superior and Probate Courts	129
Cases Filed-City, Town and Small Claims Courts	130
Cases Disposed-All Courts	131
Cases Disposed-Circuit, Superior and Probate Courts	132
Cases Disposed–City, Town and Small Claims Courts	133
Summary of 2017 New Filings by General Case Type	134
2017 Case Information	135
Statewide Totals – Circuit, Superior and Probate Courts	136
Statewide Totals-City, Town and Small Claims Courts	137
Cases in Which Pauper Counsel Was Appointed	138
2017 Unrepresented Litigants	139
2017 Method of Case Disposition	140
Summary of All Disposition Types	140
Statewide Disposition Totals-All Courts	141
Statewide Disposition Totals –Circuit, Superior and Probate Courts	142
Statewide Totals – City, Town and Small Claims Courts	143

Statistical Trends	144
Additional Department Reports	153
Indiana Supreme Court Annual Report	154
Indiana Supreme Court Summary	155
Case Inventory	155
Oral Arguments Heard	155
Majority Opinions by Author and Case Type	156
Non-Majority Opinions by Author and Case Type	156
Indiana Supreme Court Cases Disposed (Details)	157
Criminal Cases	157
Civil Cases	157
Tax Cases	157
Original Actions	157
State Board of Law Examiners	157
Mandate of Funds	157
Attorney Discipline Matters	158
Judicial Discipline Matters	158
Other Cases	158
Percentage of Type Disposed	158
Court of Appeals of Indiana Annual Report	159
Court Summary	160
Average Age of Cases Pending	160
Civil and Criminal Caseload	161
Successive Petitions for Post-Conviction Relief	
Authorization	161
Statistics Regarding Disposition of Chief Judge Matters	162
Indiana Tax Court Annual Report	164
Tax Court Summary	165
2017 Summary Information	165
Inventory by Tax Type	166
Proceedings Conducted in Counties	166

INTRODUCTION

he *Indiana Judicial Service Report* is an annual publication that compiles statistical data on the workload and finances of the Indiana judicial system. This report covers calendar year 2017, with the exception of the Indiana Supreme Court data and certain state fiscal information which are reported on a July 1 to June 30 fiscal year basis. The Indiana Supreme Court's Indiana Office of Court Services (IOCS), the new court agency created by the merger of the Division of State Court Administration and the Indiana Judicial Center, publishes the report. The *Indiana Judicial Service Report* has been published every year since 1976.

The Judicial Year in Review includes data regarding the operation of Indiana's appellate courts. Excerpted statistical information and earlier reports are found on the Indiana Courts Website at courts.in.gov.

The statistical information published in this report was compiled from Quarterly Case Status Reports (QCSR) filed with IOCS by each trial court. All trial courts annually file a summary report on court revenue and a report on court expenditures and budget. Although the administrative offices of the appellate courts compile and publish their own caseload reports, Indiana law requires that appellate information be included in this report. Fiscal data for the state is obtained from the annual report of the Auditor of the State of Indiana.

This report is not an exact accounting of funds or of every judicial decision. It is based on aggregate summary data and presents an overview of the workload and functioning of the Indiana judiciary. It is intended to be used by trial judges in evaluating their performance and monitoring the caseloads in their respective courts; by trial judges and county councils in the budgeting process; by the General Assembly and its committees in legislative deliberations; by IOCS in its support of judicial administrative activities; and by the Indiana Supreme Court in meeting its responsibility to foster the administration of justice. Additionally, the information detailed in this report provides a factual basis for long-term judicial planning in the State of Indiana.

The production of this report would not be possible without the diligent work of hundreds of Indiana judges, court employees, and clerks who ensure access to justice and provide exceptional service to the citizens of Indiana. IOCS is grateful to them for all of their assistance and to our own staff who coordinate the entire production of the *Indiana Judicial Service Report* each year.

Loretta H. Rush

Chief Justice of Indiana

Justin P. Forkner
Chief Administrative Officer

~ L7.9 F(-)

Trends and Highlights: New Filings

The following highlights new filings statistics for Courts of Record, City and Town Courts, and Marion County Small Claims Courts in 2017.

Courts of Record

The 1,066,840 new cases filed in 2017 represent an increase of 3.3 percent over the previous year. The number of new cases filed in 2017 is 30.9 percent less than the number of cases filed ten years ago in 2008. Of the total new cases filed, 80.3 percent were filed in Courts of Record.¹ Criminal cases represent 24.3 percent of total cases filed in 2017.² Infractions and Ordinance Violations constitute 32.1 percent of total cases filed in Courts of Record.

- **↑** Level 2 Felony case filings increased 17.0 percent.
- ↑ Adoption case filings increased 14.3 percent.
- ↑ Termination of Parental Rights case filings increased 13.1 percent.
- ↑ Mental Health case filings increased 12.7 percent.
- ★ Level 6 Felony case filings increased 11.7 percent.
- ★ Civil Collection case filings increased 11.7 percent.

- Reciprocal Support case filings decreased 20.6 percent.
- Supervised Estate case filings decreased 19.9 percent.
- Ordinance Violation case filings decreased 10.5 percent.
- Paternity case filings decreased 10.4 percent.
- Murder case filings decreased 8.2 percent.
- Miscellaneous Civil case filings decreased 7.3 percent.

Three case types represent the largest numbers in case filings:

Infractions	319,837
Small Claims	144,960
Misdemeanors	119,292

¹ Circuit, Superior and Probate Courts are considered Courts of Record in Indiana.

² The Criminal category consists of the following case types: Murder, Felony, Class A Felony, Class B Felony, Class C Felony, Class D Felony, Level 1 Felony, Level 2 Felony, Level 3 Felony, Level 4 Felony, Level 5 Felony, Level 6 Felony, Misdemeanor, Post-Conviction Relief, and Miscellaneous Criminal.

City and Town Courts

- The 210,685 new cases filed in City and Town Courts represent a decrease of 7.2 percent over the previous year.
- The number of new cases filed in City and Town Courts in 2017 is also 44.8 percent less than the number filed in 2008.

Marion County Small Claims Courts

- The 50,200 new cases filed in Marion County Small Claims Courts represent a decrease of 12 percent over the previous year.
- The number of new cases filed in Marion County Small Claims Courts in 2017 is 33.9 percent less than the number filed in 2008.

Trends and Highlights: Dispositions

Indiana courts disposed of 1,290,211 cases in 2017, which represents a 1 percent increase over the previous year. The number of cases disposed in all Indiana courts in 2017 is 31.2 percent less than the number disposed in 2008. Criminal cases represent 20.9 percent of total cases disposed in 2017.

Three case types represent the largest number of dispositions:

Infractions	446,089
Small Claims	196,665
Misdemeanors	138,378

Courts of Record

Of the total cases disposed, 80.5 percent were disposed in Courts of Record.

- **↑** Level 1 Felony case dispositions increased 58.4 percent.
- **↑** Level 2 Felony case dispositions increased 45.5 percent.
- ↑ Paternity case dispositions increased 40.9 percent.
- ↑ Termination of Parental Rights case dispositions increased 32.6 percent.
- ↑ Adoption case dispositions increased 22.7 percent.

- Reciprocal Support case dispositions decreased 51.1 percent.
- Supervised Estate case dispositions decreased 37.6 percent.
- Unsupervised Estate case dispositions decreased 22.5 percent.
- Guardianship case dispositions decreased 21.4 percent.
- Small Claims case dispositions decreased 11.1 percent.

2017 Fiscal Highlights

Indiana's trial courts are financed primarily through county general revenue with a substantial portion coming from local property taxes. State General Fund revenues pay judicial salaries, appellate level courts, defray some of the expenses associated with indigent criminal defense, guardian ad litem services for abused and neglected children, court interpreter services, unrepresented litigant support, civil legal aid, Family Courts, and Problem-Solving Courts. City and town funds pay for the respective city and town courts, while the townships in Marion County (the most populous Indiana County) fund the nine Marion County Small Claims Courts.

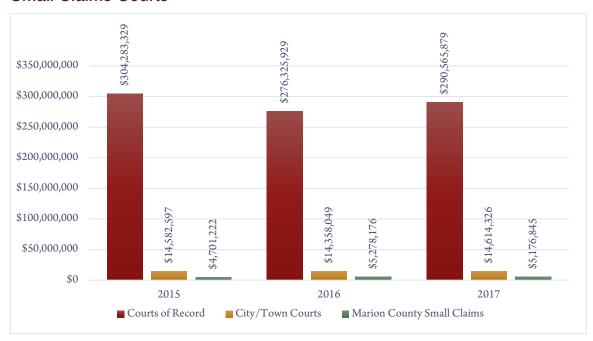
The state spent \$160,549,502 during fiscal year 2016/2017 on the operation of the judicial system. The counties, which report on a calendar year basis, spent \$290,565,879; the cities, towns, and townships spent \$19,791,171 on their respective courts, for a total annual expenditure of \$470,906,552.

All courts in the state, including city courts, town courts, and Marion County Small Claims courts, generated a total of \$170,294,483 in revenue. Of that amount, \$90,258,721 (52 percent) went to state-level funds and \$65,951,685 (40 percent) went to a variety of county-level funds. The remaining \$14,084,077 (8 percent) went to various local funds. An additional \$1,949,349 was generated by Marion County Small Claims Courts and paid to constables for service of process.

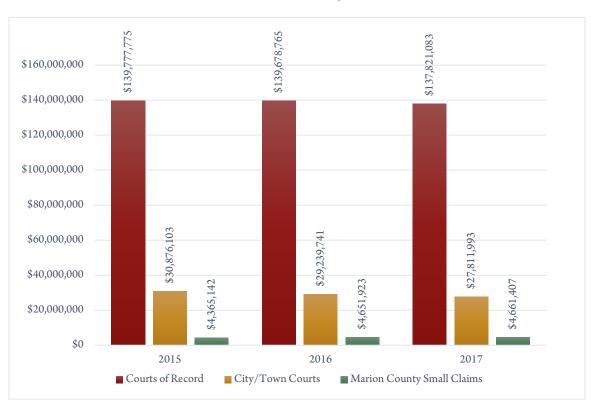
Financial Comparison for Indiana Judicial System

Year	Expenditures on	Judicial System			Revenues Generated by Courts					
	State	County	City, Town & Township	Total	For State Funds	For County Funds	For Local Funds	Total		
FY '05-'06	\$103,274,842									
Calendar 2006		\$207,587,769	\$13,139,411	\$324,002,022	\$103,419,061	\$95,319,195	\$16,493,544	\$215,231,800		
FY '06-'07	\$107,560,807									
Calendar 2007		\$233,069,067	\$20,668,055	\$361,297,929	\$117,991,618	\$106,911,830	\$17,343,981	\$242,247,429		
FY '07-'08	\$130,632,111									
Calendar 2008		\$240,954,228	\$16,547,247	\$388,133,586	\$121,902,944	\$102,187,530	\$18,095,775	\$242,186,248		
FY '08-'09	\$137,545,752									
Calendar 2009		\$245,283,348	\$16,683,708	\$399,512,808	\$116,564,668	\$96,295,554	\$17,507,841	\$230,368,063		
FY '09-'10	\$132,167,046									
Calendar 2010		\$244,409,818	\$16,756,441	\$393,333,305	\$120,759,354	\$93,474,316	\$18,422,382	\$232,656,052		
FY '10-'11	\$130,687,696									
Calendar 2011		\$245,127,414	\$16,685,328	\$392,500,438	\$108,232,773	\$86,693,318	\$16,925,474	\$211,851,565		
FY '11-'12	\$123,404,206									
Calendar 2012		\$246,393,037	\$16,974,777	\$386,772,020	\$103,337,052	\$85,643,385	\$16,721,156	\$205,701,593		
FY '12-'13	\$133,429,682									
Calendar 2013		\$286,525,439	\$18,734,495	\$438,689,616	\$96,078,443	\$83,580,775	\$15,135,903	\$194,795,121		
FY '13-'14	\$141,485,332									
Calendar 2014		\$298,904,950	\$19,194,894	\$459,585,176	\$86,164,355	\$73,913,837	\$13,523,648	\$173,601,840		
FY '14-'15	\$149,968,739									
Calendar 2015		\$304,283,329	\$19,283,819	\$473,535,887	\$88,680,759	\$70,625,340	\$15,712,921	\$175,019,020		
FY '15-'16	\$143,984,488									
Calendar 2016		\$276,325,929	\$19,636,226	\$439,946,643	\$90,040,604	\$69,201,839	\$14,327,986	\$173,570,429		
FY '16-17	\$160,549,502									
Calendar 2017		\$290,565,879	\$19,791,171	\$470,906,552	\$90,258,721	\$65,951,685	\$14,084,077	\$170,294,483		

Total Expenditures for Courts of Record, City/Town Courts and Marion County Small Claims Courts



Total Revenues Collected for State, County and Local Level



2017 REPORT OF THE OFFICE OF JUDICIAL ADMINISTRATION

Overview

In 2015, the Indiana Supreme Court announced an internal restructuring plan to enhance communication, clarify staff responsibilities, document institutional knowledge, plan for personnel succession, and continue to move the judiciary forward. The Office of Judicial Administration was created as part of this plan.

The Office of Judicial Administration includes more than 200 employees in the following departments:

- Appellate Clerk's Office
- Attorney Disciplinary Commission
- Office of Communication, Education & Outreach
- · Fiscal Office
- Indiana Office of Court Services
- Judges & Lawyers Assistance Program
- Judicial Qualifications & Nomination
- Office of Admissions & Continuing Education
- Personnel Management & Operations
- Indiana Supreme Court Services
- Trial & Appellate Court Technology

Among the many projects the Office of Judicial Administration directly oversees are the Senior Judge Program, the Special Judge Program, and evaluating submissions made under Trial Rule 53.1 concerning timely rulings on motions by judges.

Special Judges

Under Trial Rules 79, 60.5, 53.1, and 53.2, and Criminal Rules 13 and 15, the Indiana Supreme Court is responsible for selecting a special judge to hear a case when the judge originally assigned to the case is unable to hear the case due to a conflict of interest, when a mandate action is filed, or when the judge has been removed from the case for failing to rule in a timely fashion. These appointments are made so that parties appear before neutral judges and to ensure that cases are heard and decided in a timely manner.

Staff assists the Indiana Supreme Court in cases requiring appointment of a special judge. Appointments are necessitated when a local rule does not result in the selection of a special judge, the submission of a case has been withdrawn from the judge under Civil or Criminal procedural rules, or the circumstances of the case warrant an appointment by the Indiana Supreme Court.

In 2017, fifty-one requests were submitted to the Indiana Supreme Court for the appointment of a special judge. The Indiana Supreme Court appointed special judges in 34 cases and remanded the case to the original judge in 8 instances. The Court denied the appointment of a special judge in one case. Seven cases were resolved when the requests became moot and one case was pending the appointment of a special judge at the end of the year.

Senior Judge Program

Senior Judges are a pool of retired judges who have been certified by the Judicial Qualifications Commission as meeting the senior judge requirements found in Administrative Rule S(B)(3). They aid the judiciary by serving as judges and performing other tasks to assist the judiciary in managing caseloads and enabling cases to be processed more efficiently.

In 2017, 95 individuals provided services to trial courts as senior judges, delivering services equivalent to that of 23 regular judicial officers.

Senior Judges provide judicial services at a lower cost than that of a regular judicial officer.

Trial Court Senior Judges	
Total Number of Trial Court Senior Judges	95
Number of Trial Court Senior Judges Receiving Benefits (Whole or Partial)	85
Total Trial Court Senior Judge Benefits Cost	\$737,640
Days of Service by Senior Judges in Trial Courts	4,035.20
Per Diem: \$100 X 2697.3 days	\$269,730
Per Diem: \$250 X 1337.9 days	\$334,475
Total Per Diem Paid	\$604,205
Total Cost for Trial Court Senior Judges Per diem and Benefits	\$1,341,845
Appellate Court Senior Judges Total Number of Court of Appeals and Tax Court Senior Judges	7
Number of Court of Appeals/Tax Court Senior Judges Receiving Benefits (Whole or Partial)	7
Total Appellate Court Senior Judge Benefits Cost	\$85,807
Days of Service by Appellate Court Senior Judges	400.1
Per Diem: \$100 X 212 days	\$21,200
Per Diem: \$250 X 188.1 days	\$47,025
Total Per Diem Paid	\$68,225
Total Cost for Appellate Court Senior Judges Per diem and Benefits	\$154,032
<u>'</u>	
Additional costs - travel reimbursements	\$78,574
Additional costs - travel reimbursements	\$78,574
Additional costs - travel reimbursements Total cost of senior judge program	\$78,574 \$1,574,451

Additional Information Regarding Senior Judge Service in Trial Courts

	2010	2011	2012	2013	2014	2015	2016	2017
Senior Judge Days Served	3,592	4,232	4,066	4,116	3,466	3,990	3,769	4,035
Hours Per Day	7.5	7.5	7.5	7.5	7.5	7.5	7.5	7.5
Total Hours Served by Senior Judges	26,940	31,743	30,497	30,870	25,994	29,924	28,274	30,264
Weighted Caseload Case-Related Hours Available Per Judicial Officer	1,344	1,344	1,344	1,344	1,344	1,344	1,344	1,344
Senior Judge Time Equivalent to Judicial Officers	20	24	23	23	19	22	21	23
Cost of Senior Judge Performing Work Equivalent to One Regular Judicial Officer	\$69,681	\$64,495	\$64,462	\$60,910	\$57,106	\$60,884	\$58,431	\$63,080
Cost of Minimal Trial Court Senior Judge Service: Benefits plus 30 days	\$13,941	\$12,952	\$13,949	\$12,665	\$12,199	\$17,121	\$13,218	\$11,678

Indiana Trial Rules 53.1, 53.2, and Criminal Rule 15

The Chief Administrative Officer is charged with evaluating requests to remove the submission of cases from judges who allegedly have not ruled in a timely manner as provided in Indiana Trial Rules 53.1 and 53.2 and Indiana Criminal Rule 15. When a judge fails to rule within the time prescribed by these rules, justice is delayed. Seeking the removal of a judge begins with the filing of a praecipe with the trial court clerk.

The clerk forwards the praecipe and the Chronological Case Summary to the Chief Administrative Officer for review and determination whether an inappropriate delay of a decision or ruling has occurred.

The Chief Administrative Officer

- reviewed 130 requests for withdrawal of cases in 2017;
- issued Notices denying the requested withdrawal in 100 cases in 2017;
- issued Notices withdrawing the submission in 23 cases in 2017; and
- determined the request to be moot in 7 cases.

Approved Requests for Judge Removal

County	Case Number			Judge	
DeKalb	17D01	0806	PL-10	Wallace	53.2
Delaware	18C02	1503	F3-3	Dowling	53.1
Floyd	22D01	1008	DR-688	SJ Weber	53.1
Hancock	30D01	1509	CC-1585	TJ Sirk	53.1
Henry	33C02	1511	PL-75	SJ Witham	53.1
Henry	33C02	1606	PL-36	Crane	53.1
Henry	33C02	1612	PL-66	Crane	53.1
Howard	34D01	1009	PC-775	Menges	53.2
Jefferson	39C01	0904	FA-91	Auxier	53.1
Lake	45C01	1511	MI-281	Paras	53.1
LaPorte	46D01	1606	CT-1050	Bergerson	53.1
Marion	49D02	1510	PL-35778	Oakes	53.1
Marion	49G09	1509	PC-32400	Crawford	53.2
Marion	49D13	1612	MI-42969	Joven	53.2
Marion	49D10	1312	MI-45123	Dreyer	53.1
Marion	49D13	1009	ES-40244	SJ Joven	53.1
Marion	49G04	1511	PC-40226	SJ Borges	53.2
Marion	49G04	1512	PC-45350	SJ Borges	53.2
Marion	49G04	1512	PC-45356	SJ Borges	53.2
Marion	49D03	1612	CT-42781	Miller	53.1
St. Joseph	71J01	1409	TR-12	Fox	53.1
Tippecanoe	79D01	1009	DR-154	Williams	53.2
Tippecanoe	79D01	1502	F5-13	Williams	CR 15

Appointed Judicial Officers

Appointed judicial officers assist the elected judge with the court's caseload. Frequently courts share appointed officers based on case types, caseload, extended absences, etc.

Magistrates, Commissioners, Referees, and Hearing Officers are considered "regularly assigned" judicial officers and are included when IOCS compiles the Weighted Caseload Report. The following describes each type of appointed officer.

MAGISTRATES – Magistrates are full-time employees who serve in one or more courts. A magistrate is an attorney appointed by the county judges but paid by the state. A magistrate has most of the powers of a judge; however, they cannot issue judicial mandates and their power to issue final orders is limited to small claims and protective order cases, plus cases in which the magistrate is sitting as a judge *pro tempore* or special judge. A magistrate may also issue a final order, conduct a sentencing hearing and impose a sentence in a criminal case, if the magistrate is sitting as the judge. The presiding judge must countersign all other final appealable orders.

Juvenile court magistrates may be appointed in judicial circuits with a population of at least 50,000. A juvenile court magistrate is paid partially by the state and partially by the county.

COMMISSIONERS/MASTER

COMMISSIONERS – All counties with a voting population over 7,000 may appoint a probate commissioner.

- Indiana Code 33-33-2-13, 33-33-2-14 Allen County
- Indiana Code 33-33-5-4 Blackford County
- Indiana Code 33-33-15-4 Dearborn County
- Indiana Code 33-33-18-7 Delaware County
- Indiana Code 33-33-45-9, 33-33-45-12 Lake County
- Indiana Code 33-33-49-12, 33-33-49-15, 33-33-49-16 – Marion County
- Indiana Code 33-33-59-4 Orange County
- Indiana Code 33-33-64-7 Porter County
- Indiana Code 33-33-71-12 Saint Joseph County
- Indiana Code 33-33-79-10 Tippecanoe County
- Indiana Code 33-33-82-13 Vanderburgh County
- Indiana Code 33-33-84-8, 33-33-84-9 –
 Vigo County
- Indiana Code 33-33-89.3-6 Wayne County

Commissioners generally have the same jurisdiction as magistrates but are paid by the county. The presiding judge must countersign all final appealable orders.

REFERES – A referee is appointed by a circuit or superior court judge, serves at the pleasure of the judge, and performs the duties assigned by the judge. Referees are appointed to serve in various courts including special courts such as domestic relations courts (Indiana Code 31-12-1-9), certain juvenile courts (Indiana Code 31-31-3-6) and small claims divisions of superior

and circuit courts (Indiana Code 33-29-3-3). Based on assignments, the referee will make ruling recommendations to the presiding judge but does not enter rulings independently. Some Small Claims Referees are paid by the State, but most referees are paid by the county.

DEPARTMENT REPORTS

Fiscal Department

The Fiscal Department within the Office of Judicial Administration serves the entire Indiana Supreme Court organization in all financial, accounting, and budgeting matters. This includes budget creation and monitoring, accounts payable, processing of invoices, accounts receivable, the collection of funds, grant management, monthly financial reporting, and assisting with financial questions from the judiciary and other state partners.

The department worked alongside the State Budget Agency and the Indiana General Assembly to get an approved Fiscal Year 2018 and 2019 budget. The department also assisted with the lease process for new office space that will bring significant savings to OJA overall for the next 10 years. In addition, the department helped to improve the internal financial process efficiencies and staff education. Incorporating these changes, fiscal was also able to assist the IOCS to modify and standardize the IOCS grant process.

Furthermore, the financial team collaborated with the Auditor of State's Office on an ongoing project to improve the Indiana Transparency Portal for better public visibility into state financial data.

Fiscal Highlights:

- Nearly \$6 million increase to the FY18 budget for programs benefiting the courts, communities, and litigants.
- The complete judiciary budget is less than 1% of the entire State's budget.
- Reverted over \$2.7 million back to the general fund last year in underspending.

Trial and Appellate Court Technology

Trial Court Technology

The Indiana Supreme Court established a trial court technology section in 1999 in recognition of the impact of computer technology and innovation on the judiciary and the need for the implementation of uniform policies and practices.

One of the most important initiatives undertaken by the Indiana Supreme Court is to equip every court with a 21st century case management system. Following a competitive procurement process, Tyler Technologies' Odyssey case management system was selected in 2007. The first nine courts began using Odyssey in December of that same year. Ten years later, Odyssey has been deployed to 278 courts in 63 counties resulting in 72 percent of all new cases being filed in Odyssey. By the end of 2017, with additional training, all trial courts were using myOdyssey, functionality in Odyssey that allows courts to go paperless.

Odyssey Supervision has been implemented in 58 probation departments and 33 other programs including Alcohol and Drug courts, Problem Solving courts, and Home Detention programs supported by probation.

Similar in functionality to Odyssey Supervision, Trial Court Technology developed a new application called the Supervised Release System (SRS). This is web-based system that connects to other internal systems including Odyssey, Risk Assessments, Presentence Investigation Reports, and Abstracts of Judgments. In addition to Marion County Probation, Community Corrections, and Alternatives Court, SRS was deployed to agencies in Carroll, Lawrence, Allen, and Hamilton counties.

Following recommendations made by the Task Force on Remote Access and Privacy of Electronic Court Records that were adopted by the Indiana Supreme Court, Trial Court Technology made certain court orders and documents available on Mycase, the public access site for Odyssey records. Enhanced access for attorneys was implemented in June, allowing attorneys additional access to case information using their Court's Portal credentials.

TCT 2017 Highlights:

- Per Senate Enrolled Act 357 (2016), created and published the Child Abuse Registry on the Court's public access website at public.courts.in.gov.
- Facilitated the electronic transmittal of over 600,000 abstracts and 15,400 probable cause affidavits from courts to the Bureau of Motor Vehicles
- Over 169,000 adult and juvenile risk assessments completed in the Risk Assessment Application and almost 6,000

- mental health evaluations completed using the MAYSI-2 tool in the Indiana Court Information Technology Extranet (INcite)
- 272,000 traffic tickets electronically filed in Odyssey
- 137,135 criminal cases electronically filed in Odyssey
- 47,828 people paid their traffic ticket online
- Conducted 23 training webinars for courts, clerks and public defenders
- Created and posted 15 training videos for Odyssey users with 930 views
- 56 counties using the Guardianship Registry
- Over 81,000 protection orders created in the Protection Order Registry and sent electronically to the Indiana State Police
- Facilitated the first statewide report of Disproportionate Minority Data to the Office of Juvenile Justice and Delinquency Prevention

Appellate Court Technology

Indiana Supreme Court Appellate Court
Technology staff provides computer, network,
and related infrastructure services to more than
250 staff in the Indiana Supreme Court, Court
of Appeals, Tax Court, and the administrative
agencies of the Office of Judicial Administration.
Appellate Court Technology supports desktop
applications and enterprise applications
including: appellate e-filing and case
management; roll of attorneys; and education
tracking for judges, attorneys, and mediators.

Attorneys and parties e-filed 35,311 documents in the appellate courts in 2017, representing 970,539 pages of paper. The appellate courts issued over 2,300 opinions and 10,000 orders in 2017 via email through the appellate e-notice system.

Attorneys, judges, and mediators can use the Indiana Supreme Courts Portal to manage their records with the Roll of Attorneys and the Office of Admissions and Continuing Education. In 2017, attorneys submitted 1,805 requests for course accreditation and reported 12,479 CLE credit hours of course attendance through the portal.

Electronic Case Filing

E-filing began in earnest in July of 2015. The Indiana Supreme Court and the Court of Appeals began in early November that same year. The Tax Court started e-filing the first week of 2016. Work has been continuous since then with the majority of counties participating by the end of the 2017. In addition to the free E-Filing Service Provider offered by the Indiana Supreme Court, ten other providers serve over 24,000 registered users. Approximately 400,000 documents are e-filed each month through the Indiana E-Filing System.

INDIANA OFFICE OF COURT SERVICES

As part of the Court's reorganization, IOCS was created to carry out the combined duties, functions and powers of the Indiana Judicial Center, the Division of State Court Administration, and Interstate Compact-related duties under Indiana Code § 11-13-4.5 et seq.

IOCS is divided into four divisions:

- Judicial Branch Education
- Justice Services
- Legal Support and Statistics
- Programming and Projects

Judicial Branch Education

IOCS continues in our responsibility to ensure Indiana's citizens interact with well-trained judicial branch personnel. Our training program audience comprises a diverse group of justice system stakeholders.

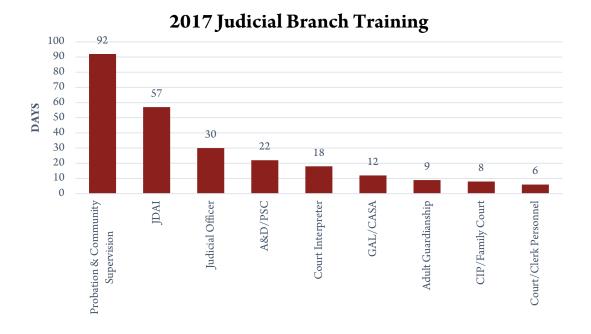
Attendees include:

- Probation and community supervision officers
- Juvenile justice and non-system stakeholders associated with Indiana's Juvenile Detention Alternative Initiative
- · Judicial officers
- Alcohol and drug court program (A&D) and problem-solving court directors, coordinators and staff

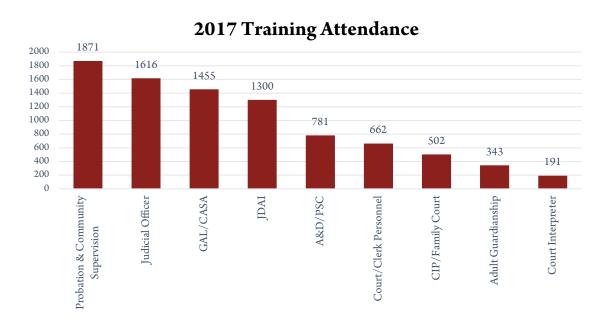
- Court interpreters
- Guardian ad litem/court-appointed special advocate (GAL/CASA) program directors, staff and volunteers
- Adult guardianship program directors, staff and volunteers
- Stakeholders associated with the Court Improvement Project and the Family Court Project
- Trial court and clerk personnel

The education curricula focus is on substantive knowledge and procedures as well as a variety of specific training modules. For example, in 2017 we provided over 690 justice system professionals with education on domestic and family violence to ensure judicial branch personnel understands the dynamics of domestic and family violence. IOCS training programs also emphasize skills application, new statutes, court and administrative rules, and technology to equip judicial branch personnel to perform their duties. The agency's in-person training is enhanced via distance web-based training opportunities. IOCS is working to implement an internet-based learning management system called the Indiana Courts Education Network. The Network will house distance education modules designed to supplement the agency's in-person training program.

In the calendar year 2017, IOCS staff arranged training activities for judicial branch personnel in the categories displayed in the following charts.



Cumulative attendance figures show a total attendance of over 8,700 justice system professionals factoring in all IOCS training programs. The chart below shows cumulative attendance in each training category.



Justice Services

The Justice Services Division assists trial courts in developing and implementing legal and evidence-based sentencing, dispositional, and supervision strategies administered through courts, probation departments, community corrections agencies, court administered alcohol and drug programs, and problem-solving courts. Here are highlights of some of the projects Justice Services oversees:

Grants and Scholarships

IOCS awarded the following in Justice Services related grants and scholarships:

• Pretrial Pilot Project grants: \$1.6M

Problem-Solving Court grants: \$432,362

Veterans Court grants: \$970,362

A&D Program grants: \$13,642

A&D Program training scholarships: \$8,273

Professional Certifications

IOCS issued 127 court-appointed probation officer certificates and 28 court substance abuse management specialist (CSAMS) certificates in 2017.

Program Certifications

IOCS conducted certification reviews of 12 adult drug courts, 9 veterans courts, 4 reentry courts, 2 mental health courts, and 1 family drug court.

Juvenile Detention Alternatives Initiative (JDAI)

IOCS provided training and support to the 31 JDAI counties and identified potential sites for expansion. In October 2017, the Indiana Department of Education joined the JDAI state executive team as a partner agency.

Comparing the 2017 JDAI site data to each site's data the year prior to joining the initiative, the sites reported:

- 59% decrease in admissions to secure detention – 57% for youth of color (YOC)
- 34% increase in average length of Stay 47% for YOC
- 45% decrease in average daily population 38% for YOC
- 48% decrease in commitments to IDOC 46% for YOC
- 47% decrease in felony petitions filed

Interstate Compact for Adult and Juvenile Offenders

Staff attended, assisted, and/or conducted:

- Indiana Prosecuting Attorneys Council Winter Conference
- 2017 Annual Business meeting for and Interstate Compact for Adult Offender Supervision (ICAOS) and Interstate Compact for Juveniles (ICJ)
- New rules training via Webex for both ICAOS and ICJ
- Compact Staff Training via Webex for ICAOS and ICJ
- Quarterly Midwest Region meetings for juveniles.
- Semiannual Midwest Region DCA Meeting
- · Midwest Region Meetings for adults
- Problem Solving Court Recertification Review
- Rewriting Problem-Solving Courts transfer policies
- Trainings for Probation Officers Annual Meeting

Legal Support and Statistics

Legal Support & Statistics provides legal research to judicial officers, circuit clerks, court and clerk staff, probation officers, Court Technology, and other court agencies.

In addition, this division

- publishes bench books/guides;
- provides staff support for Judicial Conference committees;
- provides concise weekly reports to judicial officers of decisions from the Indiana Supreme Court, Indiana Court of Appeals, 7th Circuit, and the Supreme Court of the United States;
- monitors the Indiana General Assembly and provides weekly updates to judicial officers during the legislative session;
- reviews county and district caseload allocation plans;
- processes requests for bulk or compiled court records;
- gathers quarterly and annual statistics on trial court and probation officer caseloads, court revenue collected, and expenditures made for trial courts and probation offices;
- assists local counties with publication of local rules and all amendments to them.

Data Collection and Statistical Reports Publication

IOCS is required by Indiana Code 33-24-6-3 and Indiana Administrative Rules 1 and 2 to collect caseload and fiscal data from all Indiana courts and probation departments. Once the information is compiled, IOCS publishes this information on the Indiana Supreme Court Website at **courts.in.gov**. This information is used by the Indiana Supreme Court and the

Indiana General Assembly for policy-making decisions. Local courts also use this information as a resource for management and budgeting choices. IOCS maintains a website that allows the public and media to see current and historical case filings, court revenue, and court expenditures at the state level, county level, and even for individual courts. The website also has the ability to display and print information in a graphic format. This site is available at public.courts.in.gov/icor.

Courts and probation departments submit their data electronically through INcite using the Indiana Courts Online Reporting application (ICOR). Before ICOR, courts submitted paper reports which IOCS staff keyed into a database to be analyzed and compiled into the *Indiana Judicial Service Report*.

Weighted Caseload Measures

Indiana's trial courts use a weighted caseload (WCL) measurement system as a uniform, statewide method for comparing trial court caseloads. Based on time studies and actual case file reviews, the WCL system ascribes relative "weights", measured in minutes, to each new case filed in Indiana's trial courts of record. The Indiana Supreme Court has defined, in Indiana Administrative Rule 8, 42 different case types that are used to designate new filings.

Periodically, Indiana performs a weighted caseload study to determine if the weight assigned to each case type is still an accurate representation of the amount of judicial time spent (in and out of the court room). In 2016 the Judicial Administration Committee published the results of the most recent study, called the Indiana Caseload Assessment Plan to Utilize Resources Efficiently (the CAPTURE report). CAPTURE, conducted by the National Center for State Courts (NCSC), reviewed all

case types and was the first review that included a thirty-day time study in which all trial court judicial officers (judges, magistrates, commissioners, and referees) in all 92 counties participated.

A WCL system provides a basis for relative comparison between the different case types and allows courts and court policy makers to determine the resources necessary to handle the courts' caseloads. Indiana Administrative Rule 1 requires courts of record to develop and implement caseload allocation plans to ensure an even distribution of judicial workload among the courts in the county.

The WCL system is used to evaluate new filings only. It allows courts to forecast the judicial resources that would be necessary to process the cases being filed in a particular court or county. It does not necessarily indicate how hard a particular court is working but indicates the size of the judicial "inventory" of cases that a court must resolve. Each April, IOCS publishes a Weighted Caseload Report for the previous calendar year on the Indiana Courts website.

Because the WCL system is based on statewide averages, it is important to keep in mind that it encompasses cases that are dismissed before any action is ever taken by a court, cases that are settled, cases that are reopened many times, and cases that may take weeks to try. It is also important to remember that averages cannot reflect specific local differences that may affect a particular county or court.

Weighted Caseload Summary

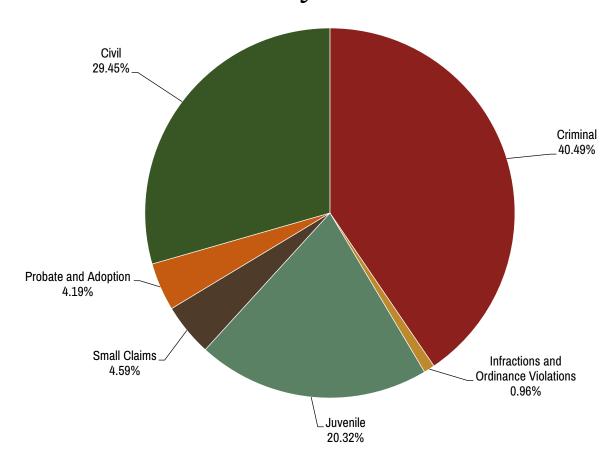
This chart reveals the importance of the weighted caseload measures, which reflect the judicial resources consumed by each category. Despite the 319,837 Infractions, 22,595 Ordinance Violations, and 144,960 Small Claims cases filed, these case categories consume relatively little judicial resources. In contrast, the smaller number of 219,998 civil and 258,801 criminal cases consume roughly 70 percent of total judicial resources in courts of record. Criminal cases represent 24 percent of all case filings and consume 40 percent of judicial resources.

To assist policy makers in accurately assessing need for additional judicial officers, IOCS prepares a report on the relative severity of judicial resources needed. The WCL system provides a tool for assessing the need for additional judges based on the number of cases being filed in each county. The "relative severity of need" concept provides a comparison of the need for new judges in each county. The accompanying chart shows a comparison on the "Need" (how many judicial officers are needed) and the "Have" (how many judicial officers exist) for the state of Indiana for a four-year period.

In 2017, the trial courts had a "Need" of 499 judicial officers but had only 464 judicial officers to serve that need. The utilization figures reflect the relationship between the number of available judicial officers and the number needed to handle the new cases.

A state utilization of 1.08 means that, on average, each judicial officer is handling new caseloads appropriate for 1.08 judges.

Allocation of Judicial Resources



Weighting Factors

The following chart contains the weighting factors (minutes) by case category from each of the study years:

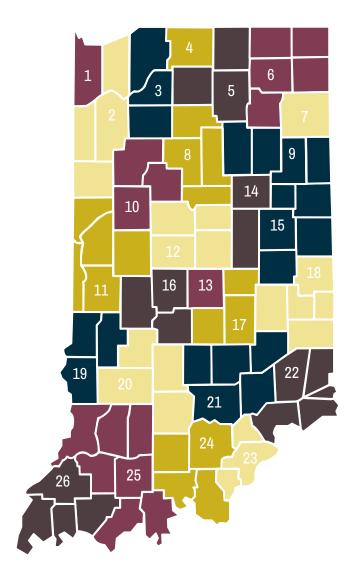
Case Category	Abbreviation	Minutes Assigned							
		1996	2002	2009	2016				
Capital Murder	LP DP	155	2,649	2,649	2,649				
Murder	MR	155	452	1,209	1,038				
A Felony	FA	155	420	359	359				
B Felony	FB	155	260	218	218				
C Felony	FC	155	210	211	211				
D Felony	FD	75	75	125	125				
Level 1 Felony	F1	**	**	**	679				
Level 2 Felony	F2	**	**	**	269				
Level 3 Felony	F3	**	**	**	232				
Level 4 Felony	F4	**	**	**	195				
Level 5 Felony	F5	**	**	**	149				
Level 6 Felony	F6	**	**	**	92				
Criminal Misdemeanor	СМ	40	40	40	39				
Post-Conviction Relief	PC	0	0	345	351				
Miscellaneous Criminal	MC	18	18	18	17				
Infractions	IF	3	2	2	1				
Ordinance Violations	OV	3	2	2	2				
Problem-Solving Court Referral	*	0	0	172	423				
Juvenile CHINS	JC	112	111	209	176				
Juvenile Delinquency	JD	62	60	60	91				
Juvenile Status	JS	38	58	58	17				
Juvenile Paternity	JP	106	82	82	146				
Juvenile Miscellaneous	JM	12	12	12	8				
Juvenile Termination of Parental Rights	JT	141	194	475	124				
Civil Plenary	PL CP	106	121	121	121				
Mortgage Foreclosures	MF	121	23	23	24				
Civil Collections	CC	121	26	26	16				
Civil Tort	CT	118	118	118	148				
Small Claims	SC	13	13	13	12				
Domestic Relations	DR	139	185	185	***				
Domestic Relations with Children	DC	***	***	***	259				
Domestic Relations No Children	DN	***	***	***	39				
Reciprocal Support	RS	31	31	31	37				
Mental Health	MH	37	37	37	21				
Adoption	AD	53	53	53	49				
Estate	ES, EU, EM	85	85	85	***				
Estate Supervised	ES	***	***	***	50				
Estate Unsupervised	EU	***	***	***	44				
Estate Miscellaneous	EM	***	***	***	9				
Guardianship	GU	93	93	93	93				
Trusts	TR	40	40	40	126				
Protective Orders	PO	34	37	37	28				
Civil Miscellaneous	MI	87	87	87	32				
Tax Sale	TS	***	***	***	128				
Tax Petition	TP	***	***	***	21				

^{*} A case type name and abbreviation were not given to problem solving court referrals. The number of problem solving court referrals is provided by each court in Part V, Line 7, of the Quarterly Case Status Report (QCSR).

^{**} Indiana's Level System was created under HEA 1006 and didn't go into effect until 7/1/14. ****Case type was created, and minutes were determined, as part of the 2016 CAPTURE study.

Weighted Caseloads by District

_		-	
District	Need	Have	Utilization
1	31.45	33.64	.93
2	14.93	14.90	1.00
3	11.24	12.00	.94
4	20.30	20.03	1.01
5	23.01	18.18	1.27
6	13.37	13.50	.99
7	28.59	23.01	1.24
8	15.82	13.60	1.16
9	8.34	8.20	1.02
10	14.42	13.46	1.07
11	7.71	7.40	1.04
12	20.72	17.32	1.20
13	86.37	82.41	1.05
14	16.67	15.38	1.08
15	15.25	16.60	.92
16	12.98	12.74	1.02
17	16.19	14.52	1.12
18	10.86	12.51	.87
19	16.31	13.76	1.19
20	17.17	19.30	.89
21	16.23	14.53	1.12
22	9.83	9.00	1.09
23	20.44	15.02	1.36
24	7.54	7.60	.99
25	14.33	12.80	1.12
26	28.21	23.00	1.23



2017 Weighted Caseload Measures

					2017			2016			2015		
County	Code	Court		Need	Have	Util	Need	Have	Util	Need	Have	Util	Note
Adams	01C01	Circuit Court		1.05	1.00	1.05	0.96	1.00	0.96	1.10	1.00	1.10	
	01D01	Superior Court		0.91	1.00	0.91	0.95	1.00	0.95	0.91	1.00	0.91	1
			Total	1.96	2.00	0.98	1.91	2.00	0.95	2.01	2.00	1.00	
Allen	02C01	Circuit Court		3.61	3.00	1.20	4.10	3.00	1.37	3.53	3.00	1.18	1
	02D01	Superior Court 1		2.01	2.00	1.01	2.12	2.00	1.06	2.42	2.00	1.21	
	02D02	Superior Court 2		2.13	2.00	1.06	2.10	2.00	1.05	2.38	2.00	1.19	
	02D03	Superior Court 3		2.19	2.00	1.09	2.08	2.00	1.04	2.38	2.00	1.19	
	02D04	Superior Court 4		2.48	2.00	1.24	2.36	2.00	1.18	2.63	2.00	1.31	
	02D05	Superior Court 5		3.34	2.00	1.67	2.96	2.00	1.48	2.95	2.00	1.48	1
	02D06	Superior Court 6		2.86	2.00	1.43	2.79	2.00	1.39	2.81	2.00	1.41	1
	02D07	Superior Court 7		3.75	3.00	1.25	4.47	3.00	1.49	4.96	3.00	1.65	
	02D08	Superior Court 8		3.94	3.00	1.31	3.60	3.00	1.20	3.56	3.00	1.19	
	02D09	Superior Court 9		2.28	2.00	1.14	2.09	2.00	1.04	2.40	2.00	1.20	
			Total	28.59	23.01	1.24	28.68	23.01	1.25	30.03	23.00	1.31	
Bartholomew	03C01	Circuit Court		1.71	2.01	0.85	2.05	2.00	1.02	2.01	1.16	1.73	1
	03D01	Superior Court 1		1.41	1.07	1.33	1.56	1.07	1.47	1.46	1.07	1.37	1
	03D02	Superior Court 2		2.24	2.05	1.09	2.79	2.05	1.36	2.65	2.05	1.29	
			Total	5.36	5.13	1.05	6.40	5.12	1.25	6.12	4.28	1.43	
Benton	04C01	Circuit Court		0.50	1.00	0.50	0.57	1.00	0.57	0.57	1.00	0.57	
			Total	0.50	1.00	0.50	0.57	1.00	0.57	0.57	1.00	0.57	
Blackford	05C01	Circuit Court		0.48	1.00	0.48	0.44	1.00	0.44	0.53	1.00	0.53	
	05D01	Superior Court		0.34	1.00	0.34	0.35	1.00	0.35	0.39	1.00	0.39	
			Total	0.82	2.00	0.41	0.79	2.00	0.40	0.92	2.00	0.46	
Boone	06C01	Circuit Court		2.31	2.00	1.15	2.48	2.00	1.24	1.89	2.00	0.95	
	06D01	Superior Court 1		1.14	1.00	1.14	1.06	1.00	1.06	1.13	1.00	1.13	2
	06D02	Superior Court 2		1.25	1.22	1.02	1.00	1.22	0.82	0.91	1.20	0.76	
			Total	4.69	4.22	1.11	4.54	4.22	1.08	3.93	4.20	0.94	
Brown	07C01	Circuit Court		1.14	2.00	0.57	1.03	2.00	0.52	0.84	2.00	0.42	
			Total	1.14	2.00	0.57	1.03	2.00	0.52	0.84	2.00	0.42	
Carroll	08C01	Circuit Court		0.56	1.00	0.56	0.64	1.00	0.64	0.64	1.00	0.64	
	08D01	Superior Court		0.62	1.00	0.62	0.58	1.00	0.58	0.74	1.00	0.74	
			Total	1.18	2.00	0.59	1.22	2.00	0.61	1.38	2.00	0.69	
	09C01	Circuit Court		1.21	1.00	1.21	1.08	1.00	1.08	1.25	1.00	1.25	
Cass	09D01	Superior Court 1		1.01	1.00	1.01	0.81	1.00	0.81	1.07	1.00	1.07	
	09D02	Superior Court 2		1.25	1.00	1.25	1.13	1.00	1.13	1.49	1.00	1.49	

				2017			2016			2015			
County	Code	Court		Need	Have	Util	Need	Have	Util	Need	Have	Util	Note
			Total	3.48	3.00	1.16	3.01	3.00	1.00	3.81	3.00	1.27	
Clark	10C01	Circuit Court 1		2.32	2.00	1.16	2.12	1.50	1.42	2.20	1.50	1.47	
	10C02	Circuit Court 2		2.93	2.00	1.47	3.02	2.50	1.21	3.31	2.50	1.32	
	10C03	Circuit Court 3		3.39	2.00	1.69	3.35	1.50	2.23	3.35	1.50	2.23	
	10C04	Circuit Court 4		2.43	2.00	1.21	2.57	1.50	1.72	2.61	1.50	1.74	1
			Total	11.06	8.00	1.38	11.07	7.00	1.58	11.46	7.00	1.64	
Clay	11C01	Circuit Court		1.17	1.00	1.17	1.08	1.00	1.08	1.22	1.00	1.22	
	11D01	Superior Court		0.90	1.00	0.90	0.86	1.00	0.86	0.97	1.00	0.97	
			Total	2.07	2.00	1.04	1.94	2.00	0.97	2.19	2.00	1.09	
Clinton	12C01	Circuit Court		1.53	1.00	1.53	1.44	1.00	1.44	1.64	1.00	1.64	
	12D01	Superior Court		1.03	1.00	1.03	0.91	1.00	0.91	1.05	1.00	1.05	
			Total	2.57	2.00	1.28	2.35	2.00	1.18	2.69	2.00	1.34	
Crawford	13C01	Circuit Court		1.03	1.20	0.85	1.07	1.20	0.89	1.03	1.20	0.86	
			Total	1.03	1.20	0.85	1.07	1.20	0.89	1.03	1.20	0.86	
Daviess	14C01	Circuit Court		1.04	1.30	0.80	1.24	1.30	0.95	1.19	1.30	0.92	
	14D01	Superior Court		1.36	1.00	1.36	1.25	1.00	1.25	1.36	1.00	1.36	
			Total	2.40	2.30	1.04	2.49	2.30	1.08	2.56	2.30	1.11	
Dearborn	15C01	Circuit Court		1.70	1.50	1.13	1.62	1.50	1.08	1.60	1.50	1.07	4
	15D01	Superior Court 1		1.04	1.00	1.04	0.95	1.00	0.95	1.00	1.00	1.00	1
	15D02	Superior Court 2		1.01	1.00	1.01	0.99	1.00	0.99	1.16	1.00	1.16	
			Total	3.75	3.50	1.07	3.56	3.50	1.02	3.76	3.50	1.07	
Decatur	16C01	Circuit Court		1.65	1.00	1.65	1.59	1.00	1.59	1.45	1.00	1.45	
	16D01	Superior Court		1.25	1.00	1.25	0.95	1.00	0.95	0.98	1.00	0.98	1
			Total	2.91	2.00	1.45	2.54	2.00	1.27	2.44	2.00	1.22	
DeKalb	17C01	Circuit Court		1.05	1.00	1.05	1.30	1.00	1.30	1.19	1.00	1.19	
	17D01	Superior Court 1		1.38	1.00	1.38	1.11	1.00	1.11	1.30	1.00	1.30	
	17D02	Superior Court 2		0.92	1.00	0.92	1.02	1.00	1.02	1.10	1.00	1.10	
			Total	3.36	3.00	1.12	3.43	3.00	1.14	3.59	3.00	1.20	
Delaware	18C01	Circuit Court 1		1.25	1.12	1.11	1.19	1.12	1.06	1.52	1.25	1.22	
	18C02	Circuit Court 2		2.68	2.52	1.06	2.49	2.52	0.99	2.44	1.99	1.22	1
	18C03	Circuit Court 3		1.20	1.12	1.07	1.22	1.12	1.09	1.46	1.25	1.17	
	18C04	Circuit Court 4		1.27	1.00	1.27	1.19	1.00	1.19	1.36	1.25	1.09	1
	18C05	Circuit Court 5		1.20	1.24	0.97	1.20	1.24	0.96	1.41	1.25	1.13	
			Total	7.60	7.00	1.09	7.28	7.00	1.04	8.19	6.99	1.17	
Dubois	19C01	Circuit Court		1.69	1.00	1.69	1.71	1.00	1.71	1.65	1.00	0 1.47 0 1.32 0 2.23 0 1.64 0 1.22 0 0.97 0 1.09 0 1.64 0 1.34 0 0.86 0 0.86 0 0.92 0 1.36 0 1.07 0 1.00 0 1.16 0 1.45 0 0.98 0 1.22 0 1.19 0 1.30 0 1.20 5 1.22 9 1.22 5 1.17 5 1.09 5 1.13 9 1.17 0 1.06	
	19D01	Superior Court		1.13	1.00	1.13	1.02	1.00	1.02	1.06	1.00	1.06	1
			Total	2.82	2.00	1.41	2.74	2.00	1.37	2.71	2.00	1.35	

					2017			2016			2015		
County	Code	Court		Need	Have	Util	Need	Have	Util	Need	Have	Util	Note
Elkhart	20C01	Circuit Court		3.07	2.00	1.53	2.75	2.00	1.38	2.71	2.00	1.36	
	20D01	Superior Court 1		2.20	2.40	0.92	2.41	2.00	1.20	2.39	1.50	1.59	
	20D02	Superior Court 2		1.34	1.20	1.11	1.58	1.20	1.32	1.52	1.20	1.26	
	20D03	Superior Court 3		1.05	1.08	0.97	1.14	1.08	1.06	1.43	1.08	1.32	
	20D04	Superior Court 4		1.50	1.02	1.47	1.30	1.02	1.27	1.34	1.02	1.32	1
	20D05	Superior Court 5		1.84	1.43	1.29	1.67	1.43	1.17	1.89	1.43	1.32	
	20D06	Superior Court 6		3.00	2.05	1.46	2.86	2.05	1.39	2.74	2.05	1.33	
			Total	13.99	11.18	1.25	13.70	10.78	1.27	14.02	10.28	1.36	
Fayette	21C01	Circuit Court		1.19	1.00	1.19	1.13	1.00	1.13	1.24	1.00	1.24	
	21D01	Superior Court		1.16	1.00	1.16	1.08	1.00	1.08	1.34	1.00	1.34	1
			Total	2.35	2.00	1.18	2.21	2.00	1.11	2.59	2.00	1.29	
Floyd	22C01	Circuit Court		2.03	1.40	1.45	2.02	1.40	1.44	2.09	1.40	1.49	
	22D01	Superior Court 1		1.54	1.10	1.40	1.11	1.10	1.01	1.31	1.10	1.19	
	22D02	Superior Court 2		1.57	1.20	1.30	1.70	1.20	1.42	1.78	1.20	1.49	
	22D03	Superior Court 3		1.29	1.20	1.08	1.21	1.20	1.01	1.24	1.20	1.04	1
			Total	6.42	4.90	1.31	6.04	4.90	1.23	6.43	4.90	1.31	
Fountain	23C01	Circuit Court		1.23	1.40	0.88	1.13	1.40	0.81	1.25	1.40	0.90	
			Total	1.23	1.40	0.88	1.13	1.40	0.81	1.25	1.40	0.90	
Franklin	24C01	Circuit Court 1		0.55	1.00	0.55	0.54	1.00	0.54	0.69	1.00	0.69	
	24C02	Circuit Court 2		0.62	1.00	0.62	0.67	1.00	0.67	0.74	1.00	0.74	
			Total	1.18	2.00	0.59	1.21	2.00	0.61	1.44	2.00	0.72	
Fulton	25C01	Circuit Court		0.95	1.00	0.95	1.15	1.00	1.15	1.14	1.00	1.14	
	25D01	Superior Court		0.74	1.00	0.74	0.62	1.00	0.62	0.73	1.00	0.73	
			Total	1.69	2.00	0.85	1.78	2.00	0.89	1.87	2.00	0.93	
Gibson	26C01	Circuit Court		1.44	1.00	1.44	1.38	1.00	1.38	1.30	1.00	1.30	
	26D01	Superior Court		1.04	1.00	1.04	1.37	1.00	1.37	1.46	1.00	1.46	1
			Total	2.48	2.00	1.24	2.75	2.00	1.38	2.76	2.00	1.38	
Grant	27C01	Circuit Court		1.54	1.10	1.40	0.98	1.10	0.89	1.25	1.10	1.14	1
	27D01	Superior Court 1		1.01	1.10	0.92	1.24	1.10	1.12	1.50	1.10	1.36	1
	27D02	Superior Court 2		2.09	1.80	1.16	2.11	1.80	1.17	1.79	1.80	0.99	1
	27D03	Superior Court 3		1.01	1.00	1.01	0.83	1.00	0.83	0.86	1.00	0.86	
			Total	5.65	5.00	0.89	5.15	5.00	0.97	5.39	5.00	0.93	
Greene	28C01	Circuit Court		1.08	1.50	0.72	1.17	1.50	0.78	1.35	1.50	0.90	
	28D01	Superior Court		1.05	1.50	0.70	1.21	1.50	0.81	1.15	1.50	0.77	1
			Total	2.13	3.00	0.71	2.38	3.00	0.79	2.51	3.00	0.84	
Hamilton	29C01	Circuit Court		1.92	1.51	1.27	1.96	1.51	1.30	2.01	1.51	1.33	
	29D01	Superior Court 1		2.47	1.82	1.36	2.31	1.82	1.27	2.50	1.82	1.37	

					2017			2016			2015		
County	Code	Court		Need	Have	Util	Need	Have	Util	Need	Have	Util	Note
	29D02	Superior Court 2		1.39	1.21	1.15	1.54	1.21	1.27	1.40	1.21	1.15	
	29D03	Superior Court 3		2.10	1.45	1.45	2.02	1.45	1.40	2.06	1.45	1.42	1
	29D04	Superior Court 4		1.59	1.39	1.15	1.74	1.39	1.25	1.86	1.39	1.34	
	29D05	Superior Court 5		1.65	1.38	1.20	1.66	1.38	1.20	1.85	1.38	1.34	
	29D06	Superior Court 6		1.30	1.24	1.05	1.52	1.24	1.23	1.61	1.24	1.30	1
			Total	12.43	10.00	1.24	12.77	10.00	1.28	13.27	10.00	1.33	
Hancock	30C01	Circuit Court		1.64	1.00	1.64	1.80	1.30	1.39	1.74	1.30	1.34	1
	30D01	Superior Court 1		1.48	1.32	1.12	1.71	1.32	1.29	1.75	1.32	1.32	
	30D02	Superior Court 2		1.43	1.30	1.10	0.98	1.30	0.76	1.13	1.30	0.87	
			Total	4.55	3.62	1.26	4.49	3.92	1.15	4.61	3.92	1.18	
Harrison	31C01	Circuit Court		1.22	1.40	0.87	1.23	1.40	0.88	1.40	1.40	1.00	
	31D01	Superior Court		1.28	1.00	1.28	1.14	1.00	1.14	1.23	1.00	1.23	1
			Total	2.50	2.40	1.04	2.37	2.40	0.99	2.63	2.40	1.10	
Hendricks	32C01	Circuit Court		1.20	1.10	1.10	1.22	1.00	1.22	1.18	1.00	1.18	
	32D01	Superior Court 1		1.37	1.30	1.05	1.16	1.40	0.83	1.39	1.40	0.99	
	32D02	Superior Court 2		1.36	1.45	0.94	1.37	1.40	0.98	1.23	1.40	0.88	
	32D03	Superior Court 3		1.50	1.20	1.25	1.74	1.40	1.24	1.78	1.40	1.27	
	32D04	Superior Court 4		1.26	1.45	0.87	1.35	1.40	0.97	1.32	1.40	0.95	1
	32D05	Superior Court 5		1.44	1.50	0.96	1.40	1.40	1.00	1.53	1.40	1.42 1.34 1.34 1.30 1.33 1.34 1.32 0.87 1.18 1.00 1.23 1.10 1.18 0.99 0.88 1.27 0.95 1.09 1.06 1.25 0.91 1.33 1.15 1.88 1.42 1.37 1.46 1.20 1.51 0.93 1.08 1.00 1.59 1.22 0.95	
			Total	8.13	8.00	1.02	8.24	8.00	1.03	8.44	8.00	1.06	
Henry	33C01	Circuit Court 1		1.41	1.30	1.08	1.42	1.30	1.10	1.62	1.30	1.25	
	33C02	Circuit Court 2		1.43	1.30	1.10	1.33	1.30	1.02	1.19	1.30	0.91	1
	33C03	Circuit Court 3		1.09	1.00	1.09	0.91	1.00	0.91	1.33	1.00	1.33	
			Total	3.93	3.60	1.09	3.67	3.60	1.02	4.14	3.60	1.15	
Howard	34C01	Circuit Court		2.57	1.60	1.60	2.99	1.60	1.87	3.01	1.60	1.88	1
	34D01	Superior Court 1		1.58	1.00	1.58	1.68	1.00	1.68	1.42	1.00	1.42	1
	34D02	Superior Court 2		1.18	1.00	1.18	1.29	1.00	1.29	1.37	1.00	1.37	1
	34D03	Superior Court 3		1.27	1.00	1.27	1.46	1.00	1.46	1.46	1.00	1.46	
	34D04	Superior Court 4		1.06	1.00	1.06	1.17	1.00	1.17	1.20	1.00	1.20	
		•	Total	7.66	5.60	1.37	8.60	5.60	1.54	8.45	5.60	1.51	
Huntington	35C01	Circuit Court		1.04	1.00	1.04	0.99	1.40	0.71	1.30	1.40	0.93	
	35D01	Superior Court		1.32	1.20	1.10	1.27	1.60	0.79	1.51	1.40	1.08	1
			Total	2.36	2.20	1.07	2.26	3.00	0.75	2.81	2.80	1.00	
Jackson	36C01	Circuit Court		1.36	1.00	1.36	1.25	1.00	1.25	1.59	1.00	1.59	1
	36D01	Superior Court 1		1.05	1.00	1.05	1.09	1.00	1.09	1.22	1.00	1.22	
	36D02	Superior Court 2		1.28	1.40	0.91	1.37	1.40	0.98	1.33	1.40	0.95	
			Total	3.68	3.40	1.08	3.71	3.40	1.09	4.13	3.40	1.22	

				2017			2016			2015		
County	Code	Court	Need	Have	Util	Need	Have	Util	Need	Have	Util	Note
Jasper	37C01	Circuit Court	1.24	1.00	1.24	1.31	1.00	1.31	1.42	1.00	1.42	
	37D01	Superior Court	0.99	1.00	0.99	0.89	1.00	0.89	0.96	1.00	0.96	
		Total	2.23	2.00	1.11	2.20	2.00	1.10	2.37	2.00	1.19	
Jay	38C01	Circuit Court	0.62	1.00	0.62	0.81	1.00	0.81	0.90	1.00	0.90	
	38D01	Superior Court	0.61	1.00	0.61	0.59	1.00	0.59	0.70	1.00	0.70	
		Total	1.22	2.00	0.61	1.40	2.00	0.70	1.60	2.00	0.80	
Jefferson	39C01	Circuit Court	1.59	1.00	1.59	1.70	1.00	1.70	1.46	1.00	1.46	
	39D01	Superior Court	1.35	1.00	1.35	1.17	1.00	1.17	1.41	1.00	1.41	1
		Total	2.95	2.00	1.47	2.87	2.00	1.43	2.88	2.00	1.44	
Jennings	40C01	Circuit Court	1.68	1.00	1.68	1.44	1.00	1.44	1.68	1.00	1.68	
	40D01	Superior Court	1.45	1.00	1.45	1.41	1.00	1.41	1.34	1.00	1.34	
		Total	3.13	2.00	1.57	2.86	2.00	1.43	3.02	2.00	1.51	
Johnson	41C01	Circuit Court	2.66	2.20	1.21	2.77	2.20	1.26	2.49	2.20	1.13	
	41D01	Superior Court 1	1.15	1.20	0.96	1.18	1.20	0.98	1.41	1.20	1.18	
	41D02	Superior Court 2	1.19	1.20	0.99	1.26	1.20	1.05	1.23	1.20	1.03	
	41D03	Superior Court 3	1.26	1.20	1.05	1.32	1.20	1.10	1.55	1.20	1.29	
	41D04	Superior Court 4	1.27	1.20	1.06	1.38	1.20	1.15	1.38	1.00	1.38	
		Total	7.52	7.00	1.07	7.92	7.00	1.13	8.07	6.80	1.19	
Knox	42C01	Circuit Court	1.21	1.00	1.21	1.19	1.00	1.19	1.59	1.00	1.59	
	42D01	Superior Court 1	1.42	1.00	1.42	1.45	1.00	1.45	1.74	1.00	1.74	
	42D02	Superior Court 2	0.87	1.00	0.87	1.11	1.00	1.11	1.19	1.00	1.19	1
		Total	3.49	3.00	1.16	3.75	3.00	1.25	4.51	3.00	1.50	
Kosciusko	43C01	Circuit Court	1.40	1.00	1.40	1.31	1.00	1.31	1.56	1.00	1.56	1
	43D01	Superior Court 1	1.93	1.00	1.93	1.81	1.00	1.81	1.79	1.00	1.79	
	43D02	Superior Court 2	0.95	1.00	0.95	0.99	1.00	0.99	1.16	1.00	1.16	
	43D03	Superior Court 3	1.06	1.00	1.06	1.09	1.00	1.09	1.45	1.00	1.45	
		Total	5.35	4.00	1.34	5.20	4.00	1.30	5.96	4.00	1.49	
LaGrange	44C01	Circuit Court	0.98	1.00	0.98	0.92	1.00	0.92	1.13	1.00	1.13	
	44D01	Superior Court	0.95	1.00	0.95	0.86	1.00	0.86	1.14	1.00	1.14	1
		Total	1.93	2.00	0.96	1.78	2.00	0.89	2.27	2.00	1.14	
Lake	45C01	Circuit Court	3.90	3.40	1.15	3.87	3.40	1.14	4.40	3.40	1.46 1.41 1.44 1.68 1.34 1.51 1.13 1.18 1.03 1.29 1.38 1.19 1.59 1.74 1.19 1.50 1.56 1.79 1.16 1.45 1.49 1.13 1.14 1.14 1.29 0.68 1.12 0.76 0.95	
	45D01	Superior Court, Civil 1	0.73	1.00	0.73	0.70	1.00	0.70	0.68	1.00	0.68	
	45D02	Superior Court, Civil 2	0.85	1.00	0.85	0.83	1.00	0.83	1.12	1.00	1.12	
	45D03	Superior Court, Civil 3	1.27	2.00	0.64	1.78	2.00	0.89	2.28	3.00	0.76	
	45D04	Superior Court, Civil 4	1.02	1.00	1.02	0.88	1.20	0.74	1.14	1.20	0.95	
	45D05	Superior Court, Civil 5	1.46	2.00	0.73	1.34	2.00	0.67	0.79	1.00	0.79	
	45D06	Superior Court, Juv. Div.	7.22	7.50	0.96	7.90	7.50	1.05	8.32	7.50	1.11	

				2017			2016			2015		
County	Code	Court	Need	Have	Util	Need	Have	Util	Need	Have	Util	Note
	45D07	Superior Court, County 1	1.68	2.00	0.84	1.53	2.00	0.76	1.78	2.00	0.89	
	45D08	Superior Court, County 2	2.43	2.00	1.22	2.25	2.00	1.12	2.50	2.00	1.25	
	45D09	Superior Court, County 3	2.60	2.44	1.07	2.12	2.44	0.87	2.18	2.60	0.84	1
	45D10	Superior Court, Civil 6	0.89	1.00	0.89	0.89	1.00	0.89	0.83	1.00	0.83	
	45D11	Superior Court, Civil 7	0.98	1.00	0.98	0.91	1.00	0.91	0.82	1.00	0.82	
	45D12	Superior Court, County 4	1.30	1.30	1.00	1.13	1.30	0.87	1.19	1.30	0.92	
	45G01	Superior Court, Crim 1	1.45	1.50	0.97	1.47	1.50	0.98	1.42	1.50	0.94	1
	45G02	Superior Court, Crim 2	1.21	1.50	0.81	1.11	1.50	0.74	1.27	1.50	0.84	
	45G03	Superior Court, Crim 3	1.20	1.50	0.80	1.16	1.50	0.78	1.33	1.50	0.89	
	45G04	Superior Court, Crim 4	1.26	1.50	0.84	1.19	1.50	0.80	1.35	1.50	0.90	
		Total	31.45	33.64	0.93	31.07	33.84	0.92	33.41	34.00	0.98	
LaPorte	46C01	Circuit Court	2.95	3.00	0.98	4.06	3.00	1.35	4.42	3.00	1.47	
	46D01	Superior Court 1	1.27	1.00	1.27	1.26	1.00	1.26	1.30	1.00	0.89 1.25 0.84 0.83 0.82 0.92 0.94 0.84 0.89 0.90	
	46D02	Superior Court 2	1.32	1.00	1.32	1.33	1.00	1.33	1.27	1.00	1.27	1
	46D03	Superior Court 3	1.04	1.00	1.04	1.05	1.00	1.05	1.36	1.00	1.36	1
	46D04	Superior Court 4	2.10	2.00	1.05	1.78	2.00	0.89	2.02	2.00	1.01	1
		Total	8.68	8.00	1.08	9.49	8.00	1.19	10.36	8.00	0.82 0.92 0.94 0.84 0.89 0.90 0.98 1.47 1.30 1.27 1.36 1.01 1.30 0.82 0.99 1.05 0.92 1.27 2.05 1.51 1.03 1.08 1.07 1.35 0.85 0.82 0.96	
Lawrence	47C01	Circuit Court	1.82	2.00	0.91	1.64	2.00	0.82	1.65	2.00	0.82	1
	47D01	Superior Court 1	0.95	1.00	0.95	0.65	1.00	0.65	0.99	1.00	0.99	1
	47D02	Superior Court 2	1.36	1.00	1.36	1.02	1.00	1.02	1.05	1.00	1.05	1
		Total	4.13	4.00	1.03	3.31	4.00	0.83	3.69	4.00	0.92	
Madison	48C01	Circuit Court 1	2.14	1.89	1.13	2.11	1.60	1.32	2.03	1.60	1.27	1
	48C02	Circuit Court 2	3.17	2.11	1.50	3.61	1.80	2.00	3.29	1.60	2.05	
	48C03	Circuit Court 3	1.73	1.68	1.03	1.70	1.55	1.10	2.34	1.55	1.51	
	48C04	Circuit Court 4	1.70	1.50	1.13	1.72	1.40	1.23	1.34	1.30	1.03	
	48C05	Circuit Court 5	1.51	1.36	1.11	1.38	1.20	1.15	1.52	1.40	1.08	
	48C06	Circuit Court 6	1.47	1.83	0.80	1.63	1.76	0.93	1.78	1.66	1.07	
		Total	11.72	10.38	1.13	12.15	9.31	1.31	12.28	9.11	1.35	
Marion	49C01	Circuit Court	4.85	8.00	0.61	6.31	8.00	0.79	5.96	7.00	0.85	
Manon	49D01	Superior, Civil 1	1.48	1.80	0.82	1.73	1.80	0.96	1.48	1.80	0.82	
	49D02	Superior, Civil 2	1.63	2.70	0.60	1.90	2.70	0.70	1.73	1.80	0.96	
	49D03	Superior, Civil 3	1.67	1.80	0.93	1.94	1.80	1.08	1.79	1.80	1.00	
	49D04	Superior, Civil 4	1.84	1.90	0.97	2.18	1.90	1.14	1.84	1.90	0.97	
	49D05	Superior, Civil 5	1.62	2.10	0.77	1.90	2.10	0.90	1.62	1.80	0.90	
	49D06	Superior, Civil 6	1.81	1.70	1.06	2.06	1.70	1.21	1.97	1.70	1.16	
	49D07	Superior, Civil 7	1.61	1.70	0.95	1.83	1.70	1.08	1.73	1.80	0.96	
	49D08	Superior, Probate	3.24	2.00	1.62	2.94	3.01	0.98	4.22	3.01	1.40	

				2017			2016			2015		
County	Code	Court	Need	Have	Util	Need	Have	Util	Need	Have	Util	Note
	49D09	Superior, Juv. Div.	16.44	11.80	1.39	17.56	11.00	1.60	17.38	11.00	1.58	1
	49D10	Superior, Civil 10	1.76	1.80	0.98	2.00	1.80	1.11	1.87	1.80	1.04	
	49D11	Superior, Civil 11	1.70	1.70	1.00	1.97	1.70	1.16	1.84	1.70	1.08	
	49D12	Superior, Civil 12	1.69	1.90	0.89	2.12	1.90	1.11	1.89	1.90	1.00	
	49D13	Superior, Civil 13	1.59	1.70	0.94	1.92	1.70	1.13	1.86	1.80	1.04	
	49D14	Superior, Civil 14	1.61	1.69	0.95	1.93	1.69	1.14	1.89	1.69	1.11	
	49G01	Superior, Criminal 1	1.51	1.83	0.82	1.61	1.67	0.96	1.81	1.63	1.12	
	49G02	Superior, Criminal 2	1.60	2.01	0.80	1.63	1.68	0.97	1.69	1.68	1.01	
	49G03	Superior, Criminal 3	1.62	2.17	0.75	1.70	1.67	1.02	1.81	1.67	1.08	
	49G04	Superior, Criminal 4	1.60	2.58	0.62	1.62	1.68	0.96	1.65	1.68	0.98	
	49G05	Superior, Criminal 5	1.63	1.74	0.94	1.71	1.68	1.02	1.84	1.08	1.70	
	49G06	Superior, Criminal 6	1.65	1.74	0.95	1.66	1.66	1.00	1.78	1.58	1.13	
	49G07	Superior, Criminal 7	1.14	1.44	0.79	1.15	1.34	0.86	1.13	1.37	0.83	
	49G08	Superior, Criminal 8	2.13	1.67	1.28	1.84	1.65	1.11	1.09	1.47	0.74	1
	49G09	Superior, Criminal 9	1.70	1.57	1.09	2.56	1.37	1.87	1.70	1.37	1.24	
	49G10	Superior, Criminal 10	1.13	1.32	0.85	1.12	1.37	0.82	1.09	1.17	0.93	
	49G12	Superior, Criminal 12	1.16	1.14	1.02	1.34	1.37	0.98	0.83	1.53	0.54	1
	49G13	Superior, Crim 13, Traff.	3.99	1.29	3.09	4.17	1.05	3.96	5.46	1.07	5.09	
	49G14	Superior, Criminal 14	3.23	2.34	1.38	4.16	2.27	1.83	3.10	2.37	1.31	1
	49G15	Superior, Criminal 15	1.69	1.57	1.08	1.43	1.47	0.97	1.70	1.45	1.17	
	49G16	Superior, Criminal 16	2.21	1.87	1.18	1.91	1.67	1.14	1.97	1.47	1.34	
	49G17	Superior, Criminal 17	2.19	1.85	1.19	1.89	1.67	1.13	1.98	1.67	1.18	
	49G18	Superior, Criminal 18	1.60	1.42	1.13	1.38	1.37	1.01	1.68	1.07	1.57	
	49G19	Superior, Criminal 19	1.12	1.34	0.84	1.10	1.47	0.75	1.08	1.47	0.74	
	49G20	Superior, Criminal 20	2.79	2.14	1.30	3.03	2.07	1.46	5.28	3.37	1.57	
	49G21	Superior, Criminal 21	2.74	2.14	1.28	2.72	2.17	1.25	1.65	1.80	0.92	
	49G24	Superior, Criminal 24	1.55	1.44	1.07	1.35	1.37	0.98	1.62	1.37	1.18	
	49G25	Superior, Criminal 25	1.84	1.52	1.21	1.47	1.37	1.07	1.64	1.37	1.20	
		Total	86.37	82.41	1.05	92.85	79.63	1.17	92.66	77.24	1.20	
Marshall	50C01	Circuit Court	1.11	1.00	1.11	1.04	1.00	1.04	1.25	1.00	1.25	
	50D01	Superior Court 1	1.04	1.00	1.04	1.01	1.00	1.01	1.20	1.00	1.20	
	50D02	Superior Court 2	1.52	1.00	1.52	1.30	1.00	1.30	1.39	1.00	1.39	
		Total	3.68	3.00	1.23	3.35	3.00	1.12	3.83	3.00	1.28	
Martin	51C01	Circuit Court	0.87	1.00	0.87	0.81	1.00	0.81	0.90	1.00	0.90	
		Total	0.87	1.00	0.87	0.81	1.00	0.81	0.90	1.00	0.90	
Miami	52C01	Circuit Court	0.81	1.00	0.81	0.82	1.00	0.82	0.92	1.00	0.92	
	52D01	Superior Court 1	1.11	1.00	1.11	0.95	1.00	0.95	1.23	1.00	1.23	

					2017			2016			2015		
County	Code	Court		Need	Have	Util	Need	Have	Util	Need	Have	Util	Note
	52D02	Superior Court 2		1.08	1.00	1.08	1.03	1.00	1.03	1.21	1.00	1.21	
			Total	3.00	3.00	1.00	2.80	3.00	0.93	3.37	3.00	1.12	
Monroe	53C01	Circuit Court 1		0.57	1.02	0.56	0.72	1.04	0.69	1.00	1.04	0.96	
	53C02	Circuit Court 2		1.19	1.14	1.05	0.99	1.09	0.91	1.16	1.09	1.06	
	53C03	Circuit Court 3		1.10	1.10	1.00	0.94	1.06	0.88	1.14	1.08	1.05	1
	53C04	Circuit Court 4		0.93	1.02	0.91	0.82	1.02	0.81	0.90	1.04	0.86	
	53C05	Circuit Court 5		1.18	1.19	0.99	1.10	1.04	1.05	1.16	1.09	1.06	1
	53C06	Circuit Court 6		0.88	1.06	0.83	0.97	1.04	0.94	1.04	1.04	1.00	
	53C07	Circuit Court 7		1.31	1.35	0.97	1.71	1.60	1.07	1.73	1.50	1.15	
	53C08	Circuit Court 8		0.86	1.02	0.84	0.75	1.02	0.73	0.89	1.04	0.86	
	53C09	Circuit Court 9		1.10	1.10	1.00	0.98	1.09	0.89	1.10	1.08	1.02	
			Total	9.12	10.00	0.91	8.97	10.00	0.90	10.12	10.00	1.01	
Montgomery	54C01	Circuit Court		1.13	1.00	1.13	1.13	1.00	1.13	1.38	1.00	1.38	
	54D01	Superior Court 1		1.20	1.00	1.20	0.76	1.00	0.76	0.97	1.00	0.97	1
	54D02	Superior Court 2		0.91	1.00	0.91	1.07	1.00	1.07	1.05	1.00	1.05	1
			Total	3.24	3.00	1.08	2.97	3.00	0.99	3.40	3.00	1.13	
Morgan	55C01	Circuit Court		1.51	1.20	1.26	1.54	1.30	1.18	1.66	1.42	1.17	
	55D01	Superior Court 1		1.19	1.25	0.95	1.08	1.25	0.87	1.37	1.25	1.10	
	55D02	Superior Court 2		1.03	1.25	0.82	0.78	1.12	0.70	1.06	1.12	0.95	
	55D03	Superior Court 3		1.12	1.04	1.08	1.14	1.04	1.09	1.12	1.19	0.94	
			Total	4.85	4.74	1.02	4.55	4.71	0.96	5.21	4.98	1.05	
Newton	56C01	Circuit Court		0.47	1.00	0.47	0.38	1.00	0.38	0.43	1.00	0.43	
	56D01	Superior Court		0.76	1.00	0.76	0.61	1.00	0.61	0.66	1.00	0.66	
			Total	1.24	2.00	0.62	0.99	2.00	0.49	1.09	2.00	0.55	
Noble	57C01	Circuit Court		1.00	1.00	1.00	1.05	1.00	1.05	1.26	1.00	1.26	1
	57D01	Superior Court 1		1.30	1.00	1.30	1.12	1.00	1.12	1.25	1.00	1.25	
	57D02	Superior Court 2		1.14	1.00	1.14	1.14	1.00	1.14	1.33	1.00	1.33	1
			Total	3.45	3.00	1.15	3.30	3.00	1.10	3.84	3.00	1.28	
Ohio	58C01	Circuit Court		0.40	0.50	0.79	0.40	0.50	0.80	0.46	0.50	0.92	4
			Total	0.40	0.50	0.79	0.40	0.50	0.80	0.46	0.50	0.92	
Orange	59C01	Circuit Court		1.00	1.00	1.00	1.26	1.00	1.26	1.48	1.00	1.48	
	59D01	Superior Court		1.04	1.00	1.04	1.14	1.00	1.14	1.06	1.00	1.06	
			Total	2.04	2.00	1.02	2.40	2.00	1.20	2.54	2.00	1.27	
Owen	60C01	Circuit Court 1		0.91	1.00	0.91	0.73	1.00	0.73	0.68	1.00	0.68	1
	60C02	Circuit Court 2		0.88	1.30	0.68	0.93	1.30	0.71	1.14	1.30	0.88	
			Total	1.78	2.30	0.78	1.66	2.30	0.72	1.82	2.30	0.79	
	61C01	Circuit Court		1.29	1.00	1.29	1.35	1.00	1.35	1.30	1.00	1.30	1

					2017			2016			2015		
County	Code	Court		Need	Have	Util	Need	Have	Util	Need	Have	Util	Note
Parke			Total	1.29	1.00	1.29	1.35	1.00	1.35	1.30	1.00	1.30	
Perry	62C01	Circuit Court		1.95	2.00	0.97	1.69	2.00	0.84	1.71	2.00	0.86	1
			Total	1.95	2.00	0.97	1.69	2.00	0.84	1.71	2.00	0.86	
Pike	63C01	Circuit Court		1.37	1.50	0.91	1.31	1.50	0.88	1.31	1.50	0.88	
		1	Total	1.37	1.50	0.91	1.31	1.50	0.88	1.31	1.50	0.88	
Porter	64C01	Circuit Court		2.90	2.20	1.32	2.81	2.20	1.28	2.66	2.20	1.21	1
	64D01	Superior Court 1		2.07	2.20	0.94	2.04	2.20	0.93	2.29	2.20	1.04	
	64D02	Superior Court 2		1.99	2.20	0.90	2.01	2.20	0.91	2.39	2.20	1.09	
	64D03	Superior Court 3		1.47	1.10	1.34	1.54	1.00	1.54	1.33	1.00	1.33	1
	64D04	Superior Court 4		1.37	1.10	1.24	1.29	1.10	1.18	1.54	1.10	1.40	
	64D06	Superior Court 6		1.15	1.10	1.05	1.22	1.20	1.02	1.47	1.20	1.22	
			Total	10.96	9.90	1.11	10.92	9.90	1.10	11.69	9.90	1.18	
Posey	65C01	Circuit Court		0.86	1.00	0.86	0.72	1.00	0.72	1.15	1.00	1.15	
	65D01	Superior Court		0.82	1.00	0.82	0.87	1.00	0.87	0.63	1.00	0.63	
			Total	1.69	2.00	0.84	1.59	2.00	0.79	1.78	2.00	0.89	
Pulaski	66C01	Circuit Court		0.50	1.00	0.50	0.55	1.00	0.55	0.60	1.00	0.60	
	66D01	Superior Court		0.69	1.00	0.69	0.67	1.00	0.67	0.57	1.00	0.57	1
			Total	1.19	2.00	0.59	1.21	2.00	0.61	1.17	2.00	0.58	
Putnam	67C01	Circuit Court		1.32	1.01	1.31	1.52	1.01	1.51	1.48	1.01	1.47	
	67D01	Superior Court		1.23	1.00	1.23	1.27	1.00	1.27	1.36	1.00	1.36	
			Total	2.55	2.01	1.27	2.80	2.01	1.39	2.84	2.01	1.41	
Randolph	68C01	Circuit Court		0.81	1.00	0.81	1.03	1.00	1.03	1.11	1.00	1.11	
	68D01	Superior Court		0.87	1.00	0.87	0.85	1.00	0.85	0.89	1.00	0.89	
			Total	1.68	2.00	0.84	1.88	2.00	0.94	2.00	2.00	1.00	
Ripley	69C01	Circuit Court		1.30	1.00	1.30	1.15	1.00	1.15	0.97	1.00	0.97	
	69D01	Superior Court		0.72	1.00	0.72	0.76	1.00	0.76	0.81	1.00	0.81	
			Total	2.03	2.00	1.01	1.91	2.00	0.96	1.77	2.00	0.89	
Rush	70C01	Circuit Court		0.77	1.00	0.77	0.77	1.00	0.77	0.91	1.00	0.91	
	70D01	Superior Court		0.88	1.00	0.88	0.72	1.00	0.72	0.85	1.00	0.85	1
			Total	1.65	2.00	0.83	1.50	2.00	0.75	1.76	2.00	0.88	
St. Joseph	71C01	Circuit Court		3.10	4.00	0.78	3.27	4.00	0.82	3.34	3.00	1.11	
	71D01	Superior Court 1		1.78	1.50	1.18	1.67	1.50	1.11	1.52	1.25	1.21	1
	71D02	Superior Court 2		1.46	1.50	0.97	1.55	1.50	1.03	1.74	1.25	1.39	
	71D03	Superior Court 3		1.31	1.50	0.87	1.24	1.50	0.83	1.88	1.25	1.51	
	71D04	Superior Court 4		1.24	1.50	0.82	1.44	1.50	0.95	1.46	1.25	1.17	
	71D05	Superior Court 5		1.77	1.50	1.18	1.98	1.50	1.32	2.12	1.25	1.70	
	71D06	Superior Court 6		1.33	1.50	0.88	1.43	1.50	0.95	1.44	1.25	1.15	

					2017			2016			2015		
County	Code	Court		Need	Have	Util	Need	Have	Util	Need	Have	Util	Note
	71D07	Superior Court 7		1.29	1.50	0.86	1.52	1.50	1.01	1.45	1.25	1.16	1
	71D08	Superior Court 8		1.42	1.50	0.95	1.50	1.50	1.00	1.57	1.25	1.26	
	71J01	Probate Court		5.59	4.00	1.40	5.29	4.00	1.32	5.36	4.00	1.34	
			Total	20.30	20.03	1.01	20.89	20.03	1.04	21.88	17.00	1.29	
Scott	72C01	Circuit Court		1.87	1.10	1.70	1.56	1.10	1.42	1.91	1.10	1.73	2
	72D01	Superior Court		1.09	1.02	1.07	1.18	1.02	1.15	1.22	1.02	1.20	
			Total	2.96	2.12	1.40	2.74	2.12	1.29	3.13	2.12	1.48	
Shelby	73C01	Circuit Court		1.19	1.30	0.92	1.07	1.00	1.07	1.29	1.00	1.29	
	73D01	Superior Court 1		1.55	1.30	1.19	1.45	1.00	1.45	1.55	1.00	1.55	
	73D02	Superior Court 2		1.39	1.30	1.07	1.24	1.00	1.24	1.36	1.00	1.36	
			Total	4.13	3.90	1.06	3.77	3.00	1.26	4.20	3.00	1.40	
Spencer	74C01	Circuit Court		1.42	1.00	1.42	1.45	1.10	1.31	1.70	1.00	1.70	1
			Total	1.42	1.00	1.42	1.45	1.10	1.31	1.70	1.00	1.70	
Starke	75C01	Circuit Court		1.38	2.00	0.69	1.49	2.00	0.75	1.72	2.00	0.86	
			Total	1.38	2.00	0.69	1.49	2.00	0.75	1.72	2.00	0.86	
Steuben	76C01	Circuit Court		1.31	1.60	0.82	1.26	1.60	0.79	1.40	1.60	0.88	
	76D01	Superior Court		0.87	1.40	0.62	0.89	1.40	0.63	1.15	1.40	0.82	
			Total	2.17	3.00	0.72	2.14	3.00	0.71	2.55	3.00	0.85	
Sullivan	77C01	Circuit Court		1.03	1.50	0.68	0.96	1.50	0.64	1.31	1.50	0.87	
	77D01	Superior Court		0.63	1.00	0.63	0.63	1.50	0.42	0.54	1.50	0.36	
			Total	1.66	2.50	0.66	1.58	3.00	0.53	1.85	3.00	0.62	
Switzerland	78C01	Circuit Court		0.70	1.00	0.70	0.71	1.00	0.71	0.72	1.00	0.72	
			Total	0.70	1.00	0.70	0.71	1.00	0.71	0.72	1.00	0.72	
Tippecanoe	79C01	Circuit Court		1.26	1.22	1.03	1.62	1.12	1.44	2.05	1.16	1.76	1
	79D01	Superior Court 1		1.16	1.12	1.03	1.24	1.29	0.97	1.23	1.09	1.13	
	79D02	Superior Court 2		1.52	1.22	1.24	1.60	1.15	1.39	1.90	1.14	1.67	
	79D03	Superior Court 3		1.84	2.36	0.78	1.91	1.80	1.06	2.02	1.80	1.12	
	79D04	Superior Court 4		1.98	1.23	1.61	1.56	1.18	1.31	1.86	1.19	1.57	
	79D05	Superior Court 5		1.78	1.16	1.53	1.91	1.14	1.68	2.20	1.26	1.75	
	79D06	Superior Court 6		1.99	1.14	1.74	1.89	1.11	1.70	1.82	1.14	1.59	
			Total	11.53	9.46	1.22	11.73	8.79	1.33	13.08	8.78	1.49	
Tipton	80C01	Circuit Court		1.03	1.10	0.94	1.04	1.10	0.94	1.13	1.10	1.03	
			Total	1.03	1.10	0.94	1.04	1.10	0.94	1.13	1.10	1.03	
Union	81C01	Circuit Court		0.47	1.00	0.47	0.55	1.00	0.55	0.66	1.00	0.66	
			Total	0.47	1.00	0.47	0.55	1.00	0.55	0.66	1.00	0.66	
Vanderburgh	82C01	Circuit Court		4.04	3.00	1.35	3.97	3.00	1.32	4.96	2.00	2.48	1, 2
J	82D01	Superior Court 1		2.23	1.75	1.27	2.32	1.75	1.33	2.54	1.75	1.45	1

				2017			2016			2015		
County	Code	Court	Need	Have	Util	Need	Have	Util	Need	Have	Util	Note
	82D02	Superior Court 2	1.82	1.20	1.52	1.49	1.20	1.25	1.64	1.20	1.37	1
	82D03	Superior Court 3	1.67	1.50	1.11	1.77	1.50	1.18	2.17	1.50	1.44	
	82D04	Superior Court 4	3.56	2.30	1.55	3.54	2.30	1.54	4.34	2.30	1.89	1
	82D05	Superior Court 5	2.24	1.75	1.28	2.28	1.75	1.30	2.40	1.75	1.37	
	82D06	Superior Court 6	2.21	1.75	1.26	2.24	1.75	1.28	2.39	1.75	1.36	
	82D07	Superior Court 7	2.18	1.75	1.25	2.24	1.75	1.28	2.36	1.75	1.35	
		Total	19.96	15.00	1.33	19.85	15.00	1.32	22.81	14.00	1.63	
Vermillion	83C01	Circuit Court	1.40	1.00	1.40	1.32	1.00	1.32	1.30	1.00	1.30	
		Total	1.40	1.00	1.40	1.32	1.00	1.32	1.30	1.00	1.30	
Vigo	84C01/	Circuit/Superior Court 3	3.69	2.20	1.68	3.22	2.20	1.46	3.15	2.20	1.43	3
	84D01	Superior Court 1	1.30	1.05	1.24	1.16	1.10	1.05	1.45	1.10	1.32	1
	84D02	Superior Court 2	1.22	1.00	1.22	1.43	1.00	1.43	1.31	1.10	1.19	
	84D04	Superior Court 4	1.43	1.00	1.43	1.27	1.00	1.27	1.48	1.00	1.48	
	84D05	Superior Court 5	1.09	1.00	1.09	0.84	1.00	0.84	1.03	1.00	1.03	1
	84D06	Superior Court 6	1.31	1.00	1.31	1.21	1.00	1.21	1.28	1.00	1.28	
		Total	10.03	7.25	1.38	9.13	7.30	1.25	9.70	7.40	1.31	
Wabash	85C01	Circuit Court	1.22	1.00	1.22	1.29	1.00	1.29	1.41	1.00	1.41	
	85D01	Superior Court	1.15	1.00	1.15	1.20	1.00	1.20	1.26	1.00	1.26	1
		Total	2.38	2.00	1.19	2.49	2.00	1.25	2.67	2.00	1.34	
Warren	86C01	Circuit Court	0.56	1.00	0.56	0.46	1.00	0.46	0.49	1.00	0.49	1
		Total	0.56	1.00	0.56	0.46	1.00	0.46	0.49	1.00	0.49	
Warrick	87C01	Circuit Court	1.40	1.20	1.17	1.26	1.20	1.05	1.37	1.20	1.14	2
	87D01	Superior Court 1	1.45	1.40	1.03	1.33	1.40	0.95	1.32	1.40	0.94	1
	87D02	Superior Court 2	1.24	1.40	0.88	1.25	1.40	0.89	1.36	1.40	0.97	
		Total	4.08	4.00	1.02	3.83	4.00	0.96	4.04	4.00	1.01	
Washington	88C01	Circuit Court	1.00	1.00	1.00	0.98	1.00	0.98	1.29	1.00	1.29	
	88D01	Superior Court	0.97	1.00	0.97	0.86	1.00	0.86	0.91	1.00	0.91	
		Total	1.98	2.00	0.99	1.84	2.00	0.92	2.19	2.00	1.10	
Wayne	89C01	Circuit Court	1.04	1.17	0.89	1.15	1.17	0.98	1.15	1.17	0.98	
	89D01	Superior Court 1	1.07	1.17	0.91	1.07	1.17	0.91	1.15	1.17	0.98	
	89D02	Superior Court 2	1.02	1.17	0.88	1.11	1.17	0.95	1.12	1.17	0.95	
	89D03	Superior Court 3	2.08	2.00	1.04	1.89	2.00	0.94	2.32	2.00	1.16	
		Total	5.21	5.51	0.95	5.22	5.51	0.95	5.74	5.51	1.04	
Wells	90C01	Circuit Court	0.95	1.00	0.95	1.04	1.00	1.04	1.39	1.00	1.39	
	90D01	Superior Court	0.69	1.00	0.69	0.64	1.00	0.64	0.69	1.00	0.69	<u> </u>
		Total	1.64	2.00	0.82	1.68	2.00	0.84	2.07	2.00	1.04	
	91C01	Circuit Court	0.90	1.00	0.90	1.03	1.00	1.03	1.13	1.00	1.13	

					2017			2016			2015		
County	Code	Court		Need	Have	Util	Need	Have	Util	Need	Have	Util	Note
White	91D01	Superior Court		0.81	1.00	0.81	0.72	1.00	0.72	0.88	1.00	0.88	
			Total	1.71	2.00	0.86	1.75	2.00	0.88	2.01	2.00	1.00	
Whitley	92C01	Circuit Court		1.27	1.01	1.26	1.07	1.00	1.07	1.54	1.00	1.54	
	92D01	Superior Court		1.19	1.00	1.19	0.93	1.00	0.93	1.09	1.00	1.09	1
			Total	2.47	2.01	1.23	1.99	2.00	1.00	2.63	2.00	1.31	
State		1	Total	498.9	463.9	1.08	501.9	458.9	1.09	532.3	450.9	1.18	

2017 Weighted Caseload Measures Notes

- 1. The court is a certified Problem-solving court. As a result of the 2009 Weighted Caseload Study update, certified problems solving courts are credited weighted caseload minutes for each individual who initially enters the program as reported on Part V of the QCSR.
- 2. Indicates a case was filed in 2017 where the Death Penalty or Life without Parole was requested.
- 3. Vigo Circuit and Superior 3 are combined courts.
- 4. James Humphrey is the judge of both Dearborn and Ohio Circuit Courts.

2017 Temporary Adjusted Weighted Caseload Measures

Indiana's weighted caseload measures system is intended to apply only to new case filings. Until the Temporary Adjusted Weighted Caseload Report was created, all reports reflected trial court utilization statistics based solely on the number of new cases filed in each court. Each year, the baseline utilization figures shift somewhat during the year due to the transfer of cases among the courts (because of change of venue from the county or the judge and judicial recusals), senior judge service, and other shifts of judicial time and cases.

For 2017, we have calculated the temporary adjusted weighted caseload utilization figures. The temporary adjusted statistics have been calculated by

- adding to the court's total minutes the cases in which the reporting judge assumed jurisdiction as a special judge in other courts;
- adding to the court's total minutes the venued in and transferred in cases;
- adding to the reporting court's total minutes the time that senior judges serve in the reporting court;
- subtracting from the court's total minutes the number of cases in which another judge assumed jurisdiction as a special judge in the reporting court; and
- subtracting from the court's total minutes the venued out and transferred out cases.

The information in the Temporary Adjusted Weighted Caseload Report does not change the fundamental filing patterns in the trial courts. It reflects some of the ways that courts shift caseloads and resources, sometimes in order to deal with uneven caseloads. Because these shifts are temporary, they should only be used as an additional reference and not as the baseline for weighted caseload statistics. The temporary data is reported so that courts could see how the shifting of caseloads and judicial officer resources actually played out in 2017.

2017 Temporary Adjusted Weighted Caseload Measures

				eighted Cas Measures	seload	Weig	nporary Ad hted Caselo Measures		
County	Court	Court Name	Need	Have	Util	Need	Have	Util	Change
	01C01	Circuit Court	1.05	1.00	1.05	1.09	1.12	0.98	-0.07
Adams	01D01	Superior Court	0.91	1.00	0.91	0.90	1.37	0.66	-0.25
		County Tot	al 1.96	2.00	0.98	2.00	2.49	0.80	
	02C01	Circuit Court	3.61	3.00	1.20	3.76	3.15	1.20	-0.01
	02D01	Superior Court 1	2.01	2.00	1.01	1.98	2.03	0.98	-0.03
	02D02	Superior Court 2	2.13	2.00	1.06	2.11	2.03	1.04	-0.02
	02D03	Superior Court 3	2.19	2.00	1.09	2.16	2.01	1.08	-0.02
	02D04	Superior Court 4	2.48	2.00	1.24	2.92	2.31	1.26	0.02
Allen	02D05	Superior Court 5	3.34	2.00	1.67	3.08	2.08	1.48	-0.19
	02D06	Superior Court 6	2.86	2.00	1.43	2.72	2.09	1.30	-0.13
	02D07	Superior Court 7	3.75	3.00	1.25	3.66	3.01	1.22	-0.03
	02D08	Superior Court 8	3.94	3.00	1.31	4.01	3.00	1.34	0.02
	02D09	Superior Court 9	2.28	2.00	1.14	2.33	2.01	1.16	0.02
		County Tot	al 28.59	23.01	1.24	28.74	23.72	1.21	
	03C01	Circuit Court	1.71	2.01	0.85	1.83	2.20	0.83	-0.02
Bartholomew	03D01	Superior Court 1	1.41	1.07	1.33	1.45	1.07	1.36	0.03
Dartholomew	03D02	Superior Court 2	2.24	2.05	1.09	2.16	2.05	1.05	-0.04
		County Tot	al 5.36	5.13	1.05	5.44	5.32	1.02	
Donton	04C01	Circuit Court	0.50	1.00	0.50	0.49	1.02	0.48	-0.02
Benton		County Tot	al 0.50	1.00	0.50	0.49	1.02	0.48	
	05C01	Circuit Court	0.48	1.00	0.48	0.47	1.00	0.47	-0.01
Blackford	05D01	Superior Court	0.34	1.00	0.34	0.36	1.00	0.36	0.02
		County Tot	al 0.82	2.00	0.41	0.84	2.00	0.42	
	06C01	Circuit Court	2.31	2.00	1.15	2.31	2.03	1.14	-0.02
B	06D01	Superior Court 1	1.14	1.00	1.14	1.13	1.00	1.13	-0.01
Boone	06D02	Superior Court 2	1.25	1.22	1.02	1.25	1.22	1.03	0.01
		County Tot	al 4.69	4.22	1.11	4.69	4.25	1.10	
Drawn	07C01	Circuit Court	1.14	2.00	0.57	1.21	2.00	0.61	0.04
Brown		County Tot	al 1.14	2.00	0.57	1.21	2.00	0.61	
	08C01	Circuit Court	0.56	1.00	0.56	0.56	1.01	0.56	0
Carroll	08D01	Superior Court	0.62	1.00	0.62	0.64	1.01	0.64	0.02
		County Tot	al 1.18	2.00	0.59	1.20	2.02	0.60	
	09C01	Circuit Court	1.21	1.00	1.21	1.26	1.02	1.24	0.03
0	09D01	Superior Court 1	1.01	1.00	1.01	1.02	1.11	0.92	-0.1
Cass	09D02	Superior Court 2	1.25	1.00	1.25	1.30	1.10	1.18	-0.08
		County Tot	al 3.48	3.00	1.16	3.58	3.23	1.11	
	10C01	Circuit Court 1	2.32	2.00	1.16	2.35	2.19	1.07	-0.09
	10C02	Circuit Court 2	2.93	2.00	1.47	3.10	2.23	1.39	-0.07
Clark	10C03	Circuit Court 3	3.39	2.00	1.69	3.58	2.27	1.57	-0.12
	10C04	Circuit Court 4	2.43	2.00	1.21	2.66	2.32	1.14	-0.07
		County Tot	al 11.06	8.00	1.38	11.68	9.01	1.30	
	11C01	Circuit Court	1.17	1.00	1.17	1.20	1.02	1.18	0
Clay	11D01	Superior Court	0.90	1.00	0.90	0.91	1.01	0.90	0
		County Tot	al 2.07	2.00	1.04	2.10	2.03	1.04	
Olimbara	12C01	Circuit Court	1.53	1.00	1.53	1.55	1.17	1.33	-0.21
Clinton	12D01	Superior Court	1.03	1.00	1.03	1.04	1.07	0.97	-0.06
		. County Tot		2.00	1.28	2.59	2.24	1.16	
Ofacil	13C01	Circuit Court	1.03	1.20	0.85	1.03	1.25	0.83	-0.02
Crawford		County Tot		1.20	0.85	1.03	1.25	0.83	
	14C01	Circuit Court	1.04	1.30	0.80	1.05	1.32	0.80	0
Daviess	14D01	Superior Court	1.36	1.00	1.36	1.36	1.08	1.26	-0.1
		. County Tot		2.30	1.04	2.41	2.39	1.01	
Dearborn	15C01	Circuit Court	1.70	1.50	1.13	1.74	1.60	1.09	-0.04

					ighted Cas Measures	eload	Weigl	nporary Ad hted Caselo Measures		
County	Court	Court Name		Need	Have	Util	Need	Have	Util	Change
-	15D01	Superior Court 1		1.04	1.00	1.04	1.05	1.05	1.00	-0.05
	15D02	Superior Court 2		1.01	1.00	1.01	1.03	1.05	0.98	-0.03
			County Total	3.75	3.50	1.07	3.82	3.71	1.03	
	16C01	Circuit Court		1.65	1.00	1.65	1.64	1.00	1.64	-0.01
Decatur	16D01	Superior Court		1.25	1.00	1.25	1.31	1.02	1.28	0.03
			County Total	2.91	2.00	1.45	2.94	2.02	1.46	
	17C01	Circuit Court		1.05	1.00	1.05	0.99	1.14	0.86	-0.19
DeKalb	17D01	Superior Court 1		1.38	1.00	1.38	1.37	1.05	1.30	-0.08
Dertaib	17D02	Superior Court 2		0.92	1.00	0.92	1.05	1.07	0.98	0.06
			County Total	3.36	3.00	1.12	3.40	3.27	1.04	
	18C01	Circuit Court 1		1.25	1.12	1.11	1.29	1.12	1.15	0.04
	18C02	Circuit Court 2		2.68	2.52	1.06	2.68	2.52	1.06	0
Delaware	18C03	Circuit Court 3		1.20	1.12	1.07	1.28	1.15	1.11	0.04
Delawale	18C04	Circuit Court 4		1.27	1.00	1.27	1.27	1.00	1.27	0
	18C05	Circuit Court 5		1.20	1.24	0.97	1.21	1.24	0.97	0
			County Total	7.60	7.00	1.09	7.73	7.03	1.10	
	19C01	Circuit Court		1.69	1.00	1.69	1.71	1.24	1.38	-0.31
Dubois	19D01	Superior Court		1.13	1.00	1.13	1.17	1.01	1.16	0.04
			County Total	2.82	2.00	1.41	2.88	2.24	1.28	
	20C01	Circuit Court		3.07	2.00	1.53	3.16	2.08	1.52	-0.01
	20D01	Superior Court 1		2.20	2.40	0.92	2.16	3.19	0.68	-0.24
	20D02	Superior Court 2		1.34	1.20	1.11	1.43	1.20	1.19	0.07
Elkhart	20D03	Superior Court 3		1.05	1.08	0.97	1.19	1.18	1.01	0.04
Likilait	20D04	Superior Court 4		1.50	1.02	1.47	1.48	1.18	1.26	-0.21
	20D05	Superior Court 5		1.84	1.43	1.29	1.78	1.55	1.15	-0.14
	20D06	Superior Court 6		3.00	2.05	1.46	3.01	2.05	1.47	0.01
			County Total	13.99	11.18	1.25	14.22	12.42	1.14	
	21C01	Circuit Court		1.19	1.00	1.19	1.12	1.08	1.03	-0.16
Fayette	21D01	Superior Court		1.16	1.00	1.16	1.15	1.15	1.00	-0.16
			County Total	2.35	2.00	1.18	2.27	2.23	1.02	
	22C01	Circuit Court		2.03	1.40	1.45	2.06	1.68	1.23	-0.22
	22D01	Superior Court 1		1.54	1.10	1.40	1.59	1.22	1.29	-0.1
Floyd	22D02	Superior Court 2		1.57	1.20	1.30	1.56	1.25	1.25	-0.06
	22D03	Superior Court 3		1.29	1.20	1.08	1.31	1.33	0.99	-0.09
			County Total	6.42	4.90	1.31	6.53	5.49	1.19	
Fountain	23C01	Circuit Court		1.23	1.40	0.88	1.25	1.43	0.88	0
			County Total	1.23	1.40	0.88	1.25	1.43	0.88	
	24C01	Circuit Court 1		0.55	1.00	0.55	0.55	1.00	0.55	0
Franklin	24C02	Circuit Court 2		0.62	1.00	0.62	0.65	1.00	0.65	0.02
			County Total	1.18	2.00	0.59	1.20	2.00	0.60	
	25C01	Circuit Court		0.95	1.00	0.95	0.97	1.04	0.93	-0.02
Fulton	25D01	Superior Court		0.74	1.00	0.74	0.76	1.00	0.76	0.02
			County Total	1.69	2.00	0.85	1.73	2.04	0.85	
	26C01	Circuit Court		1.44	1.00	1.44	1.51	1.15	1.31	-0.13
Gibson	26D01	Superior Court		1.04	1.00	1.04	0.99	1.16	0.85	-0.19
			County Total	2.48	2.00	1.24	2.50	2.31	1.08	
	27C01	Circuit Court		1.54	1.10	1.40	1.63	1.10	1.49	0.09
_	27D01	Superior Court 1		1.01	1.10	0.92	1.21	1.10	1.10	0.18
Grant	27D02	Superior Court 2		2.09	1.80	1.16	2.09	1.83	1.15	-0.01
	27D03	Superior Court 3		1.01	1.00	1.01	0.98	1.02	0.96	-0.05
			County Total	5.65	5.00	1.13	5.92	5.05	1.17	
	28C01	Circuit Court		1.08	1.50	0.72	1.11	1.51	0.74	0.02
Greene	28D01	Superior Court		1.05	1.50	0.70	1.08	1.50	0.72	0.02
			County Total	2.13	3.00	0.71	2.20	3.01	0.73	
Hamilton	29C01	Circuit Court		1.92	1.51	1.27	1.99	1.53	1.30	0.02
Hammon	29D01	Superior Court 1		2.47	1.82	1.36	2.58	1.99	1.29	-0.06

				eighted Cas Measures	seload	Weig	nporary Ad hted Caselo Measures		
County	Court	Court Name	Need	Have	Util	Need	Have	Util	Change
	29D02	Superior Court 2	1.39	1.21	1.15	1.37	1.25	1.09	-0.06
	29D03	Superior Court 3	2.10	1.45	1.45	2.01	1.50	1.34	-0.11
	29D04	Superior Court 4	1.59	1.39	1.15	1.62	1.39	1.17	0.02
	29D05	Superior Court 5	1.65	1.38	1.20	1.79	2.94	0.61	-0.59
	29D06	Superior Court 6	1.30	1.24	1.05	1.32	1.24	1.06	0.01
		County To		10.00	1.24	12.67	11.85	1.07	
	30C01	Circuit Court	1.64	1.00	1.64	1.67	1.00	1.67	0.03
Hancock	30D01	Superior Court 1	1.48	1.32	1.12	1.47	1.32	1.11	-0.01
	30D02	Superior Court 2	1.43	1.30	1.10	1.42	1.30	1.09	-0.01
	01001	County To		3.62	1.26	4.56	3.62	1.26	
Hamisas	31C01	Circuit Court	1.22	1.40	0.87	1.24	1.41	0.88	0.10
Harrison	31D01	Superior Court	1.28	1.00	1.28	1.35	1.16	1.16	-0.12
	32C01	County To Circuit Court	tal 2.50 1.20	2.40 1.10	1.04 1.10	2.59 1.21	2.58 1.13	1.01	-0.03
	32D01	Superior Court 1	1.20	1.10	1.10	1.40	1.13	1.07	-0.03
	32D01 32D02	Superior Court 2	1.36	1.45	0.94	1.40	1.36	0.94	-0.02
Hendricks	32D02	Superior Court 3	1.50	1.40	1.25	1.56	1.40	1.30	0.05
Henuncks	32D03	Superior Court 4	1.26	1.45	0.87	1.36	1.48	0.92	0.05
	32D04 32D05	Superior Court 5	1.44	1.50	0.96	1.49	1.50	0.92	0.03
	32003	County To		8.00	1.02	8.39	8.13	1.03	0.00
	33C01	Circuit Court 1	1.41	1.30	1.02	1.43	1.36	1.05	-0.03
	33C02	Circuit Court 2	1.43	1.30	1.10	1.44	1.36	1.06	-0.04
Henry	33C03	Circuit Court 3	1.09	1.00	1.09	1.11	1.00	1.11	0.03
	00000	County To		3.60	1.09	3.98	3.71	1.07	0.00
	34C01	Circuit Court	2.57	1.60	1.60	2.60	1.72	1.51	-0.09
	34D01	Superior Court 1	1.58	1.00	1.58	1.58	1.19	1.34	-0.24
	34D02	Superior Court 2	1.18	1.00	1.18	1.19	1.05	1.13	-0.05
Howard	34D03	Superior Court 3	1.27	1.00	1.27	1.30	1.00	1.30	0.03
	34D04	Superior Court 4	1.06	1.00	1.06	1.06	1.00	1.05	-0.01
		County To	tal 7.66	5.60	1.37	7.73	5.95	1.30	
	35C01	Circuit Court	1.04	1.00	1.04	1.06	1.04	1.02	-0.02
Huntington	35D01	Superior Court	1.32	1.20	1.10	1.32	1.20	1.10	-0.01
		County To	tal 2.36	2.20	1.07	2.38	2.24	1.06	
	36C01	Circuit Court	1.36	1.00	1.36	1.36	1.26	1.08	-0.28
Jackson	36D01	Superior Court 1	1.05	1.00	1.05	1.05	1.05	0.99	-0.05
	36D02	Superior Court 2	1.28	1.40	0.91	1.31	1.41	0.93	0.01
		County To	tal 3.68	3.40	1.08	3.71	3.72	1.00	
	37C01	Circuit Court	1.24	1.00	1.24	1.21	1.16	1.05	-0.19
Jasper	37D01	Superior Court	0.99	1.00	0.99	1.01	1.11	0.91	-0.07
		County To		2.00	1.11	2.23	2.27	0.98	
	38C01	Circuit Court	0.62	1.00	0.62	0.58	1.00	0.58	-0.04
Jay	38D01	Superior Court	0.61	1.00	0.61	0.58	1.00	0.58	-0.02
		County To		2.00	0.61	1.16	2.00	0.58	
	39C01	Circuit Court	1.59	1.00	1.59	1.59	1.19	1.34	-0.25
Jefferson	39D01	Superior Court	1.35	1.00	1.35	1.39	1.16	1.19	-0.16
	10001	County To		2.00	1.47	2.98	2.35	1.27	0.40
	40C01	Circuit Court	1.68	1.00	1.68	1.67	1.39	1.20	-0.48
Jennings	40D01	Superior Court	1.45	1.00	1.45	1.46	1.16	1.26	-0.19
	41001	County To		2.00	1.57	3.13	2.55	1.23	0.1
	41C01	Circuit Court	2.66	2.20	1.21	2.88	2.20	1.31	0.1
	41D01	Superior Court 1	1.15	1.20	0.96	1.15	1.21	0.95	-0.01
Johnson	41D02	Superior Court 2	1.19	1.20	0.99	1.22	1.62	0.75	-0.23
	41D03	Superior Court 4	1.26	1.20	1.05	1.22	1.25	0.98	-0.07
	41D04	Superior Court 4	1.27	1.20	1.06	1.31	1.20	1.09	0.03
	42C01	County To Circuit Court	tal 7.52 1.21	7.00 1.00	1.07 1.21	7.79 1.24	7.48 1.13	1.04 1.10	-0.1

				eighted Cas Measures	seload	Weig	nporary Ad hted Caselo Measures		
County	Court	Court Name	Need	Have	Util	Need	Have	Util	Change
	42D01	Superior Court 1	1.42	1.00	1.42	1.43	1.23	1.17	-0.26
	42D02	Superior Court 2	0.87	1.00	0.87	0.86	1.02	0.84	-0.03
		County Total	3.49	3.00	1.16	3.53	3.38	1.05	
	43C01	Circuit Court	1.40	1.00	1.40	1.40	1.14	1.23	-0.17
	43D01	Superior Court 1	1.93	1.00	1.93	1.93	1.09	1.78	-0.15
Kosciusko	43D02	Superior Court 2	0.95	1.00	0.95	1.04	1.06	0.98	0.03
	43D03	Superior Court 3	1.06	1.00	1.06	1.05	1.08	0.98	-0.09
		County Total	5.35	4.00	1.34	5.43	4.37	1.24	
	44C01	Circuit Court	0.98	1.00	0.98	1.00	1.05	0.95	-0.03
LaGrange	44D01	Superior Court	0.95	1.00	0.95	0.95	1.03	0.92	-0.03
	45004	County Total	1.93	2.00	0.96	1.95	2.08	0.94	2.24
	45C01	Circuit Court	3.90	3.40	1.15	3.78	3.40	1.11	-0.04
	45D01	Superior Court, Civil 1	0.73	1.00	0.73	0.71	1.00	0.71	-0.01
	45D02	Superior Court, Civil 2	0.85	1.00	0.85	0.90	1.00	0.90	0.04
	45D03	Superior Court, Civil 3	1.27	2.00	0.64	1.34	2.11	0.64	0 00
	45D04	Superior Court, Civil 4	1.02	1.00	1.02	1.09	1.05	1.04 0.67	0.02
	45D05 45D06	Superior Court, Civil 5	1.46	2.00	0.73	1.34	2.00		-0.06
	45D06 45D07	Superior Court, Juvenile Division	7.22 1.68	7.50 2.00	0.96 0.84	7.21 1.69	7.52 2.00	0.96 0.84	0.01
	45D07 45D08	Superior Court, County 1	2.43	2.00	1.22	2.39	2.00		-0.07
Lake	45D08 45D09	Superior Court, County 2 Superior Court, County 3	2.43	2.44	1.07	2.59	2.44	1.15 1.03	-0.07
	45D09 45D10	Superior Court, Civil 6	0.89	1.00	0.89	0.85	1.13	0.76	-0.03
	45D10 45D11	Superior Court, Civil 7	0.89	1.00	0.09	0.83	1.13	0.76	-0.14
	45D11	Superior Court, County 4	1.30	1.30	1.00	1.30	1.30	1.00	0.12
	45G01	Superior Court, Criminal 1	1.45	1.50	0.97	1.42	1.52	0.93	-0.03
	45G02	Superior Court, Criminal 2	1.43	1.50	0.81	1.24	1.50	0.82	0.02
	45G03	Superior Court, Criminal 3	1.20	1.50	0.80	1.27	1.55	0.82	0.02
	45G04	Superior Court, Criminal 4	1.26	1.50	0.84	1.31	1.52	0.86	0.02
	10001	County Total	31.45	33.64	0.93	31.26	34.18	0.91	0.02
	46C01	Circuit Court	2.95	3.00	0.98	3.05	3.08	0.99	0.01
	46D01	Superior Court 1	1.27	1.00	1.27	1.28	1.00	1.28	0.01
	46D02	Superior Court 2	1.32	1.00	1.32	1.32	1.12	1.18	-0.14
LaPorte	46D03	Superior Court 3	1.04	1.00	1.04	1.04	1.12	0.93	-0.11
	46D04	Superior Court 4	2.10	2.00	1.05	2.15	2.29	0.94	-0.11
		County Total	8.68	8.00	1.08	8.85	8.61	1.03	
	47C01	Circuit Court	1.82	2.00	0.91	1.91	2.04	0.94	0.03
Lauranaa	47D01	Superior Court 1	0.95	1.00	0.95	0.94	1.11	0.85	-0.1
Lawrence	47D02	Superior Court 2	1.36	1.00	1.36	1.39	1.05	1.33	-0.03
		County Total	4.13	4.00	1.03	4.24	4.20	1.01	
	48C01	Circuit Court 1	2.14	1.89	1.13	2.14	1.89	1.13	0
	48C02	Circuit Court 2	3.17	2.11	1.50	3.21	2.18	1.47	-0.03
	48C03	Circuit Court 3	1.73	1.68	1.03	1.77	1.83	0.97	-0.06
Madison	48C04	Circuit Court 4	1.70	1.50	1.13	1.80	1.50	1.19	0.06
	48C05	Circuit Court 5	1.51	1.36	1.11	1.47	1.36	1.08	-0.03
	48C06	Circuit Court 6	1.47	1.83	0.80	1.53	1.90	0.80	0
		County Total	11.72	10.38	1.13	11.90	10.67	1.12	
	49C01	Circuit Court	4.85	8.00	0.61	4.88	8.13	0.60	-0.01
	49D01	Superior, Civil 1	1.48	1.80	0.82	1.69	1.84	0.92	0.1
	49D02	Superior, Civil 2	1.63	2.70	0.60	1.63	2.70	0.61	0
	49D03	Superior, Civil 3	1.67	1.80	0.93	1.67	1.80	0.93	0
Marion	49D04	Superior, Civil 4	1.84	1.90	0.97	1.80	1.99	0.90	-0.07
	49D05	Superior, Civil 5	1.62	2.10	0.77	1.67	2.12	0.79	0.01
	49D06	Superior, Civil 6	1.81	1.70	1.06	1.69	1.70	0.99	-0.07
	49D07	Superior, Civil 7	1.61	1.70	0.95	1.68	1.74	0.97	0.02
	49D08	Superior, Probate	3.24	2.00	1.62	3.24	2.45	1.32	-0.3
	49D09	Superior, Juvenile Division	16.44	11.80	1.39	16.11	11.80	1.37	-0.03

				eighted Cas Measures	eload	Weigl	nporary Ad hted Caselo Measures		
County	Court	Court Name	Need	Have	Util	Need	Have	Util	Change
	49D10	Superior, Civil 10	1.76	1.80	0.98	1.69	1.80	0.94	-0.04
	49D11	Superior, Civil 11	1.70	1.70	1.00	1.71	1.70	1.00	0
	49D12	Superior, Civil 12	1.69	1.90	0.89	1.85	1.90	0.97	0.08
	49D13	Superior, Civil 13	1.59	1.70	0.94	1.61	1.70	0.95	0.01
	49D14	Superior, Civil 14	1.61	1.69	0.95	1.62	1.74	0.93	-0.02
	49G01	Superior, Criminal 1	1.51	1.83	0.82	1.60	1.83	0.87	0.05
	49G02	Superior, Criminal 2	1.60	2.01	0.80	1.70	2.01	0.84	0.05
	49G03	Superior, Criminal 3	1.62	2.17	0.75	1.74	2.17	0.80	0.06
	49G04	Superior, Criminal 4	1.60	2.58	0.62	1.69	2.58	0.65	0.03
	49G05	Superior, Criminal 5	1.63	1.74	0.94	1.74	1.78	0.98	0.04
	49G06	Superior, Criminal 6	1.65	1.74	0.95	1.90	1.75	1.09	0.14
	49G07	Superior, Criminal 7	1.14	1.44	0.79	1.10	1.46	0.75	-0.04
	49G08	Superior, Criminal 8	2.13	1.67	1.28	2.22	1.70	1.30	0.02
	49G09	Superior, Criminal 9	1.70	1.57	1.09	1.78	1.58	1.13	0.04
	49G10	Superior, Criminal 10	1.13	1.32	0.85	1.08	1.35	0.80	-0.05
	49G12	Superior, Criminal 12	1.16	1.14	1.02	1.16	1.14	1.01	0
	49G13	Superior, Criminal 13, Traffic Court	3.99	1.29	3.09	3.88	1.29	3.00	-0.09
	49G14	Superior, Criminal 14	3.23	2.34	1.38	3.97	2.34	1.70	0.32
	49G15	Superior, Criminal 15	1.69	1.57	1.08	1.76	1.57	1.12	0.04
	49G16	Superior, Criminal 16	2.21	1.87	1.18	2.27	1.89	1.20	0.02
	49G17	Superior, Criminal 17	2.19	1.85	1.19	2.24	1.85	1.21	0.03
	49G18	Superior, Criminal 18	1.60	1.42	1.13	1.69	1.42	1.19	0.06
	49G19	Superior, Criminal 19	1.12	1.34	0.84	1.06	1.45	0.73	-0.1
	49G20	Superior, Criminal 20	2.79	2.14	1.30	2.91	2.14	1.36	0.06
	49G21	Superior, Criminal 21	2.74	2.14	1.28	2.65	2.14	1.24	-0.04
	49G24	Superior, Criminal 24	1.55	1.44	1.07	1.63	1.49	1.09	0.02
	49G25	Superior, Criminal 25	1.84	1.52	1.21	1.99	1.52	1.31	0.1
	100.20	County Total	86.37	82.41	1.05	88.27	83.56	1.06	<u> </u>
	50C01	Circuit Court	1.11	1.00	1.11	1.17	1.08	1.08	-0.02
	50D01	Superior Court 1	1.04	1.00	1.04	1.10	1.08	1.01	-0.03
Marshall	50D02	Superior Court 2	1.52	1.00	1.52	1.52	1.11	1.37	-0.16
		County Total	3.68	3.00	1.23	3.78	3.27	1.16	
	51C01	Circuit Court	0.87	1.00	0.87	0.89	1.10	0.80	-0.07
Martin		County Total	0.87	1.00	0.87	0.89	1.10	0.80	
	52C01	Circuit Court	0.81	1.00	0.81	0.84	1.10	0.76	-0.05
	52D01	Superior Court 1	1.11	1.00	1.11	1.11	1.05	1.06	-0.05
Miami	52D02	Superior Court 2	1.08	1.00	1.08	1.10	1.06	1.03	-0.05
	02202	County Total	3.00	3.00	1.00	3.05	3.21	0.95	0.00
	53C01	Circuit Court 1	0.57	1.02	0.56	0.57	1.04	0.55	-0.01
	53C02	Circuit Court 2	1.19	1.14	1.05	1.26	1.27	0.99	-0.06
	53C03	Circuit Court 3	1.10	1.10	1.00	1.14	1.11	1.03	0.02
	53C04	Circuit Court 4	0.93	1.02	0.91	1.24	1.04	1.19	0.28
	53C05	Circuit Court 5	1.18	1.19	0.99	1.29	1.19	1.08	0.09
Monroe	53C06	Circuit Court 6	0.88	1.06	0.83	0.74	1.07	0.69	-0.13
	53C07	Circuit Court 7	1.31	1.35	0.97	1.38	1.35	1.02	0.05
	53C08	Circuit Court 8	0.86	1.02	0.84	1.27	1.08	1.18	0.34
	53C09	Circuit Court 9	1.10	1.10	1.00	1.11	1.11	0.99	-0.01
		County Total	9.12	10.00	0.91	9.99	10.26	0.97	0.01
	54C01	Circuit Court	1.13	1.00	1.13	1.12	1.08	1.04	-0.09
	54D01	Superior Court 1	1.20	1.00	1.20	1.13	1.12	1.01	-0.19
Montgomery	54D01	Superior Court 2	0.91	1.00	0.91	1.03	1.07	0.96	0.05
	51502	County Total	3.24	3.00	1.08	3.29	3.27	1.01	3.00
	55C01	Circuit Court	1.51	1.20	1.26	1.48	1.22	1.22	-0.04
	55D01	Superior Court 1	1.19	1.25	0.95	1.19	1.33	0.90	-0.04
Morgan						1.10			

				eighted Cas Measures	eload	Weig	nporary Ad hted Caselo Measures		
County	Court	Court Name	Need	Have	Util	Need	Have	Util	Change
-	55D03	Superior Court 3	1.12	1.04	1.08	1.14	1.05	1.09	0.01
		County Total	4.85	4.74	1.02	5.03	4.88	1.03	
	56C01	Circuit Court	0.47	1.00	0.47	0.50	1.00	0.50	0.03
Newton	56D01	Superior Court	0.76	1.00	0.76	0.78	1.00	0.78	0.02
		County Total	1.24	2.00	0.62	1.28	2.00	0.64	
	57C01	Circuit Court	1.00	1.00	1.00	1.06	1.17	0.90	-0.1
	57D01	Superior Court 1	1.30	1.00	1.30	1.28	1.02	1.25	-0.06
Noble	57D02	Superior Court 2	1.14	1.00	1.14	1.14	1.05	1.09	-0.05
		County Total	3.45	3.00	1.15	3.48	3.24	1.07	
	58C01	Circuit Court	0.40	0.50	0.79	0.41	0.54	0.75	-0.04
Ohio	30001	County Total	0.40	0.50	0.79	0.41	0.54	0.75	-0.04
	59C01	Circuit Court	1.00	1.00	1.00	1.06	1.10	0.73	-0.04
Orango	59D01	Superior Court	1.04	1.00	1.04	1.10	1.00	1.10	0.06
Orange	29D01	County Total	2.04	2.00	1.02	2.16	2.10	1.03	0.00
	60C01	Circuit Court 1	0.91	1.00	0.91	0.80		0.77	0.1/
Owen	60C01		0.81	1.30	0.91	3.44	1.04 1.35	2.56	-0.14 1.88
Owen	60C02	Circuit Court 2							1.00
	01001	County Total	1.78	2.30	0.78	4.25	2.39	1.78	0.07
Parke	61C01	Circuit Court	1.29	1.00	1.29	1.30	1.06	1.22	-0.07
	20001	County Total	1.29	1.00	1.29	1.30	1.06	1.22	
Perry	62C01	Circuit Court	1.95	2.00	0.97	1.91	2.01	0.95	-0.02
		County Total	1.95	2.00	0.97	1.91	2.01	0.95	
Pike	63C01	Circuit Court	1.37	1.50	0.91	1.35	1.57	0.86	-0.05
		County Total	1.37	1.50	0.91	1.35	1.57	0.86	
	64C01	Circuit Court	2.90	2.20	1.32	2.86	2.28	1.26	-0.06
	64D01	Superior Court 1	2.07	2.20	0.94	2.04	2.20	0.93	-0.01
	64D02	Superior Court 2	1.99	2.20	0.90	1.98	2.41	0.82	-0.09
Porter	64D03	Superior Court 3	1.47	1.10	1.34	1.48	1.10	1.34	0
	64D04	Superior Court 4	1.37	1.10	1.24	1.38	1.10	1.26	0.01
	64D06	Superior Court 6	1.15	1.10	1.05	1.17	1.10	1.06	0.01
		County Total	10.96	9.90	1.11	10.91	10.19	1.07	
	65C01	Circuit Court	0.86	1.00	0.86	0.87	1.02	0.85	-0.01
Posey	65D01	Superior Court	0.82	1.00	0.82	0.86	1.02	0.84	0.01
		County Total	1.69	2.00	0.84	1.73	2.05	0.85	
	66C01	Circuit Court	0.50	1.00	0.50	1.31	1.01	1.30	0.8
Pulaski	66D01	Superior Court	0.69	1.00	0.69	0.32	1.10	0.29	-0.4
		County Total	1.19	2.00	0.59	1.63	2.10	0.78	
	67C01	Circuit Court	1.32	1.01	1.31	1.30	1.16	1.12	-0.18
Putnam	67D01	Superior Court	1.23	1.00	1.23	1.25	1.19	1.05	-0.18
		County Total	2.55	2.01	1.27	2.55	2.35	1.09	
	68C01	Circuit Court	0.81	1.00	0.81	0.81	1.01	0.80	0
Randolph	68D01	Superior Court	0.87	1.00	0.87	0.87	1.02	0.85	-0.02
		County Total	1.68	2.00	0.84	1.68	2.02	0.83	
	69C01	Circuit Court	1.30	1.00	1.30	1.37	1.02	1.34	0.04
Ripley	69D01	Superior Court	0.72	1.00	0.72	0.85	1.06	0.80	0.08
Tupioy	00201	County Total	2.03	2.00	1.01	2.22	2.08	1.07	0.00
	70C01	Circuit Court	0.77	1.00	0.77	0.76	1.02	0.74	-0.03
Rush	70D01	Superior Court	0.88	1.00	0.88	0.91	1.01	0.90	0.02
Rusii	70001	County Total	1.65	2.00	0.83	1.67	2.03	0.82	0.02
	72C01	Circuit Court	1.87	1.10	1.70	1.00	1.67	0.60	-1.1
Scott	72D01			1.10					-0.86
Scott	12001	Superior Court	1.09		1.07	0.29	1.38	0.21	-0.80
	70001	County Total	2.96	2.12	1.40	1.29	3.06	0.42	0.07
	73C01	Circuit Court	1.19	1.30	0.92	1.32	1.33	0.99	0.07
Shelby	73D01	Superior Court 1	1.55	1.30	1.19	1.58	1.36	1.16	-0.03
•	73D02	Superior Court 2	1.39	1.30	1.07	1.40	1.36	1.03	-0.03
		County Total	4.13	3.90	1.06	4.30	4.05	1.06	
Spencer	74C01	Circuit Court	1.42	1.00	1.42	1.42	1.08	1.31	-0.11

					eighted Cas Measures	eload	Weigl	nporary Ad hted Caselo Measures		
County	Court	Court Name		Need	Have	Util	Need	Have	Util	Change
			County Total	1.42	1.00	1.42	1.42	1.08	1.31	
	71C01	Circuit Court		3.10	4.00	0.78	3.19	4.00	0.80	0.02
	71D01	Superior Court 1		1.78	1.50	1.18	1.90	1.54	1.23	0.05
	71D02	Superior Court 2		1.46	1.50	0.97	1.49	1.55	0.96	-0.01
	71D03	Superior Court 3		1.31	1.50	0.87	1.28	1.61	0.79	-0.08
	71D04	Superior Court 4		1.24	1.50	0.82	1.24	1.53	0.81	-0.01
St. Joseph	71D05	Superior Court 5		1.77	1.50	1.18	1.80	1.61	1.11	-0.06
	71D06	Superior Court 6		1.33	1.50	0.88	1.36	1.56	0.87	-0.01
	71D07	Superior Court 7		1.29	1.50	0.86	1.34	1.54	0.87	0.01
	71D08	Superior Court 8		1.42	1.50	0.95	1.48	1.55	0.96	0.01
	71J01	Probate Court		5.59	4.00	1.40	5.60	4.36	1.28	-0.11
			County Total	20.30	20.03	1.01	20.67	20.86	0.99	
QL: I.	75C01	Circuit Court	·	1.38	2.00	0.69	1.16	2.01	0.58	-0.11
Starke			County Total	1.38	2.00	0.69	1.16	2.01	0.58	
	76C01	Circuit Court	,	1.31	1.60	0.82	1.32	1.60	0.82	0.01
Steuben	76D01	Superior Court		0.87	1.40	0.62	0.86	1.46	0.59	-0.03
			County Total	2.17	3.00	0.72	2.18	3.06	0.71	
	77C01	Circuit Court	,	1.03	1.50	0.68	0.86	1.52	0.57	-0.12
Sullivan	77D01	Superior Court		0.63	1.00	0.63	0.66	1.08	0.61	-0.02
			County Total	1.66	2.50	0.66	1.52	2.59	0.59	
	78C01	Circuit Court		0.70	1.00	0.70	0.73	1.05	0.69	-0.01
Switzerland	1000		County Total	0.70	1.00	0.70	0.73	1.05	0.69	
	79C01	Circuit Court		1.26	1.22	1.03	1.29	1.30	0.99	-0.03
	79D01	Superior Court 1		1.16	1.12	1.03	1.17	1.16	1.01	-0.02
	79D02	Superior Court 2		1.52	1.22	1.24	1.57	1.29	1.22	-0.02
	79D03	Superior Court 3		1.84	2.36	0.78	1.83	2.40	0.76	-0.02
Tippecanoe	79D04	Superior Court 4		1.98	1.23	1.61	2.02	1.41	1.44	-0.17
	79D05	Superior Court 5		1.78	1.16	1.53	1.76	1.17	1.50	-0.03
	79D06	Superior Court 6		1.99	1.14	1.74	1.99	1.18	1.68	-0.06
		Superior Source	County Total	11.53	9.46	1.22	11.64	9.91	1.17	0.00
	80C01	Circuit Court	County Fotos	1.03	1.10	0.94	1.04	1.16	0.90	-0.04
Tipton	33332	Silvan Stan	County Total	1.03	1.10	0.94	1.04	1.16	0.90	0.0 .
	81C01	Circuit Court	county rotal	0.47	1.00	0.47	0.51	1.00	0.51	0.04
Union	02002	Silvan Stan	County Total	0.47	1.00	0.47	0.51	1.00	0.51	0.0 .
	82C01	Circuit Court	County Fotos	4.04	3.00	1.35	3.97	3.33	1.19	-0.16
	82D01	Superior Court 1		2.23	1.75	1.27	2.36	1.79	1.32	0.05
	82D02	Superior Court 2		1.82	1.20	1.52	1.95	1.28	1.53	0.02
	82D03	Superior Court 3		1.67	1.50	1.11	1.92	1.55	1.24	0.13
Vanderburgh	82D04	Superior Court 4		3.56	2.30	1.55	3.59	2.30	1.56	0.01
• and on building	82D05	Superior Court 5		2.24	1.75	1.28	2.34	1.80	1.30	0.01
	82D06	Superior Court 6		2.21	1.75	1.26	2.24	1.84	1.22	-0.05
	82D07	Superior Court 7		2.18	1.75	1.25	2.33	1.78	1.31	0.07
	02501	Caponer Court	County Total	19.96	15.00	1.33	20.71	15.67	1.32	0.01
	83C01	Circuit Court	County Total	1.40	1.00	1.40	1.40	1.12	1.24	-0.15
Vermillion	00001	Girdan Godin	County Total	1.40	1.00	1.40	1.40	1.12	1.24	0.10
	84C01/D03	Circuit/Superior Co		3.69	2.20	1.68	3.65	2.29	1.59	-0.09
	84D01	Superior Court 1	our o	1.30	1.05	1.24	1.33	1.11	1.20	-0.04
	84D02	Superior Court 2		1.22	1.00	1.22	1.22	1.00	1.22	0.04
Vigo	84D04	Superior Court 4		1.43	1.00	1.43	1.42	1.12	1.27	-0.16
* 16°	84D05	Superior Court 5		1.43	1.00	1.09	1.42	1.12	0.97	-0.10
	84D06	Superior Court 6		1.31	1.00	1.31	1.33	1.12	1.24	-0.06
	04000	Superior Court 0	County Total	10.03	7.25	1.38	10.03	7.71	1.30	-0.00
	85C01	Circuit Court	County Total	1.22	1.00	1.22	1.19	1.10	1.08	-0.15
Wabash	85D01	Superior Court		1.15	1.00	1.15	1.15	1.10	1.08	-0.15
Managii	00001	Superior Court	County Total	2.38	2.00		2.33		1.09	-0.00
Marron	96001	Circuit Court	County Total			1.19		2.15		0.00
Warren	86C01	Circuit Court		0.56	1.00	0.56	0.61	1.21	0.51	-0.06

					ighted Cas Measures	eload	2017 Temporary Adjusted Weighted Caseload Measures			Change
County	Court	Court Name	Court Name			Util	Need	Have	Util	Change
			County Total	0.56	1.00	0.56	0.61	1.21	0.51	
	87C01	Circuit Court		1.40	1.20	1.17	1.39	1.21	1.15	-0.02
Warrick	87D01	Superior Court 1		1.45	1.40	1.03	1.44	1.49	0.97	-0.06
Wallick	87D02	Superior Court 2		1.24	1.40	0.88	1.24	1.40	0.89	0
			County Total	4.08	4.00	1.02	4.07	4.10	0.99	
	88C01	Circuit Court		1.00	1.00	1.00	1.15	1.05	1.10	0.09
Washington	88D01	Superior Court		0.97	1.00	0.97	0.93	1.00	0.93	-0.04
			County Total	1.98	2.00	0.99	2.08	2.05	1.02	
	89C01	Circuit Court		1.04	1.17	0.89	1.09	1.17	0.94	0.05
	89D01	Superior Court 1		1.07	1.17	0.91	1.05	1.22	0.86	-0.05
Wayne	89D02	Superior Court 2		1.02	1.17	0.88	1.03	1.23	0.84	-0.03
	89D03	Superior Court 3		2.08	2.00	1.04	2.09	2.00	1.04	0
			County Total	5.21	5.51	0.95	5.26	5.62	0.94	
	90C01	Circuit Court		0.95	1.00	0.95	0.98	1.05	0.92	-0.03
Wells	90D01	Superior Court		0.69	1.00	0.69	0.65	1.04	0.62	-0.06
			County Total	1.64	2.00	0.82	1.62	2.09	0.78	
	91C01	Circuit Court		0.90	1.00	0.90	1.02	1.04	0.98	0.08
White	91D01	Superior Court		0.81	1.00	0.81	0.81	1.00	0.81	0
			County Total	1.71	2.00	0.86	1.83	2.04	0.90	
	92C01	Circuit Court		1.27	1.01	1.26	1.27	1.23	1.03	-0.23
Whitley	92D01	Superior Court		1.19	1.00	1.19	1.18	1.02	1.16	-0.04
		_	County Total	2.47	2.01	1.23	2.45	2.26	1.09	
State		Grand Total		498.99	463.92	1.08	508.74	486.29	1.00	

Caseload Allocation Plans

IOCS, per Administrative Rule 1, reviews caseload allocation plans every year for certain Indiana counties based on a schedule set forth by the rule. These plans detail which types of cases are assigned to a given court. The review, based on the statistical data collected, ensures that the courts of record in the scheduled counties have an even distribution of judicial workload. Counties normally must submit new plans or resubmit existing plans, if no changes are required, every two years. Due to new weighted caseload factors from the weighted caseload study published in 2016, however, the Indiana Supreme Court required all counties to review caseload allocation plans in 2017 and submit new plans if necessary.

Review of Disciplinary Grievances

IOCS's staff conducts preliminary investigations when disciplinary grievances are filed against members, or staff, of the Indiana Supreme Court Disciplinary Commission. In 2017, there were six requests for investigation referred to our office; one against a hearing officer, one against an attorney involved in an underlying case, and four complaints against Commission members/staff. The IOCS staff attorney assigned to review and investigate these complaints found that none raised a substantial question of misconduct and recommended dismissal.

Commercial Court Pilot Project

The Commercial Court Pilot Project was established by Supreme Court order on January 20, 2016, and launched on June 1, 2016, for a 3-year term. Commercial courts are designed to promote efficient resolution of business disputes by reducing litigation costs and promoting earlier and more frequent settlement of cases.

This pilot developed interim Commercial Court Rules and specialized trial court dockets to handle complex business litigation when agreed by the parties. The six specially trained judges that are part of the pilot are:

- Judge Craig Bobay, Allen Superior Court Civil Division
- Judge Stephen Bowers, Elkhart Superior Court 2
- Judge Richard D'Amour, Vanderburgh Superior Court
- Judge Maria Granger, Floyd Superior Court
 3
- · Judge John Sedia, Lake Superior Court
- Judge Heather Welch, Marion Superior Court, Civil Division 1

Four attorneys have been hired as clerks to aid these judges' efficiency. In 2017, the first full year of the pilot, 158 cases were docketed in the Commercial Court Pilot Program. The majority of the cases involve breach of contract.

Since the inception of the pilot, according to the US Chamber of Commerce's Institute for Legal Reform Pilot, Indiana has risen from 18th to 15th best court system for business litigants in the country. Given the success of the pilot, the pilot judges, along with a working group of attorneys, professors, and Indiana businesses, are tirelessly working to convert this pilot project to a permanent staple in the court system that will serve the litigants, businesses, and citizens of Indiana.

Court Reporter Services

Indiana trial court reporters are responsible for keeping the record of proceedings and preparing a transcript when requested. They typically have other court-related responsibilities in addition to court reporting duties. Reporters are county employees but most also derive additional revenue from the preparation of transcripts. Because county local court rules dictate the amount allowed to be charged, transcript preparation rates fluctuate from a low of \$2.50 to a high of \$7.50 per page.

There were 499 court reporters who filed a report of additional revenue earned from transcription services. The total income reported for 2017 was \$1,416,922, for an average transcript income of \$2,839 per reporter.

Court Reporter Transcript Fees

Court Reporters prepare transcripts under three categories:

- State indigent transcript a transcript that is paid for from state funds and is for the use on behalf of a litigant who has been declared indigent by a court.
- County indigent transcript a transcript that is paid for from county funds and is for the use on behalf of a litigant who has been declared indigent by a court.
- Private Transcript a transcript is paid for by a private party.

County Court Reporter Fees by Page

County Name	Effective Date	Maximum State Indigent Transcript	Maximum County Indigent Transcript	Maximum Private Transcript	Maximum Copy Rate	Maximum Expedited Transcript
Adams	7/1/2011	\$5.00	\$5.00	\$5.00	\$1.00	\$8.00 within 7 days \$8.50 within 24 hours
Allen	7/1/2016	\$4.75	\$4.75	\$4.75	\$1.00	\$7.00
Bartholomew	1/1/2017	\$4.50	\$4.50	\$4.50	\$1.00	\$5.50 within 5 working days, \$6.50 within 24 hours
Benton	12/4/2004	\$3.75	\$3.75	\$3.75	\$1.00	\$7.00 within 14 days \$10.00 within 7 days
Blackford	7/1/2014	\$4.25	\$4.25	\$4.25		\$6.25 within 3 days; \$7.25 within 24 hours
Boone	1/1/2009	\$4.25	\$4.25	\$4.25		Not to exceed \$8.50 per page
Brown	1/1/2016	\$4.00	\$4.00	\$4.00	private-cost of paper used at a per page cost	\$5.00 within 3 days; \$6.00 withir 24 hours
Carroll	5/11/2013	\$4.00	\$4.00	\$4.00		\$6.00 for rush within 7 days
Cass	1/1/2017	\$5.00	\$5.00	\$5.00		
Clark	1/1/2012	\$5.50	\$5.50	\$5.50		\$12.50 24 hours or less \$10.00 within 3 working days \$7.50 within 3 working days
Clay	1/1/2012	\$4.00	\$4.00	\$4.00		\$6.50 within 24 hrs., \$5.00 within 3 working days
Clinton	7/28/2017	\$5.00	\$5.00	"\$5.00 \$6.00 when hearing was held in excess of 4 years prior to the request		\$7.00 to be completed within 5 days
Crawford	8/28/2007	\$5.00	\$5.00	\$5.00		\$10 within 24 hours \$7 within 3 working days
Daviess	1/1/2016	\$4.50	\$4.50	\$4.50	\$1.00	\$6 within 7 working days
Dearborn	3/3/2015	\$0	\$0	\$4.50 \$2.25 per page for a copy	\$1.00 Indigent \$2.25 Private	\$5.00
Decatur	1/1/2017	\$4.25/45 days for standard appeal, \$4.25/30days for non-appeal	\$4.25/45 days for standard appeal, \$4.25/30days for non-appeal	\$4.25/45 days for standard appeal, \$4.25/30days for non- appeal		\$5.25/14 days, \$6.00/7 days, \$7.50/3 days, \$8.50/1day

County Name	Effective Date	Maximum State Indigent Transcript	Maximum County Indigent Transcript	Maximum Private Transcript	Maximum Copy Rate	Maximum Expedited Transcript
DeKalb	7/1/2017	\$5.00	\$5.00	\$6.00		\$6.00 within 5 working days
Delaware	12/17/2003	\$4.00	\$4.00	\$4.25	\$1.00	\$7.00/Indigent \$7.25/private 24 hours \$6.00/Indigent \$6.25/private 3 working days \$6.25 within 3 days
Dubois	7/26/2004	\$4/appeal \$3.50/other	\$4/appeal \$3.50/other	\$4/appeal \$3.50/other		
Elkhart	5/1/2017	\$4.00	\$4.00	\$4.00	\$2.00	\$6.00
Fayette	1/1/2010	\$3.75	\$3.75	\$3.75	\$1.00	
Floyd	1/1/2012	\$5.50	\$5.50	\$5.50	\$2.75	\$10.00 within 24 hours \$8.50 expedited and over 50 pages
Fountain	10/20/2003	\$3.50	\$3.50	\$3.50		\$3.50
Franklin	1/5/2008	\$4.00	\$4.00	\$4.00		
Fulton	5/27/1998	\$3.50	\$0	\$3.50		
Gibson	11/12/2002	\$7.50	\$7.50	\$7.50		
Grant	1/1/2001	\$4.50	\$4.50	\$4.50		
Greene	3/15/2017	\$4.00	\$4.00	\$4.00	\$1.00	if a private party, \$1.50 per page surcharge for transcripts to be prepared in less than 30 days if approved by the presiding Judge of the Court
Hamilton	4/1/2013	\$4.75	\$4.75	\$4.75		
Hancock	5/1/2013	Depos: \$3.50 - originals, \$2.00 - copies, Transcripts: \$5.00-originals, \$3.00- copies	Depos: \$3.50 - originals, \$2.00 - copies, Transcripts: \$5.00-originals, \$3.00- copies	Depos: \$4.00 originals, \$2.25 copies; Transcripts: \$5.00 originals, \$2.85 copies		
Harrison	1/5/2008	\$5.00	\$5.00	\$5.00	\$2.50	\$8.50 24 hours; \$7.50 within 5 days
Hendricks	1/1/2017	\$5.50	\$5.50	\$5.50	pursuant to a Schedule of Transcript Supplies	\$10.50/24 hours or less, \$7.50/3 working days
Henry	8/26/2006	\$0	\$0	\$4 for private practice work and transcripts payable to the Henry County Treasurer		- ,
Howard	2/28/2006	\$4.00	\$4.00	\$4.00		
Huntington	1/1/2010	\$3.50	\$3.50	\$4.00		
Jackson	7/29/2008	\$4.00	\$4.00	\$4.00		
Jasper	12/15/1998	\$3.50	\$3.50	\$3.50	\$1.00	\$7.50

County Name	Effective Date	Maximum State Indigent Transcript	Maximum County Indigent Transcript	Maximum Private Transcript	Maximum Copy Rate	Maximum Expedited Transcript
Jay	7/1/1998	\$3.50	\$3.50	\$3.50		
Jefferson	8/31/2007	\$5.00	\$5.00	\$4.50	\$2.50	\$8.00 within 24 hours \$6.50 within 3 working days
Jennings	7/1/2011	\$5.00	\$5.00	\$5.00		\$6 for 3 days or less
Johnson	5/1/2013	\$5.00	\$5.00	\$5.00	\$1.00 uncertified copy	Up to \$6.25 at judge's discretion
Knox	1/1/2017	\$4.25/45 days for standard appeal, \$4.25/30days for non-appeal	\$4.25/45 days for standard appeal, \$4.25/30days for non-appeal	\$4.25/45 days for standard appeal, \$4.25/30days for non- appeal		\$5.25/14 days, \$6.00/7 days, \$7.50/3 days, \$8.50/1day
Kosciusko	8/1/2014	\$4.00	\$4.00	\$4.00		\$4.50
LaGrange	6/15/2016	\$4.50	\$4.50	\$4.50	fee per page is amount charged for copies by the Clerk of that Court	\$7.00 within 5 working days
Lake	1/1/2011	\$4.00	\$4.00	\$4.00	\$2.00 for additional copy	Expedited County add \$1.00 Expedited Private add \$1.50 Daily transcript add \$2.50 Hourly transcript add \$3.50
LaPorte	10/1/2016	\$4.50 for regular and \$4.75 for appeal transcripts	\$4.50 for regular and \$4.75 for appeal transcripts	\$5.00 for regular and \$5.25 for appeal transcripts		\$7.00 for county or state indigent, \$8.00 for private
Lawrence	12/01/20017	\$5.00	\$5.00	\$5.50	\$2.00	
Madison	7/15/2014	\$4.50	\$4.50	\$4.50	\$1.00	Up to \$5.50
Marion	11/3/2016	\$3.50 for state indigent, \$4.00 for County Prosecuting Attorney	\$3.00 for county indigent; \$4.00 for County Prosecuting Attorney	\$4.50	\$1.00	\$5.50 within 7 days; \$8.00 for daily transcript
Marshall	1/1/2010	\$3.50	\$3.50	\$3.50		\$5.50 prepared within 24 hours \$4.50 prepared within 72 hours
Martin	7/1/2011	\$4.75, Index and Table of Contents at \$4.00	\$4.75, Index and Table of Contents at \$4.00	\$4.75, Index and Table of Contents at \$4.00		\$6.00 for private within 3 working days
Miami	3/1/2017	\$4.00	\$4.00	\$5.00		Additional \$1.50 per page within 14 days
Monroe	1/1/2017	\$4.00 non-appellate, \$4.50 appellate	\$4.00 for routine county indigent, \$4.50 for appellate, no fee for copy of indigent	\$5.00 non-appellate, \$5.50 appellate	\$2.00 for a prepared transcript	\$8.50 category 1 private \$7.50 category 2 private \$6.50 Category 3 private

County Name	Effective Date	Maximum State Indigent Transcript	Maximum County Indigent Transcript	Maximum Private Transcript	Maximum Copy Rate	Maximum Expedited Transcript
			transcript when preparation of same has already been paid by county			
Montgomery	01/01/2011	\$4.00	\$4.00	\$4.00		\$6.00 prepared within 2 weeks
Morgan	1/1/2009	\$5.00 appeal; \$4.50 non- appeal	\$5.00 appeal; \$4.50 non- appeal	\$5.00 appeal; \$4.50 non-appeal		\$6.50 non-appea within 14 days
Newton	9/18/2017	\$3.50	\$3.50	\$3.50		\$6.00 private within 24 hours
Noble	8/3/2001	\$4.50	\$4.50	\$4.50		\$7.00 within 5 working days
Ohio	6/16/2015	\$0.00	\$0.00	\$4.50	\$1.00 indigent \$2.25 private	\$5 within 30 working days
Orange	7/23/2007	\$5.00	\$5.00	\$5.00		\$10.00 within 24 hours \$7.00 within 3 working days
Owen	1/24/2002	\$4.00	\$4.00	\$4.00		
Parke	1/1/2005	\$4.00	\$4.00	\$4.00	\$2.00	\$8.00 within 24 hours \$6.50 within 3 working days
Perry	1/1/2009	\$4.50	\$4.50	\$4.50		
Pike	10/7/2002	\$4.25	\$4.25	\$4.25		
Porter	3/1/2017	\$4.25 appeal; \$4.00 non- appeal	\$4.75 appeal; \$4.50 non- appeal	\$5.75 appeal; \$5.50 non-appeal	\$2.00	\$8.50 private \$6.50 indigent 7 days or less
Posey	9/20/2006	\$4.00	\$4.00	\$4.00	\$1.00	Twice the maximum rate if within 30 days
Pulaski	1/1/2011	\$4.00	\$4.00	\$4.00		
Putnam	7/1/2017	\$4.50	\$4.50	\$5.00		
Randolph	2/11/2013	\$4.25	\$4.25	\$4.50	1/2 of per page fee	Indigent: \$6.25 3 days \$7.25 24 hours Private: \$6.25 3 days \$7.25 24 hours
Ripley	1/1/2010	\$5.00	\$5.00	\$5.00	\$1.75	\$6.50 per page within 5 working days
Rush	1/1/2002	\$3.50	\$3.50	\$3.50	\$1.25	
Saint Joseph	1/1/2010	\$3.50	\$3.50	\$3.50	\$1.50 for existing transcript	\$6.00 overnight \$4.50 within 3 working days
Scott	1/1/2017	\$5.50	\$5.50	\$5.50		\$10.50 within 24 hours \$7.50 within 3 working days
Shelby	7/1/2017	\$5.50, \$4.50 for deposition	\$5.50, \$4.50 for deposition	\$5.50, \$4.50 for deposition	\$1.50 for depositions, \$1.75 ordinary	\$9.00

County Name	Effective Date	Maximum State Indigent Transcript	Maximum County Indigent Transcript	Maximum Private Transcript	Maximum Copy Rate	Maximum Expedited Transcript
Spencer	4/1/2017	\$5.00 and \$5.50 if headers are included	\$5.00 and \$5.50 if headers are included	\$5.00 and \$5.50 if headers are included	\$2.00	\$2.00 additional
Starke	3/7/2007	\$3.25	\$3.25	\$3.25		
Steuben	9/18/2017	\$5.00	\$5.00	\$5.00		
Sullivan	1/1/2013	\$4.75	\$4.75	\$4.75 1/2 cost of original transcript		\$8.00 and \$11.00 within 3 working days
Switzerland	4/1/2009	\$3.50	\$3.50	\$3.50	\$1.75	
Tippecanoe	4/7/2017	\$4.50	\$4.50	\$4.50	\$1.00 (state indigent or private)	\$8.50 within 24 hours \$7.50 within 5 days' notice, \$10.00 over 150 within 15 days
Tipton	6/1/1998	\$3.25	\$3.25	\$3.25		
Union	3/15/2008	\$4.00	\$4.00	\$4.00	\$1.00	
Vanderburgh	1/1/2008	\$4.25 for appeals \$3.75 for all others	\$4.25 for appeals \$3.75 for all others	\$4.25 for appeals \$3.75 for all others	\$1.50	Additional \$1.50 per page within 10 calendar days
Vermillion	1/1/2013	\$4.00	\$4.00	\$4.00	\$2.00	\$7.00 within 24 hours, \$5.50 within 3 working days \$4.50 within 3 working days
Vigo	1/1/2017	\$4.50	\$4.50	\$4.50		\$7.00 within 24 hours \$5.50 within 3 working days
Wabash	9/1/2015	\$4.50	\$4.50	\$5.00	\$0.05 indigent w/county copy equip; \$0.10 private	\$1.00 additional (anything prepared in 10 days or less)
Warren	5/26/1998	\$2.50	\$2.50	\$2.50		
Warrick	1/1/2009	\$3.50 and \$4.00 if marginal notes included	\$3.50 and \$4.00 if marginal notes included	\$3.50 and \$4.00 if marginal notes included	\$1.00	Private only- Additional \$2.00 if in less than 10 days
Washington	9/4/2007	\$5.00	\$5.00	\$5.00		\$8.00 within 24 hours \$6.50 within 3 working days
Wayne	1/1/2013	\$4.00	\$4.00	\$4.00 \$1.00		
Wells	1/1/2008	\$4.00	\$4.00	\$4.00 \$1-State & Private \$0.25 - County		
White	6/1/1998			\$4.00		
Whitley	7/1/2017	\$4.50	\$4.50	\$4.50	\$1.00 indigent	

Court Reporter Income

Court reporters are required to report annually the total money collected for the preparation of transcripts for hearings and appeals.

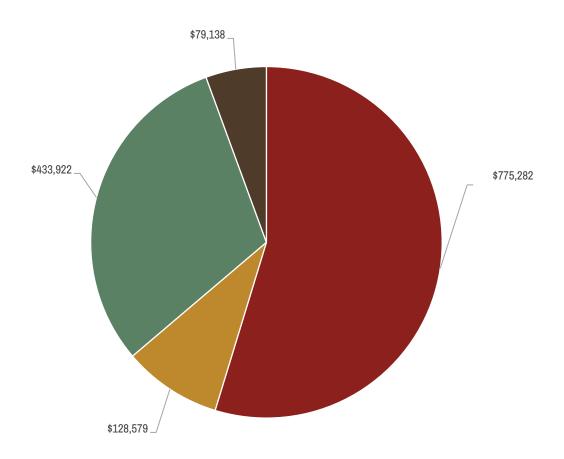
2017 Court Reporter Income by County

County Name	Number of Court Reporters	Money Collected for Indigent Transcripts, Depositions and Hearings	Money Collected for Government Transcripts	Money Collected for all other Transcripts, Depositions and Hearings	Total Money Collected (Transcripts, Depositions and Hearings)	Money Collected for Copies	Total Money Collected (All Sources)
Adams	6	\$335	\$415	\$2,610	\$3,360	\$41	\$3,401
Allen	13	\$6,039	\$789	\$4,428	\$11,255	\$694	\$11,949
Bartholomew	10	\$9,394	\$709	\$1,822	\$11,924	\$0	\$11,924
Benton	2	\$225	\$0	\$1,367	\$1,592	\$0	\$1,592
Blackford	3	\$0	\$0	\$0	\$0	\$0	\$0
Boone	3	\$2,866	\$5,100	\$4,692	\$12,658	\$846	\$13,504
Brown	3	\$14,462	\$0	\$3,357	\$17,819	\$0	\$17,819
Carroll	3	\$1,171	\$185	\$3,516	\$4,872	\$415	\$5,287
Cass	5	\$12,147	\$0	\$4,593	\$16,740	\$1,218	\$17,958
Clark	7	\$13,410	\$253	\$3,980	\$17,643	\$228	\$17,871
Clay	1	\$0	\$0	\$0	\$0	\$0	\$0
Clinton	3	\$9,245	\$122	\$3,831	\$13,198	\$1,558	\$14,756
Crawford	1	\$3,002	\$0	\$480	\$3,482	\$221	\$3,703
Daviess	7	\$563	\$491	\$667	\$1,720	\$48	\$1,768
Dearborn	5	\$7,650	\$915	\$3,564	\$12,130	\$0	\$12,130
Decatur	4	\$2,821	\$410	\$0	\$3,230	\$672	\$3,902
DeKalb	4	\$4,210	\$0	\$1,005	\$5,215	\$0	\$5,215
Delaware	9	\$20,725	\$593	\$4,877	\$26,194	\$1,613	\$27,807
Dubois	10	\$2,716	\$32	\$886	\$3,633	\$0	\$3,633
Elkhart	9	\$13,844	\$1,121	\$14,388	\$29,354	\$1,642	\$30,996
Fayette	1	\$435	\$0	\$0	\$435	\$0	\$435
Floyd	4	\$8,308	\$163	\$6,379	\$14,849	\$306	\$15,155
Fountain	2	\$0	\$0	\$0	\$0	\$0	\$0
Franklin	6	\$1,380	\$0	\$1,965	\$3,345	\$172	\$3,517
Fulton	2	\$0	\$0	\$7,320	\$7,320	\$0	\$7,320
Gibson	4	\$0	\$0	\$306	\$306	\$0	\$306
Grant	7	\$17,151	\$915	\$6,856	\$24,923	\$755	\$25,678
Greene	7	\$5,869	\$130	\$709	\$6,707	\$63	\$6,770
Hamilton	9	\$7,867	\$335	\$30,888	\$39,090	\$60	\$39,150

County Name	Number of Court Reporters	Money Collected for Indigent Transcripts, Depositions and Hearings	Money Collected for Government Transcripts	Money Collected for all other Transcripts, Depositions and Hearings	Total Money Collected (Transcripts, Depositions and Hearings)	Money Collected for Copies	Total Money Collected (All Sources)
Hancock	8	\$15,317	\$0	\$2,487	\$17,804	\$1,312	\$19,115
Harrison	5	\$0	\$0	\$3,571	\$3,571	\$0	\$3,571
Hendricks	16	\$44,653	\$1,968	\$22,422	\$69,042	\$961	\$70,003
Henry	2	\$2,053	\$0	\$604	\$2,657	\$0	\$2,657
Howard	3	\$1,752	\$82	\$551	\$2,385	\$0	\$2,385
Huntington	3	\$3,896	\$0	\$432	\$4,328	\$0	\$4,328
Jackson	10	\$0	\$0	\$0	\$0	\$0	\$0
Jasper	2	\$932	\$0	\$2,435	\$3,367	\$19	\$3,386
Jay	2	\$1,099	\$0	\$646	\$1,745	\$0	\$1,745
Jefferson	3	\$14,000	\$60	\$1,415	\$15,475	\$1,873	\$17,348
Jennings	7	\$5,136	\$544	\$2,889	\$8,569	\$104	\$8,673
Johnson	6	\$7,532	\$930	\$24,580	\$33,042	\$2,760	\$35,802
Knox	5	\$161	\$620	\$0	\$782	\$0	\$782
Kosciusko	5	\$7,935	\$0	\$1,912	\$9,847	\$210	\$10,057
LaGrange	2	\$0	\$0	\$0	\$0	\$0	\$0
Lake	19	\$38,682	\$5,638	\$40,908	\$85,228	\$18,726	\$103,953
LaPorte	4	\$13,218	\$4,087	\$6,423	\$23,727	\$606	\$24,333
Lawrence	7	\$16,723	\$1,500	\$3,053	\$21,275	\$5,397	\$26,672
Madison	4	\$12,664	\$386	\$1,429	\$14,478	\$1,655	\$16,133
Marion	58	\$164,100	\$27,924	\$80,596	\$272,620	\$8,986	\$281,606
Marshall	3	\$2,282	\$49	\$3,186	\$5,517	\$0	\$5,517
Martin	3	\$0	\$0	\$0	\$0	\$0	\$0
Miami	4	\$1,746	\$3,229	\$1,118	\$6,092	\$0	\$6,092
Monroe	17	\$15,355	\$0	\$1,774	\$17,129	\$0	\$17,129
Montgomery	2	\$6,747	\$150	\$2,600	\$9,497	\$0	\$9,497
Morgan	5	\$5,473	\$258	\$5,688	\$11,418	\$147	\$11,565
Newton	2	\$2,646	\$956	\$1,819	\$5,420	\$1,092	\$6,512
Noble	3	\$2,363	\$0	\$8,444	\$10,806	\$0	\$10,806
Ohio	0	\$11,476	\$7,655	\$4,360	\$23,491	\$4,980	\$28,470
Orange	5	\$8,040	\$0	\$3,338	\$11,378	\$9	\$11,387
Owen	2	\$9,301	\$0	\$859	\$10,160	\$118	\$10,278
Parke	2	\$5,116	\$0	\$683	\$5,798	\$0	\$5,798
Perry	2	\$4,835	\$244	\$1,750	\$6,828	\$622	\$7,450
Pike	4	\$10,073	\$328	\$20,304	\$30,705	\$1,540	\$32,245
Porter	8	\$845	\$563	\$1,068	\$2,476	\$269	\$2,745

County Name	Number of Court Reporters	Money Collected for Indigent Transcripts, Depositions and Hearings	Money Collected for Government Transcripts	Money Collected for all other Transcripts, Depositions and Hearings	Total Money Collected (Transcripts, Depositions and Hearings)	Money Collected for Copies	Total Money Collected (All Sources)
Posey	6	\$404	\$32	\$124	\$560	\$0	\$560
Pulaski	1	\$3,112	\$0	\$3,381	\$6,493	\$821	\$7,314
Putnam	5	\$10,216	\$35	\$0	\$10,251	\$831	\$11,081
Randolph	4	\$4,092	\$23,375	\$3,777	\$31,243	\$0	\$31,243
Ripley	4	\$1,694	\$0	\$362	\$2,056	\$0	\$2,056
Rush	3	\$3,155	\$0	\$1,851	\$5,006	\$0	\$5,006
St. Joseph	2	\$5,617	\$3,021	\$2,039	\$10,677	\$204	\$10,881
Scott	4	\$11,710	\$55	\$671	\$12,436	\$6,698	\$19,134
Shelby	6	\$24,424	\$1,998	\$15,615	\$42,037	\$1,334	\$43,371
Spencer	4	\$0	\$0	\$0	\$0	\$0	\$0
Starke	14	\$0	\$153	\$295	\$448	\$0	\$448
Steuben	1	\$0	\$798	\$2,022	\$2,820	\$306	\$3,126
Sullivan	3	\$43,969	\$4,801	\$1,412	\$50,182	\$161	\$50,343
Switzerland	4	\$0	\$0	\$1,742	\$1,742	\$0	\$1,742
Tippecanoe	7	\$461	\$0	\$0	\$461	\$0	\$461
Tipton	1	\$11,797	\$1,864	\$8,614	\$22,275	\$1,100	\$23,374
Union	2	\$0	\$338	\$0	\$338	\$0	\$338
Vanderburgh	10	\$15,009	\$2,544	\$645	\$18,197	\$3,301	\$21,498
Vermillion	2	\$7,745	\$3,956	\$2,787	\$14,487	\$0	\$14,487
Vigo	8	\$293	\$0	\$100	\$393	\$0	\$393
Wabash	2	\$2,721	\$1,359	\$7,290	\$11,370	\$385	\$11,755
Warren	1	\$8,395	\$1,568	\$2,376	\$12,339	\$1,400	\$13,739
Warrick	8	\$6,307	\$9,064	\$698	\$16,069	\$634	\$16,703
Washington	7	\$10,273	\$235	\$1,919	\$12,427	\$0	\$12,427
Wayne	4	\$1,908	\$2,501	\$1,920	\$6,329	\$0	\$6,329
Wells	2	\$0	\$1,042	\$6,461	\$7,503	\$28	\$7,531
White	3	\$14,000	\$60	\$1,415	\$15,475	\$1,873	\$17,348
Whitley	4	\$5,136	\$544	\$2,889	\$8,569	\$104	\$8,673
Total	499	\$775,282	\$128,579	\$433,922	\$1,337,784	\$79,138	\$1,416,922

2017 Total Collected All Sources



- Money collected for Indigent Transcripts, Depositions and Hearings*
- Money collected for Government Transcripts**
- \blacksquare Money collected for all Other Transcripts, Depositions and Hearings***
- lacktriangle Money collected for copies

	2011	2012	2013	2014	2015	2016	2017
Number of Court Reporters	504	495	507	576	584	564	499
Total Money Collected	\$1,862,168	\$1,816,564	\$1,691,744	\$1,860,348	\$1,797,218	\$1,966,052	\$1,416,922

^{*}Money collected for Indigent Transcripts, Dispositions and Hearings – court ordered transcripts, dispositions and hearings prepared for individuals declared unable to pay.

^{**}Money collected for Government Transcripts – transcripts typically paid for by state public defenders, county public defenders, prosecuting attorneys and other government agencies.

^{***}Money collected for all Other Transcripts, Dispositions and Hearings – transcripts generally paid for by attorneys or non-indigent pro se litigants.

Programming and Projects

The Programming & Projects Division works to ensure equal access to justice through numerous initiatives focusing on families, children, victims of domestic violence, and others.

Guardian Ad Litem/ Court Appointed Special Advocate (GAL/CASA) Program –

The State Office of GAL/CASA was statutorily created in 1989 to provide grants to local volunteer-based programs. To receive grants, local programs must be certified by the State Office and must match the state-provided grant with county tax dollars. In addition to certifying local GAL/CASA programs to ensure they comply with program standards, the State Office also provides training and technical support services for local programs, volunteers, and attorneys.

By state statute, a GAL/CASA must be appointed to serve as the best interest advocate for every child in child abuse and neglect and termination of parental rights cases. Utilizing volunteers to advocate for and mentor these vulnerable children not only saves the state millions of dollars each year, but also provides the children with a much-needed source of support at a very difficult time.

Year	Total New JC Filings
2017	20,068
2016	20,063
2015	17,491
2014	14,227
2013	12,114
2012	11,325

Local GAL/CASA programs recruit, screen, train, and supervise volunteers from our communities to serve as the voice of the child in court. Volunteers have one-on-one contact with children and provide important recommendations to courts about children's safety, health and well-being, enabling courts to make better decisions for Indiana's children and families.

2017 Program Highlights include:

- Over 4,200 volunteers donated 338,000+ hours advocating for abused & neglected children in Indiana courts.
- There were 1,238 new volunteers trained in 2017.
- GAL/CASA programs served 30,168 children in 2017.
- GAL/CASAS programs served 83% of the children assigned to their programs.

The following information reflects appointments of volunteer GAL/CASAs, attorneys, and/or other appointments.									
2008	2009	2010	2011	2012	2013	2014	2015	2016	2017
13,121	11,633	13,344	12,619	13,077	12,982	15,215	18,728	21,771	23,221

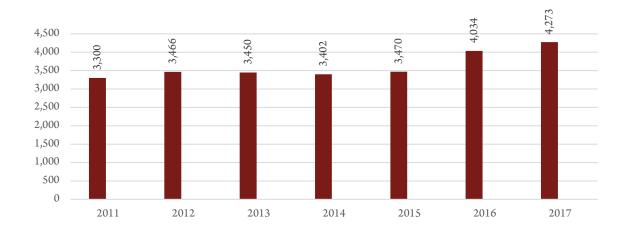
2017 Program and Case Statistics

	Progran	n Statistics				Case St	atistics				
	Personnel		Certifie	d Volunt	eer-Based F	Programs	Juvenile CHINS Served			Juvenile Termination Served	
County	Full- Time	Part- Time	Active Vol.	New Vol.	Vol. Hours	Vol. Contacts	New	Total	Wait List	New	Total
Adams					N	lo Volunteer	Program				
Allen	5	0	147	15	1,858	2,295	208	657	0	21	100
Bartholomew	4	2	85	29	7,722	1,988	162	429	47	0	1
Benton	1	1	52	13	2,636	3,844	24	31	7	0	0
Blackford					N	lo Volunteer	Program				
Boone	1	1	20	17	2,992	2,848	89	218	20	0	20
Brown	0	1	17	2	1,543	994	46	79	23	1	6
Carroll	0	2	4	0	1,533	4,106	38	79	1	0	1
Cass	0	2	17	8	781	664	54	101	37	0	0
Clark	1	8	52	10	1,981	2,002	136	284	36	0	0
Clay	0	3	35	16	2,436	4,681	73	177	0	0	0
Clinton	1	0	24	11	875	1,666	41	52	0	0	0
Crawford	0	2	14	12	1,920	970	82	146	0	0	0
Daviess	3	0	22	8	1,563	1,303	95	177	3	0	0
Dearborn	See Ol			,	3552	1776	35	74	190	0	0
Decatur	1	1	17	2	850	451	69	172	194	0	0
DeKalb	See Of		11		000	401	35	35	0	0	0
Delaware			00	26	// EG2	2 //70				0	0
	1	5	88	36	4,563	2,479	151	324	398	0	0
Dubois Elkhart			65	19	4,412	7,441	110	215	15	-	
	4	2	114	21	6,208	9,271	188	423	100	0	0
Fayette	2	1	17	3	1,935	3,153	31	77	83	0	0
Floyd	1	1	67	20	2,127	2,984	108	263	265	0	0
Fountain	1	1	38	8	986	11,640	62	128	16	12	16
Franklin	1	1	9	5	1,473	1,746	45	125	0	12	16
Fulton	1	0	28	11	839	1,172	80	139	1	0	0
Gibson	3	0	36	8	1,928	2,004	93	151	49	0	0
Grant	7	0	46	17	9,125	10,819	110	244	105	0	17
Greene	2	1	37	8	4,975	5,279	55	150	20	27	40
Hamilton	0	5	183	40	2,749	1,834	125	287	0	0	0
Hancock	2	2	39	12	9,660	1,325	75	161	51	0	8
Harrison	1	1	26	3	3,183	2,632	34	105	0	0	0
Hendricks	1	1	30	12	861	1,238	80	119	34	0	0
Henry	1	3	10	4	3,577	3,805	30	130	207	15	25
Howard	1	5	73	21	3,699	4,810	104	232	49	19	27
Huntington					N	lo Volunteer	Program				
Jackson	2	3	47	9	2,516	1,547	72	181	71	49	49
Jasper	See Be	enton					64	116	14	0	0
Jay					N	lo Volunteer					
Jefferson	4	0	38	20	8,284	15,324	77	126	110	22	30
Jennings	4	0	16	2	870	81	76	274	108	0	0
Johnson	2	2	65	23	800	1,494	118	236	122	0	0
Knox	1	4	92	12	3,981	5,492	101	187	94	0	0
Kosciusko	3	1	74	10	3,768	3,860	116	188	0	0	0
LaGrange	See No		1-1	10	0,100	0,000	40	78	5	2	0
Lake	13	6	100	31	28,528	6,073	1,263	6,100	0	347	1,206
Lake LaPorte	2	2	55	13	4,267	1,569	84	212	154	0	0
	1	0	24	12	996	801	36	65	257	12	12
Lawrence											
Madison	4	6	69	17	8,269	3,757	223	466	515	55	77

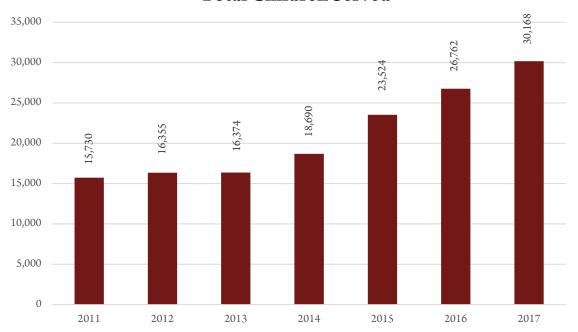
	Program Statistics							Case Statistics					
	Personnel		Certified Volunteer-Based Programs				Juvenile CHINS Served			Juvenile Termination Served			
Marshall	1	0	38	3	1,252	679	16	44	0	0	0		
Martin					N	o Volunteer	Program						
Miami	2	1	19	10	2,136	534	74	205	0	40	45		
Monroe	9	2	130	42	13,100	8,385	190	559	119	0	0		
Montgomery	2	3	48	6	3,125	3,729	72	189	75	30	69		
Morgan	1	2	52	13	5,901	8,102	136		93	0	0		
Newton	See Be	enton					38	70	0	0	0		
Noble	3	4	45	11	7,405	3,319	68	157	41	8	12		
Ohio	0	3	17	0	1,317	648	4	27	13	0	0		
Orange						o Volunteer	Program						
Owen	1	1	22	4	1,121	2,066	53	103	63	0	0		
Parke	1	1	4	6	660	430	23		21	1	1		
Perry	1	0	18	12	244	209	29	83	90	0	0		
Pike	0	2	8	5	314	462	77	98	0	0	0		
Porter	4	1	71	32	3,107	4,683	175	345	10	1	6		
Posey						o Volunteer				<u> </u>			
Pulaski	0	2	17	3	578	93	42	59	10	0	0		
Putnam	1	1	53	12	3,911	4,101	73	155	84	22	35		
Randolph	0	1	14	4	1,895	552	141	179	0	0	0		
Ripley	4	0	33	9	8,533	12.639	35	85	111	6	6		
Rush	1	3	37	10	4,938	3,225	61	110	5	0	0		
St Joseph	9	2	142	24	27,008	6,185	205	427	463	0	0		
Scott	2	2	40	17	2,129	1,635	67	148	208	0	0		
Shelby	See Ru				_,	_,,,,,,	84	158	42	0	0		
Spencer	2	2	73	20	3,685	6,112	61	220	35	0	31		
Starke	0	3	53	17	3,210	1,560	68	141	4	0	0		
Steuben	See No		- 00		0,220	_,000	57	110	10	4	5		
Sullivan	333.11				N	o Volunteer							
Switzerland	0	1	2	0	60	42	27	47	0				
Tippecanoe	10	4	155	51	11,318	10,254	265	565	91	0	0		
Tipton	0	1	23	14	774	498	59	89	11	0	0		
Union	1	1	4	2	802	34	21	43	0	0	0		
Vanderburgh	10	2	203	59	26,086	11,405	375	759	484	0	0		
Vermillion						o Volunteer							
Vigo	4	7	97	22	13,700	6,272	471	1,033	212	54	54		
Wabash	2	0	33	9	2,681	1,367	62	125	30	16	22		
Warren	1	0	8	8	375	428	12	12	0	10			
Warrick	0	4	56	17	7,313	6,895	104	182	36	0	0		
Washington	0	2	14	5	7,010	1,101	26	53	11	0	0		
Wayne	1	2	16	2	402	121	39	97	194	0	0		
Wells			10	_		o Volunteer		O1	101	J	U		
White	Con N	a bla			N	o Volunteer	Program 32	84	20	0	0		
Whitley	See No						32	04	29	0	U		
Total	239	146	4,273	1,238	338,514	269,352	12,239	30,168	5,996	1,293	2,949		

 $^{{\}rm ^*The\ reference\ ^"See\ Benton,\ Noble,\ Ohio,\ and\ Rush"\ indicates\ shared\ staff\ between\ those\ counties.}$

Number Of Active GAL / CASA Volunteers By Year



Total Children Served



Family Court Project

The Family Court Project began in 1999 with cooperation from the Indiana General Assembly. Since then, the Indiana Supreme Court has distributed over \$3.5 million in grant funding to support family court projects across the state. The grants are considered "seed money" and pilot counties are expected to transition within a reasonable time from "seed" funding to local funding.

The Family Court Project has an immediate and direct impact on the public sector through the provision of grant money to courts around the state who provide meaningful services for litigants involved in family court cases. Each year grant money is provided to support document preparation services to unrepresented and low-income families, co-parenting education and counseling, research into court-ordered programming, and to kick-start newly approved ADR Fund programs. These services are provided directly to parents and children involved in family law cases in any of the 18 county courts that operate one of these programs.

The year 2017 saw the continuation of successful programs as well as the expansion of services into areas with previously unmet needs. Vanderburgh County's Family Law Clinic has continued to provide its assistance to lowincome Hoosiers in Pike, Daviess, Vigo, and Warrick counties. Dubois and Warren counties both received grants to provide immediate resources for their newly approved Alternative Dispute Resolution ("ADR") Fund plans. The District 10 Pro Bono Project continues to provide its "Counsel in the Court" services to unrepresented and low-income family court litigants in Greene, Lawrence, Monroe, and Owen counties, and this year expanded services to Morgan County.

2017 Highlights include:

- Eleven programs in 18 counties received funding.
- IOCS distributed \$154,903 in grants through the Family Court Project.

Alternative Dispute Resolution (ADR) Plans

In 2003, the Indiana General Assembly passed legislation authorizing counties to begin collecting an additional \$20 filing fee in order to fund local court programs to redirect families in conflict toward alternatives outside of court to resolve their legal conflicts.

The legislation authorizing ADR filing fees directed these funds to be disbursed in a manner that primarily benefits those litigants who have the least ability to pay. One of the most recurrent concerns expressed by courts around the state is the difficulty of handling litigants who cannot afford legal representation.

Navigating a courtroom is a difficult task even for attorneys trained in the practice. When a court can refer unrepresented litigants to ADR programs, the parties more often achieve a lasting settlement and avoid a contentious and oftentimes destructive court battle.

Word is spreading about how effective various forms of alternative dispute resolution can be in amicably resolving family law issues. During 2017, two counties amended their plans to bring them in line with current practices and income levels, and two counties established new ADR Fund plans. Several judicial officers participated in a panel discussion on ADR Fund plans during the Domestic Relations Judicial Conference.

2017 Highlights include:

Forty-six counties participated in the program.

- Two new counties began collecting \$20 ADR filing fee.
- Two counties amended their ADR Fund plans.

Cases Referred to ADR

	2008	2009	2010	2011	2012	2013	2014	2015	2016	2017
Juvenile Paternity		615	825	725	816	870	734	554	454	423
Domestic Relations	1,838	1,663	2,038	2,116	2,180	1,777	1,787	1,492	1,459	892
Civil Plenary	1,170	950	792	659	437	340	202	230	239	0
Civil Tort	2,024	1,749	1,730	1,758	1,821	1,451	1,014	1,069	1,060	989
Small Claims	78	14	47	8	134	29	176	9	13	2
Other	1,148	1,502	2,170	669	563	443	354	378	185	1,496
Total ADR Referrals	6,258	6,493	7,602	5,935	5,951	4,910	4,267	3,732	3,410	3,802

Court Improvement Program (CIP)

The Court Improvement Program is a federally funded program made possible by grants awarded to the Indiana Supreme Court from the United States Department of Health and Human Services, Administration for Children and Families. The purpose of the CIP is to improve safety, well-being, and permanency outcomes for children and families involved in Children in Need of Services (CHINS) and Termination of Parental Rights (TPR) proceedings. Grant funds are earmarked for basic court improvements, data collection, and analysis and training.

Twenty professional development scholarships totaling \$21,102 were awarded to judicial officers exercising juvenile court jurisdiction in

FFY 2017. Also, \$302,405 in grant funds were awarded to support CHINS and TPR mediation and facilitation programs, family dependency drug courts, national adoption day activities, multidisciplinary training programs, and data collection and analysis. Applications were evaluated based on: demonstration of need, adequate correlation between the cost of the project and the objective(s) to be achieved, probability of project to meet identified goal(s) and objectives, overall description of the intended use of grant funds, demonstration that the applicant has met the local match requirements, overall quality of the application, performance on previous grants received from the Indiana Supreme Court, and quality and feasibility of proposed sustainability plan.

Grantee	Award Amount
Allen Superior Court, Family Relations Division	\$62,110
Bartholomew Circuit Court	\$27,558
Clark Circuit Court #4	\$3,869
Delaware Circuit Court #2	\$13,117
Elkhart Circuit Court, Juvenile Division	\$6,000
Hendricks Circuit and Superior Courts	\$16,000
Indiana Association of Resources and Child Advocacy	\$16,641
LaPorte Circuit Court	\$6,000
Lawrence Circuit Court	\$3,600
Indiana Supreme Court, Office of Judicial Administration, Trial Court Technology	\$88,260
Putnam Circuit Court	\$3,000
Vanderburgh Superior Court, Juvenile Division	\$56,250

The CIP collects court performance data in CHINS and TPR cases. This data allows judges to examine and improve their practices in child welfare cases.

Timeliness Measure	Federal FY 2015 Number of Days	Federal FY 2016 Number of Days	Federal FY 2017 Number of Days
4A - Time to Permanent Placement	413	428	463
4G - Time to First Permanency Hearing	324	334	344
4H - Time to Termination of Parental Rights Petition	476	471	500
4I - Time to Termination of Parental Rights (all cases)	646	627	671
4N1 - Time to First Subsequent Permanency Hearing	142	124	147

Coalition for Court Access (CCA)

The Indiana Supreme Court created the CCA in 2016 to provide a focused and comprehensive organizational structure for Indiana's civil legal aid programs. The seventeen-member CCA coordinates all Indiana Supreme Court programs designed to provide civil legal aid to those with limited financial resources. The CCA includes judges, law school representatives, civil legal aid and pro bono providers, and Indiana State Bar Association and Indiana State Bar Foundation members.

In 2017, the CCA developed a process that would create and maintain a legal information website. This website will include plain language forms and instructions for use throughout the state of Indiana. In addition, the CCA hired a court forms coordinator who will manage and update court forms on the new CCA website. The CCA also developed an infographic and a Frequently Asked Questions resource as support for attorneys who are reporting their pro bono hours under Rule 6.7 of the Rules of Professional Conduct. The CCA also designed a law school research fellows program during the summer of 2017 to engage law students in collecting civil legal aid and access data in rural communities. Furthermore, the CCA is currently working on an updated legal needs study and is working with the civil legal aid community and the Indiana Supreme Court to collect relevant data to understand the effectiveness and economic impact of civil legal aid as a benefit to the state.

Family Violence Initiative

The IOCS Family Violence Resource Attorney functions as a single point of contact for all of the state's courts on matters related to family violence, including civil protection orders and criminal domestic violence case processing. The Resource Attorney connects judges with technical assistance, information on best practices, and training.

During the fiscal year, the Resource Attorney provided training on laws related to family violence to 700 judicial officers, attorneys, GAL/CASA volunteers, victim advocates, law enforcement officers, and other professionals. In addition, the Resource Attorney published articles in the *Indiana Court Times* on lethality assessments and measuring success in the courtroom.

Adult Guardianship Office

The Adult Guardianship Office (AGO) provides information and resources to courts and the public on all issues relating to adult guardianship. AGO also administers matching grant funding to volunteer-based programs serving seniors and incapacitated adults in need of guardianship services throughout Indiana.

In 2017, AGO

- awarded more than \$1.13 million in matching grant funding to eighteen volunteer-based guardianship programs, serving 42 counties and close to 600 incapacitated adults;
- helped expand the online guardianship registry to 56 counties in Indiana;
- hosted the third Adult Guardianship Symposium in Indianapolis, with more than 180 people attending, including judges, attorneys, volunteers, advocates, and other professionals interested in adult guardianship issues; and
- received a \$30,000 grant from the American Bar Association, Commission on Law and Aging, to develop a county-level judicial reform project in Wayne County. This project seeks to reduce the need for guardianship through supported decisionmaking, which enables disabled adults to choose someone they trust to help them make important life decisions and obviates the need for a guardian.

Mortgage Foreclosure Trial Court Assistance Project (MFTCAP)

Mortgage foreclosure filings affect not only the homeowner and his or her family, but also the entire community. Foreclosed or vacant properties cause neighboring property values to drop, resulting in reduced property tax assessments and revenue. The Center for

Responsible Lending shows property values decrease by 1% to 2% for each foreclosed home located within one-tenth (0.1) of a mile of the property.

The MFTCAP helps train and manage court facilitators who assist judges throughout the state with their mortgage foreclosure caseloads. These facilitators help schedule and conduct court ordered foreclosure settlement conferences between the borrower and lender. The MFTCAP also provides legal assistance and advice to judges, attorneys, and facilitators who have questions about the settlement conference law or court procedures. By facilitating settlements in lieu of foreclosure, the MFTCAP has significantly reduced the costs of foreclosure borne by many Hoosiers.

The statute directing the collection of a \$50 filing fee on all MF cases ended on July 1, 2017. Gratefully, the number of statewide mortgage foreclosure filings continued its downward trend with 2017 being the lowest number of filings in the past fifteen years. Even with such low numbers of cases filed, many foreclosed borrowers continued to request facilitated settlement conferences with more than three-thousand scheduled telephone conferences, settlement conferences, and follow-up conferences combined.

More than 1,700 direct contacts were made to borrowers in 22 counties by court-appointed facilitators. Over 1,300 settlement conferences were held as a direct result of those contacts.

Indiana Conference for Legal Education Opportunity (ICLEO)

Equal access to legal education impacts the public sector as it ensures the future diversity of talent available to the Indiana bench and bar. Unequal access to educational resources may

create gaps for students interested in obtaining a law degree. ICLEO helps fill in the gaps by assisting underrepresented college graduates in pursuing a law degree at an Indiana law school.

ICLEO was established in 1997 at the urging of former Chief Justice Randall T. Shepard to the Indiana General Assembly. ICLEO assists and cultivates the future leaders of the Indiana legal profession. Prior to law school, those selected complete a residential summer program which exposes students to a rigorous curriculum and provides opportunities for professional development.

Twenty students were selected to participate in the ICLEO Summer Institute, which took place at the Robert H. McKinney School of Law from June 11 to July 22, 2017. The program celebrated 20 years of ICLEO on July 20, 2017, at the Indiana State House with a ceremony featuring former Chief Justice Shepard, Chief Justice Rush, and notable ICLEO alumni.

Court Interpreter Certification Program

The Indiana Supreme Court's Court Interpreter Certification Program was established in 2002 in response to the growing need for interpretation services for Limited English Proficient (LEP) individuals within the court system. Since that time, the program has been tasked with improving and growing the number of court interpreters used in courts throughout Indiana. Currently, Indiana has over 100 certified interpreters in Spanish, Mandarin, French, Arabic, and Polish. The Indiana Supreme Court also has provided every court in Indiana with a telephone interpretation service called

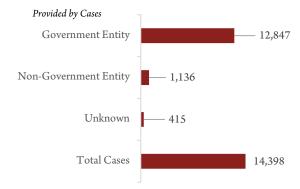
Language Line that can interpret in over 140 different languages. The Indiana General

Assembly has appropriated funds to assist courts in engaging qualified interpreters.

In 2017, the Indiana Supreme Court used those funds to distribute \$500,000 in grant awards to 28 counties across Indiana. Factors in determining grant awards included the number of interpreter hours reported by each county applicant in the previous calendar year, the number of cases where an interpreter was used, and a description of specific efforts demonstrating a commitment to the long-term goal of using only certified or qualified interpreters in all court proceedings.

Beginning in 2004, the Indiana Supreme Court began tracking and reporting the use of court interpreter services that were provided by the county, at county or partial county expense. While court interpreter services may be provided in every case type before the Indiana courts, IOCS tracked the case types in the criminal, civil violations, and juvenile categories. Starting in 2013, the trial courts began to report whether a governmental entity such as the court or public defender office or a non-government entity such as the defendant or a private attorney provided the interpreter service.

2017 Cases Utilizing Interpreter



Previous Years Court Interpreter Utilization		
2016	13,765	
2015	13,747	
2014	11,374	
2013	7,955	

Court Reform Grant

The Court Reform Grant Program uses federal reimbursement funds—received pursuant to Title IV-D of the Social Security Act—to assist counties, judicial districts, and trial courts in pursuing innovative local programs. Past grant cycles have focused on court technology, assisting pro se litigants, and improving accessibility for limited English proficiency litigants. Nearly \$3 million has been awarded since the program began in 2008.

For the 2017 grant cycle, with input from the Judicial Conference of Indiana's Strategic Planning Committee, the Court Reform Grant Program focused on five target purposes:

- Uniform and consistent evaluation of judicial officers;
- Maximizing efficiency of trial court time and resources;
- Creative judicial district planning under Indiana Administrative Rule 1;
- Facilitating access to justice for persons with disabilities; and
- Locally driven, highly innovative projects aimed at providing a benefit to the bench, Bar, litigants, and/or members of the public or that address a barrier to the fair administration of justice.

The Court received thirteen grant applications in 2017, and distributed awards totaling \$299,076.54. This funding was used to purchase and install technology enhancements in courtrooms and courthouses that will improve public access and address the needs of hearing-impaired individuals; to support self-help legal centers that streamline the legal process for pro se litigants; and to help fund and train personnel working to develop or operate new local programming.

FISCAL REPORT OF INDIANA TRIAL COURTS

Fiscal Report of Indiana Trial Courts (Overview)	69
Expenditures	70
2017 Expenditures	71
State Funded Expenditures on Judicial System (FY 2016-2017)	72
Expenditures by All Courts	
Special Notes on Expenditures for Probation Services and Juvenile Detention Centers	75
Indiana Juvenile Detention Centers	76
Special Note on Expenditures for Criminal Indigent Expenses	77
Judicial Salaries 2008-2017	79
Total Judicial Officer Positions and County Population	80
Revenue	83
Revenue References	83
Revenues Generated by All Courts	84
Cost and Fees Routinely Charged in all Cases	90
Fees Charged Routinely in Criminal, Civil Violation (Infraction and Ordinance Violation),	
Deferral and Pretrial Diversion Cases	93
Other Sources of Revenue	106
Filing Fees	109
Filing Fees/Costs by Case Type Collected by the Clerk	109
Distribution of Revenue	115

Fiscal Report of Indiana Trial Courts (Overview)

IOCS is directed by Indiana Code 33-24-6-3(a)(2) to collect and compile statistical data on the receipt and expenditure of public monies for the operation of the courts. Each court, whether single or unified, must file with IOCS its Report on Court Revenue and its Report on Budget & Expenditures. IOCS also requests a Budget & Expenditure report from each Probation Department, Juvenile Detention Center, and Public Defender Program that maintains a budget separate from a court.

The information in this volume presents a general financial overview of the reported expenditures of Indiana's courts and revenues generated through their operation. Requested and approved trial court budgets are reported to IOCS, but they are not published.

EXPENDITURES

Expenditures

Indiana's judicial system is funded by a combination of county tax revenues, user fees, and state appropriations. The Indiana Supreme Court, Court of Appeals of Indiana, and Indiana Tax Court are funded through appropriations from the State General Fund. The Indiana State Auditor's Report is posted online at www.in.gov/auditor and contains information about the expenditures of these courts and other state-level expenditures on judicial functions. Relevant portions of that report are reflected here.

Indiana's trial courts are funded primarily through county funds, but state funds pay for judges' and magistrates' salaries, senior judges, and some special judge expenses. Counties may choose to pay an additional amount to judges and magistrates beyond their statutory salaries. Elected prosecutors, chief deputies, and certain deputy prosecutors are also paid with state funds. Counties may choose to pay a prosecutor an amount beyond their statutory salary. Counties may also receive state funds for reimbursement of approved pauper defense services and for GAL/CASA services for abused and neglected children. Courts also generate user fees, some of which are expended on court services. Expenses for criminal indigent defense services are included as part of the cost of the judicial system, although in many counties the indigent defense is handled through an independent public defender entity governed by a board. These services are funded primarily through county tax dollars. However, the General Assembly provides 50 percent

reimbursement of indigent defense services to all counties for capital cases; and, for those counties that participate in the public defender system, up to 40 percent reimbursement of qualified cases. The state's Public Defender Commission reimbursement for local indigent defense expenses was more than \$22.25 million during Fiscal Year 2016 -2017.

Municipalities fund city and town courts. In many instances, the local government does not maintain a distinct city or town court budget, and all expenses are paid directly from the local general fund. This practice makes it difficult to provide accurate expenditure information for the city and town courts.

Marion County (Indianapolis) townships directly fund the nine Marion County Small Claims Courts through budget appropriations.

The Budget & Expenditure Report filed by each court categorizes the trial court expenditures as follows: salaried and unsalaried personnel expenses (including fringe benefits and travel), supplies, professional services, and capital outlays. If any of the expenditures were facilitated by mandate, the report reflects information related to the mandate as well.

Line items "Grants," "Distributions to Other Local Governments" and "Social Service Payments" from the State Auditor's report are now combined into one total for the accompanying chart. See the State Fund Expenditures on the Judicial System chart for a breakdown of the total state expenditures.

2017 Expenditures

Expenditures	State*	County**	City/Town	Township	Total
Personnel Salaries and Fringe Benefits	\$116,305,137	\$228,940,298	\$13,253,720	\$4,459,841	\$362,958,996
Professional Services and Charges	\$0	\$55,341,465	\$1,012,701	\$569,278	\$56,923,444
Capital Costs	\$303,872	\$2,742,980	\$72,211	\$19,140	\$3,138,203
Service by Contract	\$9,487,736				\$9,487,736
Materials, Parts & Supplies	\$1,491,874	\$3,541,136	\$275,694	\$128,586	\$5,437,290
Utilities	\$219,156				\$219,156
Grants/Other Local Gov. Distributions/Social Service Payments	\$28,246,693				\$28,246,693
Total Operating	\$0				\$0
Administrative & Operating Expenses	\$4,495,034				\$4,495,034
Total Expenditures	\$160,549,502	\$290,565,879	\$14,614,326	\$5,176,845	\$470,906,552

^{*}State portion information provided by Annual Report of State Auditor. Increase in total State Expenditures due to including additional Indiana Supreme Court expenditures within this chart.

 $[\]ensuremath{^{**}}\xspace$ County in this chart refers to Circuit, Superior, and Probate Courts.

State Funded Expenditures on Judicial System (FY 2016-2017)

	Personal Services and Fringe Benefits	Utilities	Contractual Services	Materials, Parts & Supplies	Capital Costs	Distributions to Other Local Governments	Grants	Social Service Payments	Administrative & Operating Expenses	Total Disbursements*
Judicial Conference	\$2,599,192	\$20,257	\$407,289	\$73,558	\$13,860	\$0	\$1,732,217	\$5,250	\$921,751	\$5,773,374
Supreme Court	\$8,884,611	\$68,228	\$386,028	\$385,235	\$109,230	\$0	\$0	\$341	\$1,187,305	\$11,020,978
Indiana Tax Court	\$641,669	\$4,576	\$3,507	\$10,433	\$3,188	\$0	\$0	\$0	\$128,388	\$791,761
Court of Appeals	\$10,566,298	\$68,263	\$286,354	\$189,759	\$143,451	\$0	\$0	\$0	\$707,365	\$11,961,490
Judges County Courts	\$65,747,876	\$0	\$13,267	\$0	\$0	\$0	\$0	\$0	\$1,459	\$65,762,602
County Prosecutors Salaries	\$21,352,398	\$0	\$0	\$0	\$0	\$0	\$0	\$0	\$0	\$21,352,398
Special Judges- County Courts	\$0	\$0	\$250	\$0	\$0	\$0	\$0	\$0	\$93,189	\$93,439
Trial Court Operations	\$92,113	\$84	\$113,918	\$3,300	\$15,890	\$0	\$447,125	\$0	\$44,831	\$717,261
Comm. On Race and Gender Fairness	\$89,632	\$0	\$3,740	\$2,458	\$0	\$0	\$250,000	\$0	\$7,006	\$352,836
Interstate Compact for Adult Offenders	\$178,850	\$759	\$0	\$0	\$0	\$0	\$0	\$0	\$57,508	\$237,117
Adult Guardianship	\$76,080	\$0	\$2,401	\$1,816	\$1,049	\$0	\$882,850	\$0	\$8,719	\$972,915
Probation Officers Training	\$89,681	\$80	\$112,992	\$69,344	\$0	\$0	\$1,243	\$0	\$55,045	\$328,385
IN Conference for Legal Ed.	\$74 F10	\$399	¢1 E00	\$473	\$0	40	¢0/1 00E	\$0	\$842	¢210.700
Opportunity Civil Legal Aid	\$74,513	\$399	\$1,500	\$473	¥U	\$0	\$241,995	\$0	\$64Z	\$319,722
Fund Veterans	\$0	\$0	\$0	\$0	\$0	\$0	\$1,500,000	\$0	\$0	\$1,500,000
Problem-Solving Court	\$0	\$0	\$0	\$0	\$0	\$0	\$500,000	\$0	\$0	\$500,000
Judicial Branch Ins. Adjust Acct.	\$2,776,270	\$0	\$0	\$0	\$0	\$0	\$0	\$0	\$0	\$2,776,270
Home Ownership Education	\$0	\$0	\$0	\$0	\$0	\$4,989,855	\$0	\$0	\$3	\$4,989,858
Drug and Alcohol Programs Fund	\$407,336	\$952	\$2,450	\$1,501	\$0	\$0	\$42,860	\$0	\$61,636	\$516,735
Supreme Ct GF Constr Fund	\$0	\$0	\$30,689	\$322	\$17,204	\$0	\$0	\$0	\$99	\$48,314
Public Defender Commission	\$42,399	\$0	\$818	\$316	\$0	\$17,331,946	\$0	\$0	\$2,397	\$17,377,876
Title IV-D Reimbursement	\$0	\$0	\$827,544	\$240	\$0	\$0	\$321,011	\$0	\$121,148	\$1,269,943
Mortgage Foreclosure Fund	\$25,000	\$0	\$280,624	\$0	\$0	\$0	\$0	\$0	\$62	\$305,686
Indiana Court Technology	\$2,661,219	\$55,558	\$7,014,365	\$753,119	\$0	\$0	\$0	\$0	\$1,096,281	\$11,580,542
Totals	\$116,305,137	\$219,156	\$9,487,736	\$1,491,874	\$303,872	\$22,321,801	\$5,919,301	\$5,591	\$4,495,034	\$160,549,502

^{*}Expenditures reported are based on ledger balance from the State Auditor's financial system. Increase in total State Expenditures due to including additional Indiana Supreme Court expenditures within this chart.

Expenditures by All Courts

The expenditure summary report reflects four different series (Personal Services, Supplies, Professional Services, and Capital Outlays) to align with the courts reporting their budgets/expenditures to the Department of Local Government Finance Authority.

	County	City/Town	Township		
Line Item Expenditures	Circuit, Superior, and Probate Courts	City and Town Courts	Marion County Small Claims Courts	Total	
Judge(s) Salary - County Portion Paid	\$1,095,190	\$2,174,739		\$3,269,929	
Judge(s) Salary - Locally Paid			\$1,002,579	\$1,002,579	
Other Judicial Officers	\$4,546,897	\$261,546		\$4,808,443	
Court Reporter(s)	\$27,634,814	\$339,746		\$27,974,560	
Bailiff(s)	\$14,260,117	\$862,491		\$15,122,608	
Jury Commissioner(s)	\$380,738			\$380,738	
Court Administrator & Staff	\$5,393,426	\$1,071,237	\$138,677	\$6,603,340	
Secretary(ies)	\$5,319,141	\$355,182		\$5,674,323	
GAL/CASA	\$2,550,738			\$2,550,738	
Law Clerks & Interns	\$478,200	\$25,018		\$503,218	
Public Defender & Staff	\$11,197,985	\$377,284		\$11,575,269	
Court Clerks	\$1,764,808	\$2,217,290	\$1,642,851	\$5,624,949	
Probation Officers	\$70,540,463	\$1,372,008		\$71,912,471	
Probation Office Staff	\$11,726,322	\$490,002		\$12,216,324	
Juvenile Detention Center Staff	\$22,984,032			\$22,984,032	
IT Staff	\$939,079	\$43,317		\$982,396	
Other Employees	\$7,867,726	\$839,720		\$8,707,446	
Sub-total Personal Services Salaries and Wages Subsection A - 10000 series	\$188,679,676	\$10,429,580	\$2,784,107	\$201,893,363	
Fringe Benefits	\$39,083,980	\$2,770,302	\$1,628,330	\$43,482,612	
Sub-total Personal Services Fringe Benefits Subsection B - 10000 series	\$39,083,980	\$2,770,302	\$1,628,330	\$43,482,612	
Per Diem-Cases Venued Out	\$1,134	\$0	\$10	\$1,144	
Judge(s) Pro Tempore	\$80,533	\$8,771	\$43,565	\$132,869	
Sub-total Personal Services Other Personal Services Subsection C - 10000 series	\$81,667	\$8,771	\$43,575	\$134,013	
Per Diem Travel	\$148,836	\$9,795	\$0	\$158,631	
Transportation	\$306,068	\$24,998	\$220	\$331,286	
Lodging	\$271,305	\$2,395	\$220	\$273,920	
Public Defense Travel Expenses	\$99,121	\$0	\$0	\$99,121	
Other	\$269,645	\$7,879	\$3,389	\$280,913	
Sub-total Personal Services Travel Subsection D - 10000 series	\$1,094,975	\$45,067	\$3,829	\$1,143,871	
Total Personal Services Subsections A, B, C, D – 10000 series	\$228,940,298	\$13,253,720	\$4,459,841	\$246,653,859	
Office Supplies	\$1,505,704	\$144,906	\$50,480	\$1,701,090	
Operating Supplies	\$1,216,900	\$66,091	\$24,713	\$1,307,704	

	County	City/Town	Township	
Line Item Expenditures	Circuit, Superior, and Probate Courts	City and Town Courts	Marion County Small Claims Courts	Total
Repair/Maintenance Supplies	\$286,650	\$45,384	\$30,751	\$362,785
Other Material and Supplies	\$531,882	\$19,313	\$22,642	\$573,837
Total Supplies – 20000 series	\$3,541,136	\$275,694	\$128,586	\$3,945,416
Per Diem - Grand Jurors	\$44,531	, ,,,,,,,,,,,,,,,,,,,,,,,,,,,,,,,,,,,,,	,	\$44,531
Per Diem - Petit Jurors	\$2,103,684	\$495		\$2,104,179
Juror Lodging	\$249,342			\$249,342
Witness Fees	\$0	\$0	\$0	\$0
Consultant Fees	\$436,814	\$0	\$0	\$436,814
Medical & Psychiatric Services	\$2,281,519	\$2,150	\$0	\$2,283,669
Investigators	\$16,755			\$16,755
Court Interpreter Fees	\$781,088	\$37,830	\$6,272	\$825,190
Pauper Attorneys - Case by Case	\$17,135,459	\$193,182		\$17,328,641
Other Indigent Expenses	\$516,870	\$0		\$516,870
Other Probation Expenses	\$3,489,135	\$42,421		\$3,531,556
Other Juvenile Detention Center Expenses	\$3,513,399			\$3,513,399
Phone	\$441,970	\$41,586	\$16,606	\$500,162
Utility	\$829,613	\$34,194	\$49,632	\$913,439
Other Insurance	\$93,829	\$24,906	\$21,503	\$140,238
Rentals - Office	\$5,638,391	\$42,101	\$99,904	\$5,780,396
Rentals - Computers	\$1,316,986	\$18,543	\$5,092	\$1,340,621
Rentals - Software/Licensing	\$338,861	\$27,198	\$0	\$366,059
Contract Printing	\$199,133	\$17,696	\$5,242	\$222,071
Postage	\$437,002	\$41,043	\$50,603	\$528,648
Depositions	\$239,071	\$1,000	\$0	\$240,071
Investigations	\$44,191			\$44,191
Transcript Preparation	\$749,552			\$749,552
Indigent Interpretation/Language Interp.	\$317,116	\$1,188		\$318,304
Probation CMS	\$182,323	\$2,400		\$184,723
Detention CMS	\$9,350			\$9,350
Other CMS	\$119,881			\$119,881
CMS	\$213,150	\$47,709	\$2,219	\$263,078
Shipping	\$3,980	\$89		\$4,069
Other Services	\$13,598,470	\$436,970	\$312,205	\$14,347,645
Total Professional Services and Charges – 30000 series	\$55,341,465	\$1,012,701	\$569,278	\$56,923,444
Legal Library	\$1,399,645	\$7,435	\$1,117	\$1,408,197
Office Equipment	\$680,964	\$24,986	\$11,188	\$717,138
Computer Equipment	\$422,007	\$29,290	\$5,240	\$456,537
Other Capital Outlays	\$240,364	\$10,500	\$1,595	\$252,459
Total Capital Outlays – 40000 series	\$2,742,980	\$72,211	\$19,140	\$2,834,331
Total Expenditures	\$290,565,879	\$14,614,326	\$5,176,845	\$310,357,050

Special Notes on Expenditures for Probation Services and Juvenile Detention Centers

Probation Services

Because of the vast differences in how counties budget for employee fringe and other benefits generally and for probation services in particular, it is difficult to arrive at a complete figure for the expense of probation services. In the three largest counties, Marion, Lake, and Allen, probation office expenditures are part of the court's general budget and, aside from salaries, cannot be identified separately. In other counties, even if all expenditures on probation operations and personal services are budgeted and reported separately, fringe benefits are lumped in the county's general budget and are not reported separately for probation or court staff. A composite of all probation service expenses reported by the courts and probation departments is included, but this information does not include fringe benefits and operating expenses for many counties.

Probation Services Expe	nditures
Statewide total of all Salaries and Wages for Probation Officers and	
Staff	\$84,128,795
Additional Expenditures Reported	
by Probation Departments	\$25,370,620
Total Reported Probation Expenditures	\$109,499,415

Juvenile Detention Centers

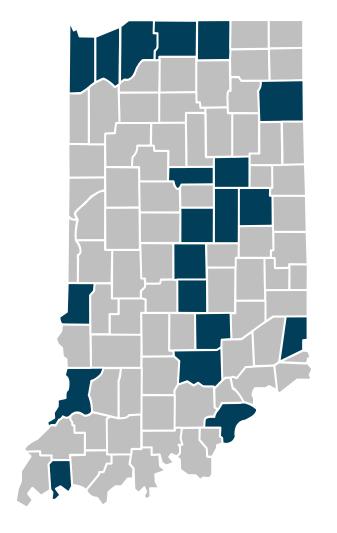
Indiana has 20 juvenile detention centers. Only some of the facilities are funded through the courts' budgets. This expenditure report includes only those expenses for juvenile detention operations that are funded through the courts' budgets.

Juvenile Detention Center Expenditures				
Statewide Total of all Salaries and Wages				
for Juvenile Detention Center Staff	\$22,984,032			
Additional Expenditures Reported by Juvenile Detention Centers	\$13,807,712			
Total Reported Juvenile Detention Center Expenditures	\$36,791,744			

Indiana Juvenile Detention Centers

The following chart is a list of all Indiana Juvenile Detention Centers.

County	Facility	Operated by the Juvenile Court?
Allen	Juvenile Center	Yes
Bartholomew	Youth Services Center	Yes
Clark	Juvenile Detention Center	No
Dearborn	Juvenile Detention Center	No
Delaware	Youth Opportunity Center	No
Elkhart	Juvenile Detention Center	Yes
Grant	Juvenile Detention Center	No
Hamilton	Youth Center	No
Howard	Kinsey Youth Center	Yes
Jackson	Juvenile Detention Center	No
Johnson	Juvenile Detention Center	Yes
Knox	Southwest Indiana Regional Youth Village	No, private and has a volunteer Board of Directors that runs facility and budget
Lake	Juvenile Center	Yes
LaPorte	Juvenile Services Center	Yes
Madison	Youth Center	Yes
Marion	Juvenile Justice Complex	Yes
Porter	Juvenile Detention Center	Yes
St. Joseph	Juvenile Justice Center	No, Probate Court
Vanderburgh	Youth Care Center	No, private facility
Vigo	Juvenile Center	No



Special Note on Expenditures for Criminal Indigent Expenses

Criminal indigent defense in Indiana is paid through a mixture of county funds and partial state reimbursements. The majority of counties (57 of 92) follow standards established by the Indiana Public Defender Commission for caseload limits and creation of independent public defender boards. They do so in order to qualify for 40 percent state reimbursement for qualified non-capital defense expenses. State funds reimburse 50 percent of all indigent expenses incurred by any county in defending capital (death penalty) cases. The counties provide indigent defense services for the remainder of criminal cases through a variety of structures.

Counties may budget for indigent defense services through a court budget, through an independent public defense agency/office, or a combination of the two. All trial courts report indigent defense expenditures directly to IOCS. The Public Defender Commission shares the expenditure information it receives from the counties participating in the reimbursement program with IOCS. Some independent public defense agencies voluntarily submit expenditure reports to IOCS. IOCS combines the information from all of these sources to prepare the following chart.

County		Indigent Defense Cost
Adams	4	\$323,183
Allen	4	\$4,679,748
Bartholomew	1	\$547,822
Benton	4	\$86,705
Blackford	3	\$221,924
Boone	1	\$542,679
Brown	1	\$248
Carroll	3	\$292,641
Cass	4	\$610,010
Clark	3	\$2,498,658
Clay	1	\$210,645
Clinton	1	\$468,165
Crawford	1	\$108,326
Daviess	1	\$679,243
Dearborn	1	\$546,541
Decatur	3	\$295,596
DeKalb	4	\$627,366
Delaware	4	\$1,399,761
Dubois	1	\$284,641
Elkhart	1	\$210,753
Fayette	3	\$360,057
Floyd	3	\$1,765,714
Fountain	3	\$144,065
Franklin	1	\$139,769
Fulton	2	\$321,098
Gibson	1	\$277,101

County		Indigent Defense Cost
Grant	4	\$1,117,417
Greene	3	\$1,268,373
Hamilton	1	\$1,656,984
Hancock	3	\$1,232,905
Harrison	3	\$118,022
Hendricks	4	\$1,299,948
Henry	1	\$858,374
Howard	3	\$3,426,357
Huntington	1	\$129,157
Jackson	4	\$693,964
Jasper	3	\$1,026,596
Jay	4	\$382,743
Jefferson	3	\$569,215
Jennings	3	\$439,464
Johnson	1	\$746,178
Knox	4	\$969,020
Kosciusko	3	\$831,518
LaGrange	4	\$266,293
Lake	3	\$4,923,323
LaPorte	4	\$893,765
Lawrence	4	\$857,408
Madison	3	\$4,834,369
Marion	4	\$21,379,311
Marshall	1	\$185,277
Martin	3	\$288,956
Miami	1	\$19,270

	_	
County		Indigent Defense Cost
Monroe	4	\$2,430,592
Montgomery	1	\$716,145
Morgan	1	\$12,993
Newton	1	\$364,007
Noble	3	\$1,795,108
Ohio	3	\$74,969
Orange	3	\$580,428
Owen	3	\$329,296
Parke	3	\$300,643
Perry	3	\$267,837
Pike	3	\$257,722
Porter	1	\$27,930
Posey	1	\$401,201
Pulaski	3	\$499,969
Putnam	1	\$127,091
Randolph	1	\$391,036
Ripley	3	\$253,163
Rush	4	\$413,900
St. Joseph	4	\$2,529,481
Scott	1	\$930,254
Shelby	4	\$556,883

County		Indigent Defense Cost
Spencer	3	\$254,214
Starke	1	\$78,295
Steuben	3	\$1,061,605
Sullivan	3	\$235,131
Switzerland	3	\$225,129
Tippecanoe	3	\$7,489,682
Tipton	1	\$87,220
Union	3	\$121,620
Vanderburgh	4	\$2,631,206
Vermillion	2	\$251,059
Vigo	4	\$2,354,135
Wabash	3	\$380,980
Warren	3	\$72,894
Warrick	1	\$318,972
Washington	4	\$601,227
Wayne	1	\$232,128
Wells	1	\$239,156
White	1	\$350,699
Whitley	1	\$263,167
Total		\$98,565,833

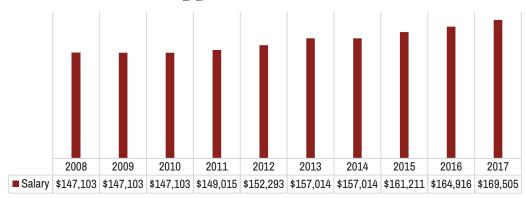
Source of Amounts:

- 1. From reports to the IOCS only
- $2. \hspace{0.5cm} \textbf{From reports to the Public Defender Commission only} \\$
- 3. The greater of the amounts reported to the IOCS or the Public Defender Commission
- ${\bf 4.} \hspace{0.5cm} {\bf A \hspace{0.1cm} combination \hspace{0.1cm} of \hspace{0.1cm} the \hspace{0.1cm} amounts \hspace{0.1cm} reported \hspace{0.1cm} to \hspace{0.1cm} the \hspace{0.1cm} IOCS \hspace{0.1cm} and \hspace{0.1cm} the \hspace{0.1cm} Public \hspace{0.1cm} Defender \hspace{0.1cm} Commission \hspace{0.1cm} an \hspace{0.1cm} the \hspace{0.1cm} IOCS \hspace{0.1cm} and \hspace{0.1cm} the \hspace{0.1cm} Public \hspace{0.1cm} Defender \hspace{0.1cm} Commission \hspace{0.1cm} an \hspace{0.1cm} the \hspace{0.1cm} IOCS \hspace{0.1cm} the \hspace{0.1cm} the \hspace{0.1cm} IOCS \hspace{0.1cm} the \hspace{0.1cm} IOCS \hspace{0.1cm} the \hspace{0.1cm} the \hspace{0.1cm} IOCS \hspace{0.1cm} the \hspace{0.1cm} the \hspace{0.1cm} the \hspace{0.1cm} IOCS \hspace{0.1cm} the \hspace{0.1cm} the \hspace{0.1cm} IOCS \hspace{0.1cm} the \hspace{0.1c$

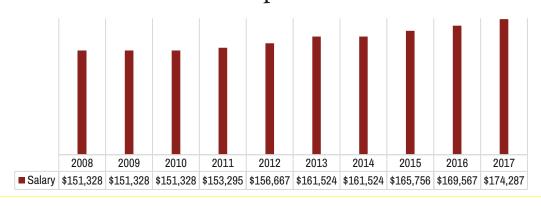
Judicial Salaries 2008-2017



Court of Appeals and Tax Court Salaries



Indiana Supreme Court



Total Judicial Officer Positions and County Population

(As of December 2017)

County	SegpnC	Magistrate	Juv. Magistrate	Small Claims Referee	Full-time and Part-time Commissioners	Hearing Officers	Full-time and Part-time Referees	Total Court of Record Officers	City Court Judges	Town Court Judges	Total City and Town Court	City and Town Court Referees	Small Claims Court Judges	Population**
Adams	2							2						35,491
Allen	10	9	4					23	1		1			372,877
Bartholomew	3	1	1		(1 PT)			6						82,040
Benton	1		_		(±11)			1						8,613
Blackford	2							2						11,976
Boone	3		1		(1 PT)			5		3	3			65,875
Brown	1	1			(111)			2		3	3			15,035
Carroll	2							2	1		1			20,039
Cass	3							3	1		1			37,994
Clark	4	4						8		1	1			116,973
		4								1	1			
Clay	2							2	-		1			26,198
Clinton	2				(1 DT)			2	1		1			32,317
Crawford	1			(4.57)	(1 PT)			2						10,566
Daviess	2			(1 PT)				3						33,113
Dearborn	2.5	0.5						3	1		1			42,836
Decatur	2							2						49,741
DeKalb	3							3	1		1			26,737
Delaware	5		1		1			7	1		1			115,184
Dubois	2							2						42,558
Elkhart	7	2	1		1			11	3		3			205,032
Fayette	2							2						23,209
Floyd	4	1						5						77,071
Fountain	1				(1 PT)			2	1		1			16,505
Franklin	2							2						22,619
Fulton	2							2						20,059
Gibson	2							2						33,576
Grant	4		1					5	2		2			66,491
Greene	2	1						3						32,177
Hamilton	7	3			1			11	3		3			323,747
Hancock	3				1			4						74,985
Harrison	2						(1 PT)	3						39,898
Hendricks	6	2					. ,	8		3	3			163,685
Henry	3				(1 PT)			4	1		1			48,476
Howard	5				, ,		(1 PT)	6						82,363
Huntington	2				1		, ,	3						36,337
Jackson	3				_		(1 PT)	4						43,884
Jasper	2						(3)	2		1	1			33,447
Jay	2							2	1	-	1			20,945
Jefferson	2							2	_		_			32,089
Jennings	2							2						27,626
Johnson	5	1	1					7	2		2			153,897
Knox	3							3	1		1			37,508

	Judges	Magistrate	Juv. Magistrate	Small Claims Referee	Full-time and Part-time Commissioners	Hearing Officers	Full-time and Part-time Referees	Total Court of Record Officers	City Court Judges	Town Court Judges	Total City and Town Court	City and Town Court Referees	Small Claims Court Judges	Population**
County											·			
Kosciusko	4							4						79,206
LaGrange	2							2						39,303
Lake	17	9	5		2			33	7	3	10	1 (5PT)		110,029
LaPorte	5	2	1					8						485,640
Lawrence	3						1	4						45,666
Madison	6	2			2 (1 PT)		(1 PT)	12	2	2	4			129,498
Marion	37	19	15		12			83	1	1	2		9	950,082
Marshall	3							3						46,498
Martin	1							1						10,215
Miami	3							3	1	1	2			35,845
Monroe	9				1			10						146,986
Montgomery	3							3						38,525
Morgan	4	1						5	1	1	2			69,713
Newton	2							2						14,130
Noble	3							3						47,452
Ohio	0.5	0.5						1						5,828
Orange	2							2						19,426
Owen	2				1			3						20,839
Parke	1							1						16,886
Perry	1	1						2						19,081
Pike	1			(1 PT)				2						12,365
Porter	6	2	1	(±11)	1			10						168,404
Posey	2							2						25,595
Pulaski	2							2						12,534
Putnam	2							2						
									0		0			37,702
Randolph	2							2	2	-	2			24,922
Ripley	2							2	1	1	2			28,442
Rush	2							2						16,645
St. Joseph	10	10					(4)	20		1	1			270,434
Scott	2						(1 PT)	3						23,870
Shelby	3	1						4						44,395
Spencer	1							1						20,394
Starke	1	1						2	1		1			22,893
Steuben	2	1						3		1	1			34,484
Sullivan	2							2						20,746
Switzerland	1							1						10,696
Tippecanoe	7	1	1		(1 PT)			10	1		1			190,587
Tipton	1			(1 PT)				2	1	1	2			15,128
Union	1							1						7,200
Vanderburgh	8	6	1				1	16						181,616
Vermillion	1							1	1		1			15,505
Vigo	6		1		1			8	1		1			107,516
Wabash	2							2	1		1			31,443
Warren	1							1						8,201
Warrick	3	1						4						62,530

County	Sagbuc	Magistrate	Juv. Magistrate	Small Claims Referee	Full-time and Part-time Commissioners	Hearing Officers	Full-time and Part-time Referees	Total Court of Record Officers	City Court Judges	Town Court Judges	Total City and Town Court	City and Town Court Referees	Small Claims Court Judges	Population**
Washington	2							2						27,827
Wayne	4		1		1			6		1	1			66,185
Wells	2							2	1		1			27,984
White	2							2						24,182
Whitley	2							2						33,756
Total	317	83	36	(3PT)	26 (7 PT)	0	2 (5 PT)	479	42	21	63	1 (5 PT)	9	6,666,818

^{**} Indiana's estimated population figures were provided by the U.S. Census Bureau: http://www.census.gov/.

(PT) Refers to part-time Judicial Officers in addition to the listed full-time Judicial Officers.

2017 Total Judicial Officers in Courts of Record

Trial Court Judges 317
Magistrates/Juvenile Mag. 119
Commissioners / Referees 43
Total 479

2017 Total Judicial Officers in City / Town / Small Claims Courts

City Court Judges 42
Town Court Judges 21
City and Town Referees 6
Small Claims Courts Judges 9
Total 78

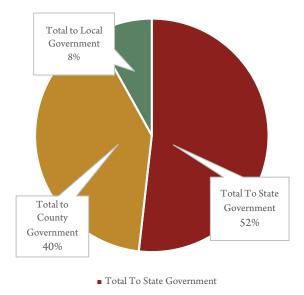
REVENUE

Revenue References

Trial courts generate revenue primarily from filing fees, court costs, fines, and user fees assessed to litigants. Depending on the case type, court, and nature of the offense, many different fees may be collected from litigants in Indiana courts. Only those fees authorized by statute or Indiana Supreme Court rule may be collected by the courts.

Revenues generated through the operation of the trial courts are collected, accounted for, and disbursed by the Clerk of the Circuit Court, an independently elected office for each judicial circuit. The Clerk of the Circuit Court also functions as the clerk of the county and, as such, performs many other functions unrelated to court operations, including issuing marriage licenses, coordinating the election board, and conducting elections.

Revenues generated through the city, town, and nine township courts in Marion County are collected by the local clerk or clerk-treasurer. The only direct payment fee is the personal service of process fee charged to small claims litigants in the Marion County Small Claims (township) Courts. This fee is paid to the township constable and his or her deputies.



- Total to County Government
- Total to Local Government

Revenues collected by a court are disbursed to state, county or local general funds, user fee funds, or special funds used for specific programs or initiatives.

Marion County Small Claims (township) Courts have fees unique only to their nine courts.

The following table reflects a summary of the total revenues collected by the court system and sent to each level of government.

Revenues Generated by All Courts

Summary of 2017 Revenues

Revenues Generated by All Courts	Circuit, Superior, and Probate Courts	City and Town	Marion County Small Claims	Grand Total
State Level Funds				
To General Fund	\$56,219,056	\$11,095,916	\$1,073,976	\$68,388,948
To User Funds	\$12,053,448	\$2,167,867	\$965,497	\$15,186,812
To Special Funds	\$5,402,646	\$1,181,171	\$99,144	\$6,682,961
Total to State Funds	\$73,675,150	\$14,444,954	\$2,138,617	\$90,258,721
County Level Funds				
To General Fund	\$18,378,604	\$2,054,560	\$0	\$20,433,164
To User Funds	\$9,507	\$10,940	\$0	\$20,447
To Special Funds	\$43,197,129	\$2,053,063	\$247,882	\$45,498,074
Total to County Funds	\$61,585,240	\$4,118,563	\$247,882	\$65,951,685
Local Level Funds				
To General Fund	\$2,159,417	\$4,478,192	\$2,171,244	\$8,808,853
To User Funds	\$0	\$0	\$0	\$0
To Special Funds	\$401,276	\$4,770,284	\$103,664	\$5,275,224
Total to Local Funds	\$2,560,693	\$9,248,476	\$2,274,908	\$14,084,077
Total Generated Funds	\$137,821,083	\$27,811,993	\$4,661,407	\$170,294,483
. San Sonoratou i ando	+101 j0L1j000	+21,011,000	+ 1,00±,401	721 0,207,700
				Others
To Marion County Township Constables for Personal Service or Certified Mail				\$1,949,349

2017 Revenues Generated by Circuit, Superior and Probate Courts

Revenues Generated by Circuit, Superior and Probate Courts	State Funds	County Funds	Local Funds	Total
Revenues Distributed to General Funds				
Court Costs	\$34,229,563	\$13,443,633	\$1,386,266	\$49,059,462
Judicial Salaries [†]	\$10,695,350		\$0	\$10,695,350
Infraction Judgments	\$5,508,120			\$5,508,120
Court Administration	\$2,783,359			\$2,783,359
Public Defense Administration Fee	\$2,841,291			\$2,841,293
Additional Garnishee Defendants Service				
Fee		\$55,482	\$0	\$55,482
Civil Action Service of Process Fee		\$545,219	\$0	\$545,219
Small Claims Service of Process Fee		\$1,098,024		\$1,098,024
Civil Penalties for Local Ordinance Violations		\$142,167	\$651,964	\$794,13
Bond Administration Fee		\$1,409,271	\$121,187	\$1,530,458
Support Fee	\$160,120	\$328,934		\$489,054
Document Fee		\$1,124,193	\$0	\$1,124,193
Interest on Investments	\$1,253	\$231,681	\$0	\$232,934
Total to General Funds	\$56,219,056	\$18,378,604	\$2,159,417	\$76,757,07
Revenues Distributed to User Funds				
State portion of Drug Abuse, Prosecution				
Interdiction and Correction Fee	\$451,563			\$451,56
State portion of Countermeasures Fee	\$894,476			\$894,47
State portion of Child Abuse Prevention	+00 500			+00.50
Fee	\$22,580			\$22,58
Highway Work Zone Fee	\$150,601			\$150,60
Safe School Fee	\$66,533	40.507		\$66,53
Automated Record Keeping Fee*†	\$10,329,502	\$9,507		\$10,339,00
Domestic Violence and Treatment Fee	\$138,193			\$138,193
Total to User Funds	\$12,053,448	\$9,507	\$0	\$12,062,95
Revenue Distributed to Special Funds			140=	140,000,00
Adult Probation User Fee†		\$10,998,206	\$125	\$10,998,333
Juvenile Probation User Fee†		\$406,295		\$406,29
Guardian Ad Litem Fee†		\$122,574	+0	\$122,574
Problem-Solving Court Fee†		\$1,389,295	\$0	\$1,389,29
Reimbursements to Supplemental Public Defender Services Fund [†]		\$3,058,190	\$0	¢2.0E0.10
Alternative Dispute Resolutions†		\$628,068	Φ0	\$3,058,190 \$628,068
Fines and Forfeitures	\$1,840,879	Ψ020,000		\$1,840,879
Vehicle License Fee	\$426,827			\$426,82
Reimbursements to Dept. of Natural	Ψ420,027			Ψ4∠0,8∠
Resources	\$16,146			\$16,140
Judicial Insurance Adjustment Fee [†]	\$569,593			\$569,59
County portion of Drug Abuse, Prosecution, Interdiction, and Correction	¥000,000	41 000 755		
Fee		\$1,322,711		\$1,322,71
County portion of Countermeasures Fee		\$2,713,129		\$2,713,129

Revenues Generated by Circuit, Superior and Probate Courts	State Funds	County Funds	Local Funds	Total
County portion of Child Abuse Prevention				
Fund		\$1,560		\$1,560
Pro Bono Fee	\$294,348			\$294,348
Prosecutorial Pretrial Diversion Fee		\$3,206,298	\$0	\$3,206,298
Prosecutorial Deferral Program Fee		\$5,908,977	\$381,775	\$6,290,752
DNA Sample Processing Fee	\$612,210			\$612,210
Sexual Assault Victims Assistance Fee	\$46,366			\$46,366
Late Surrender Fee		\$182,329	\$0	\$182,329
Late Payment Fee		\$804,375	\$0	\$804,375
Worksite Speed Limit Judgment	\$346,365			\$346,365
Document Storage Fee		\$3,157,798	\$0	\$3,157,798
Marijuana Eradication Program Fee		\$16,343		\$16,343
Jury Fee [†]		\$604,333		\$604,333
Alcohol and Drug Services Fee		\$4,448,674	\$126	\$4,448,800
Law Enforcement Continuing Education				
Program Fee		\$1,000,815	\$19,125	\$1,019,940
Special Death Benefits Fee	\$315,847			\$315,847
Mortgage Foreclosure Fee	\$395,433			\$395,433
IntraState Transfer Probation Fee [†]		\$85,503	\$125	\$85,628
Youth Tobacco Civil Penalty	\$100			\$100
Automated Record Keeping Fee	A451.005			h//E1 00E
(Deferred/Deferral Program) **	\$451,385			\$451,385
Other	\$87,147	\$3,141,656	\$0	\$3,228,803
Total to Special Funds	\$5,402,646	\$43,197,129	\$401,276	\$49,001,051
Total Generated Funds	\$73,675,150	\$61,585,240	\$2,560,693	\$137,821,083

*	Automated Record Keeping Fee is transferred to	the State User Fee I	Fund to be distribute	d according to Indian	1a Code 33-37-9-4.
	County level portion is kept by non-Odyssey co	ınties.			

 $^{^{**} \}quad \text{Automated Record Keeping Fee collected in the Deferred/Deferral Program for the Homeowner Protection Unit Account.} \\$

[†] Denotes a court-related service fee.

Revenues Generated by City and Town Courts

Revenues Generated by City and Town Courts	State Funds	County Funds	Local Funds	Total
Revenues Distributed to General Funds				
Court Costs	\$5,512,195	\$2,014,777	\$2,517,203	\$10,044,175
Judicial Salaries [†]	\$1,648,573		\$551,397	\$2,199,970
Infraction Judgments	\$2,845,049			\$2,845,049
Court Administration	\$551,444			\$551,444
Public Defense Administration Fee	\$538,655			\$538,65
Additional Garnishee Defendants Service Fee		\$2,715	\$0	\$2,71
Support Fee	\$0	\$0		\$(
Civil Action Service of Process Fee		\$1,170	\$8,870	\$10,040
Small Claims Service of Process Fee		\$2,981	·	\$2,98
Civil Penalties for Local Ordinance Violations		\$24,237	\$1,176,189	\$1,200,420
Bond Administration Fee		\$8,680	\$198,859	\$207,539
Document Fee		\$0	\$7,411	\$7,41
Interest on Investments	\$0	\$0	\$18,263	\$18,263
Total to General Funds	\$11,095,916	\$2,054,560	\$4,478,192	\$17,628,668
Revenues Distributed to User Funds	+==,000,0=0	+=,001,000	÷ 1, 11 0,202	+=:,0=0,00
State portion of Drug Abuse, Prosecution				
Interdiction and Correction Fee	\$12,370			\$12,37
State portion of Countermeasures Fee	\$90,927			\$90,92
State portion of Child Abuse Prevention Fee	\$0			\$
Highway Work Zone Fee	\$61,962			\$61,96
Safe School Fee	\$704			\$704
Automated Record Keeping Fee*	\$2,001,904	\$10,940		\$2,012,84
Total to User Funds	\$2,167,867	\$10,940	\$0	\$2,178,80
Revenues Distributed to Special Funds	42,101,001	410,040	40	42,110,00
Adult Probation User Fee [†]		\$164,643	\$794,435	\$959,07
Juvenile Probation User Fee†		\$104,043	φ1 94,430	\$100,070
			<u> </u>	
Guardian Ad Litem Fee†		\$0	40	\$(
Problem-Solving Court Fee†		\$0	\$0	\$1
Reimbursements to Supplemental Public Defender Services Fund [†]		\$75,363	\$78,700	\$154,06
Alternative Dispute Resolutions†		\$0	Ψ10,100	\$1
Fines and Forfeitures	\$324,155	ΨΟ		\$324,15
Vehicle License Fee	\$182,657			\$182,65
Reimbursements to Dept. of Natural Resources	\$2,250			\$2,250
Judicial Insurance Adjustment Fee †	\$110,537			\$110,53
County portion of Drug Abuse, Prosecution,	Ψ110,037		<u> </u>	Ψ110,00
Interdiction, and Correction Fee		\$37,394		\$37,39
County portion of Countermeasures Fee		\$257,510		\$257,51
County portion of Child Abuse Prevention Fee		\$0		\$1
Domestic Violence and Treatment Fee	\$2,284			\$2,28
Prosecutorial Pretrial Diversion Fee		\$452,111	\$251,005	\$703,11
Prosecutorial Deferral Program Fee		\$683,178	\$1,674,148	\$2,357,32
Pro Bono Fee	\$5,273			\$5,27
DNA Sample Processing Fee	\$244,961			\$244,963

Revenues Generated by City and Town Courts	State Funds	County Funds	Local Funds	Total
Sexual Assault Victims Assistance Fee	\$0			\$0
Late Surrender Fee		\$0	\$10,627	\$10,627
Late Payment Fee		\$0	\$694,820	\$694,820
Worksite Speed Limit Judgment	\$160,933			\$160,933
Document Storage Fee		\$18,628	\$627,277	\$645,905
Marijuana Eradication Program Fee		\$0		\$0
Jury Fee		\$244,821		\$244,821
Alcohol and Drug Services Fee		\$0	\$9,435	\$9,435
Law Enforcement Continuing Education Program Fee		\$13,644	\$405,447	\$419,091
Special Death Benefits Fee	\$30,200		·	\$30,200
Mortgage Foreclosure Fee	\$0			\$0
IntraState Transfer Probation Fee [†]		\$0	\$0	\$0
Youth Tobacco Civil Penalty	\$0			\$0
Automated Record Keeping Fee** (Deferred/Deferral Program)	\$108,712			\$108,712
Other	\$9,209	\$105,771	\$224,390	\$339,370
Total to Special Funds	\$1,181,171	\$2,053,063	\$4,770,284	\$8,004,518
Total Generated Funds	\$14,444,954	\$4,118,563	\$9,248,476	\$27,811,993

^{*} Automated Record Keeping Fee is transferred to the State User Fee Fund to be distributed according to Indiana Code 33-37-9-4. County level portion is kept by non-Odyssey counties.

 $^{^{**} \}quad \text{Automated Record Keeping Fee collected in the Deferred/Deferral Program for the Homeowner Protection Unit Account.} \\$

[†] Denotes a court-related service fee.

Revenues Generated by Marion County Small Claims Courts

	State Funds	County Funds	Local Funds	Other	Total
Revenues Distributed to General Funds					
Judicial Salaries	\$557,596		\$185,896		\$743,492
Public Defense Administration	\$247,854				\$247,854
Court Administration – state portion	\$268,526				\$268,526
Filing Docket			\$1,705,725		\$1,705,725
Redocket Fee			\$138,214		\$138,214
Docket Fee paid to Low Caseload Court			\$141,409		\$141,409
Total to General Funds	\$1,073,976	\$0	\$2,171,244	\$0	\$3,245,220
Revenues Distributed to User Funds					
Automated Record Keeping Fee*†	\$965,497				\$965,497
Total to User Funds	\$965,497	\$0	\$0	\$0	\$965,497
Revenues Distributed to Special Funds					
Judicial Insurance Adjustment	\$49,573				\$49,573
Court Administration – township portion			\$101,120		\$101,120
Pro Bono Fee	\$49,571				\$49,571
Document Storage		\$247,882			\$247,882
Other Fees	\$0	\$0	\$2,544		\$2,544
Total to Special Funds	\$99,144	\$247,882	\$103,664	\$0	\$450,690
Total Generated Funds	\$2,138,617	\$247,882	\$2,274,908	\$0	\$4,661,407
Service of Process Fee for Certified Mail (paid directly to the Constables) ‡				\$0	\$0
Service of Process Fee for Personal Service (paid directly to Constables) ‡				\$1,949,349	\$1,949,349
Other				\$0	\$0

 $^{^* \}qquad \text{Automated Record Keeping Fee collected for the Judicial Technology and Automation Committee}. \\$

[†] Denotes a court-related service fee.

^{\$\}forall \text{ Service of process fees are not included in the final total because they are paid by the litigants and go directly to the constables for personal service or certified mail service.

Costs and Fees Routinely Charged in all Cases

Fee/Cost/Fine	Indiana Code Citation	Fee Amount	Assessment and Distribution Notes:
Automated Record Keeping Fee	33-37-5-21; 33-34-8- 1(a)(7); 33-34-8-3(d)(1)(A); 33-37-7-2(a); 33-37-7- 2(b)(7) and (m); 33-37-7- 8(d)(5);33-37-7-8(a); 33-37- 4-1(b)(12); 33-37-4-2(b)(9); 33-37-4-2(e); 33-37-4-1(c); 33-37-4-3(b)(7); 33-37-4- 4(b)(4); 33-37-4-6(b)(3); 33- 37-4-7(b)(3); 33-24-6-12; 33-37-9-4	The automated record keeping fee increased to \$20 (from \$19) on July 1, 2017 for all actions other than pretrial diversion programs and deferral programs. The automated record keeping fee for pretrial diversion programs and deferral programs remains \$5.	Collected in all case types. 100% of this fee collected in pretrial diversion or deferral program cases is distributed to State Homeowner Protection Unit Account; 100% of this fee collected in a county using the state case management system (Odyssey) for all cases other than pretrial diversion or deferral program cases is distributed to the State User Fee fund for further distribution to Court Technology. Counties using a case management system other than Odyssey are no longer authorized to keep a portion of this fee.
Court Administration Fee	33-37-5-27; 33-34-8- 1(a)(12); 33-34-8- 3(b)(1)(C); 33-34-8-3(c); 33-37-4-1(b)(18); 33-37-4- 2(b)(14); 33-37-4-4(b)(8); 33-37-4-6(b)(7); 33-37-4- 7(b)(7); 33-37-7-2(h)(4); 33- 37-7-8(g)(3)	\$5	Collected in each action filed in a circuit, superior, probate, city, town, or Marion County small claims court. This fee is only collected in criminal actions or civil violations if a person is convicted of an offense, required to pay a pretrial diversion fee, found to have committed an infraction, or found to have violated an ordinance. All courts, except Marion County Township Courts, distribute this fee to the State General Fund. Marion County Township Courts distribute 60% to the State General Fund and 40% to the township trustee to fund operations of the township small claims court.
Court Costs (except Marion County Township Courts)	33-37-4-1(a); Rule PC 1 section 2; 33-37-4-2(a); 33- 37-4-3(a); 33-37-4-6; 33- 37-4-7(a); 33-37-7-2(a)(1); 33-37-7-4(a)(1); 33-37-7- 6(a)(1); 33-37-7-8	\$120 felony or misdemeanor; \$70 infraction or ordinance violation; \$120 juvenile actions (including CHINs, delinquency, and paternity); \$100 civil actions (some civil actions are exempted); \$35 small claims (except for Marion County Township Courts); \$120 probate/trust cases.	Court costs are charged upon conviction for felony or misdemeanor, charged upon judgment for infraction or ordinance violation; and upon filing for civil actions, small claims, and probate/trust cases. Court costs collected in the circuit and superior courts are distributed to the State, County, and Local General Funds in the following percentages: 70%, 27% and 3%. If court costs are collected in city or town courts they are distributed to the State, County, and Local General Funds in the following percentages: 55%, 20% and 25%.

Fee/Cost/Fine	Indiana Code Citation	Fee Amount	Assessment and Distribution Notes:
Document Storage Fee	33-37-5-20, 33-37-5- 2(a)(2); 33-34-8-1(a)(6); 33- 34-8-3(b)(2); 33-37-4- 1(b)(11); 33-37-4-2(b)(8); 33-37-4-3(b)(6); 33-37-4- 4(b)(3); 33-37-4-6(b)(2); 33-	\$5	Collected in all civil, criminal, juvenile, probate, infraction, ordinance violation, and small claims actions including small claims actions in a Marion County Township Court.
	37-4-7(b)(2)		Beginning July 1, 2015, the document storage fee increased to \$5 (from \$2) in all civil, criminal, infraction, and ordinance violation cases. This fee increase is in effect from July 1, 2015 to June 30, 2022 when the fee will decrease to \$2
			Deposited to County Clerk Record Perpetuation Fund or Local Clerk Record Perpetuation Fund depending on collecting court.
			For fees collected after June 30, 2015 and before July 1, 2017, counties not operating under the state's automated judicial system (Odyssey) may use \$3 of the fee for purposes of the county's case management system
Judicial Insurance Adjustment Fee	33-37-5-25; 33-34-8- 1(a)(10); 33-34-8- 3(b)(1)(D); 33-37-4- 1(b)(16); 33-37-4-2(b)(12); 33-37-4-3(b)(10); 33-37-4- 4(b)(6); 33-37-4-6(b)(5); 33- 37-4-7(b)(5); 33-37-1-1; 33- 37-7-2(i); 33-37-7-8(h); 33- 38-5-8.2	\$1	Collected in all actions. Distributed to state auditor for deposit to the Judicial Branch Insurance Adjustment Account.
Judicial Salaries Fee	33-37-5-26; 33-34-8- 1(a)(11); 33-34-8- 3(b)(1)(E); 33-37-4- 1(b)(17); 33-37-4-2(b)(13); 33-37-4-3(b)(11); 33-37-4- 4(b)(7); 33-37-4-6(b)(6); 33- 37-4-7(b)(6); 33-37-7- 2(h)(2); 33-37-7-8(i); 33-37- 1-1	\$15 for small claims action including small claims actions filed in a Marion County Township Court, \$20 for all other actions.	This fee is imposed in all cases to support judicial salaries for the court. Circuit and superior courts distribute 100% to the State General Fund; city, town and township courts may retain 25% and distribute the remainder to the State General Fund. The 25% retained by the city and town courts is used to fund court operations. The 25% retained by a township court is deposited in the Township General Fund.

Fee/Cost/Fine	Indiana Code Citation	Fee Amount	Assessment and Distribution Notes:
Public Defense	33-37-5-21.2; 33-37-1-1;	\$5	Collected in all case types.
Administration	33-34-8-1(a)(9); 33-34-8-		
Fee	3(b)(1)(B); 33-37-4-		Distributed to the State General Fund.
	1(b)(15); 33-37-4-2(b)(11);		
	33-37-4-3(b)(9); 33-37-4-		
	4(b)(5); 33-37-4-6(b)(4); 33-		
	37-4-7(b)(4); 33-37-7-		
	2(h)(1); 33-37-7-8(g)(1)		

Fees Charged Routinely in Criminal, Civil Violation (Infraction and Ordinance Violation), Deferral, and Pretrial Diversion Cases

Fee/Cost/Fine	Indiana Code Citation	Fee Amount	Assessment and Distribution Notes:
Adult Probation User and Administration Fees	35-38-2-1; 35-38-2-1.5; 9-30-9-9	Misdemeanor - Initial User's Fee \$50 or less; Monthly User's Fee \$10 - \$20; Administrative Fee \$50 Felony - Initial User's Fee \$25 - \$100; Monthly User's Fee \$15 - \$30; Administrative Fee \$100.	Assessed to adults convicted of a felony or misdemeanor and placed on probation. Court has option/discretion to require payment of the misdemeanor probation user and administrative fees but must impose felony probation user and administrative fees. A person placed on probation for more than one crime may be required to pay more than one initial probation user's fee; but, he/she cannot be required to pay more than one monthly probation user's fee. A court may order a person to pay probation user fees that exceed the statutory maximums if that person was placed on probation in another state and moved or transferred to Indiana; the other state allows a higher probation user's fee than Indiana's maximum, and the probation user's fees the Indiana court orders the person to pay does not exceed the maximum amount allowed in the other state. Distributed to County Supplemental Adult Probation Services Fund; but, if these fees are collected by the clerk of a city or town court or the probation department of a city or town and the city or town has an adult probation services program, then the fees are transferred to the fiscal officer for deposit to the Local Supplemental Adult Probation Services Fund. The clerk collecting these fees may keep up to 3% of the fee amount to defray the administrative costs of collecting the fee. This 3% is deposited in the Clerk Record Perpetuation Fund. The clerk may also be asked to transfer an additional 3% of this fee to the County or Local General Fund depending upon the requesting
Alcohol Abuse Deterrent Program Fee and Medical Fee	33-37-5-11; 9-30-9	Alcohol abuse deterrent program fee many not exceed \$400; Medical fee may not exceed \$150.	The probation department shall collect an alcohol abuse deterrent program fee and a medical fee set by the court under Indiana Code 9-30-9-8 in actions in a court in a county that has established a program under Indiana Code 9-30-9 (Circuit Court Alcohol Abuse Deterrent Programs). The probation department shall deposit these fees into the Supplemental Adult Probation Services Fund. Monies in a Supplemental Probation Services Fund may be used only to supplement probation services and to supplement salaries for probation officers and may not
Alcohol and Drug Countermeasures Fee (previously the	9-30-5; 33-37-5-10; 33- 37-4-1(b)(6); 33-37-7- 2(b)(2); 33-37-7-2(c)(2); 33-37-4-2(b)(4); 33-37-	\$200	be used to replace other funding of probation services. See Indiana Code 35-38-2-1(h). The clerk shall collect an Alcohol and Drug Countermeasures Fee in each action in which a person found to have committed an OVWI offense or a person who has be adjudicated a delinquent for an act that would be an OVWI if committed by an adult AND the

Fee/Cost/Fine	Indiana Code Citation	Fee Amount	Assessment and Distribution Notes:
Countermeasures Fee)	37-9-4; 9-27-2-11; 9-21- 8-50; 9-21-8-52; 7.1-5- 1-3; 7.1-5-1-6		person's driving privileges are suspended by the court or the BMV as a result of the finding. This fee is also charged as a part of some plea agreements involving OVWI offenses. 25% is deposited in the State User Fee Fund and 75% is deposited in the County Drug Fee Community Fund. The county auditor administers this fund. Each year the county fiscal body appropriates from the fund amounts allocated by the county legislative body for the use of persons, organizations, agencies, and political subdivisions to carry out recommended actions by the local coordinating council and approved by the Commission for a Drug Fee Indiana. See Indiana Code 5-2-11-5.
Alcohol and Drug Services Program Fee	33-37-5-8(b); 12-23-14- 16; 33-37-8-5(b)(4); 33- 37-8-3(b)(2); 33-37-4- 1(b)(3); 33-37-4-2(b)(2)	Set by court rule and may not exceed \$400.	This fee is collected in criminal, infraction, and ordinance violation cases in a county that has established an alcohol and drug services program. The fee is collected by a schedule adopted by the court (including city and town courts). Deposited into the County or Local User Fee Fund depending on court collecting. Upon receipt of monthly claims submitted under oath to the fiscal body by the Alcohol and Drug Services Program, the fiscal body shall appropriate the amount collected to the Alcohol and Drug Services Program.
Bail Bond Fee	35-33-8-3.2(d)	\$5	Collected on all admissions to bail on a surety, property, or cash deposit bond. Distributed to Public Employees Retirement Fund.
Bond Administration Fee	35-33-8-3.2(a)(2)	10% of the value of the cash bond or \$50 whichever is less.	This is an administrative fee charged by the clerk when a defendant executes a cash bond. This fee may be retained regardless of the disposition of the case. Deposited in the County or Local General Fund depending on the court collecting.
Child Abuse Prevention Fee	33-37-5-12; 33-37-4- 1(b)(7); 33-37-7-2(b)(3)	\$100	Assessed against a defendant who is found guilty of certain criminal offenses against the person (listed in Indiana Code 33-37-5-12(1)) and the victim is less than 18 years of age. As of 7/1/2012, 100% of the fee is deposited to the State User Fee Fund.
Child Restraint System Violation Fine	9-19-11	Varies	Judgments collected for violations of Indiana Code 9-19- 11 Passenger Restraint Systems for Children. Distributed to the State Child Restraint System Account established within the State General Fund.

Fee/Cost/Fine	Indiana Code Citation	Fee Amount	Assessment and Distribution Notes:
Civil Penalties for Local Ordinance Violations	34-28-5-4(e); 34-28-5- 1(i); 36-1-3-8	Varies	These are judgments for local ordinance violations. Deposited to the County or Local General Fund depending on whether the ordinance is countywide or a city/town ordinance.
Deferral Program Fee (assessed in deferral programs for infractions and ordinance violations)	34-28-5-1(g); 34-28-5-1(h); 33-37-4-2(c)(3); 33-37-4-2(e); 33-37-7-2(a); 33-37-8-3(b)(4); 33-37-8-5(b)(6); 33-37-8-5(c); 4-6-12-9; 33-37-8-4(b); 33-37-8-6(b)	The initial user's fee may not exceed \$52 and the monthly fee may not exceed \$10. The monthly fee is charged each month the defendant remains in the deferral program.	This fee is assessed in lieu of standard court costs and judgments when the county prosecutor or municipal attorney has established a deferral program for infractions and ordinance violations. The defendant may be charged an initial user's fee and a monthly user's fee. The initial and monthly user's fees are collectively referred to as the Deferral Program Fee. In addition, if the action involves a moving traffic violation, the defendant is also assessed a court cost of \$70. The court must assess the \$5 Automated Record Keeping Fee in all deferral program cases. Deferral programs are not available to offenses under Indiana Code 9-24-6 involving the operation of a commercial motor vehicle. The Deferral Program Fee (initial and monthly user's fees) is deposited in the County or City/Town User Fee Fund depending on the court collecting. The county auditor is directed to deposit \$2 of each Deferral Program Fee to the Jury Pay Fund. Funds derived from a deferral or pretrial diversion program may be disbursed only by the adoption of an ordinance appropriating the finds for the specific purposes defined in Indiana Code 33-37-8-4(b) and these funds may only be used in accordance with guidelines adopted by the prosecuting attorneys' council under Indiana Code 33-39-8-5.
Deferred Prosecution Fee (assessed in pretrial diversion programs for misdemeanors, level 6 and level 5 felonies see 33-39-1-8)	33-37-5-17; 33-39-1-8; 33-37-7-2(a)(7); 33-37- 7-4(a)(7); 33-37-7- 6(a)(7); 33-37-7-8(a)(5), (b)(5), and (c)(5); 33- 39-1-8(d); 33-39-1-8(h); 33-37-4-1(b)(10)	\$120	This fee is assessed in lieu of standard court costs when the county prosecutor or municipal attorney has established a pretrial diversion program for misdemeanors. The defendant must be charged a mandatory Deferred Prosecution Fee of \$120. The defendant must also be charged the Automated Record Keeping Fee and may be assessed Pretrial Diversion Program Fees. The Deferred Prosecution Fee is distributed to the State/County/Local General Funds in the following percentages 70%, 27%, 3% if assessed in a circuit or superior court or 55%, 20%, 25% if assessed in a city/town court.
DNA Sample Processing Fee	33-37-5-26.2; 33-37-7- 2(h)(3); 33-37-4- 1(b)(19); 33-37-4- 2(b)(15); 33-37-7- 8(g)(2); 33-37-7-9(b)(9); 10-13-6-9.5	\$3	Collected from anyone convicted of a felony or misdemeanor, found to have committed an infraction, ordinance violation, or required to pay a Pretrial Diversion Fee. Distributed to State General Fund for deposit to the DNA Sample Processing Fund.

Fee/Cost/Fine	Indiana Code Citation	Fee Amount	Assessment and Distribution Notes:
Domestic Violence Prevention and Treatment Fee	33-37-5-13; 33-37-7- 2(b)(4); 33-37-4-1(b)(8)	\$50	Collected in criminal actions in which the defendant is found guilty of murder, causing suicide, voluntary manslaughter, reckless homicide, battery/domestic battery, strangulation, or rape and the victim is the defendant's spouse, former spouse, living as if the defendant's spouse, or if the victim has a child in common with the defendant. This fee is sometimes referred to as the "Family Violence Fee". Distributed to State User Fee Fund.
Drug Abuse,	35-48-4; 33-37-4-	At least \$200	All courts, including city/town courts, must assess this
Prosecution, Interdiction, and Correction Fee	1(b)(5); 33-37-5-9; 33- 37-7-2(b)(1); 33-37-7- 2(c)(1); 5-2-11-2; 35-48- 4	but not more than \$1,000.	fee of at least \$200 but not more than \$1,000 against a person convicted of a controlled substance offense. The court must consider the person's ability to pay when determining the amount of the fee.
			25% is deposited in the State User Fee Fund and 75% is deposited in the County Drug Free Community Fund. The county auditor administers this fund. Each year the county fiscal body appropriates from the fund amounts allocated by the county legislative body for the use of persons, organizations, agencies, and political subdivisions to carry out recommended actions by the local coordinating council and approved by the Commission for a Drug Fee Indiana. See Indiana Code 5-2-11-5.
Emergency Medical	9-30-5-17; 16-31-8	Not to exceed	Assessed in felony/misdemeanor convictions under
Services Restitution Fee		\$1,000.	Indiana Code 9-30-5 (OVWI). For emergency medical services necessitated due to the offense.
			Distributed to the Emergency Medical Services Restitution Fund.
Fines and Forfeitures	Indiana Constitution Article 8 section 2	Varies	Fines and forfeitures are assessed in criminal convictions.
			All fines and forfeitures are deposited in the State Common School Fund.
Highway Worksite Zone Fee	33-37-5-14; 33-37-7- 2(b)(5); 33-37-4-1(b)(9); 33-37-4-2(b)(5); 33-37- 7-8(d)(3); 9-21-5-2; 9- 21-5-3; 9-21-8-7.5	\$0.50 or \$25.50	The clerk must collect a fifty-cent Highway Work Zone Fee in each traffic offense, including traffic infractions, misdemeanors, and ordinance violations. If the offense involves exceeding a worksite speed limit or failure to merge properly in the work zone AND the judge orders to the clerk to collect the fee for exceeding a worksite speed limit or failure to merge, the fee is \$25.50. Distributed to State User Fee Fund.
Infraction Judgment Collections	34-28-5-5(c); 34-28-5- 4(h); 34-28-5-5(e)	Varies	Judgments collected for cases in which a defendant is found to have committed an infraction that has statewide applicability.
			In most cases these funds are deposited in the State General Fund; but, there are exceptions such as

Fee/Cost/Fine	Indiana Code Citation	Fee Amount	Assessment and Distribution Notes:
			worksite speed limit judgments, child restraint violations and youth tobacco civil penalties. Marion County must deposit infraction judgment collections for traffic violations in a dedicated non-reverting county fund used to pay county commissioners appointed under I.C. 33-33-49 and for Marion County's guardian ad litem program.
Jury Fee	33-37-5-19; 33-37-4- 2(b)(7); 33-37-8-5(b)7; 33-37-8-8; 33-37-11-2	\$2	Collected in each action in which a defendant is found to have committed a crime, violated a statute defining an infraction, or violated an ordinance of a municipal corporation. City courts can conduct jury trials and should collect the jury fee. Distributed to the County User Fee Fund. If the clerk certifies to a county fiscal body the amount of jury fees collected, the county fiscal body will direct the auditor to transfer the amount to the Jury Pay Fund.
Late Surrender Fee	27-10-2-12(c) and (i); 36-8-10-12; 35-33-14-5	The fee amount is based on the number of days it takes for bail agent/surety to comply with the court order to surrender defendant to the court.	When a bonded defendant fails to appear, a late surrender fee based on a percentage of the value of the bond is assessed against the bail agent/surety. 50% is deposited in the Police Pension Trust Fund and 50% is deposited in the County Extradition Fund.
Law Enforcement Continuing Education Program Fee	33-37-5-8(c); 33-37-4- 1(b)(4) and (d)(4); 33- 37-4-2(b)(3) and (c)(2); 33-37-8-3(b)(3); 33-37- 8-5(b)(5)	\$4	This fee is charged in each action where a defendant is found to have committed a crime, violated a statute defining an infraction, or violated an ordinance of a municipal corporation. This fee is deposited in the County or Local User Fee Fund depending on the court collecting. The county or local law enforcement agency may submit claims containing verified statement of cause numbers for fees collected attributable to the law enforcement efforts of that agency. These statements are submitted to the county or local fiscal body. Funds are ultimately deposited into the county or local Law Enforcement Continuing Education Fund. This fund may only be used for the purposes stated in Indiana Code 5-2-8-1 or Indiana Code 5-2-8-2.
Marijuana Eradication Program Fee	33-37-5-7; 35-48-4; 15- 16-7-8; 33-37-8-5(b)(3)	Up to \$300.	This fee may be assessed by the court in any conviction relating to a controlled substance in a county with a Weed Control Board. This fee is deposited in the County User Fee Fund. Upon receipt of monthly claims submitted under oath to

Fee/Cost/Fine	Indiana Code Citation	Fee Amount	Assessment and Distribution Notes:
			the fiscal body by the Weed Control Board, the fiscal body shall appropriate the amount collected to the Marijuana Eradication Program.
Pretrial Diversion Program Fee (assessed in pretrial diversion programs for misdemeanors, level 6 and level 5 felonies see 33-39-1- 8(d0(1))	33-39-1-8(d); 33-39-1-8(h); 33-37-4-1(c); 33-37-4-1(d); 33-37-8-3(b)(1); 33-37-8-6(b); 33-37-8-7; 33-37-8-4(b); 33-37-4-1(b)(10); 33-37-7-2(a); 33-37-7-4(a)(7); 33-37-7-6(a)(7); 33-37-4-2(b)(6)	\$50 initial user's fee and \$10 monthly user's fee.	This fee may be assessed as part of a pretrial diversion program established by the county prosecutor or municipal attorney. The Pretrial Diversion Fee consists of a \$50 initial user's fee and a \$10 monthly fee. The monthly fee is assessed for each month the accused remains in the pretrial diversion program. The initial user's fee and monthly user's fee are collectively referred to as the Pretrial Diversion Fee (see Indiana Code 33-37-4-1(c)). These fees may be waived by the prosecutor/municipal attorney. The court must assess the Deferred Prosecution Fee and the Automated Recordkeeping Fee in pretrial diversion cases.
			Deposited in the County or Local User Fee Fund depending on the court collecting. Pretrial Diversion Fees deposited in the County User Fee Fund may ultimately be deposited in a County Pretrial Diversion Program Fund if one has been established. Funds derived from a deferral or pretrial diversion program may be disbursed only by the adoption of an ordinance appropriating the funds for the specific purposes defined in Indiana Code 33-37-8-4(b) and these funds may only be used in accordance with guidelines adopted by the prosecuting attorneys' council under Indiana Code 33-39-8-5.
Pretrial Services Fees	35-33-8-3.3	Initial: \$25 to \$100; monthly: \$15 to \$30; administrative : \$100.	Collected if the defendant has a prior unrelated conviction for any offense, is charged with a new offense, and is placed under the supervision of a probation officer or pretrial services agency. Defendant must have the ability to pay and the court finds by clear and convincing evidence that the supervision is necessary to ensure the defendant's appearance in court or the physical safety of the community or another person.
			The clerk may retain no more than 3% of this fee to defray the administrative costs of collecting this fee. The clerk's portion is distributed to the county auditor for deposit in the County General Fund. The remainder of the fee is deposited 50% to County Supplemental Adult Probation Services Fund and 50% to County Supplemental Public Defender Services Fund.
Problem-Solving Court Fee	33-37-5-24; 33-23-16- 23; 33-37-8-5(b)(8)	Administration Fee not to exceed \$100; Monthly Fee	This fee consists of the monthly fee, the administration fee and any fees for Problem-solving court services adopted by local court rule. The monthly fee can vary by court provided the fee does not exceed the \$50 monthly maximum set by the Indiana Problem-solving Courts Committee. The administration fee may not

Fee/Cost/Fine	Indiana Code Citation	Fee Amount	Assessment and Distribution Notes:
		not to exceed \$50.	exceed \$100 for initial Problem-solving court services. Problem-solving courts may also adopt fees for other Problem-solving court services such as chemical testing fees or transfer fees, by local rule provided these local fees are consistent with the range of fees established by the Board of Directors of the Judicial Conference of Indiana.
			Distributed to County User Fee Fund to be used to fund Problem-solving court services under Indiana Code 33-23-16.
Reimbursement of Incarceration Costs	35-50-5-4; 36-2-13-15; 36-2-13-16	The lesser of \$30 per day or the per diem calculated by the auditor.	If a county has enacted an ordinance under Indiana Code 36-2-13-15, this fee may be ordered if a person is sentenced for a felony or misdemeanor and detained in a county jail for more than 72 hours. This fee may not be assessed if the defendant is a member of a family that makes less than 150% of the federal income poverty level or if the defendant has been detained as a child subject to the jurisdiction of the juvenile court.
			Distributed to the Non-Reverting County Prisoner Reimbursement Fund.
Reimbursements to County or Municipality for Public Defense Expenditures	33-40-3-1, 35-33-7-6; 33-40-3-10; 33-40-3-6; 33-37-2-3; 35-33-8-3.2	Reimburseme nt cannot exceed the amount expended for public defense for that defendant.	At the initial hearing, after the defendant is declared indigent but able to pay costs of representation, the court shall order the defendant to pay a fee of \$100 for a felony or \$50 for a misdemeanor. A court is not prohibited from imposing the fee at other stages in the proceeding. See Indiana Code 35-33-7-6. If the court finds a convicted person is not indigent, it shall order the person to pay the entire amount of costs at the time sentence is pronounced, at some later date, or the person may be ordered to pay specified parts of the costs at designated intervals. The court may suspend payment of costs until the convicted person has completed all or part of the sentence. If the court suspends payment of costs, it must conduct an indigency hearing at the time costs are due. See Indiana Code 33-37-2-3. The court can deduct fines, costs, fees, and restitution upon conviction, and the publicly paid costs of representation regardless of conviction from cash bonds or the cash deposit on a surety bond (but not bail bonds or real estate bonds), provided the defendant or each person who makes a deposit on behalf of the defendant executes an agreement to the attachment of the bond upon disposition of the case. Any amount remaining after payment of these costs is remitted to the defendant or person who made the deposit on behalf of the defendant. Indiana Code 35-33-8-3.2.
			All statutes that require a defendant to reimburse a county for public defense expenditures require the clerk to deposit the monies received to the Supplemental Public Defender Services Fund. All courts, other than

Fee/Cost/Fine	Indiana Code Citation	Fee Amount	Assessment and Distribution Notes:
			city courts in Lake County, must deposit these funds to the County Supplemental Public Defender Services Fund. See Indiana Code 33-40-3-1. Although a city court may have provided for an indigent defendant's representation out of its own budget, all city courts, other than those in Lake County, must collect and deposit the fee assessed under Indiana Code 35-33-7-6 and all other reimbursements for public defense expenses to the County Supplemental Public Defender Services Fund. Only Lake County city courts are authorized by statute to have Local Supplemental Public Defender Services Funds. See Indiana Code 33-40-3-10.
Reimbursements to Department of Natural Resources	14-8-2-318; 14-22-40-7; 14-22-40-8; 33-37-5- 16(3); 14-22-3-3(1); 14- 22-3-4	Amounts are set by statute and range from \$20 to \$1,000.	Three statutes (Indiana Code 14-22-38-4 Unlawful taking or unlawful sale of deer or wild turkey; Indiana Code 14-22-38-5 Unlawful taking of other wild animals; Indiana Code 14-22-40-6 Unlawful shooting at law enforcement decoys) require a court to collect reimbursement for the DNR. Distributed to the DNR funds established under Indiana
			Code 14-22.
Safe Schools Fee	33-37-5-18; 33-37-7- 2(b)(6); 33-37-7-8(d)(4)	\$200 to \$1,000 based on the defendant's ability to pay.	In each criminal action in which a person is convicted of an offense in which the possession or use of a firearm was an element of the offense, the court must assess a Safe Schools Fee. Distributed to State User Fee Fund.
Sexual Assault Victims Assistance Fee	33-37-5-23; 5-2-6-23(j); 33-37-4-1(b)(14); 33- 37-7-2(e)	Effective July 1, 2014 the fee is \$500 to \$5,000.	Collected on convictions of rape, criminal deviate conduct, child molesting, child exploitation, vicarious sexual gratification, child solicitation, child seduction, sexual battery, sexual misconduct with a minor as a Class A or Class B felony, or incest. Distributed to the Sexual Assault Victims Assistance Account within the State General Fund.
Special Death Benefit Fee	35-33-8-3.2(a), (d), and (e); 5-10-10-5(a)	\$5	Collected by the clerk or sheriff at the time bail is collected. This fee is forwarded to the county auditor for further remittance to the Special Death Benefit Fund managed by the trustees of the Public Employees' Retirement Fund. This fee is in addition to the administrative fee authorized by IC 35-33-8-3.2(a)(2)
Vehicle License Judgments (Overweight vehicle cases)	9-20-18-12(f); 33-37-5- 16(2)	Varies	Infraction judgments in overweight vehicle cases. Distributed to the State Highway Fund.

Fee/Cost/Fine	Indiana Code Citation	Fee Amount	Assessment and Distribution Notes:
Worksite Speed Limit Judgments	9-21-5-11; 8-23-2-15(b)	Judgments range from \$300 to \$1,000 depending on whether the person charged with the infraction violation has committed prior infractions of violating a speed limit within the previous three years.	The Indiana Department of Transportation, the Indiana Finance Authority, or a local authority may establish temporary maximum speed limits in their respective jurisdictions and in the vicinity of a worksite. These temporary speed limits must be at least 10 mph below the maximum established speed limit, cannot exceed 45 mph and may only be enforced if workers are present in the immediate vicinity of the worksite or if the establishing authority determines the safety of the traveling public requires enforcement. The establishing authority shall post signs notifying the traveling public of the temporary maximum speed limits. The funds collected as judgments for the infraction of violating a worksite speed limit are transferred to the Indiana Department of Transportation to hire off-duty police officers to patrol highway work zones.
Youth Tobacco Civil Penalty	7.1-3-18.5-6(d); 7.1-3- 18.5-7; 7.1-6-2-6; 7.1-6- 2-8; 24-3-5-5; 24-3-5-8; 35-46-1-10; 35-46-1- 10.2; 35-46-1-11.5; 35- 46-1-11.7; 35-46-1-11.8	Varies	Civil penalty assessed most often for sale of tobacco to minors but there are other situations in which this penalty is assessed. The clerk distributes these funds to the state auditor for deposit to the Richard D. Doyle Youth Tobacco Education and Enforcement Fund.

Fees Charged in Civil, Small Claims, Juvenile, and Probate Cases

Fee/Cost/Fine	Indiana Code Citation	Fee Amount	Assessment and Distribution Notes:
Alternative Dispute Resolution Fee (ADR Fee)	33-23-6-1; 33-26-6-2	\$20	Collected in each legal separation, paternity, or dissolution of marriage action filed under Indiana Code 31 in counties participating in the Alternative Dispute Resolution Plan authorized by the Judicial Conference of Indiana.
			Distributed to the county Alternative Dispute Resolution Fund.
Civil Action Service Fee	33-37-5-28(b)(1); 33-37-7- 2(j); 33-37-4-4(b)(9)	\$10 for each additional defendant added after the first named defendant in the case.	The plaintiff in a civil action pays this fee when other civil costs are paid, if applicable. When defendants file cross-complaints and name additional defendants (including third-party defendants) beyond the original plaintiff, the defendant/cross-claimant is also charged the Civil Action Service Fee. This fee is not collected when service is made by publication in accordance with Indiana Trial Rule 4.13. Distributed to County General Fund or Local
			General Fund depending on court collecting.
Civil Garnishee Defendant Service Fee	33-37-5-28(b)(3); 33-37-5-28(b)(4); 33-37-4-4(b)(10); 33-37-7-2(k)	\$10 per additional garnishee added in excess of three garnishees.	Collected from the party filing the civil action for each garnishee named in excess of three garnishees. When a garnishee is added in excess of three garnishees, this fee is collected from the party adding the additional garnishee(s). This fee is not collected when service is made in accordance with Indiana Trial Rule 4.13. Distributed to County General Fund or Local General Fund depending on court collecting.
Guardian Ad Litem/Court Appointed Special Advocate (GAL/CASA) User Fee in Dissolution or Legal Separation Actions	31-15-6-10; 31-15-6-11; 31-17-6-9	No amount specified by statute.	Court may order either or both parents of a child for whom a GAL/CASA is appointed in a dissolution or legal separation action to pay this user fee. The court may order this fee paid to the clerk or directly to the GAL or CASA program that provided the services or to the individual or attorney GAL that provided the services. If this fee is paid to the clerk, it is deposited in the county GAL or County CASA fund. The fiscal body of the county appropriates money from these funds to a court having jurisdiction over custody actions for the court's use in providing GAL/CASA services including the costs of representation.
Guardian Ad Litem/Court Appointed Special Advocate (GAL/CASA) User	31-40-3-1; 31-40-3-2	Not to exceed \$100.	The Juvenile division of the trial court may order the parent or estate of a child for whom a guardian ad litem or a CASA is appointed to pay up to \$100 for the service. The money is paid to the county probation department which deposits the fee to either the

Fee/Cost/Fine	Indiana Code Citation	Fee Amount	Assessment and Distribution Notes:
Fee in Juvenile Actions			County GAL or County CASA fund, depending upon the appointment. The fiscal body of the county appropriates money from these funds to county juvenile courts allowing them to provide GAL/CASA services.
Informal Adjustment Program Fee	31-37-9-9; 31-37-9-10; 33- 37-8-5(b)(2)	A monthly fee of at least \$5 but no more than \$15.	Assessed in lieu of juvenile court costs for each month a child participates in a Program of Informal Adjustment.
			Collected by the probation department and transferred to the county auditor for deposit to County User Fee Fund.
Juvenile Probation User's Fees	31-40-2-1; 31-40-2-1.5; 31-40-2-1.7	Initial User's Fee \$25 - \$100; Monthly User's Fee \$10 - \$25 per month; Administrative Fee \$100.	A court may order a juvenile and/or the parent of a juvenile who is placed on supervision to pay an initial user fee from \$25 to \$100 and a monthly user fee from \$10 to \$25. If a delinquent child is supervised, the administrative fee is \$100, which is collected before the other probation user fees. A delinquent child placed on probation for more than one delinquent act may be required to pay more than one initial probation user's fee; however, he/she cannot be required to pay more than one monthly probation user's fee. A court may order a person to pay probation user fees that exceed the statutory maximums if that person was placed on probation in another state and moved or transferred to Indiana, the other state allows a higher probation user's fee than Indiana's maximum, and the probation user's fees the Indiana court orders the person to pay does not exceed the maximum amount allowed in the other state. A probation department may petition a court to impose or increase a probation user's fee if the financial ability of the supervised person changes while on probation. These fees are deposited in the County Supplemental Juvenile Probation Services Fund. The clerk may keep up to 3% to defray administrative costs (deposited in the Clerk Record Perpetuation Fund). The clerk may also be asked to transfer an additional 3% of the Probation User Fee to the County, City or Town General Fund depending upon the requesting fiscal officer.
Mortgage Foreclosure Counseling and Education Fee	33-37-5-33; 5-20-1-27; 33- 37-4-4(b)(11); 33-37-7- 2(l)(1)	\$50 until expiration of 7/1/2017.	Collected from a party filing a mortgage foreclosure action. Distributed to the Home Ownership Education Account within the State General Fund.

Fee/Cost/Fine	Indiana Code Citation	Fee Amount	Assessment and Distribution Notes:
Pro Bono Services Fee	33-37-5-31; 33-34-8- 1(a)(13); 33-34-8- 3(b)(1)(F); 33-37-4- 4(b)(12); 33-37-4-6(b)(8); 33-37-4-7(b)(8); 33-37-7- 2(n); 33-37-7-8(j)	\$1	Effective July 1, 2012, and ending June 30, 2022, this fee is collected in each civil action, small claims action, and probate action that requires payment of filing fees/costs Distributed semiannually to the State Auditor for further distribution to the Indiana Bar Foundation to be used by the foundation to assist or establish approved <i>pro bono</i> legal services programs.
Service of Process Fee	33-37-5-15(a); 36-8-10-12; 33-37-5-15(d)	\$25	Collected from the person requesting service of a writ, an order, a process, a notice, a tax warrant, or any other paper by sheriff. May only be collected one time per case for the duration of the case, but the sheriff can collect one additional service of process fee of \$25 per case for any post judgment service. Collected by the sheriff. The sheriff distributes this fee to the county auditor for deposit in the County Pension Trust or County General Fund if there is no County Pension Trust.
Service of Process Fee (civil actions filed outside of Indiana)	33-37-5-15(b); 36-8-10-12; 33-37-5-15(d)	\$60	Collected from the person requesting service by sheriff in Indiana of a writ, order, process, notice, tax warrant, or any other paper for a civil action filed outside of Indiana. This fee may only be collected one time per case for the duration of the case and is usually collected by the sheriff. The sheriff distributes this fee to the county auditor for deposit in the County Pension Trust or County General Fund if there is no County Pension Trust.
Small Claims Garnishee Defendant Service Fee	33-37-4-6(a)(1)(C); 33-37- 4-6(a)(3); 33-37-7-2(g)(2); 33-37-7-8(f)(3); 33-35-3- 9(c)	\$10 per additional garnishee added in excess of three garnishees.	Collected from the party filing the small claims action for each garnishee named in excess of three garnishees. When a garnishee is added in excess of three garnishees, this fee is collected from the party adding the additional garnishee(s). Depending on court collecting, this fee is distributed to County or Local General Fund.
Small Claims Service Fee	33-37-4-6(a)(1)(B); 33-37- 4-6(a)(2); 33-37-7-2(g)(1); 33-37-7-8(f)(2); 33-35-3- 9(c)	\$10 for each additional party added after the first named defendant in the case.	The plaintiff in a small claims action pays this fee when other civil costs are paid. Depending on court collecting, this fee is distributed to County or Local General Fund.

Fee/Cost/Fine	Indiana Code Citation	Fee Amount	Assessment and Distribution Notes:
Support and Maintenance Fee	33-37-5-6; 31-16-21-1; 33- 37-4-4(b)(2); 33-37-7-2(f)	\$55 for the calendar year.	Applies to any action in which a final court order requires a person to pay support or maintenance payments through the clerk or the State Central Collection Unit. The clerk may not deduct this fee from a support or maintenance payment. Fees collected in non-Title IV-D child support cases are distributed to the county auditor. Fees from Title IV-D cases are distributed as follows: the designated percentage share that is reimbursable to the county at the federal financial participation rate is delivered to the county auditor; money not reimbursable to the county shall be delivered to the Office of the Secretary of Family and Social Services. The fee goes to the County General Fund if collected by the county clerk, or the State General Fund if collected by the State Central Collection Unit.

Other Sources of Revenue

Fee/Cost/Fine	Indiana Code Citation	Fee Amount	Assessment and Distribution Notes:
Document Fee	33-37-5-1; 33-37-5-3; 33- 37-5-4; 33-37-5-5	Not more than \$1 per page to prepare a transcript or copy of any record; \$1 per certificate; \$3 to record transcript of judgment.	Several different document fees may be assessed. A document fee may be charged for preparing a transcript or a copy of any record; to authenticate (certify under seal) a copy of any record, paper, or transcript; or to prepare/record a transcript of any judgment to become a lien on real estate. Any document fee collected for preparing a transcript or copy of any record should be deposited in the Clerk's Record Perpetuation Fund IC 33-37-5-2(a)(6). All other document fees should be deposited to County or Local General Fund depending on collecting court.
Interstate Probation Transfer Fee	11-13-4.5-4	\$125	An Indiana offender or delinquent child on probation or parole who applies to be transferred out of state under the Interstate Compact for Adult Offender Supervision or Interstate Compact for Juveniles must pay a fee of \$125 to the county probation department (if on probation) or the Department of Correction (if on parole). The fees collected by probation shall be transferred to the county treasurer who will deposit 50% in the County Offender Transportation Fund. The remaining 50% shall be transmitted to the Indiana Judicial Center for deposit in the State General Fund to be used to cover the cost of administering the Interstate Compact for Adult Offender Supervision and the Interstate Compact for Juveniles. The fees collected by the Department of Correction shall be deposited in the State General Fund to be used to cover the cost of administering the Interstate Compact for Adult Offender Supervision and the Interstate Compact for Juveniles.
Intra-state Probation Transfer Fee	Indiana Rules of Criminal Procedure 2.3(D)	\$75	A probationer who applies to have supervision transferred from one county to another within the State of Indiana pays a \$75 transfer fee to the receiving court. The receiving court may waive this fee if the offender is indigent. This fee is deposited in the receiving county's Supplemental Adult Probation Services Fund.
Late Payment Fee	33-37-5-22; 33-34-8-1; 33- 37-4-1(b)(13); 33-37-4- 2(b)(10); 33-37-4-3(b)(8); 33-37-5-2(a)(3); 33-37-7- 2(d); 33-37-7-8(f)(1)	\$25	This fee is imposed if a defendant, convicted of a criminal action, ordinance violation, infraction (including unlawfully parking in a space reserved for a person with a physical disability), or delinquent act, fails to pay the costs, fines, or civil penalties to the clerk by the deadline set by the court. A court can suspend the late payment fee if the court finds good cause for failure to make timely payment of the fee. This fee of \$25 must be adopted by local rule.

Fee/Cost/Fine	Indiana Code Citation	Fee Amount	Assessment and Distribution Notes:
			Deposited in the County or Local General Fund
			depending on the collecting court; however, if the fee
			is collected by the circuit court, a local ordinance may
			provide 40% of late fees will be deposited in the Clerk
			Record Perpetuation Fund and 60% in the County
			General Fund. If this fee is collected by a Marion
			County Small Claims Court, distribution is to the
			township trustee.

Marion County Small Claims Court Revenue References

The nine Marion County Small Claims Courts file separate Reports on Court Revenue. Many of the categories are the same as the small claims case fees collected and reported on the regular Court Revenue Report. The following report references indicate the differences:

Fee/Cost/Fine	Indiana Code Citation	Fee Amount	Assessment and Distribution Notes:
Court Costs for Marion County Township Courts	33-34-8- 1(a)(1); 33-34- 8-1(b); 33-34-8- 3; 33-37-4-2	\$37	A township docket fee of \$5 plus 45% of the court costs fee from Indiana Code 33-37-4-2 for an infraction/ordinance violation case (currently \$70) rounded up to the nearest whole dollar. Distributed to township trustee monthly.
Redocketing Fee (Marion County Township Courts only)	33-34-8- 1(a)(5); 33-34- 8-3(a)	\$5	This fee is assessed if a claimant seeks to have a previously closed or dismissed case reopened for a resolution. Distributed to township trustee monthly.
Service of Process Fee (Marion County Township Courts)	33-34-8- 1(a)(2); or 33- 34-8-1(a)(3); 33-34-6- 4(b)(5); 33-34- 6-4(b)(6); 33- 34-6-4(b)(7)	\$13 for service by certified mail or \$13 for personal service.	The plaintiff in a small claims action in a Marion County Township Court may choose service by certified mail or personal service and will only be charged one \$13 service fee. This fee is distributed to the constable or bailiff who executed service.

The descriptions of the remainder of the fees reported on the Small Claims Report on Court Revenue are the same as above.

Filing Fees

Filing Fees/Costs by Case Type Collected by the Clerk

Criminal Cases

Fee Type	Indiana Code Citation	Fee Amount	Other Information
Criminal Costs Fee	IC 33-37-4-1	\$120.00	
Marijuana Eradication Program Fee	IC 33-37-5-7		(1)
Alcohol and Drug Services Program Fee	IC 33-37-5-8(b)		(2)
Law Enforcement Continuing Education Fee	IC 33-37-5-8(c)	\$4.00	
Drug Abuse, Prosecution, Interdiction, and Correction Fee	IC 33-37-5-9		(3)
Countermeasures Fee	IC 33-37-5-10		(4)
Child Abuse Prevention Fee	IC 33-37-5-12		(5)
Domestic Violence Prevention and Treatment Fee	IC 33-37-5-13		(6)
Highway Worksite Zone Fee	IC 33-37-5-14		(7)
Safe School Fee	IC 33-37-5-18		(8)
Jury Fee	IC 33-37-5-19	\$2.00	
Document Storage Fee	IC 33-37-5-20	\$5.00	
Automated Record Keeping Fee	IC 33-37-5-21	\$20.00	(9)
Late Payment Fee	IC 33-37-5-22		(10)
Sexual Assault Victims Assistance Fee	IC 33-37-5-23		(11)
Public Defense Administration Fee	IC 33-37-5-21.2	\$5.00	
Judicial Insurance Adjustment Fee	IC 33-37-5-25	\$1.00	
Judicial Salaries Fee	IC 33-37-5-26	\$20.00	(12)
DNA Sample Processing Fee	IC 33-37-5-26.2	\$3.00	(13)
Court Administration Fee	IC 33-37-5-27	\$5.00	
Total Criminal Fees		\$185.00	

- (1) Collected only if the county has a program and there is a conviction under Indiana Code 35-48-4; fee may not exceed \$300.
- (2) Collected only if the county has a program; fee may not exceed \$400.
- (3) Collected only if there is a conviction under Indiana Code 35-48-4; fee range is \$200-\$1,000.
- (4) Collected only if conviction under Indiana Code 9-30-5 and driver's license suspension as a result; fee is \$200.
- (5) Collected only if conviction of specified offenses and victim is under 18; fee is \$100.
- (6) Collected only if conviction of specified offenses and relationship of parties; fee is \$50.
- (7) Collect \$.50 only if traffic offense or could be \$25.50 if exceeding worksite speed limit or failure to merge.
- (8) Collected only if conviction of offense in which use or possession of a firearm is an element of the offense; fee range is \$200-\$1,000.
- (9) Increased from \$19 to \$20 on July 1, 2017.
- (10) Applies only if all conditions of the statute are met; fee is \$25.
- (11) Collected only if conviction of specified offenses; fee range is \$500 \$5,000.
- (12) Increased from \$19 to \$20 on July 1, 2012.
- (13) Increased from \$2 to \$3 on July 1, 2017

Juvenile Cases

Fee Type	Indiana Code Citation	Fee Amount	Other Information
Juvenile Costs Fee	IC 33-37-4-3	\$120.00	
Marijuana Eradication Program Fee	IC 33-37-5-7	*	
Alcohol and Drug Services Program Fee	IC 33-37-5-8(b)	*	
Countermeasures Fee	IC 33-37-5-10	*	
Document Storage Fee	IC 33-37-5-20	\$5.00	
Automated Record Keeping Fee	IC 33-37-5-21	\$20.00	(1)
Late Payment Fee	IC 33-37-5-22	*	
Public Defense Administration Fee	IC 33-37-5-21.2	\$5.00	
Judicial Insurance Adjustment Fee	IC 33-37-5-25	\$1.00	
Judicial Salaries Fee	IC 33-37-5-26	\$20.00	(2)
Court Administration Fee	IC 33-37-5-27	\$5.00	
Alternative Dispute Resolution Fee	IC 33-23-6-1		(3)
Total Juvenile Fees		\$176.00	

^{*}See Footnotes to Criminal Cases chart on previous page for these fee types.

- (1) Increased from \$19 to \$20 on July 1, 2017.
- (2) Increased from \$19 to \$20 on July 1, 2012.
- (3) If the county has an approved plan from the Judicial Conference of Indiana, the Clerk shall collect from the party filing a petition for legal separation, paternity, or dissolution of marriage a fee of \$20.

Civil Cases

Fee Type	Indiana Code Citation	Fee Amount	Other In	formation
Civil Filing Fee	IC 33-37-4-4(a)	\$100.00		
Document Storage Fee	IC 33-37-5-20	\$5.00		
Automated Record Keeping Fee	IC 33-37-5-21	\$20.00	(1)	
Public Defense Administration Fee	IC 33-37-5-21.2	\$5.00		
Judicial Insurance Adjustment Fee	IC 33-37-5-25	\$1.00		
Judicial Salaries Fee	IC 33-37-5-26	\$20.00	(2)	
Court Administration Fee	IC 33-37-5-27	\$5.00		
Civil Action Service Fee	IC 33-37-5-28		(3)	
Additional Garnishee Defendants Service Fee	IC 33-37-5-28		(4)	
Alternative Dispute Resolution Fee	IC 33-23-6-1		(5)	
Pro Bono Services Fee	IC 33-37-5-31	\$1.00	(6)	
Total Civil Fees		\$157.00	(7)	\$181.00

- (1) Increased from \$19 to \$20 on July 1, 2017.
- (2) Increased to \$20 on July 1, 2012.
- (3) The Clerk shall collect from the party filing the civil action, a service fee of \$10 for each additional defendant named other than the first named defendant. The Clerk shall collect from any party adding a defendant, a service fee of \$10. This does not apply to an action in which the service is made by publication in accordance with Indiana Trial Rule 4.13.
- (4) Add a \$10 fee per garnishee defendant in excess of 3 whether named or added. This does not apply to an action in which the service is made by publication in accordance with Indiana Trial Rule 4.13.
- (5) If the county has an approved plan from the Judicial Conference of Indiana, the Clerk shall collect from the party filing a petition for legal separation, paternity, or dissolution of marriage a fee of \$20.
- (6) This fee is not court revenue as it is distributed to the Indiana Bar Foundation to be used to establish or assist approved pro bono legal services programs.
- (7) Total is \$181 if office is collecting the sheriff's service of process fee of \$25.

Small Claims Cases [Except Marion County Small Claims (township) Courts]

Fee Type	Indiana Code Citation	Fee Amount	Other Information	
Small Claims Filing Fee	IC 33-37-4-6	\$35.00		
Small Claims Service Fee	IC 33-37-4-6	\$10.00	(1)	
Additional Small Claims Service Fee	IC 33-37-4-6	*		
Small Claims Garnishee Service Fee	IC 33-37-4-6		(2)	
Document Storage Fee	IC 33-37-5-20	\$5.00		
Automated Record Keeping Fee	IC 33-37-5-21	\$20.00	(3)	
Public Defense Administration Fee	IC 33-37-5-21.2	\$5.00		
Judicial Insurance Adjustment Fee	IC 33-37-5-25	\$1.00		
Judicial Salaries Fee	IC 33-37-5-26	\$15.00	(4)	
Court Administration Fee	IC 33-37-5-27	\$5.00		
Pro Bono Services Fee	IC 33-37-5-31	\$1.00	(5)	
Total Small Claims Fees		\$97.00	(6)	\$122.0

^{*\$10} fee per defendant added to the action.

- (1) Fee is per defendant named and paid by the party filing the action.
- (2) Add a \$10 fee per garnishee defendant in excess of 3 whether named or added.
- (3) Increased from \$19 to \$20 on July 1, 2017.
- (4) Increased to \$15 on July 1, 2012.
- (5) This fee is not court revenue as it is distributed to the Indiana Bar Foundation to be used to establish or assist approved *pro bono* legal services programs.
- (6) Total is \$122 if office is collecting the sheriff's service of process fee of \$25.

Probate Cases

Fee Type	Indiana Code Citation	Fee Amount	Other Information
Probate Costs Fee	IC 33-37-4-7(a)	\$120.00	
Document Storage Fee	IC 33-37-5-20	\$5.00	
Automated Record Keeping Fee	IC 33-37-5-21	\$20.00	(1)
Public Defense Administration Fee	IC 33-37-5-21.2	\$5.00	
Judicial Insurance Adjustment Fee	IC 33-37-5-25	\$1.00	
Judicial Salaries Fee	IC 33-37-5-26	\$20.00	(2)
Pro Bono Services Fee	IC 33-37-5-31	\$1.00	(3)
Court Administration Fee	IC 33-37-5-27	\$5.00	
Total Probate Fees		\$177.00	

- (1) Increased from \$19 to \$20 on July 1, 2017.
- (2) Increased to \$20 on July 1, 2012.
- (3) This fee is not court revenue as it is distributed to the Indiana Bar Foundation to be used to establish or assist approved *pro bono* legal services programs.

Small Claims Cases filed in Marion County Small Claims (township) Courts

Fee Type	Indiana Code Citation	Fee Amount	Other Information
Small Claims Filing Fee + Township Docket Fee	IC 33-34-8-1(a)(1) and 33-34-8-1(b)	\$37.00	
Service of Process Fee (certified mail or personal service)	IC 33-34-8-1(a)(2) or 1(a)(3)	\$13.00	(1)
Document Storage Fee	IC 33-37-5-20; 33-34-8-1(a)(6)	\$5.00	
Automated Record Keeping Fee	IC 33-37-5-21; 33-34-8-1(a)(7)	\$20.00	(2)
Public Defense Administration Fee	IC 33-37-5-21.2; 33-34-8-1(a)(9)	\$5.00	
Judicial Insurance Adjustment Fee	IC 33-37-5-25; 33-34-8-1(a)(10)	\$1.00	
Judicial Salaries Fee	IC 33-37-5-26; 33-34-8-1(a)(11)	\$15.00	(3)
Court Administration Fee	IC 33-37-5-27; 33-34-8-1(a)(12)	\$5.00	
Pro Bono Services Fee	IC 33-37-5-31; 33-34-8-1(a)(13)	\$1.00	(4)
Total Small Claims Fees		\$102.00	

- (1) The party filing the action may choose service by certified mail or personal service by township constable. Only one service fee is charged. This fee is not court revenue as it is distributed directly to the township constable.
- (2) Increased from \$19 to \$20 on July 1, 2017.
- (3) Increased to \$15 on July 1, 2012.
- (4) This fee is not court revenue as it is distributed to the Indiana Bar Foundation to be used to establish or assist approved *pro bono* legal services programs.

Infraction/Ordinance Violation Cases

Fee Type	Indiana Code Citation	Fee Amount	Other Information
Infraction or Ordinance Violation Costs Fee	IC 33-37-4-2	\$70.00	
Alcohol and Drug Services Program Fee	IC 33-37-5-8(b)	*	
Law Enforcement Continuing Education Fee	IC 33-37-5-8(c)	\$4.00	
Countermeasures Fee	IC 33-37-5-10	*	
Highway Worksite Zone Fee	IC 33-37-5-14		(1)
Jury Fee	IC 33-37-5-19	\$2.00	
Document Storage Fee	IC 33-37-5-20	\$5.00	
Automated Record Keeping Fee	IC 33-37-5-21	\$20.00	(2)
Late Payment Fee	IC 33-37-5-22	*	
Public Defense Administration Fee	IC 33-37-5-21.2	\$5.00	
Judicial Insurance Adjustment Fee	IC 33-37-5-25	\$1.00	
Judicial Salaries Fee	IC 33-37-5-26	\$20.00	(3)
DNA Sample Processing Fee	IC 33-37-5-26.2	\$3.00	(4)
Court Administration Fee	IC 33-37-5-27	\$5.00	
Total Infraction/Ordinance Violations Fees		\$135.00	

^{*}Judge determines if this fee is to be collected and the amount of the fee.

- (1) Collect \$.50 only if traffic offense and could be \$25.50 if exceeding the worksite speed limit or failure to merge.
- $(2) \quad Increased from \$19 \ to \$20 \ on \ July \ 1, 2017.$
- (3) Increased to \$20 on July 1, 2012.
- (4) Increased to \$3 from \$2 on July 1, 2017

Seatbelt Violations

Fee Type	Indiana Code Citation	Fee Amount	Other Information		
Class D Infraction	IC 9-19-10-8 IC 34-28-5-4	\$25.00	(1)		
Total Seatbelt Violation Fee		\$25.00			

⁽¹⁾ These judgments go to a separate account in the State General Fund in accordance with Indiana Code 9-19-11-9. These fees need to be accounted for separately from the seatbelt violation.

Child Restraint System Violations

Fee Type	Indiana Code Citation	Fee Amount	Other Information
Class D Infraction	IC 9-19-11-2 IC 9-19-11-3.6 IC 34-28-5-4	\$25.00	(1)
Total Child Restraint System Viol. Fee		\$25.00	

⁽¹⁾ These judgments go to a separate account in the State General Fund in accordance with Indiana Code 9-19-11-9. These fees need to be accounted for separately from the seatbelt violation.

Prosecutorial Pretrial Diversion Program (for certain level 6 and level 5 felonies and misdemeanors)

Fee Type	Indiana Code Citation	Fee Amount	Other I	nformation
Deferred Prosecution Fee	IC 33-37-5-17	\$120.00		
Initial User Fee	IC 33-37-4-1(c)	\$50.00		
Monthly User Fee	IC 33-37-4-1(c)	\$60.00	(1)	
Highway Work Zone Fee	IC 33-37-5-14		(2)	
Document Storage Fee	IC 33-37-5-20	\$5.00		
Automated Record Keeping Fee	IC 33-37-5-21	\$5.00	(3)	
Public Defense Administration Fee	IC 33-37-5-21.2	\$5.00		
Judicial Insurance Adjustment Fee	IC 33-37-5-25	\$1.00		
Judicial Salaries Fee	IC 33-37-5-26	\$20.00	(4)	
DNA Sample Processing Fee	IC 33-37-5-26.2	\$3.00	(5)	
Court Administration Fee	IC 33-37-5-27	\$5.00		
Total Prosecutorial Pretrial Diversion Program Fee		\$274.00	(6)	\$274.50 or \$299.00

- (1) Monthly fee is \$10 for each month that the person remains in the pretrial diversion program. This scenario would illustrate a 6-month program. The county may have different time ranges for the program which will cause the total to be different.
- (2) Collect \$0.50 only if traffic offense and could be \$25.50 if exceeding the worksite speed limit or failure to merge.
- (3) Decreased to \$5 on July 1, 2011.
- (4) Increased to \$20 on July 1, 2012.
- (5) Increased to \$3 from \$2 on July 1, 2017
- (6) Total is \$274.00 for traffic offense or \$299.50 if offense is exceeding a worksite speed limit or failure to merge. See Indiana Code 33-37-5-14.

Prosecutorial Deferral Program (for infractions and local ordinance violations)

Fee Type	Indiana Code Citation	Fee Amount	Other I	nformation
Moving Traffic Offense Court Cost	IC 34-28-5-1	\$70.00	(1)	
Initial Users Fee *	IC 33-37-4-2(e)	\$52.00	(2)	
Monthly User Fee *	IC 33-37-4-2(e)	\$60.00	(3)	
Highway Work Zone Fee	IC 33-37-5-14		(4)	
Document Storage Fee	IC 33-37-5-20	\$5.00		
Automated Record Keeping Fee	IC 33-37-5-21	\$5.00	(5)	
Total Prosecutorial Deferral Program Fee		\$192.00	(6)	\$122.00, \$192.50 or \$217.50

^{*}Statute states these fees are not to exceed these amounts. The prosecutor may assess lower rates than the maximum allowed.

- (1) If the infraction or violation is not a moving traffic offense, then this will not be collected.
- (2) \$50 goes to the deferral program and \$2 goes to the jury pay fund.
- (3) Monthly fee is \$10 for each month that the person remains in the deferral program. This scenario illustrates a 6-month program. The county may have different time ranges for the program which would cause the total to be different.
- (4) Collect \$0.50 only if traffic offense and could be \$25.50 if exceeding the worksite speed limit or failure to merge.
- (5) Decreased to \$5 on July 1, 2011.
- (6) Total is \$122.00 for non-moving offense, \$192.50 for moving traffic offense or \$217.50 if moving traffic offense involving exceeding a worksite speed limit or failure to merge. See I.C. 33-37-5-14.

Miscellaneous Notes

Fee Type	
Paternity cases are juvenile cases.	
Adoptions are civil cases.	
Guardianships are probate cases.	
Mental Health cases are civil cases.	

Distribution of Revenue

Revenue collected by a court is disbursed to state, county, or local general funds, user fee funds, or special funds used for specific programs or initiatives. Marion County Small Claims Courts (townships) have fees unique to their nine courts.

General Revenue Fund

A general fund consists of all money paid into the state, county or local treasury that is not required to be used for a specific purpose by constitution, law or local ordinance. The following fees fall into this category:

- Court Administration Fee
- Court Costs (except Marion County Small Claims (Township) Courts)
- Deferred Prosecution Fee (assessed in pretrial diversion programs for level 6 felonies and misdemeanors)
- Infraction Judgment Collections
- Judicial Salaries Fee
- Public Defense Administration Fee
- Support and Maintenance Fee
- · Bond Administration Fee
- · Civil Action Service Fee
- · Civil Garnishee Defendant Service Fee
- Civil Penalties for Local Ordinance Violations
- · Document Fee
- · Late Payment Fee
- Small Claims Garnishee Defendant Service Fee
- Small Claims Service Fee

State User Fee Fund

Statutes require revenue generated from these fees be distributed to the State User Fee Fund:

- Automated Record Keeping Fee
- Child Abuse Prevention Fee
- Domestic Violence Prevention and Treatment Fee
- · Highway Work Zone Fee
- · Safe Schools Fee

The State Treasurer administers the State User Fee Fund. Semiannually, the State Treasurer distributes a set amount (currently \$1,288,000) from this fund to the State Auditor to be further distributed in specific percentages set by state statute to other state funds dedicated for specific purposes as follows:

- 14.98 percent to the Alcohol and Drug Countermeasures Fund
- 8.42 percent to the Drug Interdiction Fund
- 4.68 percent to the Drug Prosecution Fund
- 5.62 percent to the Corrections Drug Abuse Fund
- 22.47 percent to the State Drug Free Communities Fund
- 7.98 percent to the Indiana Department of Transportation for use under Indiana Code 8-23-2-15
- 20.32 percent to the Family Violence and Victim Assistance Fund
- 15.53 percent to the Indiana Safe Schools Fund

After each semiannual distribution, the State Treasurer distributes the funds remaining in the State User Fee Fund to the Judicial Technology and Automation Project Fund established by Indiana Code 33-24-6-12.

County and City/Town User Fee Funds

Each county has a County User Fee Fund, administered by the county auditor, to finance various programs such as a pretrial diversion or deferral program, informal adjustment programs for juveniles, marijuana eradication programs, alcohol and drug services programs, continuing education for law enforcement, payment for jurors, and for Problem-solving courts.

Every city or town that has established a city or town court is authorized by state statute to have a user fund for the purposes of supplementing the funds available to operate a pretrial diversion or deferral program, to provide for the continuing education of law enforcement officers, for local problem-solving courts, and for a local alcohol and drug services program. The following fees fall into the County and City/Town User Fee Funds:

- Alcohol and Drug Services Program Fee
- Deferral Program Fee (assessed in deferral programs for infractions and ordinance violations)
- Informal Adjustment Program Fee
- Jury Fee
- Law Enforcement Continuing Education Program Fee
- · Marijuana Eradication Program Fee
- Pretrial Diversion Program Fee (assessed in pretrial diversion programs for misdemeanors)
- Problem-Solving Court Fee

Revenue for Specific Purposes

State statutes dedicate the revenue generated from these fees/costs to specific programs or initiatives:

- Adult Probation User and Administration Fees
- Alcohol Abuse Deterrent Program Fee and Medical Fee
- Alcohol and Drug Countermeasures Fee
- Alternative Dispute Resolution Fee (ADR)
- · Bail Bond Fee
- Child Restraint System Violation Fine
- DNA Sample Processing Fee
- Document Storage Fee
- Drug Abuse, Prosecution, Interdiction and Corrections Fee
- Emergency Medical Services Restitution
 Fee
- Fines and Forfeitures
- Guardian Ad Litem/Court Appointed Special Advocate User Fee (Dissolution or Legal Separation Actions)
- Guardian Ad Litem/Court Appointed Special Advocate User Fee (Juvenile Actions)
- Interstate Probation Transfer Fee
- Intra-state Probation Transfer Fee
- Judicial Insurance Adjustment Fee
- Juvenile Probation User Fees
- · Late Surrender Fee
- Mortgage Foreclosure Counseling and Education Fee
- Pretrial Services Fee
- Pro Bono Services Fee
- Reimbursement of Incarceration Costs
- Reimbursements to County or Municipality for Public Defense Expenditures
- Reimbursements to Department of Natural Resources

- Service of Process Fee
- Service of Process Fee (civil actions filed outside of Indiana)
- Sexual Assault Victims Assistance Fee;
- Special Death Benefit Fee
- Vehicle License Judgments (Overweight Vehicle Cases)
- Worksite Speed Limit Judgments
- Youth Tobacco Civil Penalty

Revenue Unique to Marion County Small Claims Courts

These township courts also assess many of the other fees assessed in small claims case fees heard by county trial courts. The following costs/fees are only assessed by the nine Marion County Small Claims (township) Courts.

- Court Costs
- · Redocketing Fee
- Service of Process Fee

Indiana Code 33-34-8-5 requires the Marion Circuit Judge to designate two of the nine Marion County Small Claims Courts as low caseload courts. Beginning July 1, 2015, all Marion County Small Claims courts that are not low caseload courts must begin sending \$1.50 of the township docket fee to the township trustee of each low caseload court at the end of each month.

2017 INDIANA TRIAL COURTS REPORT - CASELOAD STATISTICS

2017 Indiana Trial Courts Report – Caseload Statistics	118
Summary of Caseload Reports	119
Criminal Case Types	119
Civil Violations	120
Juvenile Case Types	121
Civil Case Types	121
Court Business Record	123
Methods of Disposition	123
Movement of Cases	124
Court Services Information	125
Case Types and Abbreviations	127
Comparison of Cases from 2008-2017	128
Cases Filed-All Courts	128
Cases Filed-Circuit, Superior and Probate Courts	129
Cases Filed-City, Town and Small Claims Courts	130
Cases Disposed-All Courts	131
Cases Disposed-Circuit, Superior and Probate Courts	132
Cases Disposed-City, Town and Small Claims Courts	133
Summary of 2017 New Filings by General Case Type	134
2017 Case Information	135
Statewide Totals – Circuit, Superior and Probate Courts	136
Statewide Totals-City, Town and Small Claims Courts	137
Cases in Which Pauper Counsel Was Appointed	138
2017 Unrepresented Litigants	139
2017 Method of Case Disposition	140
Summary of All Disposition Types	140
Statewide Disposition Totals-All Courts	141
Statewide Disposition Totals - Circuit, Superior and Probate Courts	142
Statewide Totals – City, Town and Small Claims Courts	143
Statistical Trends	144

Summary of Caseload Reports

Indiana Code 33-24-6-3(2) requires IOCS to collect and compile statistical data on the judicial work of the courts. Each quarter, Indiana trial courts report their caseloads by electronically filing a Quarterly Case Status Report (QCSR) using the Indiana Courts Online Reports (ICOR) system, through INcite, the judicial system's secure extranet for court information. The QCSR reports contain summary information, by case type, on the number of cases filed and pending, the movement of cases between courts via transfer or venue, and the method by which cases were disposed during a reporting period.

In addition to the cases administered by a specific court, the QCSR tracks the amount of judicial resources available to a court and the time a judge spends hearing cases in another court. The QCSR also captures other case-related information used to administer and improve court projects and initiatives. For example, data is collected tracking the number of cases

- referred to alternative dispute resolution;
- requiring the appointment of pauper counsel;
- requiring the service of a court interpreter; and
- requiring the appointment of a guardian ad litem or court appointed special advocate (juvenile cases only).

Case information is grouped into four categories: criminal, civil violation, juvenile, and civil and is tracked using the case type classification code outlined in Indiana Administrative Rule 8(B)(3). An administrative case type called "court business record" is recorded, but is not counted, in a court's weighted caseload. Case type designations and categories are as follows:

Criminal Case Types

If a defendant is charged with multiple offenses, the case is counted only one time under the most serious charge. Although the prosecutor may amend the charges after filing, for administrative purposes a case continues with its initial case designation in the statistical reports. Each defendant is assigned his or her own case number.

Beginning July 1, 2014, criminal felony filings, except for Murder, are categorized and reported on the quarterly case status report on ICOR either as Class A felony (FA), Class B felony (FB), Class C felony (FC), Class D felony (FD) or as Felony Level 1 (F1), Felony Level 2 (F2), Felony Level 3 (F3), Felony Level 4 (F4), Felony Level 5 (F5) and Felony Level 6 (F6) depending on when the alleged crime occurred. Felonies occurring prior to July 1, 2014 are reported as a Class A felony (FA), Class B felony (FB), Class C felony (FC), or Class D felony (FD). Felonies occurring on or after July 1, 2014 are reported as a Felony Level 1 (F1), Felony Level 2 (F2), Felony Level 3 (F3), Felony Level 4 (F4), Felony Level 5 (F5) or Felony Level 6 (F6).

- MR Murder: All murder cases are filed under this category. If the State seeks either the death penalty or life without parole, that information is also collected and reported in the QCSR under the additional information section.
- CF Criminal Felony: This category includes all cases filed prior to January 1, 2002, as Murder or Class A, B, and C felonies. Although new filings are not permitted for this category, existing cases with a CF designation are still reported and disposed of in this category. Administrative Rule 8 was amended by Supreme Court Order 94S00-0101-MS-67 and became effective January 1, 2002.

Felonies committed between January 1, 2002 and June 30, 2014

- FA Class A Felony: Cases in which the defendant is charged with a crime defined as a Class A felony are filed under the FA category. Examples include kidnapping, voluntary manslaughter with a deadly weapon and arson involving bodily injury.
- FB Class B Felony: Examples include aggravated battery, rape, child molesting, carjacking and armed robbery.
- FC Class C Felony: Examples include involuntary manslaughter, robbery, burglary and reckless homicide.
- FD Class D Felony: All Class D felonies filed on or after January 1, 2002, plus all Class D felonies filed before January 1, 2002 that have the case type DF are filed under the FD category. Examples of crimes in this category include theft, receiving stolen property, computer tampering and fraud.

Felonies committed on or after July 1, 2014

- **F1 Level 1 Felony:** Examples include dwelling burglary with serious bodily injury.
- F2 Level 2 Felony: Examples include voluntary manslaughter and armed dwelling burglary.
- **F3 Level 3 Felony:** Examples include aggravated battery and child molesting.
- F4 Level 4 Felony: Examples include dwelling burglary and dealing in cocaine (1 – 5 grams).
- F5 Level 5 Felony: Examples include kidnapping, involuntary manslaughter and reckless homicide.
- **F6 Level 6 Felony:** Examples include theft and battery with moderate bodily injury.

Misdemeanors and other Criminal Case Types

 CM - Criminal Misdemeanor: This category includes all criminal cases filed as

- misdemeanors. Examples of crimes in this category are criminal trespass, check deception, harassment and battery.
- PC Post-Conviction Petition: This category includes all petitions for post-conviction relief filed under the Post-Conviction Rules. Although this case type is a civil case, it is listed after the criminal case types on the QCSR and in this report.
- MC Miscellaneous Criminal: This category includes all criminal matters which are not easily classified as felony or misdemeanor and are not part of an ongoing proceeding. An example of a case falling into this category is a probable cause hearing for a criminal charge not yet filed. A search warrant issued before charges are filed, is assigned an MC case and results in a bench disposition. If charges are filed, then a case in the appropriate category is opened.

Civil Violations

Infractions and Ordinance Violations are civil violation case types. They are listed after the criminal case types on the QCSR and in this report.

- **IF Infractions**: Infractions are typically traffic-related offenses brought in the name of the State and prosecuted by the prosecuting attorney. Similar to criminal cases and ordinance violations, multiple offenses (i.e., multiple tickets or citations issued to the same individual or arising from the same circumstances) result in only one case filing.
- OV/OE Ordinance Violations: Local ordinance violations are enforced through court proceedings or a municipal corporation's ordinance violations bureau. Ordinance violation cases are brought in the name of the municipal corporation and prosecuted by the municipal attorney. All moving traffic violations are enforced through a court proceeding. If a local ordinance violation is heard in court, an OV case type is assigned. Local ordinance violations enforced by municipal ordinance violations bureaus are not court cases and, therefore, are not assigned a case type/case number. The OE case type is not currently used.

Juvenile Case Types

Each child considered by the court system receives a separate case number, regardless of familial relationship to another child. Cases of related children and other related cases can be linked and tried together.

- JC Juvenile CHINS: This category reflects
 those cases where a child is alleged to be a
 child in need of services as defined by Indiana
 Code 31-34-1-1 et. seq. Examples include a
 child who is not receiving or is unlikely to
 receive care, treatment, or rehabilitation
 without court intervention.
- JD Juvenile Delinquency: Cases in which a child is charged with a delinquent offense are filed in this category. Indiana Code 31-37-1-2 defines a delinquent act as one committed by a child before becoming eighteen (18) years of age and is a criminal offense if committed by an adult. The case is recorded as a new filing when a petition for detention hearing or a petition alleging delinquency is filed.
- JS Juvenile Status: Cases in which a child is charged with committing an offense which is not a crime if committed by an adult are filed in this category. Examples include curfew violations, school truancy and underage alcohol purchase or consumption.
- **JP Juvenile Paternity**: This category includes paternity actions filed by any of the parties specified by statute, including the prosecutor. Indiana Code 31-14-4-1 identifies who may file paternity actions.
- JM Juvenile Miscellaneous: This category applies to juvenile matters which are not specifically listed in the previous juvenile case type categories including court approval of informal adjustments. An informal adjustment is a disposition by a court order approving a signed agreement resolving a potential juvenile delinquency or CHINS
- JT Termination of Parental Rights: This
 category includes all proceedings for
 termination of parental rights. In termination
 of parental rights cases involving multiple
 children, a separate case number is assigned
 to each child.

Civil Case Types

Civil cases are filed when the plaintiff or petitioner seeks monetary damages or court redress.

- **CP Civil Plenary**: All Civil Plenary cases filed before January 1, 2002, have the CP case type designation. Although new filings are not permitted for this category, existing cases with a CP designation are still reported and disposed of in this category. Administrative Rule 8 was amended by Supreme Court Order 94S00-0101-MS-67 and became effective January 1, 2002.
- PL Civil Plenary: All Civil Plenary cases filed on or after January 1, 2002, receive the PL designation. Basic civil cases, not otherwise specifically included as separate categories, are filed with this designation. Generally, these cases may be more complex, do not involve a mortgage foreclosure or the collection of an outstanding debt. Frequently cases involving contract disputes and actions seeking equitable or injunctive relief are assigned this case type.
- **MF Mortgage Foreclosure**: All Mortgage Foreclosure cases filed after January 1, 2002, are reported in this category.
- CC Civil Collection: All Civil Collections filed after January 1, 2002, are reported in this category and may include the following: suits on notes and accounts, general collection suits, landlord/tenant suits for collection, ejectment and tax warrants. If these cases are filed on the small claims docket of a court or the small claims division of a multi-division court, the SC case type is used.
- CT Civil Tort: Cases founded in tort and filed on the regular civil docket of the court are included in this category. Small claims, which also could be founded in tort, are included in a separate category.
- SC Small Claims: This category includes cases filed on the small claims docket of circuit or superior courts, as well as cases filed in the nine Marion County Small Claims Courts. While city and town courts may have cases that fall within the monetary limits of small claims jurisdiction, those cases are not defined as small claims by statute and are counted as PL Plenary or CC Civil

- Collection depending upon the nature of the action. Small claims actions include cases where the amount in dispute is \$6,000 or less, landlord-tenant ejectment actions and landlord-tenant disputes. Beginning July 1, 2015, Marion County Small Claims Courts jurisdictional amount in landlord-tenant possessory actions and possession of property cases increased to \$8,000 in landlord-tenant possessory actions and possession of property cases.
- DR Domestic Relations: Actions involving petitions for dissolution of marriage, legal separation, and petitions to establish child support are filed in this category. New filings are not permitted in this case type after 12/31/2016.
- DC Domestic Relations with Children: Actions involving petitions for dissolution of marriage, legal separation, and petitions to establish child support where the family unit involves children are filed in this category. This is a new case type effective January 1, 2017.
- DN Domestic Relations Not Involving Children: Actions involving petitions for dissolution of marriage and legal separation where the family unit does not involve children are filed in this category. This is a new case type effective January 1, 2017.
- RS Reciprocal Support: Actions for reciprocal enforcement of child support and petitions for modification of support or custody and/or support under the 2007 Amended Uniform Child Custody Jurisdiction Act are counted in this category.
- MH Mental Health: Proceedings involving mental health commitments, including temporary commitments, an extension of temporary commitment, regular commitment, or termination of a commitment are filed under this category.
- AD Adoption: Petitions for adoption are filed under this category. Additionally, on or after January 1, 2002, petitions seeking release of adoption records are filed in this category.
- **ES Supervised Estates**: All probate estates are filed under this category unless the court grants a petition requesting unsupervised administration (EU).

- **EU Unsupervised Estates:** Probate estates for which a petition requesting unsupervised administration is filed along with a petition for probate of the will and letters testamentary or for appointment of an administrator is filed under this category. If the court revokes an order of the unsupervised administration pursuant to Indiana Code 29-1-7.5-2(d), the case is changed to ES.
- EM Miscellaneous Estate Matters: All matters related to estates that do not require payment of a filing fee are filed under this category. Examples include: pleadings related to filing inheritance tax returns, spreading of the will of record (Indiana Code 29-1-7-4), opening bank lock boxes, and objections to probate of will (Indiana Code 29-1-7-16).
- GU Guardianship: Petitions for appointment of guardians are filed under this category. A guardianship case is considered "closed" when the court enters an order appointing and approving the guardianship.
- TP This is a new case type effective January 1, 2017.
 - The buyer at the tax sale must send certified mail notices to all owners within nine months of the sale allowing the owner to redeem the property by the end of the one-year period. The existing owner of the property has one (1) year to redeem the property after a tax sale. If the owner does not redeem, the tax sale buyer of the property may petition the court for a deed. This petition for deed is filed as a TP case.
- TR Trusts: This category includes trust
 matters before the court. This case type includes
 trusts that have been created through an estate
 and are separately docketed and reported from
 the estate or trusts that by their terms require
 court docketing.
- TS This is a new case type effective January 1, 2017. After a landowner has been delinquent on taxes for three periods (1.5 years), the county treasurer, on or before July 1 or 51 days after the tax payment due date, certifies the list of eligible parcels for tax sale. See I.C. 6-1.1-24-1(a). The county auditor then sends a certified notice and publishes newspaper advertisements alerting the landowner of the lien on the property and that it will be sold at a tax sale. If the landowner does not pay the delinquent taxes,

- the auditor files an Application for Judgment for the collection of the unpaid tax liens and this application, which may relate to multiple properties and owners, is docketed as a single TS case. See I.C. 6-1.1-24-4.6(b).
- PO Protective Order: New petitions for protective orders which are not part of an ongoing process (such as marriage dissolution) are filed in this category. However, if the parties subsequently file a petition for dissolution, the cases remain separate for reporting, enforcement and retention purposes.
- **XP Expungement:** This new case type as of July 1, 2015, includes expungement petitions filed under Indiana Code 35-38-9.
- MI Civil Miscellaneous: Routine civil matters
 which are not easily categorized in other areas
 and which are not part of any other pending
 litigation are reported in this category. Examples
 are: petitions for name change, appointments of
 appraisers, petitions for emancipation, a
 proceeding to reinstate a driver's license that
 was administratively suspended, a Habeas
 Corpus case from DOC, and marriage waivers.

Court Business Record

• **CB - Court Business Record**: This category is intended for non-case specific matters, such as the appointment of a judge *pro tem*, drawing the jury, adopting or amending local rules, or recording a foreign protective order. This designation provides a way to number and locate records that do not pertain to any specific case. These matters are not counted as cases and do not affect the court's weighted caseload.

Methods of Disposition

The Quarterly Case Status Reports also include summary dispositional information. A brief description of each method of disposition follows:

 Jury Trial: This category reflects cases where trial was commenced with a jury. This type of disposition is limited to cases where the jury is seated and sworn, and the court has received evidence and the jury rendered a verdict or the case was resolved in some manner prior to the announcement of a verdict.

- Bench Trial: Cases are disposed in this category by the court after a trial without a jury in which a witness has been sworn in to testify and the court entered a judgment, or the case was resolved prior to the announcement of a judgment.
- by final judicial determination of an issue, but where no witnesses are sworn, and no evidence is introduced, are counted in this category. These dispositions include decisions on motions for summary judgment, hearings on other dispositive motions, and settled cases in which the parties tender an agreed judgment to the court for approval which can then be enforced through proceedings supplemental to execution. Approval of informal adjustments in juvenile matters and issuance of search warrants unrelated to any pending case also generally fall into this category.
- **Dismissed**: This category applies to cases which are dismissed either by the court on its own motion (Indiana Trial Rule 41(E)), upon the motion of a party, or upon an agreed entry as the result of settlement between the parties.
- Default: This category is applicable only in civil cases, infractions, and ordinance violations where the defendant fails to comply with the trial rules and a judgment of default is entered by the court.
- defendant agree to defer prosecutor and defendant agree to defer prosecution or if the defendant enters a diversion program, the case is disposed in this category. Although the case is not formally dismissed until the completion of the deferral obligations, this category permits the criminal courts to reduce their pending caseloads by the number of cases where the cases will eventually be dismissed. Likewise, even though diversion programs are often part of a guilty plea, they fall into this category as a way for the state to track the number of defendants consenting to the diversion programs.
- Guilty Plea/Admission: Cases in which the defendant pleads guilty to an offense or admits to the commission of an infraction or ordinance violation are counted under this category. Infraction and ordinance violation

cases are only reflected in this disposition category if the case actually comes before the court for decision. An admission by mail or through a court clerk or violations bureau clerk is counted as being disposed by Traffic Violations Bureau. Also included in this category are dispositions of juvenile cases where the juvenile admits the claims, or the father admits paternity and in protective order cases where a party admits to the claims in the protective order.

- Traffic Violations Bureau: This disposition category only applies to infraction and ordinance violations. Indiana Code 34-28-5-7 permits any court to establish a traffic violations bureau and appoint a violations clerk to serve under the direction of the court. The court must designate those traffic violations that are within the authority of the violations clerk. This category is used when the defendant elects to pay the penalty for the violation by mailing or delivering payment to the violations clerk or by making payment online and without going to court.
- Closed: Routine closing of an estate or adoption proceeding, as well as the routine termination of a trust or guardianship, are counted in this disposition type. Also included in this category are cases where the defendant has filed bankruptcy, or the case is removed to federal court.
- **FTA/FTP:** This category includes ordinance violation cases and infraction cases in which the defendant fails to appear or fails to pay. Once

- counted in this category, the case is not recounted even if the defendant later appears, pays, or proceeds to a full trial.
- Other: Any case disposition that is not otherwise accounted for in the preceding categories is included here. Example: a case was opened in error.

Movement of Cases

In addition to cases filed and disposed, cases are venued or transferred between courts.

- Venued In/Out: Cases filed in a court that are later moved to another county for any reason are listed in this category.
- Transferred In/Out: Cases transferred from one court to another within the same county, or from one court docket to another (such as a move from small claims docket to the civil plenary docket), are recorded here. In the event a motion for change of venue from the judge results in a transfer of the case to another court in the same county, the case is also counted in this category.
- For more detailed information regarding case assignment and case disposition, three resources are available. Please refer to the instructions for reporting requirements (QCSR Application Guide), the Case Type Quick Reference Guide and the Administrative Manual at courts.in.gov.

Court Services Information

The cases filed in the courts are assigned to a particular court according to the county's local caseload allocation plan. Various court services are provided based on the individual needs of the litigants and the judges. The following are services and judicial provisions the courts track on the quarterly statistical forms.

- Special Judge Service: According to Rules 76, 79 and 79.1 of the Indiana Rules of Trial Procedure, and Rule 13 of the Indiana Rules of Criminal Procedure, a special judge can assume jurisdiction on a case under certain circumstances. The courts report cases where the reporting judge serves as a special judge on other court's cases and reports cases where a special judge is serving in the reporting court. The assignment of a special judge is reported in the quarter in which the special judge is assigned.
- Cases with Unrepresented (Pro Se) **Litigants:** The courts report cases in each case type category if a party proceeds without attorney representation at any point in the case while the case remains open. A case is only reported once; even if several parties in the same case proceed without attorney representation, or if the status of the litigant changes one or more times during the course of the case. The criminal and juvenile courts count a criminal or juvenile case as unrepresented if, after the hearing in which the defendant is offered an attorney, the defendant refuses one and acts on his/her. own behalf thereafter. For a civil case, the courts determine unrepresented status starting from the moment the complaint or petition is filed. If a plaintiff files a civil case without the assistance of an attorney, the court counts that case as unrepresented. If a defendant files a document or attends a hearing without an attorney, the court counts the case as unrepresented, unless the plaintiff's unrepresented status was already reported. Frequently, those courts that exercise small claims jurisdiction and/or handle infractions and ordinance violations
- have multiple cases falling into this category. Litigants who are defaulted are not counted as unrepresented since information about representation was not obtained. A case may be counted as unrepresented at any time the court believes at least one party is acting on his or her behalf without the assistance of counsel. Each case may be counted a maximum of one time as unrepresented in the life of the case. Courts may look to appearance forms, filings (if a person files something or appears without an attorney), attendance at hearings without attorney representation or any other factor for this determination. The Indiana Supreme Court uses the statistics reported on this line to provide enhanced resources tailored to the case type for unrepresented litigants. Litigants previously referred to as Pro Se are now often referred to as Unrepresented Litigants.
- **Cases Referred to Alternative Dispute Resolution:** As defined by Indiana Rules of Alternative Dispute Resolution Rule 1.1, recognized alternative dispute resolution (ADR) methods include arbitration, mediation, conciliation, facilitation, minitrials, summary jury trials, private judges and judging, convening or conflict assessment, neutral evaluation and fact-finding, multidoor case allocations, and negotiated rulemaking. A court may order any covered case to proceed with a form of ADR prior to conducting further court proceedings. If ADR is successful on all issues before the court. then the court will report the case dismissed as the disposition type. Regardless of whether ADR is ultimately successful, the courts report the referral on the quarterly statistical report in the quarter of the ADR referral. These statistics are used by the Indiana Supreme Court to encourage ADR plans and other services for the courts in resolving the cases outside of the courtrooms. Currently, IOCS administers Family Court ADR plans for domestic relations cases and juvenile paternity cases.

- Appointment of Public Defenders: The courts report the cases where a public defender was appointed at county expense or partial county expense.
- Appointment of GAL/CASA: Guardians Ad Litem (GAL) and Court Appointed Special Advocates (CASA) are reported in certain case type categories and the reported numbers should correspond with the related GAL/CASA program for that county. The Indiana Supreme Court uses these statistics to support grant proposals as well as identify counties needing more resources. The courts report the case in the first quarter in which a guardian or advocate is appointed during the life of the case.
- Use of Court Interpreters: The courts report the appointment of a court interpreter as well as the language interpreted in the first quarter an interpreter is used in the case. Currently, the interpreter certification program offers candidates certification opportunities in more than 20 languages, including Spanish, Chinese (Mandarin and Cantonese), Polish, Vietnamese, and Korean.

For more detailed information regarding case assignment and case disposition, three resources are available: the QCSR Application Guide, the Case Type Quick Reference and the Administrative Manual. These three resources can be found by accessing the Indiana Courts Website at courts.in.gov.

Case Types and Abbreviations

	Case Type	Abbreviation	Case Type	Abbreviation
Criminal	Murder	MR	Level 1 Felony	F1
	Life without Parole	LP**	Level 2 Felony	F2
	Death Penalty	DP**	Level 3 Felony	F3
	Felony (Prior to 1/1/02)	CF*	Level 4 Felony	F4
	A Felony	FA	Level 5 Felony	F5
	B Felony	FB	Level 6 Felony	F6
	C Felony	FC	Post Conviction Relief	PC
	D Felony	FD	Criminal Misdemeanor	CM
			Miscellaneous Criminal	MC
Civil Violations	Infractions	IF	Ordinance Violations	OV/OE*
Juvenile	Juvenile CHINS	JC	Juvenile Paternity	JP
	Juvenile Delinquency	JD	Juvenile Miscellaneous	JM
	Juvenile Status	JS	Juvenile Termination of Parental Rights	JT
Civil	Civil Plenary (Prior to 1/1/02)	CP*	Estates - Supervised	ES
	Civil Plenary (Filed after 1/1/02)	PL	Estates – Unsupervised	EU
	Mortgage Foreclosure	MF	Estates - Miscellaneous	EM
	Civil Collections	CC	Guardianship	GU
	Civil Tort	СТ	Trusts	TR
	Small Claims	SC	Protective Orders	PO
	Domestic Relations	DR*	Expungements	XP
	Domestic Relation with Children	DC	Civil Miscellaneous	MI
	Domestic Relation No Children	DN	Court Business (Administrative Case Type)	СВ
	Reciprocal Support	RS	Tax Sale	TS
	Mental Health	MH	Tax Petition	TP
	Adoption	AD		

^{*}These case types are no longer used for new filings.

 $[\]ensuremath{^{**}}$ These case types are subtypes of Murder and are used for statistical reporting purposes only.

Comparison of Cases from 2008-2017

Cases Filed-All Courts

	2008	2009	2010	2011	2012	2013	2014	2015	2016	2017
Criminal/Civil Violat	ions									
Murder	209	225	205	193	235	246	271	232	243	223
Class A Felony	2,784	2,745	2,589	2,666	2,424	2,514	2,173	345	141	82
Class B Felony	6,187	6,578	6,889	7,108	7,289	7,300	4,922	391	85	57
Class C Felony	9,808	9,227	8,866	9,638	9,719	9,391	6,285	761	407	295
Class D Felony	52,172	51,524	50,661	51,720	52,363	52,579	28,597	1,023	559	346
Level 1 Felony	,	-	-	-	-	-	159	421	487	471
Level 2 Felony	_	_	_	_	_	_	409	1,261	1,467	1,716
Level 3 Felony	_	_	_	_	_	_	869	2,152	2,374	2,512
Level 4 Felony	_	_	_	_	_	_	1,283	3,162	3,592	3,555
Level 5 Felony	_	_	_	_	-	_	3,755	9,966	10,679	11,238
Level 6 Felony	_	_	_	_	_	_	17,601	43,868	50,581	56,511
Misdemeanor	195,551	188,889	183,946	173,408	168,472	151,853	138,384	140,161	144,136	148,641
Post-Conviction	992	1,049	1,207	1,362	1,460	1,349	987	1,035	1,068	1,000
Misc. Criminal	25,560	27,881	31,372	32,844	35,102	37,855	44,922	51,023	56,006	61,635
Sub-Total	293,263	288,118	285,735	278,939	277,064	263,087	250,617	255,801	271,825	288,282
Civil Violations	000.004	010 501	000 000	701 000	000.010	001.000	477 450	E01.00E	/FF 100	450.050
Infractions	930,004	912,591	822,226	721,089	662,213	601,209	477,450	501,825	455,192	458,359
Ord. Violations	108,686	111,880	107,037	99,640	99,451	95,746	85,420	78,406	64,821	59,634
Sub-Total	1,038,690	1,024,471	929,263	820,729	761,664	696,955	562,870	580,231	520,013	517,993
Juvenile										
CHINS	12,681	12,625	12,160	10,665	11,325	12,114	14,227	17,491	20,063	20,068
Delinquency	23,939	21,914	20,585	19,553	18,480	17,818	15,350	14,297	13,804	13,638
Status	5,307	4,081	4,586	4,442	4,589	3,653	3,915	4,149	3,426	3,787
Paternity	20,544	16,732	22,217	21,978	21,313	18,626	18,512	15,982	16,375	14,673
Miscellaneous	13,568	16,458	12,506	11,457	12,147	12,876	12,743	13,821	14,547	15,607
Term. Par. Right	3,485	3,378	3,502	2,718	2,222	2,355	2,648	3,121	4,284	4,844
Sub-Total	79,524	75,188	75,556	70,813	70,076	67,442	67,395	68,861	72,499	72,617
Civil	. , .	.,	, , , , , ,	.,			,,,,,,,,,,,,,,,,,,,,,,,,,,,,,,,,,,,,,,,	,	,	, ,
Plenary	20,005	20,692	17,658	17,600	16,943	15,625	15,929	14,521	16,239	13,640
Mortgage Fore.	45,394	40,905	41,274	30,272	33,876	24,320	19,486	19,023	15,752	15,153
Civil Collections	101,615	96,659	94,899	71,526	75,301	62,328	67,683	56,762	65,555	72,981
Tort	11,379	10,434	10,500	10,502	10,797	11,329	11,417	11,376	11,899	11,879
Small Claims	289,925	272,602	276,295	253,255	253,834	252,594	233,761	226,092	209,698	195,160
Domestic Rel.	38,845	42,187	41,095	37,822	36,663	35,102	33,563	32,822	31,754	190,100
Domestic Rel. W/Child	30,040	42,107	41,000	31,022	30,003		33,303	- 32,022	31,734	15,522
Domestic Rel. No Child	-	-	_	-	-	-	-	-	_	15,522
	2 225	0.774	2 157	2 000	2,660	2 520	2 206	2 205	0 170	
Recip. Support	3,225	2,774	3,157	2,898	2,660	2,520	2,286	2,395	2,172	1,724
Mental Health	7,226	8,091	7,772	7,804	8,570	9,538	10,373	11,657	13,477	15,188
Protective Ord.	34,736	36,494	36,534	35,579	36,313	33,755	31,943	32,886	35,189	35,944
Expungement	10.077	10.014	15.540	10.700	14.001	15,000	10.005	2,572	6,660	7,303
Miscellaneous	12,077	13,314	15,548	16,709	14,691	15,696	18,325	19,749	16,834	15,640
Tax Sale	-	-	-	-	-	-	-	-	-	118
Tax Petition	-	-	-	400.007		400.007	-	-	- 405.000	4,553
Sub-Total	564,427	544,152	544,732	483,967	489,648	462,807	444,766	429,855	425,229	420,801
Probate/Adoption				1				1		
Adoption	3,867	3,511	3,645	3,855	3,955	3,424	3,581	3,593	4,159	4,752
Estate	14,409	13,777	13,672	14,473	14,923	15,076	14,113	-	-	-
Estate- Supv.	-	-	-	-	-	-	-	6,506	3,296	2,639
Estate-Un-Supv.	-	-	-	-	-	-	-	6,608	8,185	8,793
Estate- Misc.	-	-	-	-	-	_	-	2,487	3,055	3,303
Guardianship	7,088	6,957	6,832	7,118	6,914	6,857	7,083	7,390	8,004	8,108
Trusts	463	575	435	518	507	499	484	455	449	437
Sub-Total	25,827	24,820	24,584	25,964	26,299	25,856	25,261	27,039	27,148	28,032
Grand Total	2,001,731	1,956,749	1,859,870	1,680,412	1,624,751	1,516,147	1,350,909	1,361,787	1,316,714	1,327,725

Cases Filed-Circuit, Superior and Probate Courts

	2008	2009	2010	2011	2012	2013	2014	2015	2016	2017
Criminal/Civil V	iolations									
Murder	209	225	205	193	235	246	271	232	243	223
Class A Felony	2,784	2,745	2,589	2,666	2,424	2,514	2,173	345	141	82
Class B Felony	6,187	6,578	6,889	7,108	7,289	7,300	4,922	391	85	57
Class C Felony	9,808	9,227	8,866	9,638	9,719	9,391	6,285	761	407	295
Class D Felony	52,172	51,524	50,661	51,720	52,363	52,579	28,597	1,023	559	346
Level 1 Felony	02,112	01,024	30,001	51,720	02,000	02,070	159	421	487	471
Level 2 Felony	_	_	_	_	_	_	409	1,261	1,467	1,716
Level 3 Felony		-					869	2,152	2,374	
Level 3 Felony	-	-	-	-	-	-				2,512
		-		-			1,283	3,162	3,592	3,555
Level 5 Felony	-	-	-	-	-	-	3,755	9,966	10,679	11,238
Level 6 Felony	1/0.007	140 400		100,000	100.000	117.005	17,601	43,868	50,581	56,511
Misdemeanor	148,327	143,463	140,920	133,898	130,892	117,085	105,601	108,118	114,025	119,292
Post-Conviction	992	1,049	1,207	1,362	1,460	1,349	987	1,035	1,068	1,000
Misc. Criminal	24,772	27,292	30,926	32,305	34,398	37,280	44,473	50,818	55,869	61,503
Sub-Total	245,251	242,103	242,263	238,890	238,780	227,744	217,385	223,553	241,577	258,801
Civil Violations										
Infractions	648,175	641,954	554,157	491,639	449,596	395,604	308,907	335,174	305,624	319,837
Ord. Violations	67,071	63,460	54,816	53,897	47,885	42,483	35,131	30,216	25,253	22,595
Sub-Total	715,246	705,414	608,973	545,536	497,481	438,087	344,038	365,390	330,877	342,432
	115,240	705,414	000,973	545,556	457,401	430,001	344,030	300,390	330,677	342,432
Juvenile										
CHINS	12,681	12,625	12,160	10,665	11,325	12,114	14,227	17,491	20,063	20,068
Delinquency	23,939	21,914	20,585	19,553	18,480	17,818	15,350	14,297	13,804	13,638
Status	5,307	4,081	4,586	4,442	4,589	3,653	3,915	4,149	3,426	3,787
Paternity	20,544	16,732	22,217	21,978	21,313	18,626	18,512	15,982	16,375	14,673
Miscellaneous	13,568	16,458	12,506	11,457	12,147	12,876	12,743	13,821	14,547	15,607
Term. Par. Right	3,485	3,378	3,502	2,718	2,222	2,355	2,648	3,121	4,284	4,844
Sub-Total	79,524	75,188	75,556	70,813	70,076	67,442	67,395	68,861	72,499	72,617
Civil	,	,	,	,	,	,	,	,	,	
Plenary	12,553	12,746	11,995	10,397	10,327	10,037	10,299	9,338	9,294	8,810
•		40,905								
Mortgage Fore.	45,394		41,274	30,272	33,876	24,320	19,486	19,023	15,752	15,153
Civil Collections	100,303	95,464	94,175	70,300	74,366	61,580	66,814	55,975	64,652	72,205
Tort	9,875	10,434	10,500	10,502	10,796	11,329	11,417	11,376	11,899	11,879
Small Claims	213,865	202,278	205,502	186,407	182,406	189,105	177,934	171,529	152,629	144,960
Domestic Rel.	38,845	42,187	41,095	37,822	36,663	35,102	33,563	32,822	31,754	-
Domestic Rel.	-	-	-	-	-	-	-	-	-	15,522
W/Child										15.000
Domestic Rel. No Child	-	-	-	-	-	-	-	-	-	15,996
Recip. Support	3,225	2,774	3,157	2,898	2,660	2,520	2,286	2,395	2,172	1,724
Mental Health	7,209		7,772	7,804	8,570	9,538				
Protective Ord.		8,061					10,373	11,657	13,477	15,188
	34,736	36,494	36,534	35,579	36,313	33,755	31,943	32,882	35,189	35,944
Expungement	-	-	-	-	-	-	-	2,572	6,660	7,302
Tax Sale	-	-	-	-	-	-	-	-	-	118
Tax Petition	-	-	-	-	-	-	-		40.000	4,553
Miscellaneous	12,073	13,314	15,548	16,702	14,684	15,680	18,309	19,741	16,830	15,604
Sub-Total	478,078	464,657	467,552	408,683	410,661	392,966	382,424	369,310	360,308	364,958
Probate/Adopti	on									
Adoption	3,867	3,511	3,645	3,855	3,955	3,424	3,581	3,593	4,159	4,752
Estate	14,409	13,777	13,672	14,473	14,923	15,076	14,113	-	.,200	.,. 02
Estate- Supv.	-		-	-	-	-	- 1,110	6,506	3,296	2,639
Estate-Un-Supv.	_	_	_	-	_	_	_	6,608	8,185	8,793
Estate- Misc.	-	-	-	-	-	-	-	2,487	3,055	3,303
		6 0E7			6 01 /r	C 0E7	7 002			
Guardianship	7,088	6,957	6,832	7,118	6,914	6,857	7,083	7,390	8,004	8,108
Trusts Sub-Total	463	575	435	518	507	456	484	455	449	437
SUB LATAL	25,827	24,820	24,584	25,964	26,299	25,813	25,261	27,039	27,148	28,032

Cases Filed-City, Town and Small Claims Courts

	2008	2009	2010	2011	2012	2013	2014	2015	2016	2017
Criminal/Civil V	iolations -									
Murder	-	-	-	-	-	-	-	-	-	-
Felony	-	-	-	-	-		-	-	-	-
Class A Felony	-	-	-	-	-	-	-	-	-	-
Class B Felony	-	-	-	-	-	-	-	-	-	-
Class C Felony	-	-	-	-	-	-	-	-	-	-
Class D Felony	0	0	0	0	0	0	0	0	0	0
Level 1 Felony	-	-	-	-	-	-	-	-	-	-
Level 2 Felony	-	-	-	-	-	-	-	-	-	-
Level 3 Felony Level 4 Felony	-	-	-	-	-	-	-	-	-	
Level 5 Felony	-		-		-	-	- -	-	-	-
Level 6 Felony	_	-	-				-		_	
Misdemeanor	47,224	45,426	43,026	39,510	37,580	34,768	32,783	32,043	30,111	29,349
Post-Conviction	0	0	0	00,010	01,000	0 1,7 00	02,700	02,010	0	0
Misc. Criminal	788	589	446	539	704	575	449	205	137	132
Sub-Total	48,012	46,015	43,472	40,049	38,284	35,343	33,232	32,248	30,248	29,481
	-	70,010	70,712	70,070	00,204	00,040	00,202	02,240	00,240	20,701
Civil Violations		070 007	000 000	000 450	010.017	005 005	100 540	100.051	140 545	100 500
Infractions	281,829	270,637	268,069	229,450	212,617	205,605	168,543	166,651	149,545	138,522
Ord. Violations	41,615	48,420	52,221	45,743	51,566	53,263	50,289	48,190	39,568	37,039
Sub-Total	323,444	319,057	320,290	275,193	264,183	258,868	218,832	214,841	189,113	175,561
Juvenile								li de		
CHINS	-	-	-	-	-	-	-	-	-	-
Delinquency	-	-	-	-	-	-	-	-	-	-
Status	-	-	-	-	-	-	-	-	-	-
Paternity	-	-	-	-	-	-	-	-	-	-
Miscellaneous	-	-	-	-	-	-	-	-	-	-
Term. Par. Right Sub-Total	0	0	0	0	0	- 0	- 0	0	0	- 0
	U	U	U	U	U	U	U	U	U	<u> </u>
Civil	7 // 50	7.040	Г 000	7.000	0.010	F F00	г 000	F 100	0.045	4 000
Plenary	7,452	7,946	5,663	7,203	6,616	5,588	5,630	5,183	6,945	4,830
Mortgage Fore. Civil Collections	1,312	1,195	724	1,226	935	748	869	787	903	776
Tort	1,512	0	0	0	1	0	009	0	0	0
Small Claims	76,060	70,324	70,793	66,848	71,428	63,489	55,827	54,563	57,069	50,200
Domestic Rel.	70,000	70,024	70,700	-	7 1,420	-	-	04,000	-	- 00,200
Domestic Rel.	_	_	_	_	_	_	_	_	_	_
W/Child										
Domestic Rel. No	-	-	-	-	-	-	-	-	-	-
Child	17	00	•	•	•			•	0	
Recip. Support	17	30	0	0	0	0	0	0	0	0
Mental Health Protective Ord.	-	-	-	-		-	-	4	-	
Expungement	-		-		-	-	-	-	-	1
Tax Sale	-	-	_	-	_	-	-		-	
Tax Petition	4	0	0	7	7	16	16	8	4	36
Miscellaneous	86,349	79,495	77,180	75,284	78,987	69,841	62,342	60,545	64,921	55,842
Sub-Total	7,452	7,946	5,663	7,203	6,616	5,588	5,630	5,183	6,945	4,830
		1,040	0,000	1,200	0,010	0,000	0,000	0,100	0,040	4,000
Probate/Adopti Adoption										
	-	-	-	-	-	-	-	-	-	-
Estate	-	-	-	-	-	-	-	-	-	-
Estate- Supv.	-	-	-	-	-	-	-	-	-	-
Estate-Un-Supv.	-	-	-	-	-	-	-	-	-	-
Estate- Misc.	-	-	-	-	-	-	-	-	-	-
Guardianship	-	-	-	-	-	-	-	-	-	-
Trusts	0	0	0	0	0	0	43	0	0	0
Sub-Total	0	0	0	0	0	0	43	0	0	0
	457,805	444,567	440,942			_		_		_

Cases Disposed-All Courts

	2008	2009	2010	2011	2012	2013	2014	2015	2016	2017
Criminal/Civil V	iolations									
Murder	199	205	215	201	193	235	446	271	215	226
Felony	286	358	355	520	871	922	165	302	277	117
Class A Felony	2,715	2,784	2,679	2,615	2,443	2,467	2,785	1,510	601	358
Class B Felony	5,872	6,110	6,547	6,970	6,926	7,524	7,192	3,232	1,026	477
Class C Felony	9,763	9,733	9,052	9,289	9,239	10,143	8,733	3,958	1,575	1,003
Class D Felony	50,135	51,235	51,157	50,719	51,664	53,954	45,064	15,694	5,268	2,869
Level 1 Felony	-	-	-	-	-	-	13	153	308	488
Level 2 Felony	-	-	-	-	-	-	25	505	948	1,379
Level 3 Felony	-	-	-	-	-	-	80	1,142	1,806	2,192
Level 4 Felony	-	-	-	-	-	-	135	1,734	2,757	3,229
Level 5 Felony	-	-	-	-	-	-	601	5,900	8,851	10,273
Level 6 Felony	-	-	-	-	-	-	3,613	28,970	42,008	48,821
Misdemeanor	187,139	190,923	179,235	175,087	167,126	155,542	152,944	131,812	134,314	138,378
Post-Conviction	964	850	842	1,073	1,086	800	1,218	961	769	871
Misc. Criminal	24,399	27,789	30,106	33,351	36,744	37,214	44,903	50,407	55,085	60,033
Sub-Total	281,472	289,987	280,188	279,825	276,292	268,801	267,917	246,551	255,808	270,714
Civil Violations										
Infractions	864,449	905,391	820,421	715,763	632,102	587,311	548,443	494,761	455,091	446,089
Ord. Violations	93,900	111,146	102,082	90,636	85,944	83,334	87,116	76,504	63,626	60,964
Sub-Total	958,349	1,016,537	922,503	806,399	718,046	670,645	635,559	571,265	518,717	507,053
Juvenile	,	_,-,,	322,000	333,333	1 = 0,0 10				323,123	331,333
	11 077	11 //07	10 100	10.26/	11.311	11 01/	10,000	15 2/0	17.001	10 207
CHINS	11,977	11,427	12,129	10,364		11,214	12,088	15,348	17,061	18,387
Delinquency Status	24,202 5,740	20,760	19,884	20,164	19,290 4,880	17,117	14,925	15,023	13,038	12,422 3,561
Paternity	19,562	3,838 16,846	4,254 20,379	5,012 21,160	20,250	3,515 18,023	3,165 18,178	5,017 16,893	3,303 14,886	20,967
Miscellaneous	12,669	14,705	11,784	12,317	11,330	11,919	11,134	14,492	13,532	13,970
Term. Par. Right	3,163	2,922	3,206	2,645	2,264	2,073	2,110	2,586	3,154	4,182
Sub-Total	77,313	70,498	71,636	71,662	69,325	63,861	61,600	69,359	64,974	73,489
	11,313	10,400	71,000	11,002	00,323	03,001	01,000	00,000	04,314	13,403
Civil										
Plenary	15,260	16,052	13,306	13,858	12,457	16,806	11,503	12,890	11,439	12,062
Mortgage Fore.	44,815	38,268	36,680	28,417	33,644	31,566	22,341	20,113	18,784	16,918
Civil Collections	89,510	98,183	93,031	78,959	72,388	67,813	64,672	57,885	59,497	66,710
Tort	11,874	10,477	9,932	10,092	9,655	10,788	10,905	11,198	11,294	10,995
Small Claims	288,586	270,909	282,006	252,950	238,358	245,668	243,776	274,315	204,743	196,665
Domestic Rel.	35,076	39,226	39,218	38,829	42,018	42,606	33,841	34,596	32,174	17,092
Domestic Rel. W/Child	-	-	-	-	-	-	-	-	-	6,754
Domestic Rel. No	-	-	-	-	-	-	-	-	-	9,001
Child										
Recip. Support	2,303	2,516	2,876	2,549	3,016	2,054	2,225	2,268	3,085	1,509
Mental Health	5,790	10,017	10,785	7,560	8,531	9,635	9,296	12,023	14,444	14,179
Protective Ord.	32,484	33,953	34,521	35,774	35,769	33,280	30,518	33,455	34,829	37,015
Expungement	-	-	-	-	-	-	-	1,588	5,673	6,901
Tax Sale	-	-	-	-	-	-	-	-	-	50
Tax Petition	-	-	-	-	-	-	-	-	-	1,926
Miscellaneous	10,618	10,747	11,835	14,105	12,702	13,239	15,125	20,239	15,871	15,557
Sub-Total	536,316	530,348	534,190	483,093	468,538	473,455	444,202	480,570	411,833	413,334
Probate/Adoption)					
Adoption	3,917	3,304	3,745	3,849	3,406	3,271	3,704	3,650	3,628	4,453
Estate	12,465	12,419	13,060	12,998	14,029	15,391	16,858	_	-	-
Estate- Supv.	-	-	-	-	-	_	-	8,398	4,833	3,014
Estate-Un-Supv.	-	-	-	-	_	_	-	5,574	9,959	7,715
Estate- Misc.	_	_	_	_	_	_	_	2,513	2,666	2,944
Guardianship	g 275	7,590	8,334	7 005	8,744	5,847		8,068	9,034	7,105
	6,375			7,235			8,240			
Trusts	318	291	314	307	413	460	357	414	405	390
Sub-Total	23,079	23,605	25,453	24,390	26,592	24,969	29,172	28,617	30,525	25,621
Grand Total	1,876,529	1,930,975	1,833,970	1,665,369	1,558,793	1,501,731	1,438,450	1,396,362	1,281,857	1,290,211

Cases Disposed-Circuit, Superior and Probate Courts

	2008	2009	2010	2011	2012	2013	2014	2015	2016	2017
Criminal/Civil \	/iolations									
Murder	199	205	215	201	193	235	446	271	215	226
Felony	286	358	355	520	871	922	165	302	277	117
Class A Felony	2,715	2,784	2,679	2,615	2,443	2,467	2,785	1,510	601	358
Class B Felony	5,872	6,110	6,547	6,970	6,926	7,524	7,192	3,232	1,026	477
Class C Felony	9,763	9,733	9,052	9,289	9,239	10,143	8,733	3,958	1,575	1,003
Class D Felony	50,135	51,235	51,157	50,719	51,664	53,954	45,064	15,694	5,268	2,869
Level 1 Felony		-	-	-	-	-	13	153	308	488
Level 2 Felony	_	_	_	_	_	-	25	505	948	1,379
Level 3 Felony	_	_	_	_	_	_	80	1,142	1,806	2,192
Level 4 Felony	_	_	_	_	_	-	135	1,734	2,757	3,229
Level 5 Felony	-	-	_	-	_	-	601	5,900	8,851	10,273
Level 6 Felony	-	-	_	-	_	-	3,613	28,970	42,008	48,821
Misdemeanor	146,657	149,581	139,073	136,957	133,802	123,653	123,963	104,373	107,887	110,615
Post-Conviction	961	850	840	1,073	1,086	800	1,218	961	759	871
Misc. Criminal	24,049	26,106	29,743	32,893	36,142	36,723	44,610	50,176	55,007	59,926
Sub-Total	240,637	246,962	239,661	241,237	242,366	236,421	238,643	218,881	229,293	242,844
Civil Violations										
Infractions	582,427	633,682	EEO 400	//70 160	//00 CC0	205 020	270.002	222 022	211 601	21// 211
Ord. Violations			550,480	478,163	428,668	395,938	379,062	332,033	311,681	314,211
	56,435	67,936	51,221	43,913	41,300	38,408	36,618	29,135	26,216	24,054
Sub-Total	638,862	701,618	601,701	522,076	469,968	434,346	415,680	361,168	337,897	338,265
Juvenile										
CHINS	11,977	11,427	12,129	10,364	11,311	11,214	12,088	15,348	17,061	18,387
Delinquency	24,202	20,760	19,884	20,164	19,290	17,117	14,925	15,023	13,038	12,422
Status	5,740	3,838	4,254	5,012	4,880	3,515	3,165	5,017	3,303	3,561
Paternity	19,562	16,846	20,379	21,160	20,250	18,023	18,178	16,893	14,886	20,967
Miscellaneous	12,669	14,705	11,784	12,317	11,330	11,919	11,134	14,492	13,532	13,970
Term. Par. Right	3,163	2,922	3,206	2,645	2,264	2,073	2,110	2,586	3,154	4,182
Sub-Total	77,313	70,498	71,636	71,662	69,325	63,861	61,600	69,359	64,974	73,489
Civil										
Plenary	14,948	14,687	12,243	12,136	10,579	15,562	10,319	11,907	9,642	9,690
Mortgage Fore.	44,815	38,268	36,680	28,417	33,644	31,566	22,341	20,113	18,784	16,918
Civil Collections	88,033	97,027	92,180	77,732	71,347	67,131	64,080	57,193	58,607	65,962
Tort	10,134	10,477	9,932	10,092	9,655	10,788	10,905	11,198	11,294	10,995
Small Claims	214,676	205,157	213,136	194,369	180,584	191,768	192,646	230,548	162,322	144,334
Domestic Rel.	35,076	39,226	39,218	38,829	42,018	42,606	33,841	34,596	32,174	17,092
Domestic Rel.	33,070	39,220	39,210	30,029	42,010	42,000	33,041	34,380	32,114	6,754
W/Child	_	_	_	_	_	_	_	_	_	0,704
Domestic Rel.	_	_	_	_	_	_	_	_	_	9,001
No Child										0,001
Recip. Support	2,303	2,516	2,876	2,549	3,016	2,054	2,225	2,268	3,085	1,509
Mental Health	5,762	9,987	10,785	7,560	8,531	9,635	9,296	12,023	14,444	14,179
Protective Ord.	32,484	33,953	34,521	35,774	35,769	33,280	30,518	33,455	34,829	37,015
Expungement	-	-	-	-	-	-	-	1,588	5,673	6,901
Tax Sale	-	-	-	-	-	-	-	-	_	50
Tax Petition	-	-	-	-	-	-	-	-	-	1,926
Miscellaneous	10,614	10,747	11,835	14,098	12,695	13,230	15,108	20,237	15,868	15,553
Sub-Total	458,845	462,045	463,406	421,556	407,838	417,620	392,463	435,126	366,722	357,879
Probate/Adopt										
Adoption	3,917	3,304	3,745	3,849	3,406	3,271	3,704	3,650	3,628	4,453
Estate				12,998	14,029			3,000	- 0,020	7,700
	12,465	12,419	13,060		14,028	15,391	16,858	0.000		-
Estate- Supv.	-	-	-	-	-	-	-	8,398	4,833	3,014
Estate-Un-Supv.	-	-	-	-	-	-	-	5,574	9,959	7,715
Estate- Misc.	-	-	-	-	-	-	-	2,513	2,666	2,944
Guardianship	6,375	7,590	8,334	7,235	8,744	5,847	8,240	8,068	9,034	7,105
Trusts	318	291	314	307	413	417	357	414	405	390
Sub-Total	23,079									25,621
		23,605	25,453	24,390	26,592	24,926	29,172	28,617	30,525	
Grand Total	1,438,736	1,504,728	1,401,857	1,280,921	1,216,089	1,177,174	1,136,374	1,113,151	1,029,411	1,038,098

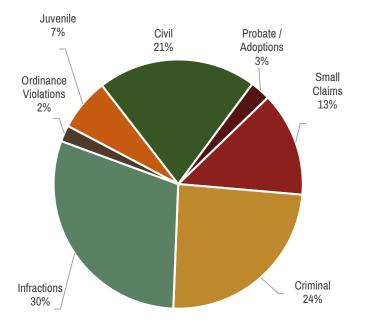
Cases Disposed-City, Town and Small Claims Courts

	2008	2009	2010	2011	2012	2013	2014	2015	2016	2017
Criminal/Civil V	iolations									
Murder	-	-	-	-	-	-	-	-	-	-
Felony	-	- 1	-	- 1	-	- 1	-	- 1	-	-
Class A Felony	-	- 1	-	- 1	-	- 1	-	- 1	-	-
Class B Felony	-	- 1	-	- 1	-	-	-	- 1	-	-
Class C Felony	-	- 1	-	- 1	-	- 1	-	- 1	-	-
Class D Felony	-	-	-	- 1	-	- 1	-	- 1	-	-
Level 1 Felony	-	- 1	-	- 1	-	- 1	-	- 1	-	-
Level 2 Felony	-	-	-	- 1	-	-	-	- 1	-	-
Level 3 Felony	-	-	-	- 1	-	- 1	-	-	-	-
Level 4 Felony	-	- 1	-	-	-	-	-	- 1	-	-
Level 5 Felony	-	- 1	-	-	-	-	-	- 1	-	-
Level 6 Felony	-	-	-	- 1	-	- 1	-	- 1	-	-
Misdemeanor	40,482	41,342	40,162	38,130	33,324	31,889	28,981	27,439	26,427	27,763
Post-Conviction	3	0	2	0	0	0	0	0	10	0
Misc. Criminal	350	1,683	363	458	602	491	293	231	78	107
Sub-Total	40,835	43,025	40,527	38,588	33,926	32,380	29,274	27,670	26,515	27,870
	70,000	70,020	70,021	00,000	00,020	02,000	20,217	21,010	20,010	21,010
Civil Violations	222 222	074 700	000.044	007.000	000 101	404.070	100.001	100 700	410140	404.070
Infractions	282,022	271,709	269,941	237,600	203,434	191,373	169,381	162,728	143,410	131,878
Ord. Violations	37,465	43,210	50,861	46,723	44,644	44,926	50,498	47,369	37,410	36,910
Sub-Total	319,487	314,919	320,802	284,323	248,078	236,299	219,879	210,097	180,820	168,788
Juvenile										
CHINS	-	_	-	-	-	_	_	_	-	
Delinquency	-	-	_	_	_	_	_	_	_	
Status		_	_	_	_	_	_	_	-	
Paternity	-	-	-	-	-	-	-	-	-	
Miscellaneous	-	-		-				-	-	
Term. Par. Right	-	<u>-</u>	-	-	-	-	-	-	-	<u> </u>
Sub-Total	0	0	0	0	0	0	0	0	0	0
	U	U	U	U	U	U	U	U	U	U
Civil										
Plenary	312	1,365	1,063	1,722	1,878	1,244	1,184	983	1,797	2,372
Mortgage Fore.	-	-	-	-	-	-	-	-	-	-
Civil Collections	1,477	1,156	851	1,227	1,041	682	592	692	890	748
Tort	1,740	0	0	0	0	0	0	0	0	0
Small Claims	73,910	65,752	68,870	58,581	57,774	53,900	51,130	43,767	42,421	52,331
Domestic Rel.	-	-	-	-	-	- [-	-	-	-
Domestic Rel. W/Child	-	-	-	-	-	-	-	-	-	-
Domestic Rel.	-	-	-	- 1	-	-	-	-	-	-
No Child										
Recip. Support	-	-	-	-	-	-	-	-	-	-
Mental Health	28	30	0	0	0	0	0	0	0	0
Protective Ord.	-	-	-	-	-	-	-	-	-	-
Expungement	-	-	-	-	-	-	-	-	-	-
Tax Sale	-	-	-	-	-	-	-	-	-	-
Tax Petition	-	-	-	-	-	-	-	-	-	-
Miscellaneous	4	0	0	7	7	9	17	2	3	4
Sub-Total	77,471	68,303	70,784	61,537	60,700	55,835	52,923	45,444	45,111	55,455
Probate/Adopti	nn									
Adoption	- I	_	_	_	_	_	_	_	-	
Estate- Supv	-	-	-	-	-	-	-	-	-	-
	-					-			-	-
Estate- Un-Supv.		-	-	-	-		-	-	-	-
Estate- Misc.	-	-	-	-	-	-	-	-	-	-
Guardianship	-	-	-	-	-	-	- 42	-	-	-
Trusts	0	0	0	0	0	0	43	0	0	0
Sub-Total Grand Total	0	0	0	0	0	0	43	0	0	0
	437,793	426,247	432,113	384,448	342,704	324,557	302,076	283,211	252,415	252,113

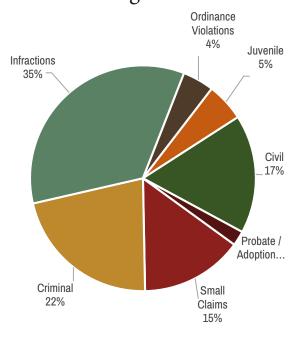
Summary of 2017 New Filings by General Case Type

As can be seen in the pie charts, the Infraction case type comprises the highest number of new filings for Courts of Record, City, Town, and Small Claims courts. The amount of time required to adjudicate these cases is relatively small in comparison to the other case types. Further information about the weighted caseload measures employed in Indiana to determine the relative time differences in case types is contained in another section of this report.

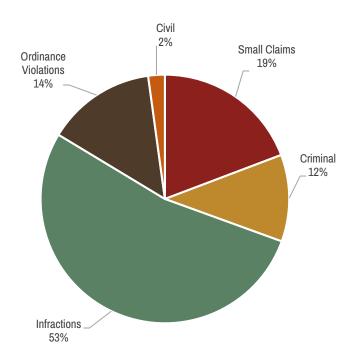
Filings - Courts of Record



Total Filings - All Courts



Filings - City, Town and Small Claims Courts



2017 Case Information -Totals All Courts

Statewide Totals– All Courts	Cases Pending 1/1/2017	Cases Filed	Cases Venued In	Cases Trans. In	Cases Disposed	Cases Venued Out	Cases Trans. Out	Cases Pending 12/31/17
Criminal/Civil Vio	lations							
Murder	388	223	1	35	226	0	21	400
Felony	6,575	0	0	44	117	0	5	6,497
Class A Felony	4,126	82	0	143	358	0	48	3,945
Class B Felony	3,136	57	0	197	477	0	35	2,878
Class C Felony	7,167	295	0	117	1,003	0	41	6,535
Class D Felony	27,402	346	0	332	2,869	0	66	25,145
Level 1 Felony	650	471	1	32	488	1	29	636
Level 2 Felony	1,770	1,716	6	109	1,379	0	94	2,128
Level 3 Felony	2,344	2,512	1	166	2,192	1	143	2,687
Level 4 Felony	3,537	3,555	0	256	3,229	0	211	3,908
Level 5 Felony	9,338	11,238	1	983	10,273	1	760	10,526
Level 6 Felony	38,650	56,511	11	4,733	48,821	4	3,775	47,305
Misdemeanor	280,425	148,641	51	4,131	138,378	39	3,692	291,139
Post-Conv. Relief	3,255	1,000	1	56	871	1	48	3,392
Miscellaneous	33,614	61,635	2,154	1,493	60,033	2	1,369	37,492
Infraction	352,430	458,359	6	578	446,089	13	298	364,973
Ordinance Viol.	90,286	59,634	1	58	60,964	0	45	88,970
Sub-Total	865,093	806,275	2,234	13,463	777,767	62	10,680	898,556
	000,093	000,275	2,234	13,403	111,101	02	10,000	090,000
Juvenile							1	
CHINS	20,445	20,068	68	182	18,387	52	81	22,243
Delinquency	16,235	13,638	108	158	12,422	167	51	17,499
Status	3,576	3,787	4	24	3,561	21	6	3,803
Paternity	51,934	14,673	105	870	20,967	26	631	45,958
Miscellaneous	10,209	15,607	12	115	13,970	16	46	11,911
Term. Par. Right	6,317	4,844	0	64	4,182	0	61	6,982
Sub-Total	108,716	72,617	297	1,413	73,489	282	876	108,396
Civil								
Plenary	58,214	13,640	59	835	12,062	26	442	60,218
Mortgage Fore.	18,248	15,153	9	217	16,918	4	162	16,543
Civil Collections	72,317	72,981	155	936	66,710	106	449	79,124
Civil Tort	23,742	11,879	84	653	10,995	64	697	24,602
Small Claims	267,127	195,160	67	2,069	196,665	59	785	266,914
Domestic Rel.	58,120	0	8	1,918	17,092	26	377	42,551
Domestic Rel. W/Child	0	15,522	86	394	6,754	12	326	8,910
Domestic Rel. No Child	0	15,996	19	152	9,001	17	134	7,015
Recip. Support	10,514	1,724	14	32	1,509	34	18	10,723
Mental Health	9,199	15,188	28	311	14,179	10	254	10,283
Adoption	4,095	4,752	12	94	4,453	7	103	4,390
Estate- Supv.	19,036	2,639	2	69	3,014	2	33	18,697
Estate-Un-Supv.	16,810	8,793	3	80	7,715	2	69	17,900
Estate- Misc.	3,034	3,303	0	47	2,944	0	26	3,414
	40,709	8,108	58	414	7,105	26	310	41,848
Guardianship			0	7	390	0	11	2,468
Trusts	2,425	437	U					26,345
Trusts	2,425 26,323			2,476	37,015	147	1,510	20,040
Trusts Protective Orders	26,323	35,944	274	2,476 123	37,015 6.901	147	1,510 106	
Trusts Protective Orders Expungement	26,323 2,168	35,944 7.303	274 0	123	6,901	0	106	2,587
Trusts Protective Orders Expungement Tax Sale	26,323 2,168 0	35,944 7.303 118	274 0 0	123 5	6,901 50		106 3	2,587 70
Trusts Protective Orders Expungement Tax Sale Tax Petition	26,323 2,168 0	35,944 7.303 118 4,553	274 0 0 11	123 5 80	6,901 50 1,926	0 0 0	106 3 80	2,587 70 2,638
Trusts Protective Orders Expungement Tax Sale	26,323 2,168 0	35,944 7.303 118	274 0 0	123 5	6,901 50	0	106 3	2,587 70

Statewide Totals – Circuit, Superior, and Probate Courts

	Cases Pending 1/1/2017	Cases Filed	Cases Venued In	Cases Trans. In	Cases Disposed	Cases Venued Out	Cases Trans. Out	Cases Pending 12/31/17
Criminal/Civil Vio		1 1104	7011404 111	Trunor III	Біоросси	Jul	Transit Gut	11,01,1
Murder	388	223	1	35	226	0	21	400
Felony	6,575	0	0	44	117	0	5	6,497
Class A Felony	4,126	82	0	143	358	0	48	3,945
Class B Felony	3,136	57	0	197	477	0	35	2,878
Class C Felony	7,167	295	0	117	1,003	0	41	6,535
Class D Felony	27,402	346	0	332	2,869	0	66	25,145
Level 1 Felony	650	471	1	32	488	1	29	636
Level 2 Felony	1,770	1,716	6	109	1,379	0	94	2,128
Level 3 Felony	2,344	2,512	1	166	2,192	1	143	2,687
Level 4 Felony	3,537	3,555	0	256	3,229	0	211	3,908
Level 5 Felony	9,338	11,238	1	983	10,273	1	760	10,526
Level 6 Felony	38,650	56,511	11	4,733	48,821	4	3,775	47,305
Misdemeanor	145,650	119,292	50	4,079	110,615	5	3,360	155,091
Post-Conv. Relief	3,250	1,000	1	56	871	1	48	3,387
Miscellaneous	32,641	61,503	2,154	1,493	59,926	2	1,369	36,494
Infraction	199,184	319,837	2,134	538	314,211	9	1,309	205,216
Ordinance Viol.	23,377	22,595	1	56	24,054	0	36	21,939
Sub-Total	509,185	601,233	2,233	13,369	581,109	24	10,170	534,717
	505,165	001,233	2,233	13,309	301,109	24	10,170	334,717
Juvenile	00 445	00.000	20	100	10.007		01	00.040
CHINS	20,445	20,068	68	182	18,387	52	81	22,243
Delinquency	16,235	13,638	108	158	12,422	167	51	17,499
Status	3,576	3,787	4	24	3,561	21	6	3,803
Paternity	51,934	14,673	105	870	20,967	26	631	45,958
Miscellaneous	10,209	15,607	12	115	13,970	16	46	11,911
Term. Par. Right	6,317	4,844	0	64	4,182	0	61	6,982
Sub-Total	108,716	72,617	297	1,413	73,489	282	876	108,396
Civil							· ·	
Plenary	30,618	8,810	59	835	9,690	26	434	30,172
Mortgage Fore.	18,248	15,153	9	217	16,918	4	162	16,543
Civil Collections	68,818	72,205	155	936	65,962	106	449	75,597
Civil Tort	23,740	11,879	84	653	10,995	64	697	24,600
Small Claims	138,381	144,960	54	1,902	144,334	37	540	140,386
Domestic Rel.	58,120	0	8	1,918	17,092	26	377	42,551
Domestic Rel. W/Child	0	15,522	86	394	6,754	12	326	8,910
Domestic Rel. No Child	0	15,996	19	152	9,001	17	134	7,015
Recip. Support	10,514	1,724	14	32	1,509	34	18	10,723
Mental Health	9,199	15,188	28	311	14,179	10	254	10,283
Adoption	4,095	4,752	12	94	4,453	7	103	4,390
Estate- Supv.	19,036	2,639	2	69	3,014	2	33	18,697
Estate-Un-Supv.	16,810	8,793	3	80	7,715	2	69	17,900
Estate- Misc.	3,034	3,303	0	47	2,944	0	26	3,414
Guardianship	40,709	8,108	58	414	7,105	26	310	41,848
Trusts	2,425	437	0	7	390	0	11	2,468
Protective Orders	26,323	35,944	274	2,476	37,015	147	1,510	26,345
Expungement	2,168	7,302	0	123	6,901	0	106	2,586
Tax Sale	0	118	0	5	50	0	3	70
Tax Petition	0	4,553	11	80	1,926	0	80	2,638
Miscellaneous	31,743	15,604	46	716	15,553	20	642	31,894
Sub-Total	503,981	392,990	922	11,461	383,500	540	6,284	519,030
Grand Total	1,121,882	1,066,840	3,452	26,243	1,038,098	846	17,330	1,162,143

Statewide Totals-City, Town, and Small Claims Courts

	Cases Pending 1/1/2017	Cases Filed	Cases Venued In	Cases Trans. In	Cases Disposed	Cases Venued Out	Cases Trans. Out	Cases Pending 12/31/17
Criminal/Civil Vi								
Murder	-	_	-	_	-	_	_	
Felony	-	-	-	-	-	_	-	-
Class A Felony	-	-	-	-	-	-	-	-
Class B Felony		-	-	-	-	-	-	-
Class C Felony	-	_	-	_	-	_	_	-
Class D Felony	_	-	-	-	-	-	_	-
Level 1 Felony	-	_	-	_	-	_	_	
Level 2 Felony	-	-	-	-	-	-	_	
Level 3 Felony	-	_	_	-	-	-	_	-
Level 4 Felony	_	_	-	_	-	-	_	
Level 5 Felony	_	_	-	-	-	_	_	
Level 6 Felony	-	-	-	_	-	_	-	
Misdemeanor	134,775	29,349	1	52	27,763	34	332	136,048
Post-Conv. Relief	5	0	0	0	0	0	0	5
Miscellaneous	973	132	0	0	107	0	0	998
Infraction	153,246	138,522	0	40	131,878	4	169	159,757
Ordinance Viol.	66,909	37,039	0	2	36,910	0	9	67,031
Sub-Total	355,908	205,042	1	94	196,658	38	510	363,839
Juvenile	000,000	200,042		01	200,000		010	000,000
CHINS	_	_	_	_	_	_	_	
Delinquency	-	_	-			_	<u>-</u>	
Status		-	-	-	-	-	-	
Paternity		-	-	-	<u> </u>	-	-	
Miscellaneous		-	-	-	<u> </u>	-	-	-
Term. Par. Right			_	-	_	_	-	
Sub-Total	0	0	0	0	0	0	0	0
	U	U	U	U	U	U	U	U
Civil		1	1	1	1	1		
Plenary	27,596	4,830	0	0	2,372	0	8	30,046
Mortgage Fore.								
Civil Collections	3,499	776	0	0	748	0	0	3,527
Civil Tort	2	0	0	0	0	0	0	2
Small Claims	128,746	50,200	13	167	52,331	22	245	126,528
Domestic Rel.	-	-	-	-	-	-	-	
Recip. Support	-	-	-		-	_	_	
Mental Health	-	-	-	-	-	-	-	-
Adoption	-	-	-	-	-	-	-	-
Estate-Supv.	-	-	-	-	-	-	-	-
Estate-Un-Supv.	-	-	-	-	-	-	-	
Estate-Misc.	-	-	-	-	-	-	-	
Guardianship	-	-	-	-	-	-	_	
Trusts	-	-	-	-	-	-	-	
Protective Orders	-	-	-	-	-	-	-	
Miscellaneous	8	36	0	0	4	0	0	40
Sub-Total	157,075	55,842	13	167	55,455	22	253	160,143
Grand Total	515,759	260,884	14	261	252,113	60	763	523,982

Cases in Which Pauper Counsel Was Appointed

According to the United States and the Indiana constitutions plus federal and Indiana case law, a public defender must be made available to the following indigent persons at both the trial and appellate level

- A defendant in a criminal case;
- A child charged with a delinquent act;
- A parent in a termination of parental rights case;

- A parent in a juvenile CHINS case;
- A person on whom involuntary commitment proceedings have commenced; and
- Any person facing contempt proceedings where incarceration is a possibility.

If the court determines the defendant to be indigent, the court must appoint a Public Defender. IOCS tracks and reports the number of cases in which counsel was appointed and paid for by county/state funds.

2017 Cases with Pauper Counsel

	2009	2010	2011	2012	2013	2014	2015	2016	2017	2017 Total Cases Filed	2017 Total No Public Defender Appointed
Murder	222	163	159	200	228	177	178	192	166	223	31
Class A Felony	2,348	2,270	2,460	2,382	2,408	1,513	707	450	309	82	-368
Class B Felony	6,395	6,116	6,772	7,391	7,563	4,474	1,728	1,064	672	57	-1,007
Class C Felony	8,567	7,390	8,467	9,236	8,842	5,571	1,971	941	568	295	-646
Class D Felony	38,090	38,060	38,130	40,020	41,233	23,944	5,424	2,293	1,143	346	-1,947
Level 1 Felony						97	326	348	352	471	123
Level 2 Felony						228	774	1,013	1,190	1,716	703
Level 3 Felony						580	1,515	1,760	1,905	2,512	752
Level 4 Felony						847	2,311	2,780	2,854	3,555	775
Level 5 Felony						2,256	6,863	7,974	8,739	11,238	3,264
Level 6 Felony						8,909	27,830	36,169	40,964	56,511	20,342
Crim. Misd.	60,825	62,464	61,085	59,225	56,906	42,814	52,127	52,043	52,902	148,641	96,598
Juvenile CHINS	8,420	8,496	6,974	7,539	8,357	10,879	13,451	15,345	14,810	20,068	4,723
Juv. Delinquency	14,374	13,006	13,426	12,409	12,350	10,698	10,248	9,514	8,705	13,638	4,124
Juvenile Status	1,609	1,386	1,621	1,631	1,508	1,276	1,250	972	886	3,787	2,815
Term. Par. Rights	1,836	1,806	1,365	1,160	1,265	1,322	1,744	2,455	1,991	4,844	2,389
Juvenile Paternity	1,860	2,016	2,152	1,999	2,431	2,644	2,444	2,139	2,019	14,673	12,534
Other	4,962	3,496	4,306	3,898	4,024	3,722	3,364	2,870	3,115	1,044,068	1,041,198
Post-Conv. Relief	1,735	1,056	228	279	384	80	77	100	88	1,000	900
Total	151,243	147,725	147,145	147,369	147,499	122,031	134,332	140,422	143,378	1,327,725	1,187,303
Appeals*	661	416	473	351	344	524	618	651	730	NA	NA
Total w/Appeals	151,904	148,141	147,618	147,720	147,843	122,555	134,950	141,073	144,108	NA	NA

The FA, FB, FC and FD Pauper appointments show negative totals. This could be dependent on when the Pauper appointment was reported during the year based on new filings as well as pending cases. *Appeals are not included in the cases filed total. Six new felony levels enacted by the Indiana General Assembly began July 1, 2014.

2017 Unrepresented Litigants

This chart represents the number of cases in which at least one of the litigants represented himself for part or all of the proceeding during 2017.

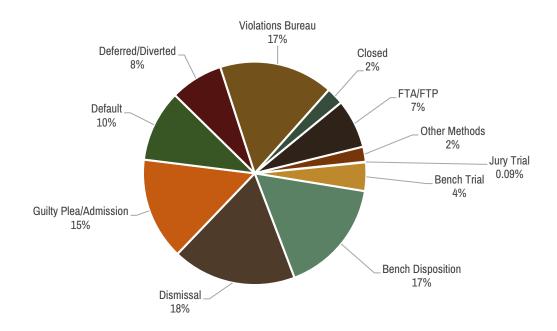
Case Type	Circuit, Superior & Probate	City & Town	Marion County Small Claims	Total All Courts
Murder (MR)	43			43
Felony (CF)	43			43
Class A Felony (FA)	163			163
Class B Felony (FB)	287			287
Class C Felony (FC)	208			208
Class D Felony (FD)	716			716
Level 1 Felony	28			28
Level 2 Felony	74			74
Level 3 Felony	149			149
Level 4 Felony	260			260
Level 5 Felony	816			816
Level 6 Felony	5447			5,447
Misdemeanor (CM)	19,291	8,613		27,904
Post-Conviction Relief (PC)	367	,		367
Miscellaneous (MC)	596	21		617
Infraction (IF)	36,213	21,990		58,203
Ordinance Violation (OV/OE)	3,083	5,722		8,805
Total Criminal/Civil Violations	67,784	36,346	0	104,130
CHINS (JC)	1382	55,515		1,382
Delinquency (JD)	170			170
Status (JS)	85			85
Paternity (JP)	4,444			4,444
Miscellaneous (JM)	361			361
Term, Parental Rights (JT)	151			151
Total Juvenile	6,593	0	0	6,593
		<u> </u>	0	
Plenary (CP/PL)	955			955
Mortgage Foreclosure (MF)	876			876
Civil Collections (CC)	13,566			13,566
Tort (CT)	815		11 000	815
Small Claims (SC)	47,961		11,236	59,197
Dom. Rel. with Children (DC)	7,247			7,247
Dom. Rel. w/out Children (DN)	9,340			9,340
Domestic Relations (DR)	3,244			3,244
Reciprocal Support (RS)	429			429
Mental Health (MH)	1774			1,774
Adoptions (AD)	319			319
Estates (ES)	63			63
Estates (EU)	190			190
Estates (EM)	158			158
Guardianships (GU)	1,623			1,623
Tax Deed, Verified Petition for (TP)	637			637
Tax Sales (TS)	20			20
Trusts (TR)	17			17
Protective Orders (PO)	11,845			11,845
Expungement (XP)	1,197			1,197
Miscellaneous (MI)	5,505			5,505
Total Civil	107,781	0	11,236	119,017
Total All Case Types	182,158	36,346	11,236	229,740

2017 Method of Case Disposition Summary of All Disposition Types

Method of Disposition (Number of Cases)

Disposition Type	Circuit, Superior and Probate Courts	City and Town Courts	Marion County Small Claims	Total All Courts
Jury Trial	1,101	32	0	1,133
Bench Trial	48,339	2,385	2,747	53,471
Bench Disposition	196,714	3,517	14,465	214,696
Dismissal	185,661	30,035	15,914	231,610
Guilty Plea/Admission	153,603	37,502	0	191,105
Default	112,258	9,778	11,833	133,869
Deferred/Diverted	73,609	25,337	0	98,946
Violations Bureau	148,866	64,635	0	213,501
Closed	31,977	454	0	32,431
FTA/FTP	71,402	20,080	0	91,482
Other Methods	14,568	6,045	7,354	27,967
Total	1,038,098	199,800	52,313	1,290,211

Method of Disposition (Percent of Total)



Statewide Disposition Totals-All Courts

	Jury Trial	Bench Trial	Bench Disp.	Guilty Plea/ Admis.	Default	Defer/ Divert.	Dismiss	Viol. Bureau	Closed	FTA/ FTP	Other
Murder	72	5	16	110	-	0	21	-	-	-	2
Felony	6	2	21	39	-	0	49	_	-	-	0
Class A Felony	34	8	10	229	-	1	72	_	-	-	4
Class B Felony	11	5	25	356	-	1	76	_	-	-	3
Class C Felony	16	15	75	631	-	12	240	_	_	-	14
Class D Felony	16	16	76	1,425	-	79	1,233	-	-	-	24
Level 1 Felony	63	16	14	349	-	1	45	-	-	-	0
Level 2 Felony	52	10	26	1,103	-	17	171	-	-	-	0
Level 3 Felony	81	19	87	1,656	-	8	333	_	-	-	8
Level 4 Felony	66	28	78	2,615	-	19	417	_	_	_	6
Level 5 Felony	146	46	337	8,237	_	159	1,318	_	_	_	30
Level 6 Felony	220	241	363	39,026	-	1,627	7,283	_	_	_	61
Misdemeanor	137	1,672	1,786	74,956	-	22,113	36,047	_	_	_	1,667
Post-Conv. Relief	0	80	437	14,000	_	0	312	_	_	_	42
Miscellaneous	8	957	46,598	79	_	1	2,093	_	8,714	_	1,583
Infraction	17	3,207	2,862	41,724	12,129	64,092	37,026	196,782	- 0,7 14	85,179	3,071
Ordinance Viol.	0	1,123	925	6,706	3,453	10,558	11,979	16,719	_	6,303	3,198
Sub-Total	945	7,450	53,736	179,241	15,582	98,688	98,715			85,179	9,713
							-	213,501	8,714		
CHINS	-	3,125	4,630	4,686	-	-	5,617	-	-	-	329
Delinquency	-	1,074	2,449	5,290	-	258	2,179	-	-	-	1,172
Status	-	213	1,802	629	-	-	565	-	-	-	352
Paternity	-	5,206	6,756	910	-	-	1,993	-	-	-	6,102
Miscellaneous	-	576	10,181	330	-	-	1,989	-	-	-	894
Term. Par. Right	-	1,209	485	9	-	-	2,442	-	-	-	37
Sub-Total	0	11,403	26,303	11,854	0	258	14,785	0	0	0	8,886
Plenary	22	464	1,781	-	3,268	-	5,474	-	986	-	67
Mortgage Fore.	0	140	3,028	-	7,522	-	6,032	-	159	-	37
Civil Collections	1	524	8,567	-	39,600	-	17,063	-	645	-	310
Civil Tort	165	140	973	-	1,146	-	8,282	-	210	-	79
Small Claims	-	15,034	46,017	-	65,470	-	60,537	-	1,681	-	7,926
Domestic Rel.	-	3,497	10,221	-	10	-	3,152	-	-	-	212
Domestic Re. W/Child	-	1,241	4,534	_	8	-	941	-	-	-	30
Domestic Rel. No Child	-	1,514	6,633	_	6	-	830	_	-	_	18
Recip. Support	-	343	850	-	8	-	294	-	-	-	14
Mental Health	-	729	6,667	-	3	-	2,572	-	4,154	-	54
Adoption	-	1,910	973	-	2	-	266	_	1,179	-	123
Estate- Supv.	0	55	674	_	0	-	82	_	2,189	-	14
Estate-Un-Supv.	0	39	2,195	-	0	_	101	_	5,361	-	19
Estate- Misc.	-	14	752	-	0	-	27	-	2,146	-	5
Guardianship	-	1,898	2,374	-	0	-	514	-	2,278	-	41
Trusts	-	26	126	_	0	_	10	_	214	-	14
Protective Orders	-	4,291	22,510	8	76	_	9,858	-	-	-	272
Expungement	-	335	5,517	-	_	_	107	-	907	-	35
Tax Sale	_	-	45	_	_	_	4	_	1	-	0
Tax Petition	_	34	1,613	_	233	_	9	_	35	_	2
Miscellaneous	0	2,390	8,607	2	935	_	1,955	_	1,572	_	96
	188	34,618	134,657	10	118,287	0	118,110	0	23,717	0	9,368
Sub-Total	IXX										

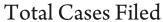
Statewide Disposition Totals - Circuit, Superior, and Probate Courts

	Jury Trial	Bench Trial	Bench Disp.	Guilty Plea/ Admin	Default	Defer/ Divert.	Dismiss	Viol. Bureau	Closed	FTA/ FTP	Other
Criminal/Civil	Violatio	ns									
Murder	72	5	16	110	_	0	21	-	_	-	2
Felony	6	2	21	39	_	0	49	-	-	-	0
Class A Felony	34	8	10	229	_	1	72	-	-	-	4
Class B Felony	11	5	25	356	_	1	76	_	-	-	3
Class C Felony	16	15	75	631	_	12	240	_	_	_	14
Class D Felony	16	16	76	1,425	_	79	1,233	_	_	_	24
Level 1 Felony	63	16	14	349	_	1	45	_	_	_	0
Level 2 Felony	52	10	26	1,103	_	17	171	_	_	_	0
Level 3 Felony	81	19	87	1,656	_	8	333	_	_	_	8
Level 4 Felony	66	28	78	2,615	_	19	417	_	_	_	6
Level 5 Felony	146	46	337	8,237	_	159	1,318	_	_	_	30
Level 6 Felony	220	241	363	39,026	_	1,627	7,283	_	_	_	61
Misdemeanor	116	1,320	982	62,649	_	17,170	28,189	_	_	_	189
Post-Conv.	110	1,020	002	02,040		11,110	20,100				100
Relief	0	80	437	_	-	0	312	-	-	-	42
Miscellaneous	8	957	46,536	79	_	1	2,091	-	8,671	-	1,583
Infraction	6	2,185	878	20,698	5,636	48,509	22,499	143,344	-	68,781	1,675
Ordinance Viol.	0	223	290	2,537	993	5,747	6,094	5,522	-	2,621	27
Sub-Total	913	5,176	50,251	141,739	6,629	73,351	70,443	148,866	8,671	71,402	3,668
Juvenile	V _0	·	00,202		0,020	,	,	_ ::,;;;;	0,01	,	5,555
CHINS	_	3,125	4,630	4,686	_	258	5,617	_	_	_	329
	-			5,290	-	200			-	-	
Delinquency Status		1,074 213	2,449	629			2,179 565			-	1,172 352
	-		1,802		-	-			-	-	
Paternity	-	5,206	6,756	910	-	-	1,993	-	-		6,102
Miscellaneous	-	576	10,181	330	-	-	1,989	-	-	-	894
Term. Par. Right	_	1,209	485	9	_	_	2,442	_	_	_	37
Sub-Total	0	11,403	26,303	11,854	0	258	14,785	0	0	0	8,886
		11,400	20,000	11,004		200	14,700			U	0,000
Civil	20		4 770	I	0.007		2.22		000		07
Plenary	22	428	1,779	-	2,807	-	3,987	-	600	-	67
Mortgage Fore.	0	140	3,028	-	7,522	-	6,032	-	159	-	37
Civil Collections	1	449	8,538	-	39,236	-	16,787	-	641	-	310
Civil Tort	165	140	973	-	1,146	-	8,282	-	210	-	79
Small Claims	-	12,287	31,552	-	53,637	-	44,623	-	1,663	-	572
Domestic Rel.	-	3,497	10,221	-	10	-	3,152	-	-	-	212
Domestic Rel. W/Child	_	1,241	4,534	_	8	_	941	_	_	-	30
Domestic Rel. No Child	_	1,514	6,633	_	6	_	830	_		-	18
Recip. Support		343	850		8		294		<u>-</u>		14
Mental Health	-	729	6,667	-	3	-	2,572	-	4,154	-	54
Adoption	-	1,910	973	-	2	-	266	-	1,179	-	123
Catata Curri	0					-	82	-	2,189	-	14
Estate- Supv.	0	55	674	-	U						
Estate-Un-							101		E 201	-	10
Estate-Un- Supv.	0	39	2,195	-	0	_	101	_	5,361		19
Estate-Un- Supv. Estate- Misc.	0 -	39 14	2,195 752	-	0	-	27	-	2,146	-	5
Estate-Un- Supv. Estate- Misc. Guardianship	0 -	39 14 1,898	2,195 752 2,374	- - -	0 0 0	-	27 514	-	2,146 2,278	-	5 41
Estate-Un- Supv. Estate- Misc. Guardianship Trusts Protective	0 -	39 14 1,898 26	2,195 752 2,374 126	- - - -	0 0 0 0	-	27 514 10	-	2,146	- -	5 41 14
Estate-Un- Supv. Estate- Misc. Guardianship Trusts	0 -	39 14 1,898 26 4,291	2,195 752 2,374 126 22,510	- - -	0 0 0	-	27 514 10 9,858	-	2,146 2,278 214	-	5 41
Estate-Un- Supv. Estate- Misc. Guardianship Trusts Protective Orders Expungement	0 -	39 14 1,898 26	2,195 752 2,374 126 22,510 5,517	- - - -	0 0 0 0	-	27 514 10	- - -	2,146 2,278	- -	5 41 14
Estate-Un- Supv. Estate- Misc. Guardianship Trusts Protective Orders Expungement Tax Sale	0 - - -	39 14 1,898 26 4,291 335	2,195 752 2,374 126 22,510 5,517 45	- - - - 8	0 0 0 0 0	-	27 514 10 9,858 107 4	- - -	2,146 2,278 214 - 907 1	-	5 41 14 272
Estate-Un- Supv. Estate- Misc. Guardianship Trusts Protective Orders Expungement	0 - - - -	39 14 1,898 26 4,291 335 -	2,195 752 2,374 126 22,510 5,517	- - - - 8	0 0 0 0 76 -	-	27 514 10 9,858 107	- - -	2,146 2,278 214 - 907	- - - -	5 41 14 272 35
Estate-Un- Supv. Estate- Misc. Guardianship Trusts Protective Orders Expungement Tax Sale	0	39 14 1,898 26 4,291 335	2,195 752 2,374 126 22,510 5,517 45	- - - - 8 -	0 0 0 0 0	-	27 514 10 9,858 107 4	- - - -	2,146 2,278 214 - 907 1	-	5 41 14 272 35 0
Estate-Un- Supv. Estate- Misc. Guardianship Trusts Protective Orders Expungement Tax Sale Tax Petition	0 - - - - -	39 14 1,898 26 4,291 335 -	2,195 752 2,374 126 22,510 5,517 45 1,613	- - - - 8 - -	0 0 0 0 76 -	- - - - -	27 514 10 9,858 107 4	-	2,146 2,278 214 - 907 1 35	-	5 41 14 272 35 0 2

Statewide Totals - City, Town, and Small Claims Courts

	Jury Trial	Bench Trial	Bench Disp.	Guilty Plea/ Admin.	Default	Defer/ Divert.	Dismiss	Viol. Bureau	Closed	FTA/ FTP	Other
Criminal/Civil V	iolations										
Murder	_	_	-	-	-	-	-	-	_	-	-
Felony	_	_	-	-	-	-	_	_	_	-	-
Class A Felony	_	_	_	_	_	_	_	_	_	_	_
Class B Felony	_	_	_	_	-	_	_	_	_	-	_
Class C Felony	_	_	_	_	_	_	_	_	_	_	_
Class D Felony	-		_	_	_	_	_	_	_	_	_
Level 1 Felony	_		_	_	_	_	_	_	_	_	_
Level 2 Felony	_		_	_	_	_	_	_	_	_	_
Level 3 Felony	-		_	_	_	_	_	_	_	_	_
Level 4 Felony		-		_	_			_		_	_
	-	-	-			-	-		-		
Level 5 Felony	-	-	-	-	-	-	-	-	-	-	-
Level 6 Felony	-	-	-	-	-		-	-	-	-	-
Misdemeanor	21	352	804	12,307	-	4,943	7,858	-	-	-	1,478
Post-Conv. Relief	-	-	-	-	-	-	-	-	-	-	-
Miscellaneous	-	-	62	-	-	-	2	-	43	-	-
Infraction	11	1,022	1,984	21,026	6,493	15,583	14,527	53,438	-	16,398	1,396
Ordinance Viol.	-	900	635	4,169	2,460	4,811	5,885	11,197	-	3,682	3,171
Sub-Total	32	2,274	3,485	37,502	8,953	25,337	28,272	64,635	43	20,080	6,045
Juvenile											
CHINS	-	-	-	-	-	-	-	-	-	-	-
Delinquency	-	-	-	-	-	-	-	-	-	-	-
Status	-	-	-	-	-	-	-	-	-	-	-
Paternity	-	-	-	-	-	-	-	-	-	-	-
Miscellaneous	_	_	_	_	-	_	_	_	_	-	_
Term. Par. Right	-	_	-	-	-	-	-	-	-	-	-
Sub-Total	-	-	-	-	-	-	-	-	-	-	-
Civil											
Plenary	_	36	2	_	461	_	1,487	-	386	_	_
Mortgage Fore.	_	-		_	-	_	-,	_	-	_	_
Civil Collections	_	75	29	-	364	-	276	-	4	-	_
Civil Tort	-	-	-	-	-	-	-	-	-	-	-
Small Claims	-	2,747	14,465	-	11,833	-	15,914	-	18	-	7,354
Domestic Rel.	-	-	-	-	-	-	-	-	-	-	-
Domestic											
Rel.W/Child	-	-	-	-	-	-	-	-	-	-	-
Domestic Rel. No Child	-	-	-	-	-	-	-	-	-	-	-
Recip. Support	-	-	-	-	-	-	-	-	-	-	-
Mental Health	-	-	-	-	-	-	-	-	-	-	-
Adoption	_	-	-	-	-	-	-	-	_	-	-
Estate- Supv.	-	-	-	-	-	-	-	-	-	-	-
Estate-Un-Supv.	-	-	-	-	-	-	-	-	-	-	-
Estate- Misc.	_	_	_	_	-	-	_	_	_	-	_
Guardianship	_	_	-	_	_	_	_	_	_	_	_
Trusts	_	_	-	_	-	_	_	_	_	_	_
Protective Orders	_	_	_	_	_	_	_	_	_	_	_
Expungement	_	_	_	_	_	_	_	_	_	_	
Tax Sale				_		_				_	
Tax Petition	-	-	-		-		-		-	-	
Miscellaneous	-		- 1	-	-	-	-				-
	- 0	2 050	14 497	0	12 650	-	17 677	-	3 411	-	7 25/
Sub-Total		2,858	14,497		12,658	0	17,677	0		0	7,354
Grand Total	32	5,132	17,982	37,502	21,611	25,337	45,949	64,635	454	20,080	13,399

Statistical Trends

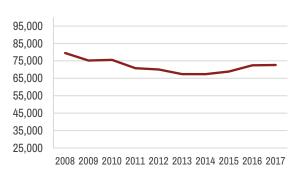




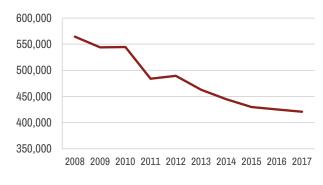
Criminal Filings

300,000 290,000 280,000 270,000 260,000 250,000 240,000 230,000 220,000 2008 2009 2010 2011 2012 2013 2014 2015 2016 2017

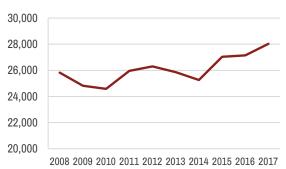
Juvenile Filings



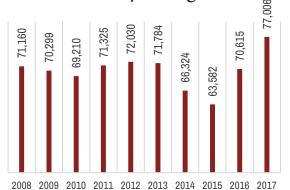
Civil Filings



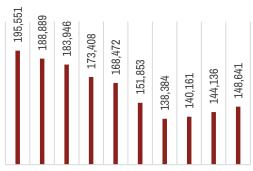
Probate/Adoption Filings



Felony Filings



Misdemeanor Filings

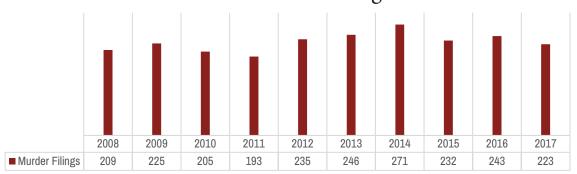


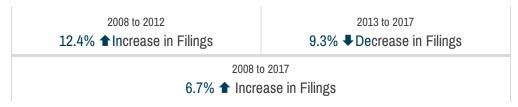
2008 2009 2010 2011 2012 2013 2014 2015 2016 2017

	2008	2009	2010	2011	2012	2013 2014 2015 2016 201						
Felony	71,160	70,299	69,210	71,325	72,030	71,784	66,324	63,582	70,615	77,006		
Misdemeanor	195,551	188,889	183,946	173,408	168,472	151,853	138,384	140,161	144,136	148,641		
Total	266,711	259,188	253,156	244,778	240,502	223,637	204,708	203,743	214,751	225,647		
			2008 to 2012	2				2013 to 2017	7			
Felony		1.2% 🛊	Increase	in Filings		6.9% ↑ Increase in Filings						
Misdemeanor		13.8% -	Decrease	in Filings			2.1% -	Decrease	in Filings			
Total		9.8% 🖶	Decrease	in Filings		0.9% ↑ Increase in Filings						

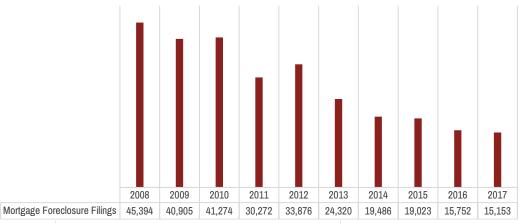
	2008 to 2017
Felony	8.2% ★ Increase in Filings
Misdemeanor	24.0% ♣ Decrease in Filings
Total	15.4% ♣ Decrease in Filings







Mortgage Foreclosure Filings



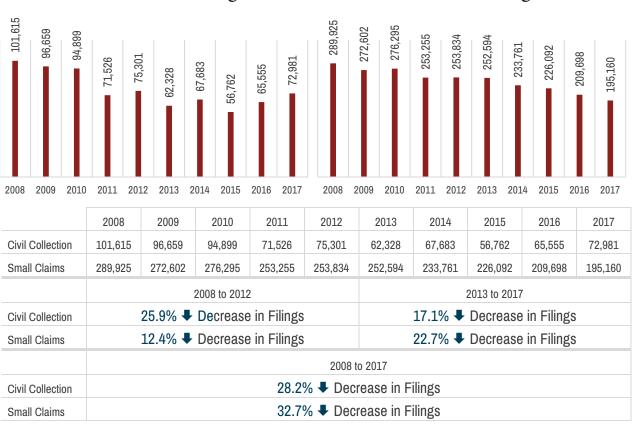
2008 to 20112
25.4% ♣ Decrease in Filings

2013 to 2017
37.7% ♣ Decrease in Filings

2008 to 2017
66.6% ♣ Decrease in Filings

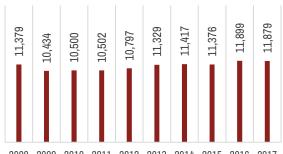
Civil Collection Filings

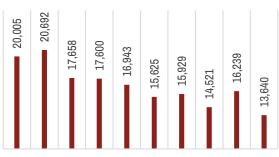
Small Claims Filings



Civil Tort Filings

Civil Plenary Filings





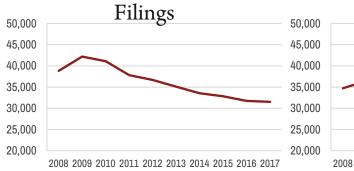
2008 2009 2010 2011 2012 2013 2014 2015 2016 2017

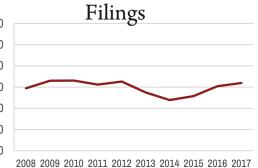
2008 2009 2010 2011 2012 2013 2014 2015 2016 2017

	2008	2009	2010	2011	2012	2013	2014	2015	2016	2017	
Civil Tort	11,379	10,434	10,500	10,502	10,797	11,329	11,417	11,376	11,899	11,879	
Civil Plenary	20,005	20,692	17,658	17,600	16,943	15,625	15,929	14,521	16,239	13,640	
			2008 to 2012	2				2013 to 2017	7		
Civil Tort	5.1% ♣ Decrease in Filings 4.9% ♠ Increase in Filings										
Civil Plenary		15.3% ■ Decrease in Filings 12.7 ■ Decrease in Filings									
					2007 t	o 2016					
Civil Tort				4.4	% 📤 Incre	ase in Fili	ngs				
Civil Plenary				31.8	% ♣ Deci	rease in F	ilings				

Domestic Relations

Protective Orders





	2008	2009	2010	2011	2012	2013	2014	2015	2016	2017		
Domestic Relations	38,845	42,187	41,095	37,822	36,663	35,102	33,563	32,822	31,754	31,518		
Protective Orders	34,736	36,494	36,534	35,579	36,313	33,755	31,943	32,886	35,189	35,944		
			2008 to 201	2		2013 to 2017						
Domestic Relations		5.6% ◀	Decrease	in Filings			10.2%	▶ Decrease	e in Filings			
Protective Orders		4.5%	4.5% ★ Increase in Filings 6.5% ★ Increase in Filings									
					2008 t	o 2017						
Domestic Relations				18.	.9% 🖶 De	crease in Fi	lings					
Protective Orders				3.	5% 👚 Inc	rease in Fili	าฮร					

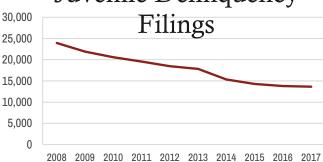
Total Juvenile Cases Filed



Juvenile Status Filings

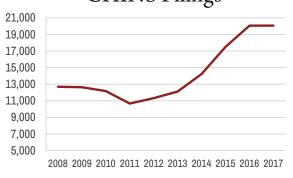
10,000 8,000 6,000 4,000 2,000 0 2008 2009 2010 2011 2012 2013 2014 2015 2016 2017

Juvenile Delinquency



	2008	2009	2010	2011	2012	2013	2014	2015	2016	2017
Delinquency	23,939	21,914	20,585	19,553	18,480	17,818	15,350	14,297	13,804	13,638
Status	5,307	4,081	4,586	4,442	4,589	3,653	3,915	4,149	3,426	3,787
		2	2008 to 201	2			2	2013 to 201	7	
Delinquency	2	22.8% ♣ Decrease in Filings 23.5% ♣ Decrease in Filings								
Status	1	13.5% ♣ Decrease in Filings 3.7% ♠ Increase in Filings								
		2008 to 2017								
Delinquency				43.0%	6 ♣ Deci	rease in F	ilings			
Status				28.6%	6 ♣ Deci	rease in F	ilings			

CHINS Filings



Termination of Parental Rights Filings



2007 2008 2009 2010 2011 2012 2013 2014 2015 20		
	2010 2011 2012 2013 20	<u> 4 2015 2016</u>

	2008	2009	2010	2011	2012	2013	2014	2015	2016	2017
CHINS	12,681	12,625	12,160	10,665	11,325	12,114	14,227	17,491	20,063	20,068
Term Parental Rights	3,485	3,378	3,502	2,718	2,222	2,355	2,648	3,121	4,284	4,8448
		4	2008 to 201	2			4	2013 to 201	7	
CHINS	1	10.7 % ♠ Increase in Filings 65.7% ♠ Increase in Filings								
Term Parental Rights	3	36.2% ♣ Decrease in Filings 105.7% ♠ Increase in Filings								gs
	2007 to 2016									
CHINS				58.39	% 1 Incr	ease in F	ilings			
Term Parental Rights				39.09	% 1 Incr	ease in F	ilings			

Juvenile

Miscellaneous Filings

20,000

15,000

10,000

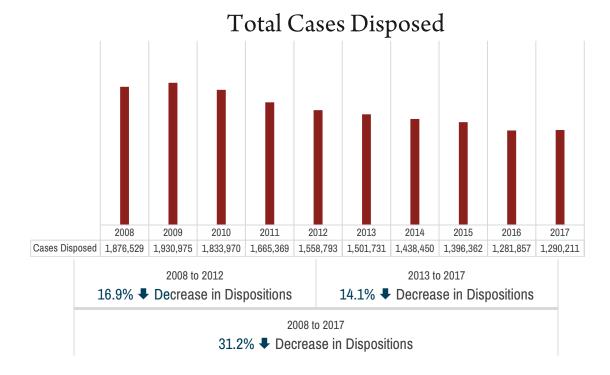
5,000 0

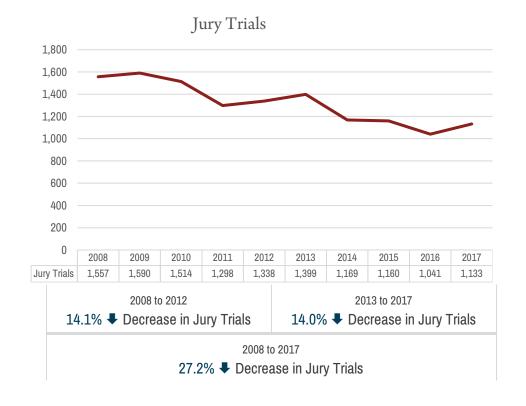
2008 2009 2010 2011 2012 2013 2014 2015 2016 2017

Juvenile Paternity Filings



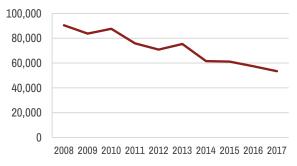
	2008	2009	2010	2011	2012	2013	2014	2015	2016	2017
Miscellaneous	13,568	16,458	12,506	11,457	12,147	12,876	12,743	13,821	14,547	15,607
Paternity	20,544	16,732	22,217	21,978	21,313	18,626	18,512	15,982	16,375	14,673
		2008 to 2012					2013 to 2017			
Miscellaneous		10.5% ♣ Decrease in Filings				21.2% ↑ Increase in Filings				
Paternity		3.7% ★ Increase in Filings 21.2% ▼ Decrease in Filings								
		2007 to 2016								
Miscellaneous		15.0% ★ Increase in Filings								
Paternity		28.6% ♣ Decrease in Filings								

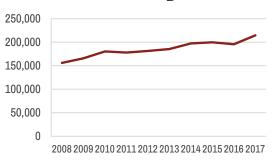




Bench Trials

Bench Dispositions

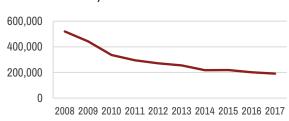


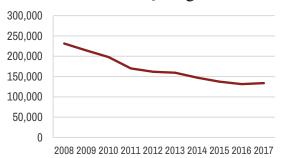


	2008 to 2012	2013 to 2017			
Bench Trials	21.6% ♣ Decrease in Bench Trials	29.1% ■ Decrease in Bench Trials			
Bench Dispositions	16.2% ♠ Increase in Bench Dispositions	15.7% ♠ Increase in Bench Dispositions			
	2008 to 2017				
Bench Trials	40.9% ♣ Decrease in Bench Trials				
Bench Dispositions	37.6% ★ Increase in Bench Dispositions				

Guilty Plea/Admissions

Default Judgments

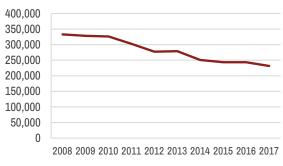


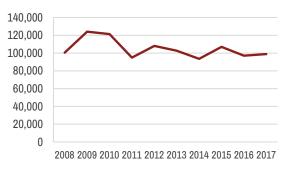


	2008 to 2012	2013 to 2017				
Guilty Plea/Admissions	47.7% ♣ Decrease in Guilty Plea/Admissions	24.9% ♣ Decrease in Guilty Plea/Admissions				
Default Judgments	43.0% ♣ Decrease in Default Judgments	16.1% ■ Decrease in Default Judgments				
	2008 t	o 2017				
Guilty Plea/Admissions	63.2% ■ Decrease in Guilty Plea/Admissions					
Default Judgments	42.1 % ♣ Decrease in Default Judgments					

Dismissals

Deferred/Diverted

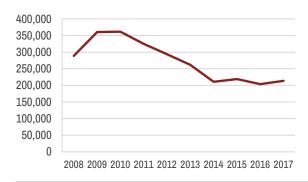


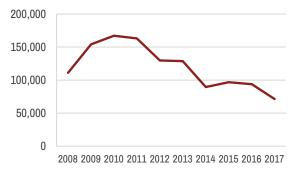


	2008 to 2012	2013 to 2017				
Dismissals	16.7% ♣ Decrease in Dismissals	16.9% ■ Decrease in Dismissals				
Deferred/Diverted	7.5% 1ncrease in Deferred/Diverted	3.5% ♣ Decrease in Deferred/Diverted				
	2008	to 2017				
Dismissals	30.4% ■ Decrease in Dismissals					
Deferred/Diverted	1.5% ■ Decrease in Deferred/Diverted					

Violations Bureau

Failure to Appear/Pay





	2008 to 2012	2013 to 2017				
Violations Bureau	1.8% ♠ Increase in Violations Bureau	18.5% ♣ Decrease in Violations Bureau				
Failure to Appear/Pay	16.8% ↑ Increase in Failure to Appear/Pay	44.6% ■ Decrease in Failure to Appear/Pay				
	2008 t	o 2017				
Violations Bureau	26.0% ♣ Decrease in Violations Bureau					
Failure to Appear/Pay	35.7% ♣ Decrease in Failure to Appear/Pay					

ADDITIONAL REPORTS

Additional Reports	153
Indiana Supreme Court Annual Report	154
Indiana Supreme Court Summary	155
Case Inventory	155
Oral Arguments Heard	155
Majority Opinions by Author and Case Type	156
Non-Majority Opinions by Author and Case Type	156
Indiana Supreme Court Cases Disposed (Details)	157
Criminal Cases	157
Civil Cases	157
Tax Cases	157
Original Actions	157
State Board of Law Examiners	157
Mandate of Funds	157
Attorney Discipline Matters	158
Judicial Discipline Matters	158
Other Cases	158
Percentage of Type Disposed	158
Court of Appeals of Indiana Annual Report	159
Court Summary	160
Average Age of Cases Pending	160
Civil and Criminal Caseload	161
Successive Petitions for Post-Conviction Relief	161
Authorization	161
Statistics Regarding Disposition of Chief Judge Matters	162
Indiana Tax Court Annual Report	164
Tax Court Summary	165
2017 Summary Information	165
Inventory by Tax Type	166
Proceedings Conducted in Counties	166

2017

INDIANA SUPREME COURT ANNUAL REPORT

For Fiscal Year 2016-2017 (July 1, 2016 – June 30, 2017)



The Supreme Court of Indiana

The Honorable Loretta H. Rush, Chief Justice
The Honorable Steven H. David, Assoc. Justice
The Honorable Mark S. Massa, Assoc. Justice
The Honorable Geoffrey G. Slaughter, Assoc. Justice
The Honorable Christopher M. Goff, Assoc. Justice

Justin P. Forkner, Chief Administrative Officer Office of Judicial Administration 251 N. Illinois St., Ste. 1600 Indianapolis, IN 46204 Phone: (317) 232-2542

courts.in.gov/supreme

Indiana Supreme Court Summary Case Inventory

	Cases Pending on JUL 1 2016	- 1111 1 2016 - 111		Cases Pending JUN 30 2017	
Criminal	83	486	484	85	
Civil	78	244	246	76	
Tax	1	6	5	2	
Original Actions	2	45	46	1	
Board of Law Examiners	-	2	1	1	
Mandate of Funds	_	2	-	2	
Attorney Discipline	57	96	93	60	
Judicial Discipline	-	4	4	-	
Total	221	885	879	227	

 $^{^{*}}$ The 2013-2014 and 2014-2015 reports erroneously included a pending attorney discipline case that was already concluded.

Oral Arguments Heard

Criminal – Before decision on transfer	10
Criminal – After transfer granted	18
Criminal - Direct Appeals	6
Civil/Tax – Before decision on transfer/review	10
Civil/Tax – After transfer/review granted	15
Civil – Direct Appeals	0
Other case types	0
Total	59

⁺ Unauthorized Practice of Law

Majority Opinions by Author and Case Type

	Rush	Rucker	David	Massa	Slaughter	Entire Court	Total
Civil Transfer	7	3	4	4	4	2	24
Criminal Direct Appeal	1	1	1	1		-	4
Criminal Transfer	5	5	6	4	1	8	29
Tax Review	-	-	-	-	-	-	-
Rehearing	-		-	-	-	1	1
Original Action	-	-	-	-	-	1	1
Attorney Discipline	-	-	-	-	-	11	11
Judicial Discipline	-	-	-	-	-	3	3
Total	13	9	11	9	5	26	73

Non-Majority Opinions by Author and Case Type

	Rush	Rucker	David	Massa	Slaughter	Total
Concurring	-	2	-	1	-	3
Dissenting	-	1	5	-	1	7
Concur in Part / Dissent in Part	-	1	2	-	1	4
Recusal	-	-	-	-	-	-
Total	0	4	7	1	5	14

Indiana Supreme Court Cases Disposed (Details)

Criminal Cases

Opinions on direct appeals	4
Opinions on petitions to transfer	29
Opinions on rehearing	1
Orders on rehearing	2
Petitions to transfer denied, dismissed, or appeal remanded by order	446
Petitions to transfer granted and remanded by order	1
Other opinions and dispositions	1
Total	484

Civil Cases

Opinions on petitions to transfer	24
Orders on rehearing	3
Petitions to transfer denied, dismissed or appeal remanded by order	217
Other opinions and dispositions	2
Total	246

Tax Cases

Dispositive orders on Tax Court petitions for review	5
Total	5

Original Actions

Opinions issued	1
Disposed of without opinion	45
Total	46

State Board of Law Examiners

Petitions for review	1
Total	1

Mandate of Funds

Mandate of Funds	2
Total	2

Attorney Discipline Matters

Attorney Discipline Matters	93
Total	93

Other Cases

Opinions and published orders		
Other dispositions	1	
Total	1	

Judicial Discipline Matters

Opinions and published orders Other dispositions	0
Total	4

Percentage of Type Disposed

Criminal	484	55%
Civil	246	28%
Original Actions	46	5%
Attorney Discipline	93	11%
All other Case types	10	1%
Judicial Discipline	4	.45%
Mandate of Funds	2	.23%
Board of Law Examiners	1	.11%
Other	1	.11%
Total	887	100%

2017

COURT OF APPEALS OF INDIANA ANNUAL REPORT

"To serve all people by providing equal justice under law"



First District

Judge John G. Baker, Presiding Judge Judge Edward W. Najam, Jr. Judge L. Mark Bailey

Second District

Judge Robert R. Altice, Jr., Presiding Judge Judge James S. Kirsch Judge Cale J. Bradford

Larry Morris Court of Appeals of Indiana

courts.in.gov/appeals

Third District

Judge Paul D. Mathias, Presiding Judge Judge Terry A. Crone Judge Elizabeth F. Tavitas

Fourth District

Judge Melissa S. May, Presiding Judge Judge Patricia A. Riley Judge Rudolph R. Pyle III

Fifth District

Judge Nancy H. Vaidik, Chief Judge Judge Margret G. Robb Judge Elaine B. Brown

Court Summary

	Criminal	Post-Conviction	Civil	Expedite	Other	Total
Cases Pending 12/31/2016	133	13	95	6	33	280
Cases Fully-Briefed Received	1,131	99	551	26	255	2,062
Geographic District One	325	25	212	0	83	645
Geographic District Two	520	35	193	26	110	884
Geographic District Three	286	39	146	0	62	533
Cases Disposed	1,170	98	567	29	263	2,127
By Majority Opinion	1,168	98	561	29	263	2,119
By Order	2	0	6	0	0	8
Net Increase/Decrease	(39)	1	(16)	(3)	(8)	(65)
Cases Pending 12/31/2017	94	14	79	3	25	215
Cases Affirmed	999	84	371	24	233	1,711
Cases Affirmed Percent	85.5%	85.7%	66.1%	82.8%	88.6%	80.7%
Cases Reversed	150	11	181	5	27	374
Cases Reversed Percent	12.8%	11.2%	32.3%	17.2%	10.3%	17.6%
Cases Remanded	19	3	9	0	3	34
Cases Remanded Percent	1.6%	3.1%	1.6%	0.0%	1.1%	1.6%
Oral Arguments Heard	18	1	51	1	2	73

Average Age of Cases Pending

12/31/2016 1.5 months 12/31/2017 1.7 months

Civil and Criminal Caseload

	Total		Criminal		Civil		Other	
Year	Filed	Disposed	Filed	Disposed	Filed	Disposed	Filed	Disposed
2013	3,931	3,362	2,107	1,843	1,134	980	690	539
2014	3,413	3,383	1,818	1,823	1,049	1,002	546	558
2015	3,267	2,920	1,838	1,637	1,048	976	381	307
2016	3,136	3,047	1,757	1,728	979	949	400	370
2017	3,306	3,243	1,870	1,807	968	961	468	419

^{*} Total caseload is defined by the National Center for State Courts in "Appellate Court Tools" as all appellate cases that have been disposed of in a year. A case is an appellate case when a notice of appeal is filed, when a petition for a permissive interlocutory appeal is filed, or when a petition requesting permission to file a successive petition for post-conviction relief is filed.

Successive Petitions for Post-Conviction Relief

Pending 12/31/2016	12
Petitions Filed	155
Total	167

Authorization

Petitions Authorized to be Filed in Trial Court for Hearing	14
Petitions Not Authorized to be Filed in Trial Court for Hearing ("No Merit")	139
Petitions Pending	14
Total	167

Statistics Regarding Disposition of Chief Judge Matters

Total Number of Motions, Petitions for Time, Misc. Motions Received	6,841
January 1, 2017 - December 31, 2017	
Orders Granting Petitions to File Belated Notice of Appeal	36
Orders Denying Petitions to File Belated Notice of Appeal	18
Orders Granting Pre-Appeal Conferences	0
Orders Denying Pre-Appeal Conferences	2
Orders with Instructions from Pre-Appeal Conference	0
Orders Granting Permissive Interlocutory Appeals	65
Orders Denying Permissive Interlocutory Appeals	115
Orders Granting Successive Petitions for Post-Conviction Relief	14
Orders Denying Successive Petitions for Post-Conviction Relief	139
Orders Granting Consolidations of Appeals	58
Orders Denying Consolidations of Appeals	6
Orders Granting Petitions to Amend Brief	111
Orders Denying Petitions to Amend Brief	10
Orders Granting Withdrawals of Record	268
Orders Denying Withdrawals of Record	45
Miscellaneous Orders	3,322
Time Grants	
Petitions for Time to File Record Granted	251
Petitions for Time to File Record Denied	8
Petitions for Time to File Appellant's Brief Granted	996
Petitions for Time to File Appellant's Brief Denied	45
Petitions for Time to File Appellee's Brief Granted	391
Petitions for Time to File Appellee's Brief Denied	7
Petitions for Time to File Appellant's Reply Brief Granted	129
Petitions for Time to File Appellant's Reply Brief Denied	3
Oral Argument Action	•
Orders Setting Oral Arguments	108

Orders Denying Petitions for Oral Arguments	70
Dismissals	
Orders Granting Appellant's Motions to Dismiss	235
Orders Denying Appellant's Motions to Dismiss	21
Orders Granting Appellee's Motions to Dismiss	138
Orders Denying Appellee's Motions to Dismiss	58
Court-Directed Orders of Dismissal	436
Rehearings	
Petitions for Rehearing Granted without Opinion	0
Petitions for Rehearing Denied without Opinion	176
Petitions for Rehearing Granted with Opinion	23
Petitions for Rehearing Denied with Opinion	0
Total	7,304

2017

INDIANA TAX COURT ANNUAL REPORT



The Honorable Martha Blood Wentworth

Karyn Graves, Administrator Indiana Tax Court

courts.in.gov/tax

Tax Court Summary 2017 Summary Information

Total Cases Pending 12/31/16	101
Total Cases Filed in 2017	22
Total Cases Disposed	106
Total Cases Pending 12/31/2017	17
Written Decisions	
Final Decisions	23
Interim Decisions	3
Total	26
Cases Disposed	
Indiana Department of Revenue	91
Indiana Board of Tax Review	15
Department of Local Government Finance	0
Total	106

Inventory by Tax Type

Sales & Use	7
Adjusted Gross Income	5
Real Property	5
Total	17

Proceedings Conducted in Counties

Allen	2
Marion	13
Monroe	2
St. Joseph	1
Total	18

INDIANA SUPREME COURT



OFFICE OF JUDICIAL ADMINISTRATION

251 North Illinois Street, Suite 1600 Indianapolis, Indiana 46204 (317) 234-2542

COURTS.IN.GOV



On the cover: The DeKalb County Courthouse, which was dedicated on June 18, 1914. Front cover photo courtesy of Dru Marks.