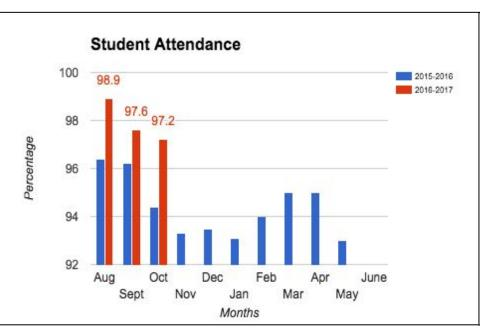
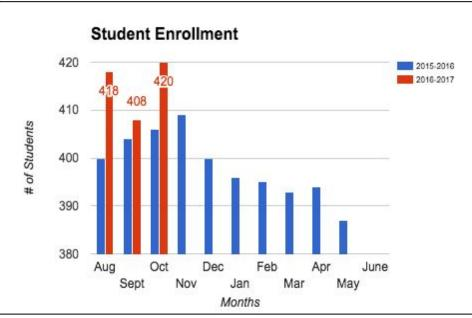
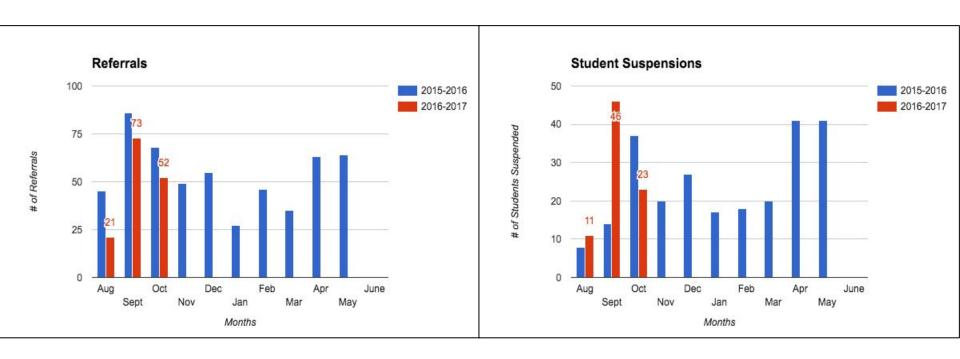


Data Dashboard Summary - Student Attendance, Enrollment





Data Dashboard Summary - Behavior



Data Dashboard Summary - Student Performance ELA

	EL A	Measure/Da	schoo (RIT Sco	Company of the Compan	Norm (RIT Score)	Projected Growth (RIT Score)
ELA SMART Goal		NWEA (Fall)	181	190	190	
Mor	nitoring	NWEA (Winter)			196	188
		NWEA (Spring)			200	
	300	nglish/Languag	pe Arts SMART G District	oal Monitoring orm Projec	ted Gro	
	250					
Score	200	190		196	_	200
Average RIT Score	150	181				
Avers	100 —					
	50					

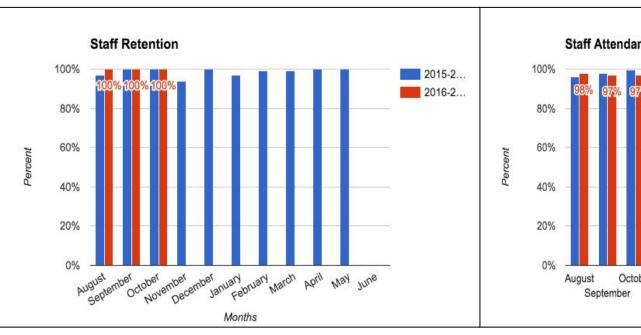
Glenwood NWEA Fall	Reading													
Category	K	1	2	3	4	5	6	7	8					
School (Mean) RIT Score	134	155	175	179	191	193	198	208	206					
District (Mean) RIT Score	141	162	178	188	198	205	208	212	216					
Norm (Mean) RIT Score	141	161	175	188	198	206	211	214	217					
Projected Growth	9	9	7	7	5	4	4	2	3					
Projected Growth RIT Score	143	164	182	186	196	197	202	210	209					

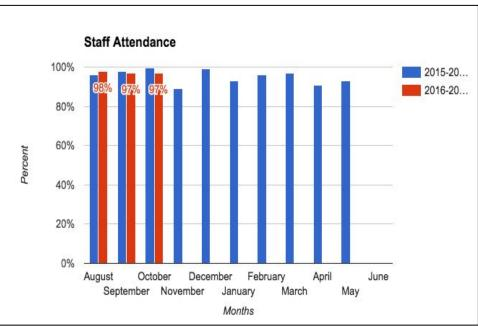
Data Dashboard Summary - Student Performance Math



			A	1-14										
Glenwood NWEA Fall	Mathematics													
Category	K	1	2	3	4	5	6	7	8					
School (Mean) RIT Score	132	157	177	182	193	198	204	213	215					
District (Mean) RIT Score	139	162	180	188	200	209	213	221	226					
Norm (Mean) RIT Score	140	162	177	190	202	211	218	223	226					
Projected Growth	10	9	7	6	5	5	4	3	2					
Projected Growth RIT Score	142	166	184	188	198	203	208	216	217					

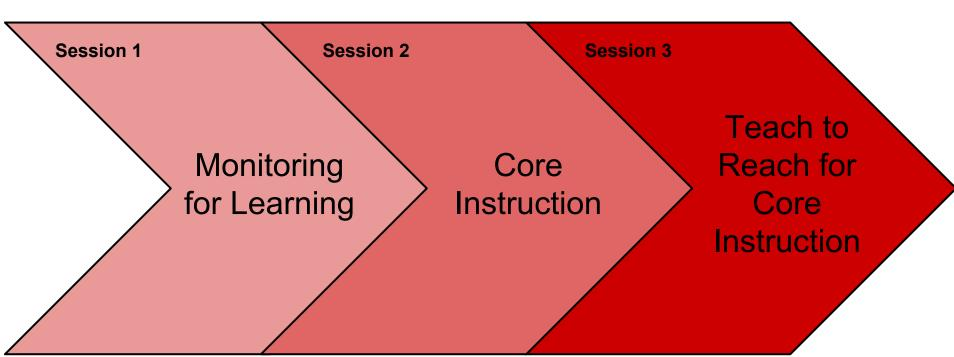
Data Dashboard Summary - Staff Retention, Staff Attendance





Data Dashboard Summary - Professional Development





Goal Update - Effective turnaround school leadership

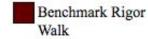
Goal: School leadership will focus on research-based instructional strategies with fidelity to improve classroom instruction and student outcomes.

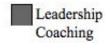
Intervention: Weekly principal meetings with the Office of Transformational Support (OTS) defining barriers to success and problem solving to remove them. Additionally, biweekly instructional coaching sessions for both principal and instructional coaches facilitated through Learning Sciences International (LSI).

Glenwood LSI Support Calendar

	August 2016								September 2016								October 2016						
S	M	T	W	T	F	S	S	M	T	W	T	F	S	S	M	T	W	T	F	S			
	1	2	3	4	5	6					1	2	3							1			
7	8	9	10	11	12	13	4	5	6	7	8	9	10	2	3	4	5	6	7	8			
14	15	16	17	18	19	20	11	12	13	14	15	16	17	9	10	11	12	13	14	15			
21	22	23	24	25	26	27	18	19	20	21	22	23	24	16	17	18	19	20	21	22			
28	29	30	31				25	26	27	28	29	30		23	24	25	26	27	28	29			
							2		8		9			30	31				è				

Teacher PD

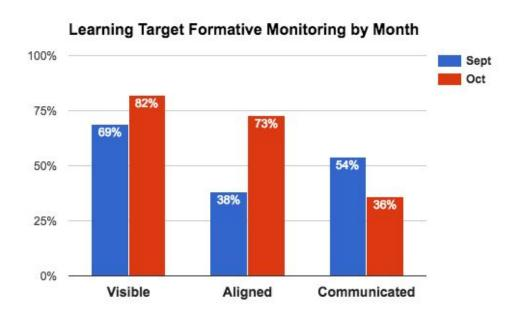




Goal Update - Effective Instruction that meets the needs of all students and is aligned with state standards

Goal: 100% of Glenwood teachers: 1) have daily visible learning targets that are specific and aligned to standards, 2) have learning tasks aligned to learning targets, 3) effectively communicate the learning target to students.

Intervention: Learning Sciences International professional development followed by tight cycles of formative and summative monitoring that drive individual teacher support.



Goal Update - Using data to differentiate instruction and provide interventions

Goal: NWEA data utilized in all grades K-8 to drive Tier I small group instruction for remediation, enrichment and Tier II interventions.

<u>Intervention</u>: NWEA and intervention training paired with cyclical teacher training and support provided by district data coach and school-based instructional coaches.









Community and Stakeholder Input and Engagement





