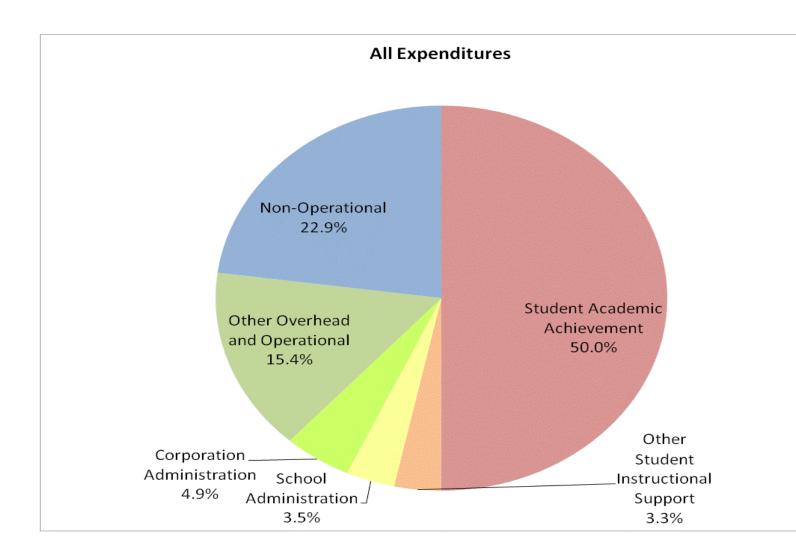
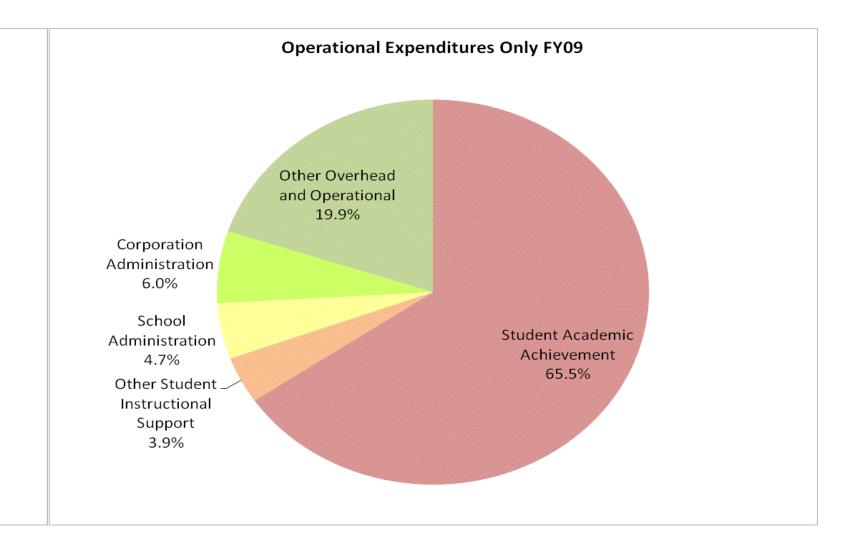
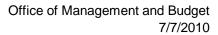
Student Instructional Cate
Student Academic Achieve
Student Instructional Su
Overhead and Operat
Nonoperat
Grand

Student Instructional Expenditures (Academic Achievement plus Sup



		FY99 % of Total		FY06 % of Total		FY08 % of Total		FY09 % of Total
ategory	FY 1999	Exp	FY 2006	Ехр	FY 2008	Ехр	FY 2009	Ехр
vement	\$13,933,445	57.4%	\$16,486,949	59.5%	\$17,449,992	57.9%	\$17,248,149	50.0%
Support	\$1,730,645	7.1%	\$1,778,892	6.4%	\$2,030,057	6.7%	\$2,354,174	6.8%
rational	\$5,256,720	21.7%	\$5,903,587	21.3%	\$6,463,615	21.4%	\$6,985,813	20.3%
rational	\$3,351,706	13.8%	\$3,524,934	12.7%	\$4,208,794	14.0%	\$7,892,245	22.9%
nd Total	\$24,272,516		\$27,694,364		\$30,152,458	25%	\$34,480,380	
								-
		FY1999		FY2006		FY2008		FY2009
upport)		64.5%		66.0%		64.6%		56.9%





Student Instructional Category	Account
Student Academic Achievement	
	11050 Regular Programs; Full Day Kindergarten
	11100 Regular Programs; Elementary
	11200 Regular Programs; Middle/Junior High
	11300 Regular Programs; High School 11250 Regular Programs; High School, Academic Henere Diploma
	11350 Regular Programs; High School; Academic Honors Diploma 11355 Regular Programs; High School; Academic Honors High Ability Student Programs
	11450 Vocational Education; Consumer and Homemaking
	11480 Vocational Education; Industrial Education A
	11490 Vocational Education; Industrial Education B
	11590 Other Vocational Education Programs
	12110 Gifted And Talented; Gifted and Talented
	12210 Mental Disabilities; Mild Mental Disabilities
	12220 Mental Disabilities; Moderate Mental Disabilities
	12230 Mental Disabilities; Severe Mental Disabilities
	12310 Physical Impairment; Orthopedic Impairment
	12320 Physical Impairment; Multiple Disabilities
	12330 Physical Impairment; Visual Impairment
	12340 Physical Impairment; Hearing Impairment
	12350 Physical Impairment; Homebound
	12410 Emotional Disabilities; Emotional Disabilities; Full Time 12420 Emotional Disabilities; Emotional Disabilities; All Others
	12420 Enfotional Disabilities, Enfotional Disabilities, An Others 12510 Culturally Different; Communication Disorders
	12520 Culturally Different; Compensatory
	12610 Learning Disability
	12710 Equal Opportunity At Risk
	12810 Special Education Preschool
	12900 Other Special Programs
	13300 Adult/Continuing Education Programs; Occupational Programs
	13600 Adult/Continuing Education Programs; Special Interest Programs
	14100 Summer School Programs; Elementary
	14200 Summer School Programs; Middle/Junior High School
	14300 Summer School Programs; High School
	16100 Remediation Testing
	16200 Preventive Remediation 17400 Revenues to Other Covernmental Unite Within States, Joint Services and Supply Special Education
	17400 Payments to Other Governmental Units Within State; Joint Services and Supply; Special Education 17900 Payments to Other Governmental Units Within State; Other
	22110 Improvement of Instruction; Service Area Direction
	22120 Improvement of Instruction; Instruction and Curriculum Development
	22130 Improvement of Instruction; Instructional Staff Training
	22190 Improvement of Instruction; Other Improvement of Instructional Services
	22220 Library/Media Services; School Library
	22230 Library/Media Services; Audiovisual
	22250 Library/Media Services; Computer Assisted Instruction Services
	22290 Library/Media Services; Other Educational Media Services
	22310 Instruction, Related Technology; Technology Service Supervision and Administration
	22340 Instruction, Related Technology; Systems Application Development
	22350 Instruction, Related Technology; Systems Operations
	22360 Instruction, Related Technology; Network Support 22370 Instruction, Related Technology; Hardware Maintenance and Support
	22370 Instruction, Related Technology; Professional Development for Instruction, Focused Technology Personnel
	25520 Textbooks for Rent or Resale; Textbooks, Workbooks, and Repairs
	25560 Textbooks for Rent or Resale; Textbooks and Workbooks
	26497 2007 Account Code - Teachers Retirement Fund
	60400 Nonprogramed Charges; FICA Transfers; Coops
	60500 Nonprogramed Charges; Debt Service TBR ; Transfers ECA Only
Student Academic Achievement Total	
Student Instructional Support	
	21110 Attendance and Social Work Services; Service Area Direction

21120 Attendance and Social Work Services; Attendance Services

21130 Attendance and Social Work Services; Social Work Services

21190 Attendance and Social Work Services; Other Attendance and Social Work Services

21220 Guidance Services; Counseling Services

21320 Health Services; Medical Services

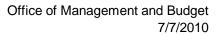
21330 Health Services; Dental Services 21340 Health Services; Nurse Services

21390 Health Services; Other Health Services

21420 Psychological Testing

21520 Speech Pathology and Audiology Services; Speech Pathology Services

FY 1999	FY 2006	FY 2008	FY 2009	10 Year Increase	3 Year Increase	1 Year Increase
\$0	\$0	\$543,716	\$790,446			45%
\$3,893,681	\$4,197,153	\$4,812,502	\$5,145,970	32%	23%	7%
\$1,995,547	\$2,124,987	\$2,442,018	\$2,826,616	42%	33%	16%
\$2,220,670	\$2,547,990	\$3,049,248	\$3,500,677	58%	37%	15%
\$43,200	\$0	\$0	\$0	-100%		
\$0	\$0	\$78,353	\$83,732		4404	7%
\$110,421	\$126,484	\$160,161	\$178,870	62%	41%	12%
\$35,722	\$38,080	\$47,061	\$55,153	54%	45%	17%
\$34,639	\$37,844	\$49,182	\$77,384	123%	104%	57%
\$59,952	\$1,032	\$2,037	\$1,034	-98%	0%	-49%
\$47,858	\$46,779 \$220,625	\$35,247	\$42,302	-12%	-10%	20%
\$249,582 \$205,114	\$239,625 \$282,123	\$303,292 \$360,945	\$413,256	66% 69%	72% 23%	36% -4%
\$205,114	\$388	\$360,945 \$2,068	\$346,800 \$5,887	> 500%	> 500%	-4 % 185%
\$70,748	\$94,683	\$83,875	\$84,522	2 500 % 19%	-11%	1%
\$111,942	\$7,027	\$03,873 \$21,261	\$23,305	-79%	232%	10%
\$2,551	\$7,193	\$200	پ 23,303 \$0	-100%	-100%	-100%
\$6,852	\$9,185	\$10,976	\$13,401	96%	46%	22%
\$28,486	\$7,799	\$19,480	\$27,182	-5%	249%	40%
\$134,940	\$127,473	\$131,546	\$153,902		21%	17%
\$40,482	\$96,436	\$112,184	\$142,262		48%	27%
\$11,213	\$36,055	\$45,079	\$46,717	317%	30%	4%
\$81,725	\$17,103	\$24,837	\$30,530	-63%	79%	23%
\$210,056	\$426,873	\$515,747	\$589,235	181%	38%	14%
\$156,464	\$128,685	\$229,434	\$248,853	59%	93%	8%
\$94,364	\$101,457	\$111,148	\$133,514	41%	32%	20%
\$34,929	\$28,428	\$56,774	\$50,018	43%	76%	-12%
\$40,835	\$24,763	\$28,188	\$33,840	-17%	37%	20%
\$396	\$0	\$0	\$0	-100%		
\$38,917	\$9,211	\$32,078	\$16,666	-57%	81%	-48%
\$24,634	\$5,469	\$14,598	\$9,629	-61%	76%	-34%
\$137,163	\$47,005	\$68,865	\$48,920	-64%	4%	-29%
\$73,456	\$63,815	\$86,956	\$93,801	28%	47%	8%
\$71,518	\$47,895	\$51,540	\$61,017	-15%	27%	18%
\$290,880	\$381,363	\$402,686	\$365,708	26%	-4%	-9%
\$3,655	\$49,233	\$54,183	\$58,398	> 500%	19%	8%
\$7,601	\$0	\$7,487	\$244	-97%		-97%
\$8,834	\$55,692	\$50,246	\$76,306	> 500%	37%	52%
\$20,740	\$13,833	\$49,682	\$98,349	374%	> 500%	98%
\$34,689	\$128,161	\$168,685	\$190,536	449%	49%	13%
\$125,206	\$97,292	\$129,199	\$155,272	24%	60%	20%
\$170,814	\$122,170	\$125,094	\$143,220	-16%	17%	14%
\$75,103	\$0	\$130,584	\$95,010	27%		-27%
\$41,624	\$16,988	\$23,796	\$36,879	-11%	117%	55%
\$0	\$30,140	\$28,207	\$38,048		26%	35%
\$0	\$0	\$0	\$13,916			
\$0	\$0	\$0	\$1,399			
\$0	\$639,733	\$505,880	\$550		-100%	-100%
\$0	\$0	\$43,192	\$322,105			> 500%
\$0	\$0	\$6,248	\$20,560			229%
\$261,539	\$247,435	\$254,775	\$306,193	17%	24%	20%
\$858	\$0	\$0	\$0	-100%		
\$440,664	\$646,837	\$344,885	\$0			
\$7,980	\$0	\$0	\$0	-100%		
\$0	\$0	\$0	\$50,017			
\$11,759,018	\$13,357,916	\$15,855,425	\$17,248,149	47%	29%	9%
\$0	\$0	\$3,449	\$619			-82%
\$537	\$0	\$0	\$0	-100%		
\$9,409	\$5,490	\$2,797	\$5,077	-46%	-8%	81%
\$4,913	\$0	\$0	\$0	-100%		
\$172,173	\$232,994	\$362,051	\$363,657	111%	56%	0%
\$520	\$360	\$1,267	\$520	0%	44%	-59%
\$624	\$2,640	\$800	\$1,026	64%	-61%	28%
\$113,706	\$29,027	\$35,798	\$37,135	-67%	28%	4%
\$19,863	\$0	\$8,595	\$19,461	-2%		126%
\$109,640	\$119,201	\$175,862	\$205,231	87%	72%	17%
\$102,396	\$89,602	\$90,236	\$119,669	17%	34%	33%



Student Instructional Category	Account
	21890 Special Education Administration; Other Special Education Administration
	21990 Other Support Services, Students; Other Student Services
	24100 Office of The Principal 24900 Other Support Services, School Administration
Student Instructional Support Total	24900 Other Support Services, School Administration
Student instructional Support Total	
Overhead and Operational	
	23110 Board of Education; Service Area Direction
	23150 Board of Education; Legal Services
	23160 Board of Education; Promotion Expenses
	23190 Board of Education; Other Governing Body Services
	23210 Executive Administration; Office of The Superintendent
	23220 Executive Administration; Community Relations
	23290 Executive Administration; Other Executive Administration Services
	25110 Fiscal Services; Office of The Business Manager
	25120 Fiscal Services; Service Area Direction
	25191 Other Fiscal Services; Refund of Revenue
	25192 Other Fiscal Services; Petty Cash 25193 Other Fiscal Services; Printed Forms
	25195 Other Fiscal Services; Bank Account Service Charge
	25195 Other Fiscal Services; Cash Change
	25199 Other Fiscal Services; Other
	25300 Printing, Publishing, and Duplicating Services
	25740 Personnel Services; Noninstructional Personnel Training
	25750 Personnel Services; Health Services
	25790 Personnal Services; Other Professional Services
	25810 Administrative Technology Services; Technology Services Supervison And Administration
	25840 Administrative Technology Services; Systems Operations
	25860 Administrative Technology Services; Hardware Maintenance And Support
	25870 Administrative Technology Services; Professional Development Costs For Administrative Technology Personnel
	25890 Other Technology Services 25990 Other Support Services, Central
	26200 Operation and Maintenance of Plant Services; Maintenance of Buildings
	26300 Operation and Maintenance of Plant Services; Maintenance of Grounds
	26400 Operation and Maintenance of Plant Services; Maintenance of Equipment
	26495 2007 Account Code - Support Services, Central ; Other Staff Services ; Official Bonds
	26499 2007 Account Code - Other
	26500 Operation and Maintenance of Plant Services; Vehicle Maintenance (not buses)
	26600 Operation and Maintenance of Plant Services; Security Services
	26700 Operation and Maintenance of Plant Services; Insurance
	26800 Operation and Maintenance of Plant Services; Other Operation and Maintenance of Plant
	27010 Student Transportation; Service Area Direction 27100 Student Transportation; Vehicle Operation
	27100 Student Transportation; Venicle Operation 27200 Student Transportation; Monitoring Services
	27300 Student Transportation; Vehicle Servicing and Maintenance
	27400 Student Transportation; Purchase of School Buses
	27500 Student Transportation; Insurance on Buses
	27700 Student Transportation; Contracted Transportation Services
	27900 Student Transportation; Other Student Transportation Services
	31100 Food Services Operations; Service Area Direction
	31200 Food Services Operations; Food Preparation and Dispensing
	31400 Food Services Operations; Food Purchases
Overhead and Oneretional Tatal	31900 Other Food Services
Overhead and Operational Total	
Nonoperational	
	33200 Community Recreation

33200 Community Recreation

33400 Athletic Coaches

33910 High School Band Uniforms

33990 Other Community Services; Other

41000 Facilities Acquisition and Construction; Land Acquisition and Development

43000 Facilities Acquisition and Construction; Professional Services

45100 Building Acquisition, Construction and Improvements

45200 Building Acquisition, Construction and Improvement; Energy Savings Contracts

45300 Building Acquisition, Construction and Improvement; Skilled Craft Employees

45400 Building Acquisition, Construction and Improvement; Sports Facilities

45500 Facilities Acquisition and Construction; Rent of Buildings, Facilities, and Equipment

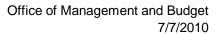
46000 Facilities Acquisition and Construction; Purchase of Moveable Equipment

47000 Facilities Acquisition and Construction; Purchase of Mobile or Fixed Equipment

49000 Facilities Acquisition and Construction; Other Facilities Acquisition and Construction

51100 Debt Services; Principal on Debt; Bonds

1 Year Increase 21%	3 Year Increase 38%	10 Year Increase 92%	FY 2009 \$248,376	FY 2008 \$204,556	FY 2006 \$180,190	FY 1999 \$129,439
> 500%			\$152,900	\$550	\$0	\$0
27%	65%	55%	\$1,192,862	\$936,543	\$721,089	\$769,325
19%	14%	451%	\$7,641	\$6,417	\$6,676	\$1,387
29%	70%	64%	\$2,354,174	\$1,828,921	\$1,387,267	\$1,433,932
5%	9%	9%	\$10,915	\$10,442	\$10,000	\$10,000
> 500%	17%	176%	\$4,911	\$736	\$4,196	\$1,780
151%	82%	196%	\$5,703	\$2,275	\$3,131	\$1,925
87%	89%	40%	\$28,954	\$15,446	\$15,334	\$20,642
22%	53%	88%	\$263,545	\$216,383	\$172,324	\$140,417
200/	400/	-100%	\$0 \$457.255	\$0 \$124 244	\$0 \$140.012	\$25,760
20% -13%	42% 22%	-7% 9%	\$157,355 \$111,852	\$131,241 \$127,969	\$110,613 \$91,510	\$169,634 \$102,968
-13 //	24%	68%	\$104,616	\$91,892	\$84,065	\$62,419
12%	7%	109%	\$539,347	\$480,722	\$504,695	\$258,453
-14%	-38%	-68%	\$154	\$178	\$247	\$484
-12%	22%	-44%	\$8,002	\$9,090	\$6,560	\$14,232
54%	100%	36%	\$11,107	\$7,203	\$5,566	\$8,155
0%	0%	17%	\$1,750	\$1,750	\$1,750	\$1,500
			\$503	\$0 \$0	\$0 \$0	\$0 \$0
	-100%		\$15,000	\$0 \$0	\$0 \$140	\$0 \$0
14%	-100%	103%	\$0 \$2,744	۵۵ \$2,402	\$149 \$2,412	\$0 \$1,351
77%	1470	10370	\$94,008	\$53,130	¢2,412 \$0	\$0
130%			\$77,306	\$33,609	\$0	\$0
-95%			\$394	\$8,069	\$0	\$0
288%			\$209,352	\$53,905	\$0	\$0
-100%			\$0	\$1,000	\$0	\$0
88%	160%	76%	\$36,025	\$19,178	\$13,858	\$20,481
100	000/	-100%	\$0	\$0	\$0	\$4,784
13%	26% -38%	51% -55%	\$2,295,977	\$2,036,220 \$38,266	\$1,821,967 \$22,548	\$1,516,484 \$46,093
-46% -12%	-3%	-23%	\$20,659 \$194,320	\$30,200 \$221,302	\$33,548 \$199,379	\$252,971
127	070	2070	\$0	\$400	\$400	\$732
			\$0	\$1,252	\$1,591	\$18,415
-38%	-66%	14%	\$15,274	\$24,677	\$45,291	\$13,437
217%	244%	127%	\$41,950	\$13,234	\$12,181	\$18,510
-20%	-36%	0%	\$191,855	\$238,559	\$301,393	\$191,315
0.50	4407	-100%	\$0	\$0	\$0	\$34,940
-35%	-41%	-37%	\$32,394	\$49,570	\$55,260 \$75,208	\$51,572
27% -35%	102% -55%	97% -35%	\$152,174 \$24,972	\$119,900 \$38,249	\$75,228 \$55,742	\$77,433 \$38,376
-6%	-55 %	37%	\$24,972 \$116,854	\$36,249 \$124,681	\$100,242	\$85,335
18%	471%	> 500%	\$215,222	\$183,161	\$37,700	\$34,166
-1%	-13%	-90%	\$1,052	\$1,059	\$1,215	\$10,066
7%	15%	-11%	\$592,547	\$554,399	\$515,262	\$667,218
-44%	-34%	-44%	\$11,977	\$21,283	\$18,279	\$21,545
6%	22%	> 500%	\$1,227,548	\$1,156,995	\$1,002,691	\$41,830
8%	17%	-60%	\$167,493	\$154,972	\$143,116	\$413,930
	-100%	-100% -100%	\$0 \$0	\$0 \$0	\$13,861 \$6,774	\$420,735
12%	-100% 28%	43%	\$6,985,813	\$6,244,799	\$6,774 \$5,467,530	\$89,144 \$4,889,232
12/0	20 /0	+J /0	φ0,90 3 ,013	Φ 0, Ζ 44,733	φ 3, 407,330	φ 4 ,009,232
-100%	-100%	-100%	\$0	\$9,303	\$6,715	\$6,632
19%	24%	53%	\$91,682	\$77,091	\$73,916	\$59,891
		-100%	\$0	\$0	\$0	\$4,284
12%	51%	33%	\$107,368	\$96,024	\$70,956	\$80,817
-10%	44%	_	\$11,315	\$12,552	\$7,871	\$0
106%	14%	149%	\$140,607	\$68,147	\$123,390	\$56,407
365%	> 500%	> 500%	\$4,103,462	\$882,803	\$111,777	\$21,187
	-100%	4000/	\$0 \$0	\$0 \$0	\$181,428 \$0	\$0 \$242,925
> 500%	37%	-100%	ەت \$33,399	۵۵ \$3,244	پ و \$24,340	۶242,925 \$0
-50%	-45%	-3%	\$24,000	\$3,244 \$47,715	\$43,384	\$0 \$24,626
53%	10/0	0,0	\$26,690	\$17,466	\$0	\$0
	36%	-52%	\$160,096	\$113,985	\$117,491	\$331,145
40%	0070	01/0	+ ,	+ ,	+ ,	
40% -79% 82%	-41% 115%	-58%	\$90,248 \$236,124	\$426,454 \$130,000	\$154,224 \$110,000	\$215,334 \$0



Student Instructional Category	Account 52100 Debt Services; Interest on Debt; Bonds 52200 Debt Services; Interest on Debt; Temporary Loans 53100 Debt Services; Lease Rental; Buildings ; Principal 53150 Debt Services; Lease Rental; Buildings ; Interest 54200 Common School Fund; Principal 54250 Common School Fund; Interest
Nonoperational Total	
Prorated By Fund	26491 2007 Account Code - PERF 26492 2007 Account Code - Social Security 26494 2007 Account Code - Group Insurance 26496 2007 Account Code - Unemployment Compensation 26498 2007 Account Code - Severance / Early Retirement Pay
Prorated By Fund Total	

FY 1999 \$0 \$0 \$2,065,000	FY 2006 \$110,942 \$63,041 \$2,065,000	FY 2008 \$101,738 \$20,021 \$1,695,449	FY 2009 \$0 \$22,956 \$2,364,949	10 Year Increase	3 Year Increase -100% -64% 15%	1 Year Increase -100% 15% 39%
\$0 \$224,192 \$0	\$0 \$230,899 \$0	\$369,551 \$108,848 \$9,251	\$369,551 \$109,800 -\$2	-51%	-52%	0% 1% -100%
\$3,332,442	\$3,495,373	\$4,189,641	\$7,892,245	137%	126%	88%
\$147,418 \$957,925 \$1,512,898 \$6,110 \$222,542	\$97,216 \$1,000,049 \$2,638,189 \$8,402 \$242,421	\$46,058 \$510,823 \$1,357,741 \$9,012 \$110,040	\$0 \$0 \$0 \$0 \$0			
\$233,543 \$2,857,893	\$242,421 \$3,986,278	\$110,040 \$2,033,673	\$0 \$0			

