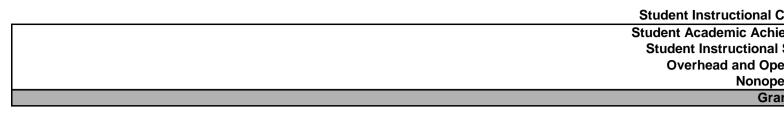
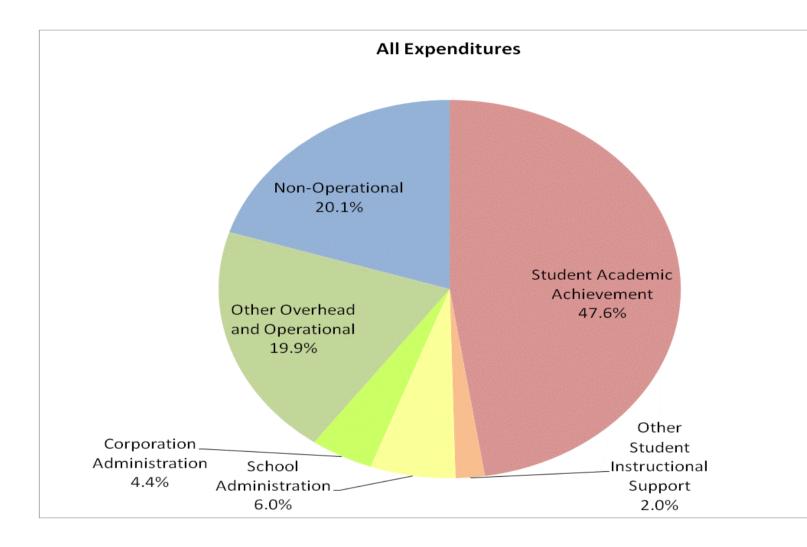
Union-North United School Corp (7215)

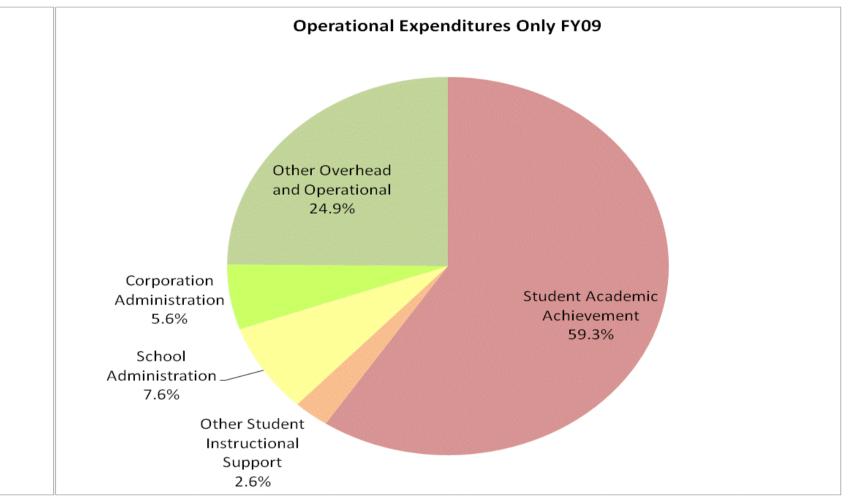


Student Instructional Expenditures (Academic Achievement plus



## School Corporation Expenditures by Expenditure Type Biannual Financial Report Data Union-North United School Corp (7215)

	F	Y99 % of Total	I	FY06 % of Total	F	Y08 % of Total		FY09 % of Total
I Category	FY 1999	Ехр	FY 2006	Ехр	FY 2008	Ехр	FY 2009	Ехр
hievement	\$4,770,402	52.6%	\$5,995,979	56.8%	\$6,353,318	49.6%	\$6,290,911	47.6%
al Support	\$676,750	7.5%	\$865,313	8.2%	\$894,857	7.0%	\$1,059,597	8.0%
perational	\$1,937,930	21.4%	\$2,573,014	24.4%	\$3,274,267	25.6%	\$3,214,946	24.3%
perational	\$1,679,509	18.5%	\$1,114,880	10.6%	\$2,290,830	17.9%	\$2,662,473	20.1%
irand Total	\$9,064,591		\$10,549,186		\$12,813,273	25%	\$13,227,928	
		FY1999		FY2006		FY2008		FY2009
s Support)		60.1%		65.0%		56.6%		55.6%





Student Instructional Category	Account
Student Academic Achievement	
Student Academic Achievement	<ul> <li>11050 Regular Programs; Full Day Kindergarten</li> <li>1100 Regular Programs; Elementary</li> <li>1120 Regular Programs; High School</li> <li>1130 Regular Programs; High School</li> <li>1142 Vocational Education; Agriculture B</li> <li>11450 Vocational Education; Consumer and Homemaking</li> <li>11410 Regular Programs; Alternative Education Programs; Elementary</li> <li>114110 Regular Programs; Alternative Education Programs; Elementary</li> <li>11410 Regular Programs; Alternative Education Programs; Elementary</li> <li>11410 Regular Disabilities; Mild Mental Disabilities</li> <li>1230 Other Vocational Education and Talented</li> <li>12410 Emotional Disabilities; Foul Time</li> <li>12520 Culturally Different; Compensatory</li> <li>12410 Emotional Disabilities; Emotional Disabilities; Full Time</li> <li>12520 Culturally Different; Compensatory</li> <li>12410 Emotional Disability</li> <li>12710 Equal Opportunity At Risk</li> <li>12810 Special Education Preschool</li> <li>14100 Summer School Programs; Elementary</li> <li>1430 Summer School Programs; High School</li> <li>15100 Enrichment Programs; Non-Credit</li> <li>16100 Remediation Testing</li> <li>1700 Payments to Other Governmental Units Within State; Transfer Tuition</li> <li>17700 Payments to Other Governmental Units Within State; Interlocal Agreements; Other</li> <li>12110 Improvement of Instruction; Service Area Direction</li> <li>12120 Improvement of Instruction; Instructional Staff Training</li> <li>12132 Improvement of Instruction; Other Improvement of Instruction Services</li> <li>12232 Library/Media Services; Computer Assisted Instruction Services Second Lister Vices</li> <li>12240 Library/Media Services; Computer Assisted Instruction Services</li> <li>12250 Library/Media Services; Computer Assisted Instruction Services</li> <li>12250 Library/Media Services; Computer As</li></ul>
Student Academic Achievement Total	
Student Instructional Support	<ul> <li>21110 Attendance and Social Work Services; Service Area Direction</li> <li>21220 Guidance Services; Counseling Services</li> <li>21230 Guidance Services; Appraisal Services</li> <li>21240 Guidance Services; Information Services</li> <li>21250 Guidance Services; Records Maintenance</li> <li>21290 Guidance Services; Other Guidance Services</li> <li>21310 Health Services; Service Area Direction</li> <li>21340 Health Services; Nurse Services</li> <li>21390 Health Services; Other Health Services</li> <li>21520 Speech Pathology and Audiology Services; Speech Pathology Services</li> <li>21910 Other Support Services, Students; Service Area Direction</li> <li>2100 Office of The Principal</li> </ul>
Student Instructional Support Total	24900 Other Support Services, School Administration
Overhead and Operational	<ul> <li>23110 Board of Education; Service Area Direction</li> <li>23150 Board of Education; Legal Services</li> <li>23160 Board of Education; Promotion Expenses</li> <li>23210 Executive Administration; Office of The Superintendent</li> <li>23220 Executive Administration; Community Relations</li> <li>23230 Executive Administration; Staff Relations and Negotiations</li> <li>23290 Executive Administration; Other Executive Administration Services</li> <li>25150 Fiscal Services; Payroll Services</li> </ul>

25150 Fiscal Services; Payroll Services
25160 Fiscal Services; Financial Accounting
25191 Other Fiscal Services; Refund of Revenue

## School Corporation Expenditures by Expenditure Type Biannual Financial Report Data Union-North United School Corp (7215)

				10 Year		
FY 1999	FY 2006	FY 2008	FY 2009		3 Year Increase	1 Year Increase
\$0	\$0	\$186,141	\$314,705			69%
\$1,633,383	\$1,806,970	\$1,991,353	\$2,122,542	30%	17%	7%
\$481,294 \$856,484	\$707,223	\$870,154 \$1,240,564	\$1,007,789 \$1,205,618	109%	42%	16%
\$856,484 \$0	\$1,005,962 \$0	\$1,240,564 \$10,055	\$1,395,618 \$23,853	63%	39%	12% 137%
\$48,276	\$50,167	\$48,678	\$21,053	-56%	-58%	-57%
\$67,775	\$123,776	\$118,643	\$48,280	-29%	-61%	-59%
\$0	\$16,001	\$5,076	\$33,389		109%	> 500%
\$0	\$13,120	<b>\$0</b>	\$0		-100%	
\$22,537	\$4,741	\$0	\$0	-100%	-100%	
\$2,102	\$2,318	\$1,975	\$1,811	-14%	-22%	-8%
\$866	\$4,638	\$3,976	\$3,434	297%	-26%	-14%
\$142 \$35,720	\$948 \$0	\$895 \$0	\$1,200 \$0	> 500% -100%	27%	34%
\$2,839	\$4,950	\$0 \$2,981	\$4,847	71%	-2%	63%
\$22,652	\$921	\$0	\$0	-100%	-100%	0070
\$15,860	\$38,193	\$26,215	\$12,095	-24%	-68%	-54%
\$10,500	\$0	\$1,485	\$0	-100%		-100%
\$23,991	\$11,027	\$12,070	\$16,390	-32%	<b>49%</b>	36%
\$429	\$0	\$0	\$0	-100%		
\$47,592	\$53,739	\$60,854	\$99,778	110%	86%	64%
\$53,976	\$2,476 \$0,120	\$250 \$20,101	\$6,325	-88%	155%	> 500%
\$12,164 \$0	\$9,130 \$14,419	\$29,101 \$11,972	\$10,294 \$12,557	-15%	13% -13%	-65% 5%
\$426,517	\$576,608	\$792,368	\$768,955	80%	33%	-3%
\$0	\$3,512	\$12,991	\$30,194	0070	> 500%	132%
\$0	\$5,051	\$12,234	\$52,424		> 500%	329%
\$30,630	\$5,756	\$26,821	\$704	<b>-98%</b>	-88%	<b>-97%</b>
\$15,453	\$20,143	\$4,750	\$12,522	-19%	-38%	164%
\$0	\$13,990	\$3,904	\$0		-100%	-100%
\$59,528	\$75,290	\$95,364	\$117,216	97%	56%	23%
\$15,616 \$74,284	\$18,070 \$0	\$18,803 \$0	\$20,232 \$45,026	30% -38%	12%	8%
\$74,284 \$14,526	\$0 \$0	\$0 \$0	\$45,926 \$0	-100%		
\$108,909	\$0 \$0	\$0 \$0	\$0 \$0	-100%		
\$0	\$231,996	\$92,726	\$66,674	10070	-71%	-28%
\$19,209	\$34,459	\$57,015	\$9,380	-51%	-73%	-84%
\$26,853	\$42,838	\$41,228	\$11,220	-58%	-74%	-73%
<b>\$0</b>	\$0	\$12,593	\$19,504			55%
\$177,001	\$230,765	\$117,368	\$0	100/	000/	00/
\$4,307,109	\$5,129,195	\$5,910,606	\$6,290,911	46%	23%	6%
\$4,307	\$3,315	<b>\$0</b>	\$0	-100%	-100%	
\$70,175	\$119,443	\$167,699	\$189,884	171%	59%	13%
\$4,174	\$4,107	\$7,618	\$5,709	37%	39%	-25%
\$11,713	\$7,545	\$6,890	\$7,295	-38%	-3%	6%
\$9,825	\$8,780	\$6,441 \$0	\$6,698 \$0	-32% -100%	-24%	4%
\$1,319 \$784	\$0 \$0	\$0 \$0	\$0 \$0	-100%		
\$24,854	\$26,291	\$42,447	\$58,393	135%	122%	38%
\$82	\$1,950	\$1,680	\$1,320	> 500%	-32%	-21%
\$299	\$134	\$232	\$186	-38%	39%	-20%
\$0	\$319	\$0	\$0		-100%	
\$346,528	\$417,328	\$471,943	\$600,326	73%	44%	27%
\$122,035	\$131,153	\$121,051	\$189,787	56%	45%	57%
\$596,096	\$720,364	\$826,000	\$1,059,597	78%	47%	28%
\$13,629	\$37,478	\$48,333	\$36,834	<b>170%</b>	-2%	-24%
\$8,362	\$24,807	\$28,857	\$21,241	154%	-14%	-26%
\$2,389	\$2,669	\$1,877	\$1,500	-37%	-44%	-20%
\$167,423	\$171,375	\$206,484	\$260,399	56%	52%	26%
\$0	\$0	\$221	\$1,426			> 500%
\$0	\$0	\$277	\$0 \$0			-100%
\$548 \$22,750	\$0 \$28.040	\$0 \$42,807	\$0 \$60.021	-100%	4 4 4 0 /	400/
\$23,750 \$26,380	\$28,049 \$20,455	\$42,807 \$54,234	\$60,021 \$68,570	153%	114%	40%
\$26,380 \$13,494	\$30,455 \$864	\$54,234 \$3,887	\$68,579 \$1,020	160% -92%	125% 18%	26% -74%
ψι 3,434	<b>φ004</b>	φ <b>3,00</b> 7	ψ1,020	-JZ /0	10/0	-14/0



Student Instructional Category       Account         21310       Other Facal Services; Primed Forms         21310       Other Facal Services; Cash Change         21300       Priming, Research, Development and Evaluation         21300       Priming, Research, Development and Evaluation         21300       Priming, Research, Development and Evaluation         21300       Primoreal Services; Issue Howerkees, Maintenance And Support         21300       Primoreal Services; Issue Howerkees, Maintenance of Buildings         21300       Primoreal Services; Issue Howerkees, Maintenance of Grounds         21300       Primoreal Services; Issue Howerkees, Maintenance of Grounds         21400       Prantion and Maintenance of Plant Services; Maintenance of Grounds         21400       Prantion and Maintenance of Plant Services; Maintenance of Grounds         21400       Prantion and Maintenance of Plant Services; Maintenance of Child Bordics         21400       Prantion and Maintenance of Plant Services; Service Howerkees, Mointenance of Grounds         21400       Prantion and Maintenance of Plant Services; Maintenance of Child Services         21400       Prantion and Maintenance of Plant Services; Service Maintenance of Grounds         21400       Student Transportation; Service Maintenance of Child Services; Service Maintenance of Plant Services; Service Maintenance of Plant Services; Service Maintenance of Plant Services; Service M		
3100       Community Service Operations; Direction of Community Services         33200       Community Recreation         33300       Civic Services         33400       Athletic Coaches         33900       Her Community Services; Other         41000       Facilities Acquisition and Construction; Land Acquisition and Development         43000       Facilities Acquisition and Construction; Professional Services         4500       Building Acquisition, Construction and Improvements         4500       Building Acquisition, Construction; Rent of Buildings, Facilities, acquisition and Construction; Purchase of Mobile or Fixed Equipment         46000       Facilities Acquisition and Construction; Other Facilities Acquisition and Construction; Other Facilities Acquisition and Construction; Purchase of Mobile or Fixed Equipment         47000       Facilities Acquisition and Construction; Other Facilities Acquisition and Construction; Other Facilities Acquisition and Construction; Other Facilities Acquisition and Construction; Purchase of Mobile or Fixed Equipment         47000       Facilities Acquisition and Construction; Other Facilities Acquisition and Construction; Other Facilities Acquisition and Construction; Other Facilities Acquisition and Construction; Deventase of Mobile or Fixed Equipment         47000       Facilities Acquisition and Construction; Other Facilities Acquisition and Construction; Other Facilities Acquisition and Construction; Other Facilities Acquisition and Construction; Construction         52100       Debt		<ul> <li>25193 Other Fiscal Services; Printed Forms</li> <li>25196 Other Fiscal Services; Cash Change</li> <li>25199 Other Fiscal Services; Cash Change</li> <li>25300 Printing, Publishing, and Duplicating Services</li> <li>25400 Planning, Research, Development and Evaluation</li> <li>25750 Personnal Services; Health Services</li> <li>25800 Administrative Technology Services; Hardware Maintenance And Support</li> <li>25800 Other Technology Services; Hardware Maintenance And Support</li> <li>25900 Ditch Assessments</li> <li>25900 Other Support Services, Central</li> <li>26000 Operation and Maintenance of Plant Services; Maintenance of Buildings</li> <li>26100 Operation and Maintenance of Plant Services; Maintenance of Equipment</li> <li>26495 2007 Account Code - Support Services; Vehicle Maintenance of Icquipment</li> <li>26500 Operation and Maintenance of Plant Services; Waintenance of Icquipment</li> <li>26495 2007 Account Code - Other</li> <li>26500 Operation and Maintenance of Plant Services; Vehicle Maintenance (not buses)</li> <li>26600 Operation and Maintenance of Plant Services; Iscurity Services</li> <li>26700 Operation and Maintenance of Plant Services; Iscurity Services</li> <li>26700 Operation and Maintenance of Plant Services; Vehicle Maintenance (not buses)</li> <li>26600 Operation and Maintenance of Plant Services; Iscurity Services</li> <li>26700 Operation and Maintenance of Plant Services; Iscurity Services</li> <li>26700 Operation and Maintenance of Plant Services; Iscurity Services</li> <li>2700 Student Transportation; Service Area Direction</li> <li>27100 Student Transportation; Vehicle Servicing and Maintenance</li> <li>27400 Student Transportation; Insurance on Pupils</li> <li>27400 Student Transportation; Contracted Transportation Services</li> <li>27400 Stud</li></ul>
Nonoperational Total         Prorated By Fund         26491 2007 Account Code - PERF         26492 2007 Account Code - Social Security         26493 2007 Account Code - Workmen's Compensation         26494 2007 Account Code - Group Insurance         26496 2007 Account Code - Unemployment Compensation         26498 2007 Account Code - Severance / Early Retirement Pay	·	<ul> <li>33200 Community Recreation</li> <li>33300 Civic Services</li> <li>33400 Athletic Coaches</li> <li>33990 Other Community Services; Other</li> <li>41000 Facilities Acquisition and Construction; Land Acquisition and Development</li> <li>43000 Facilities Acquisition and Construction; Professional Services</li> <li>45100 Building Acquisition, Construction and Improvements</li> <li>45400 Building Acquisition, Construction and Improvement; Sports Facilities</li> <li>45500 Facilities Acquisition and Construction; Rent of Buildings, Facilities, and Equipment</li> <li>46000 Facilities Acquisition and Construction; Purchase of Moveable Equipment</li> <li>47000 Facilities Acquisition and Construction; Other Facilities Acquisition and Construction; State Stat</li></ul>
26491 2007 Account Code - PERF 26492 2007 Account Code - Social Security 26493 2007 Account Code - Workmen's Compensation 26494 2007 Account Code - Group Insurance 26496 2007 Account Code - Unemployment Compensation 26498 2007 Account Code - Severance / Early Retirement Pay	Nonoperational Total	55200 Other Debt Gervices Obligations, Bank ree
26491 2007 Account Code - PERF 26492 2007 Account Code - Social Security 26493 2007 Account Code - Workmen's Compensation 26494 2007 Account Code - Group Insurance 26496 2007 Account Code - Unemployment Compensation 26498 2007 Account Code - Severance / Early Retirement Pay	Prorated By Fund	
Prorated RV Flipd 10(3)	Prorated By Fund	26492 2007 Account Code - Social Security 26493 2007 Account Code - Workmen's Compensation 26494 2007 Account Code - Group Insurance 26496 2007 Account Code - Unemployment Compensation

## School Corporation Expenditures by Expenditure Type Biannual Financial Report Data Union-North United School Corp (7215)

				10 Year		
FY 1999	FY 2006	FY 2008	FY 2009	Increase	3 Year Increase	
\$1,800	\$1,635	\$1,100	\$3,099	72%	90%	182%
\$410	\$706	\$357	\$350	-15%	-50%	-2%
\$30	\$48	\$76	\$12	-60%	-75%	-84%
\$500	\$3,417	\$3,534	\$7,202	> 500%	111%	104%
\$370	\$520	\$0	\$0	-100%	-100%	
\$7,961	\$364	\$0	\$0	-100%	-100%	070/
\$0	\$0	\$36,406	\$11,991			-67%
\$0	\$0	\$0	\$9,325			
\$0	\$0	\$100,650	\$100,772			0%
\$88	\$189	\$44	\$136	55%	-28%	209%
\$29	\$0	\$100	\$0	-100%		-100%
\$690,948	\$903,425	\$957,264	\$1,090,790	58%	21%	14%
\$11,207	\$8,545	\$5,386	\$6,567	-41%	-23%	22%
\$31,482	\$77,167	\$149,796	\$148,011	370%	92%	-1%
\$611	\$256	\$40,456	\$0			
\$0	\$196	\$0	\$0			
\$7,436	\$7,333	\$7,573	\$3,714	-50%	-49%	-51%
\$192	\$0	\$0	\$3,430	> 500%		
\$39,967	\$53,973	\$54,952	\$57,874	45%	7%	5%
\$12,979	\$0	\$21,141	\$42,287	226%		100%
\$7,990	\$71,295	\$71,830	\$66,623	> 500%	-7%	-7%
\$0	\$1,523	\$4,570	\$4,009		163%	-12%
\$28,035	\$73,448	\$119,085	\$128,979	360%	<b>76%</b>	8%
\$0	<b>\$0</b>	\$190,519	\$55,398			-71%
\$3,679	\$8,297	\$8,254	\$6,034	64%	-27%	-27%
\$80	\$176	\$150	\$177	121%	0%	18%
\$382,460	\$465,392	\$488,803	\$492,666	<b>29%</b>	6%	1%
\$64,605	\$0	\$1,208	\$349	-99%		-71%
\$132,368	\$206,181	\$257,293	\$280,077	112%	36%	9%
\$151,381	\$203,702	\$252,252	\$244,055	61%	20%	-3%
\$1,832,584	\$2,383,485	\$3,159,777	\$3,214,946	75%	35%	2%
\$0	\$4,683	\$0	\$318		<b>-93%</b>	
\$7,847	\$10,493	\$15,110	\$27,768	254%	165%	84%
\$0	\$0	\$0	\$223			
\$103,629	\$142,157	\$143,739	\$162,961	57%	15%	13%
\$9,419	\$500	\$110	\$0	-100%	-100%	-100%
\$10,300	\$0	\$0	\$100,000	> 500%		
\$43,400	\$23,593	\$35,585	\$199,598	360%	> 500%	461%
\$235,182	\$175,418	\$1,207,988	\$836,734	256%	377%	-31%
\$0	\$2,075	\$32,146	\$35,567		> 500%	11%
\$0	\$11,287	\$16,157	\$18,114		60%	12%
\$24,986	\$0	\$91,014	\$1,950	-92%	0070	-98%
\$203,407	\$33,980	\$111,050	\$67,414	-67%	98%	-39%
\$819	\$0	\$28,138	\$10,057	> 500%	0070	-64%
\$0	\$263,167	\$84,474	\$175,875		-33%	108%
\$0	\$411,259	\$462,156	\$990,344		141%	114%
\$0	\$4,272	\$50,168	\$35,551		> 500%	-29%
\$884,354	\$0	\$00,100	\$0	-100%	> 500 70	-2370
\$137,598	\$0 \$0	\$0 \$0	\$0 \$0	-100%		
\$2,585	\$0 \$0	\$0 \$0	\$0 \$0	-100%		
\$1,663,528				60%	146%	17%
φ1,003,320	\$1,082,884	\$2,277,836	\$2,662,473	00%	140%	1770
<b></b>	<b></b>	<b>*</b>	* -			
\$61,304	\$112,805	\$77,434	\$0			
\$342,588	\$413,694	\$202,620	\$0			
\$342,588 \$9,554	\$413,694 \$38,868	\$202,620 \$0	\$0 \$0			
\$342,588 \$9,554 \$251,830	\$413,694 \$38,868 \$495,360	\$202,620 \$0 \$283,495	\$0 \$0 \$0			
\$342,588 \$9,554 \$251,830 \$0	\$413,694 \$38,868 \$495,360 \$1,638	\$202,620 \$0 \$283,495 \$0	\$0 \$0 \$0 \$0			
\$342,588 \$9,554 \$251,830	\$413,694 \$38,868 \$495,360	\$202,620 \$0 \$283,495	\$0 \$0 \$0			

