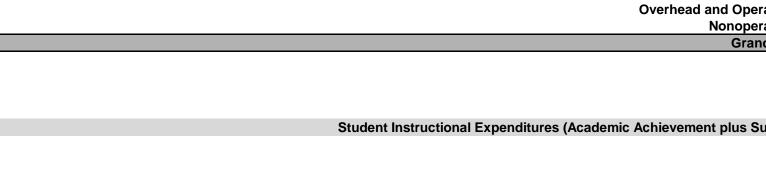
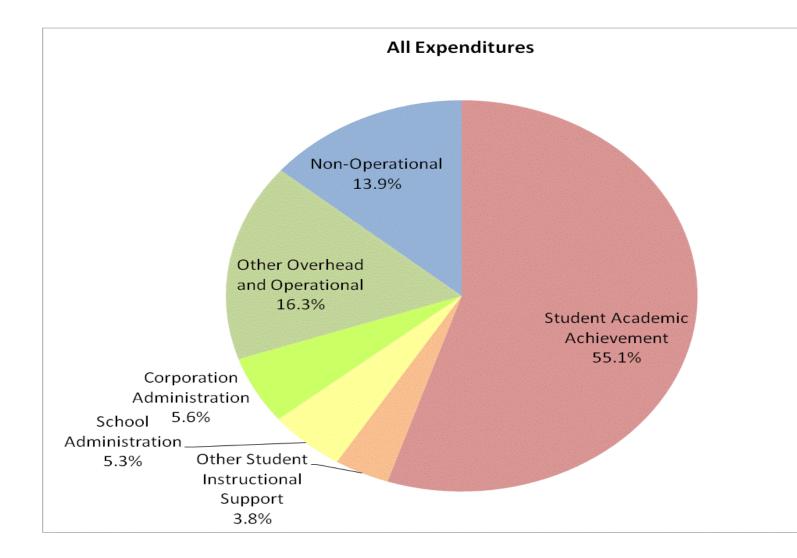
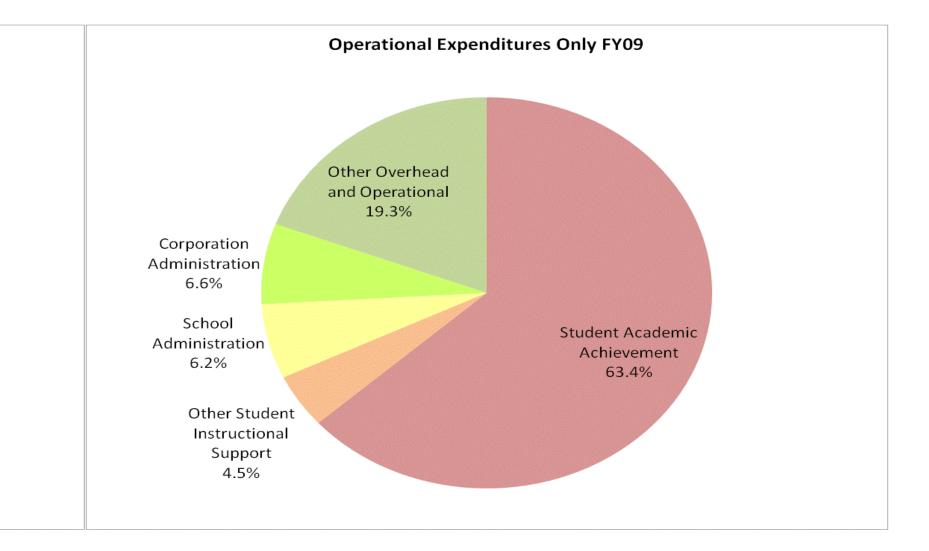
M S D Washington Township (5370)





		FY99 % of Total		FY06 % of Total		FY08 % of Total		FY09 % of Total
Student Instructional Category	FY 1999	Ехр	FY 2006	Exp	FY 2008	Exp	FY 2009	Ехр
Student Academic Achievement	\$43,298,027	51.7%	\$73,568,832	59.3%	\$61,304,168	56.8%	\$63,863,904	55.1%
Student Instructional Support	\$6,869,010	8.2%	\$9,112,692	7.3%	\$9,840,770	9.1%	\$10,483,189	9.0%
Overhead and Operational	\$16,965,762	20.2%	\$27,153,853	21.9%	\$22,824,817	21.1%	\$25,437,710	21.9%
Nonoperational	\$16,670,910	19.9%	\$14,182,766	11.4%	\$14,037,137	13.0%	\$16,118,375	13.9%
Grand Total	\$83,803,709		\$124,018,143		\$108,006,893	-7%	\$115,903,178	
		FY1999		FY2006		FY2008		FY2009
ademic Achievement plus Support)		59.9%		66.7%		65.9%		64.1%





Student Instructional Category Account
Student Academic Achievement
11050 Regular Programs; Full Day Kindergarten 11100 Regular Programs; Elementary
11200 Regular Programs; Middle/Junior High
11300 Regular Programs; High School
11350 Regular Programs; High School; Academic Honors Diploma
11355 Regular Programs; High School; Academic Honors High Ability Student Programs
11410 Vocational Education; Agriculture A 11430 Vocational Education; Distributive Education
11440 Vocational Education; Health Occupations
11460 Vocational Education; Occupational Home Economics
11470 Vocational Education; Business Education
11480 Vocational Education; Industrial Education A 11490 Vocational Education; Industrial Education B
11510 Vocational Education; Reduction B
11590 Other Vocational Education Programs
11610 Regular Programs; Alternative Education Programs; Elementary
11620 Regular Programs; Alternative Education Programs; Middle/Junior High School
11630 Regular Programs; Alternative Education Programs; High School 11910 Other Regular Programs; Competency Testing
12110 Gifted And Talented; Gifted and Talented
12210 Mental Disabilities; Mild Mental Disabilities
1220 Mental Disabilities; Moderate Mental Disabilities
12230 Mental Disabilities; Severe Mental Disabilities
12310 Physical Impairment; Orthopedic Impairment 12320 Physical Impairment; Multiple Disabilities
12330 Physical Impairment; Visual Impairment
12340 Physical Impairment; Hearing Impairment
12350 Physical Impairment; Homebound
12410 Emotional Disabilities; Emotional Disabilities; Full Time 12420 Emotional Disabilities; Emotional Disabilities; All Others
12510 Culturally Different; Communication Disorders
12520 Culturally Different; Compensatory
12610 Learning Disability
12710 Equal Opportunity At Risk 12810 Special Education Preschool
12900 Other Special Programs
13100 Adult/Continuing Education Programs; Adult Basic Education
13200 Adult/Continuing Education Programs; Advanced Adult Education
13300 Adult/Continuing Education Programs; Occupational Programs
13600 Adult/Continuing Education Programs; Special Interest Programs 13900 Adult/Continuing Education Programs; Other Adult/Continuing Education Program
14100 Summer School Programs; Elementary
14200 Summer School Programs; Middle/Junior High School
14300 Summer School Programs; High School
16100 Remediation Testing 16200 Preventive Remediation
17300 Payments to Other Governmental Units Within State; Area Vocational School (Participating Share)
22110 Improvement of Instruction; Service Area Direction
22120 Improvement of Instruction; Instruction and Curriculum Development
22130 Improvement of Instruction; Instructional Staff Training 22190 Improvement of Instruction; Other Improvement of Instructional Services
22210 Library/Media Services; Service Area Direction
22220 Library/Media Services; School Library
22230 Library/Media Services; Audiovisual
22250 Library/Media Services; Computer Assisted Instruction Services
22290 Library/Media Services; Other Educational Media Services 22310 Instruction, Related Technology; Technology Service Supervision and Administration
22360 Instruction, Related Technology; Network Support
22900 Other Support Service, Instructional Staff
25510 Textbooks for Rent or Resale; Direction of Rental Service
25520 Textbooks for Rent or Resale; Textbooks, Workbooks, and Repairs 25560 Textbooks for Rent or Resale; Textbooks and Workbooks
25570 Textbooks for Rent or Resale; Materials and Supplies
26497 2007 Account Code - Teachers Retirement Fund

Student Academic Achievement Total

FY 1999	FY 2006	FY 2008	FY 2009	10 Year Increase	3 Year Increase	1 Year Increase
\$0	\$917,412	\$1,106,441	\$1,116,563		22%	1%
\$11,670,583	\$13,520,673	\$14,560,809	\$16,857,786	44%	25%	16%
\$6,422,006	\$7,239,771	\$8,264,186	\$9,994,358	56%	38%	21%
\$7,316,217	\$9,216,017	\$10,856,949	\$12,667,707	73%	37%	17%
\$0 \$0	\$0 \$0	\$204,200	\$350,510			72%
\$0 \$205	\$0 \$0	\$215	\$461	4000/		115%
\$295 \$161.025	\$0 \$192,172	\$0 \$250,700	\$0 \$206 728	-100% 84%	E 40/	4 40/
\$161,035 \$104,528	\$192,172	\$259,700 \$391,517	\$296,728 \$479,595	359%	54% 54%	14% 22%
\$118,094	\$209,626	\$242,997	\$309,892	162%	48%	28%
\$120,061	\$159,905	\$239,954	\$375,367	213%	135%	56%
\$529,397	\$534,010	\$677,610	\$809,995	53%	52%	20%
\$0	\$60,986	\$101,717	\$103,990	5570	71%	2%
\$31,639	\$5,605	\$0	\$0	-100%	-100%	270
\$177,239	\$481,926	\$526,912	\$626,627	254%	30%	19%
\$33,558	\$128,425	\$215,498	\$171,166	410%	33%	-21%
\$5,561	\$275,592	\$132,678	\$240,054	> 500%	-13%	81%
\$25,568	\$157,031	\$173,279	\$194,961	> 500%	24%	13%
\$0	\$0	\$71,145	\$0			-100%
\$32,557	\$10,605	\$489,038	\$660,625	> 500%	> 500%	35%
\$783,574	\$703,720	\$1,139,157	\$1,475,467	88%	110%	30%
\$517,285	\$763,525	\$818,660	\$731,194	41%	-4%	-11%
\$265	\$0	\$0	\$0	-100%		
\$197,027	\$278,760	\$216,640	\$202,761	3%	-27%	-6%
\$3,266	\$168,228	\$151,911	\$180,322	> 500%	7%	19%
\$43,211	\$66,849	\$77,866	\$92,726	115%	39%	19%
\$183,102	\$149,694	\$168,727	\$62,201	-66%	-58%	-63%
\$240,086	\$154,128	\$179,874	\$168,373	-30%	9%	-6%
\$452,234	\$587,551	\$653,506	\$730,009	61%	24%	12%
\$45,314	\$222,182	\$200,250	\$187,585	314%	-16%	-6%
\$403,566	\$623,060	\$640,430	\$831,544	106%	33%	30%
\$36,221	\$59,021	\$100,862	\$23,867	-34%	-60%	-76%
\$1,158,172	\$1,556,196	\$1,776,104	\$2,256,146	95%	45%	27%
\$101,808	\$49,552	\$55,255	\$60,064		21%	9%
\$271,228	\$412,144	\$380,108	\$338,583		-18%	-11%
\$484,778	\$1,769,912	\$1,958,738	\$1,870,357		6%	-5%
\$116,959	\$321,122	\$410,205	\$526,508		64%	28%
\$232,814	\$384,773	\$571,518	\$533,392		39%	-7%
\$93,724 \$04,124	\$100,038 \$117,942	\$111,352 \$98,883	\$116,739 \$82,064	25% -13%	17%	5%
\$94,124 \$165,063	\$218,456	\$98,883 \$248,700	\$02,004 \$215,975	31%	-30% -1%	-17% -13%
\$69,990	\$220,401	\$248,700 \$171,145	\$189,921	171%	-1%	-13 %
\$94,171	\$45,975	\$52,181	\$108,096	15%	135%	107%
\$188,191	\$326,774	\$272,701	\$289,990		-11%	6%
\$376,665	\$281,090	\$312,147	\$385,172		37%	23%
\$115,962	\$81,049	\$18,278	\$55,481	-52%	-32%	204%
\$908,544	\$1,321,040	\$1,372,000	\$1,455,000	60%	10%	6%
\$250,615	\$333,447	\$453,773	\$551,060		65%	21%
\$180,476	\$307,449	\$315,436	\$455,306	152%	48%	44%
\$144,960	\$119,937	\$84,876	\$261,879		118%	209%
\$184,527	\$460,878	\$180,784	\$350,026		-24%	94%
\$66,062	\$4,558	\$0	\$0		-100%	
\$921,581	\$1,053,219	\$1,067,067	\$1,167,277	27%	11%	9%
\$102,911	\$76,446	\$42,493	\$41,666	-60%	-45%	-2%
\$79,288	\$6,692	\$10,986	\$0	-100%	-100%	-100%
\$23,259	\$0	\$0	\$0	-100%		
\$102,400	\$206,625	\$295,837	\$359,375	251%	74%	21%
\$0	\$0	\$993,071	\$1,003,618			1%
\$0	\$0	\$0	\$203,656			
\$18,176	\$22,452	\$54,279	\$42,609	134%	90%	-22%
\$596,019	\$981,230	\$471,407	\$869,527		-11%	84%
\$1,978	\$0	\$10,031	\$131,478	> 500%		> 500%
\$0	\$0	\$1,331	\$509			-62%
\$1,304,744 \$38,102,672	\$2,895,726 \$50,873,999	\$1,532,659 \$56,186,075	\$0 \$63,863,904	68%	26%	14%



Student Instructional Category	Account
Student Instructional Support	
	21110 Attendance and Social Work Services; Service Area Direction
	21120 Attendance and Social Work Services; Attendance Services 21130 Attendance and Social Work Services; Social Work Services
	21190 Attendance and Social Work Services, Social Work Services
	21210 Guidance Services; Service Area Direction
	21220 Guidance Services; Counseling Services
	21230 Guidance Services; Appraisal Services
	21240 Guidance Services; Information Services
	21330 Health Services; Dental Services
	21340 Health Services; Nurse Services 21390 Health Services; Other Health Services
	21410 Psychological Services; Service Area Direction
	21420 Psychological Testing
	21810 Special Education Administration; Service Area Direction
	21890 Special Education Administration; Other Special Education Administration
	24100 Office of The Principal
Student Instructional Support Total	24900 Other Support Services, School Administration
Overhead and Operational	
	23110 Board of Education; Service Area Direction
	23150 Board of Education; Legal Services 23160 Board of Education; Promotion Expenses
	23190 Board of Education; Other Governing Body Services
	23210 Executive Administration; Office of The Superintendent
	23220 Executive Administration; Community Relations
	23230 Executive Administration; Staff Relations and Negotiations
	23290 Executive Administration; Other Executive Administration Services
	25110 Fiscal Services; Office of The Business Manager
	25130 Fiscal Services; Budgeting 25150 Fiscal Services; Payroll Services
	25160 Fiscal Services; Financial Accounting
	25170 Fiscal Services; Internal Auditing
	25191 Other Fiscal Services; Refund of Revenue
	25192 Other Fiscal Services; Petty Cash
	25193 Other Fiscal Services; Printed Forms
	25195 Other Fiscal Services; Bank Account Service Charge
	25196 Other Fiscal Services; Cash Change 25199 Other Fiscal Services; Other
	25220 Purchasing, Warehousing, and Distribution Services; Purchasing
	25230 Purchasing, Warehousing, and Distribution Services; Warehousing and Distributing
	25300 Printing, Publishing, and Duplicating Services
	25400 Planning, Research, Development and Evaluation
	25600 Public Information Services
	25720 Personnel Services; Recruitment and Placement
	25740 Personnel Services; Noninstructional Personnel Training 25750 Personnel Services; Health Services
	25750 Personnel Services; Health Services 25850 Administrative Technology Services; Network Support
	25860 Administrative Technology Services; Hardware Maintenance And Support
	25890 Other Technology Services
	25940 Settlements
	25990 Other Support Services, Central
	26100 Operation and Maintenance of Plant Services; Service Area Direction
	26200 Operation and Maintenance of Plant Services; Maintenance of Buildings
	26300 Operation and Maintenance of Plant Services; Maintenance of Grounds 26400 Operation and Maintenance of Plant Services; Maintenance of Equipment
	26495 2007 Account Code - Support Services, Central ; Other Staff Services ; Official Bonds
	26499 2007 Account Code - Other
	26500 Operation and Maintenance of Plant Services; Vehicle Maintenance (not buses)
	26600 Operation and Maintenance of Plant Services; Security Services
	26700 Operation and Maintenance of Plant Services; Insurance
	26800 Operation and Maintenance of Plant Services; Other Operation and Maintenance of Plant
	27010 Student Transportation; Service Area Direction
	27100 Student Transportation; Vehicle Operation 27200 Student Transportation; Monitoring Services

FY 1999	FY 2006	FY 2008	FY 2009	10 Year Increase	3 Year Increase	1 Year Increase
\$0	\$90	\$49,867	\$6,564		> 500%	-87%
\$179,859	\$134,044	\$65,012	\$0	-100%	-100%	-100%
\$0	\$0	\$103,357	\$221,409			114%
\$0	\$0	\$39,498	\$58,383			48%
\$20,601	\$31,879	\$34,515	\$35,395	72%	11%	3%
\$1,241,982	\$1,137,230	\$1,503,003	\$1,849,334	49%	63%	23%
\$10,623	\$50,478	\$19,355	\$16,413	54%	-67%	-15%
\$0	\$75,168	\$88,108	\$137,806		83%	56%
\$0	\$0	-\$14	\$14			
\$33,512	\$405,531	\$392,261	\$461,721	> 500%	14%	18%
\$11,269	\$0	\$0	\$0	-100%		
\$49,247	\$21,040	\$6,741	\$15,848	-68%	-25%	135%
\$218,763	\$246,961	\$296,908	\$347,273	59%	41%	17%
\$114,284	\$158,500	\$183,636	\$240,017	110%	51%	31%
\$523,108	\$731,305	\$832,492	\$980,356	87%	34%	18%
\$1,772,541	\$2,530,622	\$3,014,465	\$3,511,741	98%	39%	16%
\$1,829,472	\$1,820,506	\$2,373,116	\$2,600,915	42%	43%	10%
\$6,005,261	\$7,343,353	\$9,002,320	\$10,483,189	75%	43%	16%
\$54,000	\$48,911	\$31,339	\$30,842	-43%	-37%	-2%
\$113,320	\$55,512	\$317,068	\$157,723	39%	184%	-50%
\$8,972	\$4,940	\$22,669	\$15,270	70%	209%	-33%
\$22,728	\$49,273	\$9,741	\$16,975	-25%	-66%	74%
\$356,069	\$415,423	\$514,882	\$679,991	91%	64%	32%
\$59,996	\$11,347	\$11,095	\$24,367	-59%	115%	120%
\$12,383	\$14,873	\$20,685	\$52,050	320%	250%	152%
\$239,649	\$377,719	\$613,147	\$1,863,700	> 500%	393%	204%
\$205,541	\$248,864	\$235,042	\$290,917	42%	17%	24%
\$8,751	\$0	\$5,792	\$0	-100%		-100%
\$51,442	\$107,643	\$61,207	\$72,803	42%	-32%	19%
\$40,813	\$39,584	\$29,331	\$20,382	-50%	-49%	-31%
\$74,471	\$58,232	\$49,351	\$71,087	-5%	22%	44%
\$169,480	\$18,145	\$221,113	\$1,348,014	> 500%	> 500%	> 500%
\$200	\$0	\$0	\$0	-100%		
\$3,364	\$6,066	\$1,913	\$6,711	99%	11%	251%
\$29,834	\$4,367	\$40,762	\$63,533	113%	> 500%	56%
\$2,600	\$3,000	\$0	\$3,050	17%	2%	
\$56,001	\$10,994	\$4,143	\$2,936	-95%	-73%	-29%
\$89,625	\$45,916	\$57,516	\$78,990	-12%	72%	37%
\$139,275	\$189,836	\$280,109	\$229,112	65%	21%	-18%
\$143,096	\$169,608	\$164,846	\$202,756	42%	20%	23%
\$15,601	\$36,069	\$49,802	\$9,143	-41%	-75%	-82%
\$0 \$044.475	\$0 \$200.021	\$0 \$205 205	\$127	050/	240/	40/
\$211,175 \$6,959	\$299,021 \$0	\$395,205 \$0	\$390,845 \$0	85% -100%	31%	-1%
\$55,443	\$46,874	\$0 \$12,494	\$0 \$22,765	-59%	-51%	82%
\$03,445	\$40,074 \$0	\$156,484	\$759,271	-3370	-5170	385%
\$0 \$0	\$0 \$0	\$16,497	\$26,800			62%
\$125,150	\$0	\$0	\$0 \$0	-100%		0270
\$5,000	\$0	\$0	\$0	-100%		
-\$20,209	\$50,121	\$61,092	\$71,717	100/0	43%	17%
\$57,376	\$162,094	\$193,345	\$242,377	322%	50%	25%
\$4,739,540	\$5,577,110	\$6,155,397	\$6,734,868	42%	21%	9%
\$49,833	\$366	\$0	\$7,350	-85%	> 500%	
\$746,973	\$1,106,617	\$376,301	\$2,400	-100%	-100%	-99%
\$1,635	\$1,588	\$945	\$0			
\$184,838	\$3,815,777	\$303,736	\$0			
\$977	\$48,772	\$15,275	\$26,890	> 500%	-45%	76%
\$119,741	\$64,051	\$402,231	\$798,459	> 500%	> 500%	99%
\$316,362	\$496,903	\$337,369	\$355,894	12%	-28%	5%
\$7,744	\$11,146	\$9,869	-\$17,749	-329%	-259%	-280%
\$249,936	\$211,151	\$237,971	\$353,396	41%	67%	49%
\$1,420,863	\$2,549,548	\$2,966,097	\$3,287,014	131%	29%	11%
\$287,479	\$452,949	\$502,100	\$570,536	98%	26%	14%



Student Instructional Category	Account27300Student Transportation; Vehicle Servicing and Maintenance27400Student Transportation; Purchase of School Buses27500Student Transportation; Insurance on Buses27700Student Transportation; Contracted Transportation Services27900Student Transportation; Other Student Transportation Services31100Food Services Operations; Service Area Direction31200Food Services Operations; Food Preparation and Dispensing31400Food Services Operations; Food Purchases31900Other Food Services
Overhead and Operational Total	
Nonoperational	 33100 Community Service Operations; Direction of Community Services 33200 Community Recreation 33400 Athletic Coaches 33500 Welfare Activities Services 33940 Child Care Services 33990 Other Community Services; Other 43000 Facilities Acquisition and Construction; Professional Services 45100 Building Acquisition, Construction and Improvements 45300 Building Acquisition and Construction; Rent of Buildings, Facilities, and Equipment 46000 Facilities Acquisition and Construction; Purchase of Moveable Equipment 47000 Facilities Acquisition and Construction; Other Facilities Acquisition and Construction; Services; Interest on Debt; Bonds 52100 Debt Services; Interest on Debt; Bonds 52200 Debt Services; Lease Rental; Buildings; Principal 59100 Other Debt Services Obligations; Registrars Fee
Nonoperational Total	
Prorated By Fund	264912007 Account Code - PERF264922007 Account Code - Social Security264932007 Account Code - Workmen's Compensation264942007 Account Code - Group Insurance264962007 Account Code - Unemployment Compensation264982007 Account Code - Severance / Early Retirement Pay
Prorated By Fund Total	

FY 1999	FY 2006	FY 2008	FY 2009	10 Year Increase	3 Year Increase	1 Year Increase
\$899,259	\$1,734,683	\$1,704,210	\$2,195,672	144%	27%	29%
\$563,006	\$2,083,386	\$782,250	\$36,500	-94%	-98%	-95%
\$63,189	\$210,700	\$129,822	\$93,280	48%	-56%	-28%
\$1,311,304	\$10	\$0	\$0	-100%	-100%	
\$64,024	-\$83,323	\$122,059	\$135,843	112%		11%
\$91,706	\$164,780	\$262,295	\$369,672	303%	124%	41%
\$927,313	\$1,220,377	\$1,467,509	\$1,618,158	74%	33%	10%
\$11,989	\$18,564	\$0	\$0	-100%	-100%	
\$1,008,765	\$1,565,002	\$1,767,986	\$1,948,125	93%	24%	10%
\$197,561	\$538,916	\$513,689	\$167,149	-15%	-69%	-67%
\$15,602,141	\$24,263,506	\$21,633,781	\$25,437,710	63%	5%	18%
\$14,656	\$16,035	\$28,734	\$26,324	80%	64%	-8%
\$227,197	\$329,141	\$299,820	\$238,498	5%	-28%	-20%
\$109,079	\$226,591	\$237,290	\$266,334	144%	18%	12%
\$1,861	\$0	\$0	\$0	-100%		
\$30,000	\$12,207	\$27,918	\$0	-100%	-100%	-100%
\$9,185	\$25,309	\$45,417	\$45,441	395%	80%	0%
\$833,982	\$678,165	\$269,509	\$360,930	-57%	-47%	34%
\$4,692,755	\$3,217,209	\$2,440,251	\$3,384,699	-28%	5%	39%
\$630,848	\$697,675	\$744,794	\$948,009	50%	36%	27%
\$12,901	\$0	\$0	\$3,309	-74%		
\$238,592	\$925,530	\$597,235	\$1,338,006	461%	45%	124%
\$5,297,915	\$2,566,867	\$788,565	\$1,508,375	-72%	-41%	91%
\$1,081,777	\$1,093,748	\$211,575	\$209,831	-81%	-81%	-1%
\$440,000	\$2,157,125	\$1,815,000	\$1,850,000	320%	-14%	2%
\$47,320	\$324,360	\$689,850	\$652,125	> 500%	101%	-5%
\$405,875	\$397,214	\$1,661,465	\$1,365,944	237%	244%	-18%
\$2,455,500	\$1,277,500	\$4,017,500	\$3,915,500	59%	206%	-3%
\$2,750	\$9,700	\$1,200	\$5,050	84%	-48%	321%
\$16,532,193	\$13,954,376	\$13,876,123	\$16,118,375	-3%	16%	16%
\$467,779	\$944,338	\$465,655	\$0			
\$3,418,620	\$4,392,961	\$2,103,380	\$0			
\$164,034	\$477,511	\$283,097	\$0			
\$3,508,056	\$7,244,225	\$3,775,839	\$0			
\$2,953	\$58,824	\$22,907	\$0			
\$0	\$14,465,050	\$657,714	\$0			
\$7,561,442	\$27,582,909	\$7,308,592	\$0			

