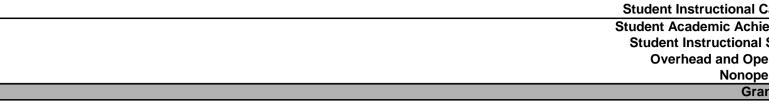
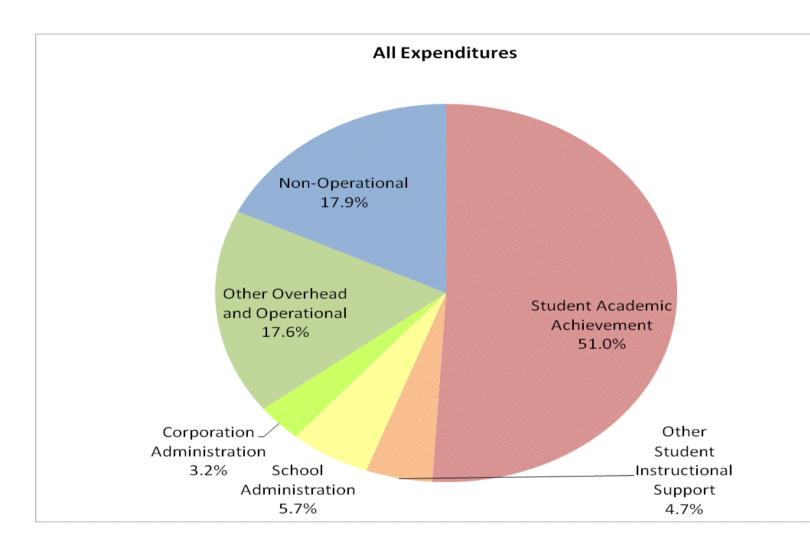
Liberty-Perry Com School Corp (1895)

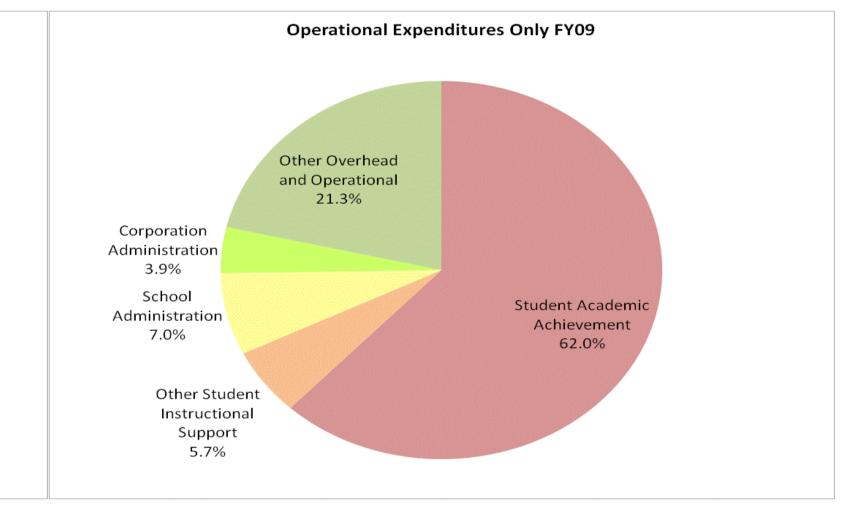


Student Instructional Expenditures (Academic Achievement plus S



## School Corporation Expenditures by Expenditure Type Biannual Financial Report Data Liberty-Perry Com School Corp (1895)

	F١	799 % of Total	F	Y06 % of Total	FY	08 % of Total	1	FY09 % of Total
Category	FY 1999	Ехр	FY 2006	Ехр	FY 2008	Exp	FY 2009	Ехр
nievement	\$4,205,454	53.4%	\$5,543,523	53.1%	\$5,907,623	52.2%	\$5,776,281	51.0%
al Support	\$779,854	9.9%	\$996,395	9.5%	\$987,821	8.7%	\$1,170,167	10.3%
perational	\$1,474,172	18.7%	\$2,388,729	22.9%	\$2,573,725	22.7%	\$2,357,377	20.8%
perational	\$1,408,775	17.9%	\$1,513,608	14.5%	\$1,855,023	16.4%	\$2,028,416	17.9%
and Total	\$7,868,254		\$10,442,254		\$11,324,191	9%	\$11,332,241	
		FY1999		FY2006		FY2008		FY2009
Support)		63.4%		62.6%		60.9%		61.3%





Student Instructional Category	Account
Student Academic Achievement	11050 Regular Programs; Full Day Kindergarten 11100 Regular Programs: Elementary
	11100Regular Programs; Elementary11200Regular Programs; Middle/Junior High11300Regular Programs; High School11450Vocational Education; Consumer and Homemaking11470Vocational Education; Business Education12110Gifted And Talented; Gifted and Talented12210Mental Disabilities; Mild Mental Disabilities12230Mental Disabilities; Severe Mental Disabilities12330Physical Impairment; Homebound12610Learning Disability12710Equal Opportunity At Risk12810Special Education Preschool12900Other Special Programs14303Summer School Programs; High School16000Remediation Testing16200Preventive Remediation17300Payments to Other Governmental Units Within State; Area Vocational School (Participating Share)17400Payments to Other Governmental Units Within State; Joint Services and Supply; Special Education22110Improvement of Instruction; Instruction and Curriculum Development22120Improvement of Instruction; Instruction and Curriculum Development22120Library/Media Services; School Library22220Library/Media Services; Audiovisual
	22250 Library/Media Services; Computer Assisted Instruction Services 25520 Textbooks for Rent or Resale; Textbooks, Workbooks, and Repairs 25570 Textbooks for Rent or Resale; Materials and Supplies
Student Academic Achievement Total	26497 2007 Account Code - Teachers Retirement Fund
Student Instructional Support	21220 Guidance Services: Counseling Services
	<ul> <li>21220 Guidance Services; Counseling Services</li> <li>21340 Health Services; Nurse Services</li> <li>21420 Psychological Testing</li> <li>21520 Speech Pathology and Audiology Services; Speech Pathology Services</li> <li>21530 Speech Pathology and Audiology Services; Audiology Services</li> <li>21810 Special Education Administration; Service Area Direction</li> <li>24100 Office of The Principal</li> </ul>
Student Instructional Support Total	
Overhead and Operational	23110 Board of Education: Service Area Direction
	<ul> <li>23110 Board of Education; Service Area Direction</li> <li>23120 Board of Education; Service Area Assistants</li> <li>23150 Board of Education; Legal Services</li> <li>23160 Board of Education; Promotion Expenses</li> <li>23190 Board of Education; Other Governing Body Services</li> <li>23210 Executive Administration; Other Governing Body Services</li> <li>23230 Executive Administration; Staff Relations and Negotiations</li> <li>25191 Other Fiscal Services; Cash Change</li> <li>25199 Other Fiscal Services; Cash Change</li> <li>25300 Printing, Publishing, and Duplicating Services</li> <li>25750 Personnel Services; Health Services</li> <li>25810 Administrative Technology Services; Technology Services Supervison And Administration</li> <li>25950 Other Assessments</li> <li>26900 Operation and Maintenance of Plant Services; Maintenance of Buildings</li> <li>26000 Operation and Maintenance of Plant Services; Maintenance of Equipment</li> <li>26495 2007 Account Code - Support Services; Central ; Other Staff Services ; Official Bonds</li> <li>26499 2007 Account Code - Other</li> <li>26500 Operation and Maintenance of Plant Services; Insurance</li> <li>26710 Student Transportation; Service Area Direction</li> <li>27100 Student Transportation; Vehicle Operation</li> <li>27100 Student Transportation; Vehicle Services</li> <li>27300 Student Transportation; Insurance on Buses</li> </ul>

## School Corporation Expenditures by Expenditure Type Biannual Financial Report Data Liberty-Perry Com School Corp (1895)

				10 Year				
FY 1999	FY 2006	FY 2008	FY 2009	Increase	3 Year Increase	1 Year Increase		
\$0	\$0	\$153,340	\$196,139			28%		
\$1,138,801	\$1,421,815	\$1,745,915	\$1,874,086	65%	32%	7%		
\$628,448	\$573,336	\$748,482	\$884,289	41%	54%	18%		
\$900,437	\$869,689	\$1,125,129	\$1,341,541	49%	54%	19%		
\$44,894	\$40,451	\$46,925	\$54,360	21%	34%	16%		
\$30,249	\$36,225	\$46,186	\$99,717	230%	175%	116%		
\$45,987	\$5,603	\$37,017	\$32,612	-29%	482%	-12%		
\$0	\$60,977	\$95,164	\$67,448	2070	11%	-29%		
\$0	\$57,420	\$77,891	\$57,910		1%	-26%		
\$4,782	\$3,520	\$3,934	\$5,727	20%	63%	46%		
\$155,486	\$619,553	\$490,024	\$576,524	271%	-7%	18%		
\$28,607	\$36,442	\$40,610	\$22,172	-22%	-39%	-45%		
\$20,000	\$50,829	\$32,707	\$40,656	103%	-20%	24%		
\$1,031	\$12,224	\$27,908	\$16,753	> 500%	37%	-40%		
\$14,660	\$28,901	\$22,515	\$13,526	-8%	-53%	-40%		
\$21,830	\$28,901	\$22,515	\$13,520	-100%	-100%	-40 /0		
\$11,462	\$970	\$0 \$0	\$0 \$0	-100%	-100 /0			
\$58,368	\$0 \$40,793	\$79,235	\$0 \$0	-100%	-100%	-100%		
\$115,139		\$90,420	<del>پ</del> و \$216,456	88%	-100%	139%		
	\$79,119 \$0	\$90,420 \$0	\$210,450 \$0	-100%	1/470	139%		
\$14,367	\$0 \$0	\$0 \$0	\$0 \$0	-100%				
\$2,800		· -	4 -		<b>CE</b> 0/	200/		
\$19,251	\$172,855	\$95,354	\$61,312 \$100,755	218%	-65%	-36%		
\$109,455	\$114,523	\$140,599	\$109,755	0%	-4%	-22%		
\$516	\$0 \$1 720	\$0 \$2,024	\$0 \$0	-100%	4000/	4000/		
\$0	\$1,720	\$2,024	\$0	500/	-100%	-100%		
\$52,689	\$111,910	\$86,658	\$79,079	50%	-29%	-9%		
\$277	\$5,972	\$25,390	\$26,218	> 500%	339%	3%		
\$52,848	\$201,409	\$150,629	\$0		0=0(			
\$3,472,385	\$4,546,258	\$5,364,056	\$5,776,281	66%	27%	8%		
\$136,228	\$160,004	\$170,263	\$194,045	<b>42%</b>	<b>21%</b>	14%		
\$21,429	\$50,840	\$87,859	\$114,471	434%	125%	30%		
\$19,888	\$0	\$0	\$0	-100%				
\$16,748	\$40,044	\$52,153	\$71,793	329%	<b>79%</b>	38%		
\$16,508	\$39,716	\$35,868	\$48,412	193%	22%	35%		
\$53,656	\$65,669	\$65,225	\$98,624	84%	<b>50%</b>	51%		
\$369,121	\$457,427	\$501,807	\$642,823	74%	41%	28%		
\$633,578	\$813,699	\$913,175	\$1,170,167	85%	44%	28%		
, ,	· - · /	· / -	, , -, -					
\$0	\$0	\$0	\$714					
\$13,400	\$12,500	\$27,259	\$16,408	22%	31%	-40%		
\$525	\$1,822	\$1,200	\$1,247	138%	-32%	4%		
\$2,005	\$11,900	\$960	\$1,356	-32%	-89%	41%		
\$1,607	\$3,667	\$1,671	\$2,449	52%	-33%	47%		
\$149,464	\$158,132	\$221,188	\$261,521	75%	65%	18%		
\$81	\$0	\$45	\$0	-100%	0070	-100%		
\$121	\$270	\$4,095	\$787	> 500%	191%	-81%		
\$202	\$200	\$465	\$525	160%	163%	13%		
\$0	\$0	\$0	\$195	10070	10070	1070		
\$0 \$0	\$0 \$0	\$0 \$0	\$1,083					
\$0 \$0	\$6,600	\$6,80 <b>7</b>	\$18,970		187%	179%		
\$0 \$0	\$0,000	\$0,007	\$58,976		107 /0	175/0		
\$30	\$0 \$40	\$3,667	\$30,970	> 500%	> 500%	-76%		
<del>پ</del> 30 \$0	\$40 \$0	\$3,007	\$078 \$0	> 500 %	> 500 /0	-100%		
پو \$425,013	<sub>\$0</sub> \$726,764	≉∠∠ \$836,889	<sub>\$0</sub> \$874,215	106%	20%	-100%		
\$425,015 \$0	\$720,704	\$3,340	\$1,015	100 /0	<b>79%</b>	-70%		
				170/				
\$117,881 \$260	\$149,427 \$400	\$174,596 \$666	\$137,530 \$0	17%	-8%	-21%		
			\$0 \$0					
\$0 \$0	\$36,468 \$22,845	\$28,350 \$0			4000/			
\$0 \$21.005	\$22,845	\$0 \$62,211	\$0 \$60.071	4000/	-100%	00/		
\$31,095	\$73,821 \$00,225	\$63,211 \$80,806	\$69,071 \$100 542	122%	-6%	9%		
-\$23,638	\$99,235 \$201,122	\$89,806 \$224,257	\$109,542 \$261,016		10%	22%		
\$43,292	\$201,132	\$224,357	\$261,016	> 500%	30%	16%		
\$2,281	\$8,840	\$1,697 \$125,425	\$1,462	-36%	-83%	-14%		
\$12,474	\$112,340	\$125,425	\$110,306	> 500%	-2%	-12%		
\$0	\$186,560	\$216,365	\$45	4.6707	-100%	-100%		
\$3,088	\$0	\$0	\$6,378	107%				



Student Instructional Category Overhead and Operational Total	Account27700Student Transportation; Contracted Transportation Services27900Student Transportation; Other Student Transportation Services27910Student Transportation; Bus Driver Training31100Food Services Operations; Service Area Direction31200Food Services Operations; Food Preparation and Dispensing31400Food Services Operations; Food Purchases	FY 1999 \$278,907 \$1,006 \$0 \$9,550 \$154,852 \$125,824 \$1,349,321	FY 2006 \$464 \$1,919 \$65 \$21,924 \$196,728 \$162,617 \$2,197,247	FY 2008 \$1,782 \$1,234 \$0 \$32,109 \$186,621 \$175,836 \$2,429,662	FY 2009 \$100 \$1,344 \$0 \$39,848 \$201,330 \$179,067 \$2,357,377	10 Year Increase -100% 34% 317% 30% 42% 75%	3 Year Increase -78% -30% -100% 82% 2% 10% 7%	1 Year Increase -94% 9% 24% 8% 2% -3%
		ψ1,040,021	Ψ2,107,247	Ψ2,423,002	Ψ2,001,011	1070	170	-070
Nonoperational	<ul> <li>33400 Athletic Coaches</li> <li>43000 Facilities Acquisition and Construction; Professional Services</li> <li>44000 Facilities Acquisition and Construction; Educational Specifications Development</li> <li>45100 Building Acquisition, Construction and Improvements</li> <li>45200 Building Acquisition, Construction and Improvement; Energy Savings Contracts</li> <li>45300 Building Acquisition, Construction and Improvement; Skilled Craft Employees</li> <li>47000 Facilities Acquisition and Construction; Purchase of Mobile or Fixed Equipment</li> <li>49000 Facilities Acquisition and Construction; Other Facilities Acquisition and Construction</li> <li>51600 Debt Services; Principal on Debt; Other Department of Local Government Finance Approved Debt</li> <li>52200 Debt Services; Lease Rental; Buildings; Principal</li> <li>59200 Other Debt Services Obligations; Bank Fee</li> </ul>	\$47,186 \$0 \$0 \$211,251 \$46,550 \$0 \$21,729 \$24,493 \$0 \$4,647 \$1,041,490 \$0	\$75,433 \$2,926 \$3,500 \$108,354 \$104,950 \$0 \$65,472 \$0 \$478,850 \$0 \$656,563 \$57	\$82,054 \$145 \$0 \$171,737 \$27,469 \$0 \$80,596 \$6,393 \$320,163 \$507,494 \$651,528 \$0	\$91,756 \$5,249 \$0 \$152,084 \$6,119 \$51,300 \$139,067 \$0 \$319,996 \$610,688 \$652,158 \$0	94% -28% -87% > 500% -100% > 500% -37%	22% 79% -100% 40% -94% 112% -33% -1% -1%	12% > 500% -11% -78% 73% -100% 0% 20% 0%
Nonoperational Total		\$1,397,346	\$1,496,105	\$1,847,578	\$2,028,416	45%	36%	10%
Prorated By Fund	26491 2007 Account Code - PERF 26492 2007 Account Code - Social Security 26493 2007 Account Code - Workmen's Compensation 26494 2007 Account Code - Group Insurance 26496 2007 Account Code - Unemployment Compensation 26498 2007 Account Code - Severance / Early Retirement Pay	\$38,221 \$337,931 \$15,010 \$508,788 \$3,869 \$111,805	\$26,560 \$427,641 \$37,848 \$801,801 \$5,289 \$89,807	\$21,696 \$214,203 \$5,814 \$467,431 \$1,977 \$58,599	\$0 \$0 \$0 \$0 \$0 \$0 \$0 \$0			
Prorated By Fund Total		\$1,015,624	\$1,388,946	\$769,721	\$0			

## School Corporation Expenditures by Expenditure Type Biannual Financial Report Data Liberty-Perry Com School Corp (1895)

