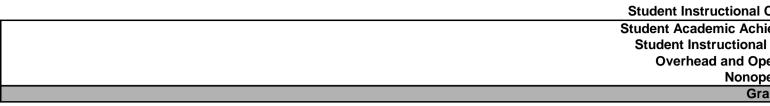
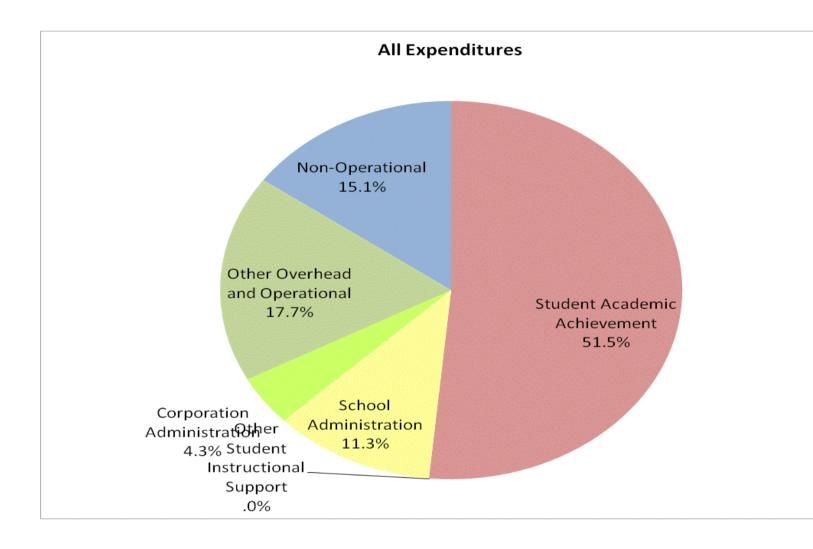
KIPP Lead College Prep Charter (9635)

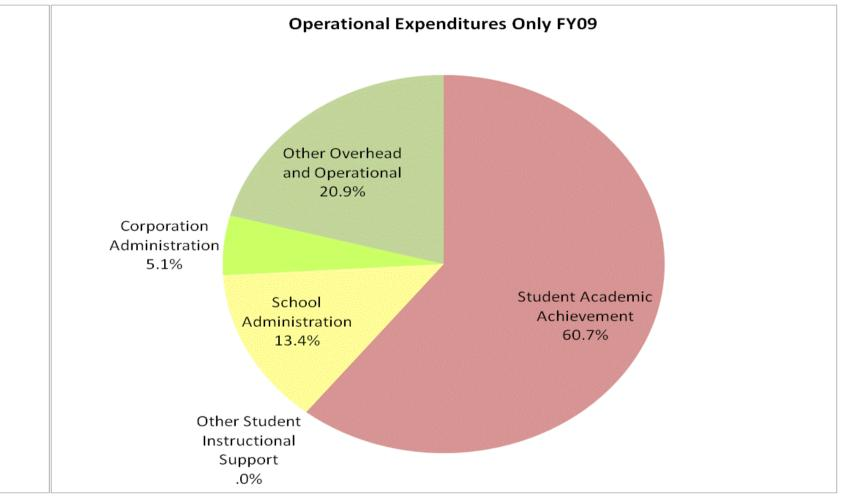


Student Instructional Expenditures (Academic Achievement plus



School Corporation Expenditures by Expenditure Type Biannual Financial Report Data KIPP Lead College Prep Charter (9635)

	FY99 % of Total		FY06 % of Total		FY08 % of Total		FY09 % of Total		
I Category	FY 1999	Ехр	FY 2006	Ехр	FY 2008	Exp	FY 2009	Ехр	
hievement	\$0		\$18,173	47.4%	\$965,607	55.3%	\$1,439,498	51.5%	
al Support	\$0		\$6,395	16.7%	\$177,311	10.1%	\$316,772	11.3%	
perational	\$0		\$5,110	13.3%	\$371,264	21.2%	\$614,772	22.0%	
perational	\$0		\$8,623	22.5%	\$233,415	13.4%	\$422,066	15.1%	
rand Total	\$0		\$38,301		\$1,747,598	7192%	\$2,793,108		
		FY1999		FY2006		FY2008		FY2009	
s Support)				64.1%		65.4%		62.9%	





Student Instructional Category	Account	FY 1999	FY 2006	FY 2008	FY 2009	10 Year Increase 3 Year Increase 1	Year Increase
Student Academic Achievement							
	 11200 Regular Programs; Middle/Junior High 12610 Learning Disability 22120 Improvement of Instruction; Instruction and Curriculum Development 22130 Improvement of Instruction; Instructional Staff Training 22220 Library/Media Services; School Library 22360 Instruction, Related Technology; Network Support 26497 2007 Account Code - Teachers Retirement Fund 	\$0 \$0 \$0 \$0 \$0 \$0 \$0 \$0	\$16,546 \$0 \$0 \$0 \$0 \$0 \$0 \$0	\$880,523 \$0 \$7,749 \$8,056 \$1,053 \$168 \$21,215	\$1,391,738 \$425 \$125 \$44,532 \$0 \$2,678 \$0	> 500%	58% -98% 453% -100% > 500%
Student Academic Achievement Total		\$0	\$16,546	\$918,763	\$1,439,498	> 500%	57%
Student Instructional Support	24100 Office of The Principal	\$0	\$5,769	\$167,795	\$316,772	> 500%	89%
Student Instructional Support Total		\$0	\$5,769	\$167,795	\$316,772	> 500%	89%
Overhead and Operational Overhead and Operational Total	 23210 Executive Administration; Office of The Superintendent 23220 Executive Administration; Community Relations 25150 Fiscal Services; Payroll Services 25160 Fiscal Services; Financial Accounting 25191 Other Fiscal Services; Refund of Revenue 25195 Other Fiscal Services; Bank Account Service Charge 25720 Personnel Services; Recruitment and Placement 26200 Operation and Maintenance of Plant Services; Maintenance of Buildings 26499 2007 Account Code - Other 26600 Operation and Maintenance of Plant Services; Insurance 26770 Operation and Maintenance of Plant Services; Insurance 26700 Operation; Contracted Transportation Services 31200 Food Services Operations; Food Purchases 31900 Other Food Services 	\$0 \$0 \$0 \$0 \$0 \$0 \$0 \$0 \$0 \$0 \$0 \$0 \$0 \$	\$0 \$4,000 \$74 \$1,000 \$0 \$20 \$16 \$0 \$0 \$0 \$0 \$0 \$0 \$0 \$0 \$0 \$0 \$0 \$0 \$0	\$18,934 \$7,608 \$3,371 \$17,917 \$48 \$310 \$0 \$29,804 \$3,061 \$0 \$16,085 \$131,395 \$53 \$138,533 \$138,533 \$4,147 \$371,264	\$54,091 \$8,768 \$4,315 \$40,191 \$12,352 \$309 \$214 \$49,958 \$0 \$1,193 \$22,809 \$187,650 \$70 \$214,737 \$18,114 \$614,772	119% > 500% > 500% > 500% > 500%	186% 15% 28% 124% > 500% 0% 68% 42% 43% 33% 55% 337% 66%
Nonoperational	 33990 Other Community Services; Other 45100 Building Acquisition, Construction and Improvements 45500 Facilities Acquisition and Construction; Rent of Buildings, Facilities, and Equipment 46000 Facilities Acquisition and Construction; Purchase of Moveable Equipment 51500 Debt Services; Principal on Debt; Bond Anticipation Notes 52200 Debt Services; Interest on Debt; Temporary Loans 52500 Debt Services; Interest on Debt; Bond Anticipation Notes 53400 Debt Services; Lease Rental; Other ; Principal 54200 Common School Fund; Principal 	\$0 \$0 \$0 \$0 \$0 \$0 \$0 \$0 \$0 \$0	\$0 \$0 \$7,123 \$1,500 \$0 \$0 \$0 \$0 \$0 \$0	\$10,765 \$12,134 \$137,763 \$34,696 \$0 \$98 \$0 \$0 \$37,959	\$6,631 \$80,843 \$121,894 \$140,953 \$5,730 \$354 \$6,628 -\$5,730 \$34,738	> 500% > 500%	-38% > 500% -12% 306% 262% -8%
Nonoperational Total	54250 Common School Fund; Interest	\$0 \$0	\$0 \$8,623	\$0 \$233,415	\$30,025 \$422,066	> 500%	81%
			+-,	,,	,,,,,,,,,,,,,,,,,,,,,,,,,,,,,,,,,,,		
Prorated By Fund	26491 2007 Account Code - PERF 26492 2007 Account Code - Social Security 26494 2007 Account Code - Group Insurance 26496 2007 Account Code - Unemployment Compensation	\$0 \$0 \$0 \$0	\$0 \$1,576 -\$155 \$832	\$3,591 \$29,532 \$21,162 \$2,076	\$0 \$0 \$0 \$0 \$0		
Prorated By Fund Total		\$0	\$2,253	\$56,361	ΦŪ		

School Corporation Expenditures by Expenditure Type Biannual Financial Report Data KIPP Lead College Prep Charter (9635)

