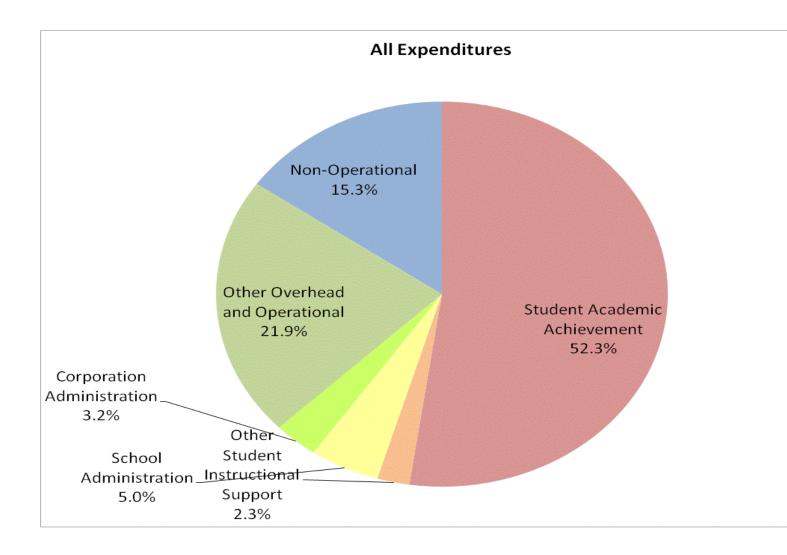
unity Sch Corp (6900)	Student Instructional Cat
	Student Academic Achieve
	Student Instructional Su
	Overhead and Opera
	Nonopera
	Grand

Student Instructional Expenditures (Academic Achievement plus S

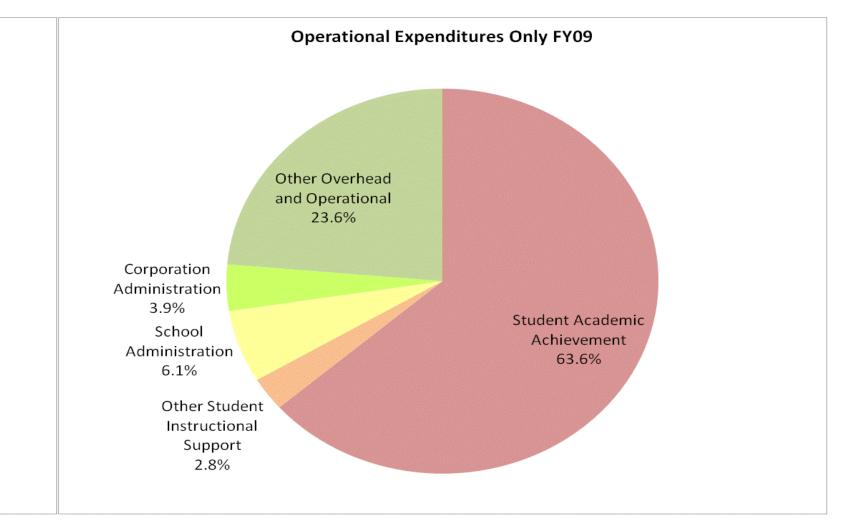


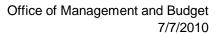
Jac-Cen-Del Commu

1

School Corporation Expenditures by Expenditure Type Biannual Financial Report Data Jac-Cen-Del Community Sch Corp (6900)

	FY99 % of Total		FY06 % of Total		FY08 % of Total		FY09 % of Total	
Category	FY 1999	Ехр	FY 2006	Ехр	FY 2008	Ехр	FY 2009	Ехр
nievement	\$3,187,269	40.8%	\$4,656,778	54.1%	\$4,547,172	54.5%	\$4,474,265	52.3%
I Support	\$596,603	7.6%	\$617,470	7.2%	\$664,971	8.0%	\$625,490	7.3%
perational	\$1,632,683	20.9%	\$2,162,679	25.1%	\$2,086,290	25.0%	\$2,144,694	25.1%
perational	\$2,401,167	30.7%	\$1,171,460	13.6%	\$1,044,147	12.5%	\$1,308,461	15.3%
and Total	\$7,817,722		\$8,608,388		\$8,342,580	-1%	\$8,552,910	
-								-
		FY1999		FY2006		FY2008		FY2009
Support)		48.4%		61.3%		62.5%		59.6%

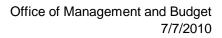




Student Instructional Category	Account
Student Academic Achievement	
	11050Regular Programs; Full Day Kindergarten11100Regular Programs; Elementary11300Regular Programs; High School11420Vocational Education; Agriculture B11421Vocational Education; Industrial Education B12110Gifted And Talented; Gifted and Talented12210Mental Disabilities; Mild Mental Disabilities12240Physical Impairment; Hearing Impairment12410Emotional Disabilities; Emotional Disabilities; Full Time12810Special Education Preschool12900Other Special Programs13000Adult/Continuing Education Programs; Adult Basic Education14100Summer School Programs; Elementary14300Summer School Programs; High School16100Remediation Testing16200Preventive Remediation17300Payments to Other Governmental Units Within State; Area Vocational School (Participating Share)17400Payments to Other Governmental Units Within State; Other22121Improvement of Instruction; Instruction and Curriculum Development21131Improvement of Instruction; Instruction and Curriculum Development21232Library/Media Services; Actol Library22332Library/Media Services; Computer Assisted Instruction Services22342Library/Media Services; Computer Assisted Instruction Services2334Instruction, Related Technology; Technology Service Supervision and Administration2345Textbooks for Rent or Resale; Textbooks and Workbooks2445Textbooks for Rent or Resale; Textbooks and Workbooks
Student Academic Achievement Total	26497 2007 Account Code - Teachers Retirement Fund
Student Instructional Support	
	 21210 Guidance Services; Service Area Direction 21220 Guidance Services; Counseling Services 21340 Health Services; Nurse Services 21590 Speech Pathology and Audiology Services; Other Speech Pathology and Audiology Services 24100 Office of The Principal 24900 Other Support Services, School Administration
Student Instructional Support Total	
Overhead and Operational	 23110 Board of Education; Service Area Direction 23150 Board of Education; Legal Services 23160 Board of Education; Promotion Expenses 23190 Board of Education; Other Governing Body Services 23210 Executive Administration; Office of The Superintendent 25110 Fiscal Services; Office of The Business Manager 25120 Fiscal Services; Service Area Direction 25190 Fiscal Services; Payroll Services 25191 Other Fiscal Services; Refund of Revenue 25192 Other Fiscal Services; Patrol of Revenue 25193 Other Fiscal Services; Bank Account Service Charge 25194 Other Fiscal Services; Cash Change 25750 Personnel Services; Personnel Services 25990 Other Support Services, Central 2600 Operation and Maintenance of Plant Services; Maintenance of Buildings 26300 Operation and Maintenance of Plant Services; Maintenance of Grounds 26495 2007 Account Code - Support Services, Central ; Other Staff Services ; Official Bonds 26500 Operation and Maintenance of Plant Services; Whintenance of Equipment 26500 Operation and Maintenance of Plant Services; Maintenance of Icquipment 26500 Operation and Maintenance of Plant Services; Maintenance of Grounds 26500 Operation and Maintenance of Plant Services; Vehicle Maintenance of Icquipment 26500 Operation and Maintenance of Plant Services; Vehicle Maintenance of Icquipment 26500 Operation and Maintenance of Plant Services; Vehicle Maintenance (not buses) 26700 Operation and Maintenance of Plant Services; Insurance 27010 Student Transportation; Service Area Direction 27100 Student Transportation; Vehicle Operation

School Corporation Expenditures by Expenditure Type Biannual Financial Report Data Jac-Cen-Del Community Sch Corp (6900)

	r Increase
	00/
\$0 \$0 \$92,952 \$100,412	8%
\$1,103,578 \$1,464,320 \$1,564,741 \$1,866,018 69% 27%	19%
\$809,034 \$1,147,237 \$1,325,510 \$1,514,454 87% 32% \$0 \$0 \$32,183 \$7,424	14%
\$0 \$0 \$32,183 \$7,424 \$0 \$0 \$344 \$10,407	-77% > 500%
\$0 \$52,043 \$29,072 \$3,316 -94%	-89%
\$239,676 \$389,406 \$392,381 \$411,139 72% 6%	-09%
\$0 \$0 \$27,891 \$20,178	-28%
\$0 \$0 \$32,912 \$59,214	80%
\$0 \$0 \$272 \$105	-61%
\$14,771 \$22,187 \$44,924 \$47,705 223% 115%	6%
\$25,059 \$95 \$115,023 \$160,948 > 500% > 500%	40%
\$1,402 \$0 \$0 -100%	
\$4,605 \$5,908 \$1,132 \$2,760 -40% -53%	144%
\$14,386 \$18,430 \$3,970 \$0 -100% -100%	-100%
\$23,279 \$4,665 \$0 \$7,368 -68% 58%	
\$0 \$0 \$1,360 \$329	-76%
\$125,517 \$178,196 \$89,883 \$0 -100% -100%	-100%
\$193,890 \$297,768 \$161,248 \$0 -100% -100%	-100%
\$0 \$0 \$0 \$11,922	
\$2,470 \$0 \$0 \$0 -100%	5000/
\$144 \$0 \$1,290 \$21,159 > 500%	> 500%
\$0 \$0 \$0 \$6,640 \$7,205 \$0 \$0 \$0 \$0 \$0 \$0 \$0 \$0	
\$7,305 \$0 \$0 \$0 -100% \$86,827 \$103,154 \$67,385 \$31,401 -64% -70%	-53%
\$447 \$6,071 \$1,802 \$1,183 164% -81%	-34%
\$2,270 \$2,895 \$375 \$63 -97% -98%	-34 %
\$13,573 \$0 \$0 \$0 -100%	0070
\$0 \$29,050 \$42,488 \$86,496 198%	104%
\$0 \$958 \$850 \$0 -100%	-100%
\$40,721 \$85,792 \$0 \$0 -100% -100%	
\$300 \$2,177 \$300 \$0 -100% -100%	-100%
\$9,593 \$13,435 \$76,346 \$103,624 > 500% > 500%	36%
\$116,250 \$188,515 \$94,266 \$0	
\$2,835,096 \$4,012,303 \$4,200,900 \$4,474,265 58% 12%	7%
\$0 \$0 \$33,886 \$60,755	79%
\$114,729 \$133,157 \$118,718 \$104,588 -9% -21%	-12%
\$114,729\$133,157\$118,718\$104,588-9%-21%\$21,687\$24,842\$26,402\$32,11148%29%	
\$114,729 \$133,157 \$118,718 \$104,588 -9% -21% \$21,687 \$24,842 \$26,402 \$32,111 48% 29% \$0 \$272 \$0 \$0 -100%	-12% 22%
\$114,729 \$133,157 \$118,718 \$104,588 -9% -21% \$21,687 \$24,842 \$26,402 \$32,111 48% 29% \$0 \$272 \$0 \$0 -100% \$377,658 \$359,472 \$428,936 \$427,814 13% 19%	-12% 22% 0%
\$114,729 \$133,157 \$118,718 \$104,588 -9% -21% \$21,687 \$24,842 \$26,402 \$32,111 48% 29% \$0 \$272 \$0 \$0 -100% \$377,658 \$359,472 \$428,936 \$427,814 13% 19% \$0 \$0 \$707 \$223 \$100	-12% 22% 0% -69%
\$114,729 \$133,157 \$118,718 \$104,588 -9% -21% \$21,687 \$24,842 \$26,402 \$32,111 48% 29% \$0 \$272 \$0 \$0 -100% \$377,658 \$359,472 \$428,936 \$427,814 13% 19%	-12% 22% 0%
\$114,729 \$133,157 \$118,718 \$104,588 -9% -21% \$21,687 \$24,842 \$26,402 \$32,111 48% 29% \$0 \$272 \$0 \$0 -100% \$377,658 \$359,472 \$428,936 \$427,814 13% 19% \$0 \$0 \$707 \$223 \$100	-12% 22% 0% -69%
\$114,729 \$133,157 \$118,718 \$104,588 -9% -21% \$21,687 \$24,842 \$26,402 \$32,111 48% 29% \$0 \$272 \$0 \$0 -100% \$377,658 \$359,472 \$428,936 \$427,814 13% 19% \$0 \$0 \$707 \$223 \$100	-12% 22% 0% -69%
\$114,729 \$133,157 \$118,718 \$104,588 -9% -21% \$21,687 \$24,842 \$26,402 \$32,111 48% 29% \$0 \$272 \$0 \$0 -100% \$377,658 \$359,472 \$428,936 \$427,814 13% 19% \$0 \$0 \$707 \$223 21% \$514,073 \$517,743 \$608,649 \$625,490 22% 21%	-12% 22% 0% -69% 3%
\$114,729 \$133,157 \$118,718 \$104,588 -9% -21% \$21,687 \$24,842 \$26,402 \$32,111 48% 29% \$0 \$272 \$0 \$0 -100% \$377,658 \$359,472 \$428,936 \$427,814 13% 19% \$0 \$0 \$707 \$223 1% \$514,073 \$517,743 \$608,649 \$625,490 22% 21% \$17,557 \$15,332 \$16,348 \$15,525 -12% 1%	-12% 22% 0% -69% 3%
\$114,729 \$133,157 \$118,718 \$104,588 -9% -21% \$21,687 \$24,842 \$26,402 \$32,111 48% 29% \$0 \$272 \$0 \$0 -100% \$377,658 \$359,472 \$428,936 \$427,814 13% 19% \$0 \$0 \$707 \$223 - - - \$514,073 \$517,743 \$608,649 \$625,490 22% 21% \$17,557 \$15,332 \$16,348 \$15,525 -12% 1% \$15,522 \$6,168 \$7,696 \$11,685 -25% 89% \$2,551 \$3,784 \$3,912 \$3,854 51% 2% \$17,315 \$42,656 \$9,413 \$6,591 -62% -85%	-12% 22% 0% -69% 3% -5% 52%
\$114,729 \$133,157 \$118,718 \$104,588 -9% -21% \$21,687 \$24,842 \$26,402 \$32,111 48% 29% \$0 \$272 \$0 \$0 -100% \$377,658 \$359,472 \$428,936 \$427,814 13% 19% \$0 \$0 \$707 \$223 20% 21% \$514,073 \$517,743 \$608,649 \$625,490 22% 21% \$17,557 \$15,332 \$16,348 \$15,525 -12% 1% \$15,522 \$6,168 \$7,696 \$11,685 -25% 89% \$2,551 \$3,784 \$3,912 \$3,854 51% 2% \$17,315 \$42,656 \$9,413 \$6,591 -62% -85% \$155,290 \$188,790 \$173,434 \$132,875 -14% -30%	-12% 22% 0% -69% 3% -5% 52% -1% -30% -23%
\$114,729 \$133,157 \$118,718 \$104,588 -9% -21% \$21,687 \$24,842 \$26,402 \$32,111 48% 29% \$0 \$272 \$0 \$0 -100% \$377,658 \$359,472 \$428,936 \$427,814 13% 19% \$0 \$0 \$707 \$223 - - - \$514,073 \$517,743 \$608,649 \$625,490 22% 21% \$514,073 \$517,743 \$608,649 \$625,490 22% 21% \$17,557 \$15,332 \$16,348 \$15,525 -12% 1% \$15,522 \$6,168 \$7,696 \$11,685 -25% 89% \$2,551 \$3,784 \$3,912 \$3,854 51% 2% \$17,315 \$42,656 \$9,413 \$6,591 -62% -85% \$17,315 \$42,656 \$9,413 \$132,875 -14% -30% \$0 \$0 \$27,160 \$56,914 50 50 50	-12% 22% 0% -69% 3% -5% 52% -1% -30% -23% 110%
\$114,729 \$133,157 \$118,718 \$104,588 -9% -21% \$21,687 \$24,842 \$26,402 \$32,111 48% 29% \$0 \$272 \$0 \$0 -100% \$377,658 \$359,472 \$428,936 \$427,814 13% 19% \$0 \$0 \$707 \$223 - - - \$514,073 \$517,743 \$608,649 \$625,490 22% 21% \$17,557 \$15,332 \$16,348 \$15,525 -12% 1% \$17,557 \$15,332 \$16,348 \$15,525 -12% 1% \$15,522 \$6,168 \$7,696 \$11,685 -25% 89% \$2,551 \$3,784 \$3,912 \$3,854 51% 2% \$17,315 \$42,656 \$9,413 \$6,591 -62% -85% \$17,315 \$42,656 \$9,413 \$6,591 -62% -85% \$155,290 \$188,790 \$173,434 \$132,875 -14% -30% \$0 \$0 \$27,160 \$56,914 -69% -	-12% 22% 0% -69% 3% -5% 52% -1% -30% -23% 110% -81%
\$114,729 \$133,157 \$118,718 \$104,588 -9% -21% \$21,687 \$24,842 \$26,402 \$32,111 48% 29% \$0 \$272 \$0 \$0 -100% \$377,658 \$359,472 \$428,936 \$427,814 13% 19% \$0 \$0 \$707 \$223 ************************************	-12% 22% 0% -69% 3% -5% 52% -1% -30% -23% 110% -81% 88%
\$114,729 \$133,157 \$118,718 \$104,588 -9% -21% \$21,687 \$24,842 \$26,402 \$32,111 48% 29% \$0 \$272 \$0 \$0 -100% \$377,658 \$359,472 \$428,936 \$427,814 13% 19% \$0 \$0 \$707 \$223 ************************************	-12% 22% 0% -69% 3% -5% 52% -1% -30% -23% 110% -81% 88% 45%
\$114,729 \$133,157 \$118,718 \$104,588 -9% -21% \$21,687 \$24,842 \$26,402 \$32,111 48% 29% \$0 \$272 \$0 \$0 -100% \$377,658 \$359,472 \$428,936 \$427,814 13% 19% \$0 \$0 \$707 \$223 ************************************	-12% 22% 0% -69% 3% -5% 52% -1% -30% -23% 110% -81% 88% 45% 25%
$\begin{array}{c ccccccccccccccccccccccccccccccccccc$	-12% 22% 0% -69% 3% -5% 52% -1% -30% -23% 110% -81% 88% 45%
$\begin{array}{c ccccccccccccccccccccccccccccccccccc$	-12% 22% 0% -69% 3% -5% 52% -1% -30% -23% 110% -81% 88% 45% 25% 2%
\$114,729 \$133,157 \$118,718 \$104,588 -9% -21% \$21,687 \$24,842 \$26,402 \$32,111 48% 29% \$0 \$272 \$0 \$0 -100% \$377,658 \$359,472 \$428,936 \$427,814 13% 19% \$0 \$0 \$707 \$223 ************************************	-12% 22% 0% -69% 3% -5% 52% -1% -30% -23% 110% -81% 88% 45% 25%
\$114,729 \$133,157 \$118,718 \$104,588 -9% -21% \$21,687 \$24,842 \$26,402 \$32,111 48% 29% \$0 \$272 \$0 \$0 -100% \$377,658 \$359,472 \$428,936 \$427,814 13% 19% \$0 \$0 \$707 \$223 - - - \$514,073 \$517,743 \$608,649 \$625,490 22% 21% \$17,557 \$15,332 \$16,348 \$15,525 -12% 1% \$17,557 \$15,332 \$16,348 \$15,525 -12% 1% \$17,557 \$15,332 \$16,348 \$15,525 -12% 1% \$17,557 \$15,332 \$16,348 \$15,525 -12% 1% \$17,557 \$15,372 \$60,8649 \$625,490 22% \$1% \$17,557 \$15,372 \$61,68 \$7,696 \$11,685 -25% 89% \$2,551 \$3,784 \$3,912 \$3,854 51% 2% \$17,315 \$42,656 \$9,413 \$6,591	-12% 22% 0% -69% 3% -5% 52% -1% -30% -23% 110% -81% 88% 45% 25% 2%
$\begin{array}{c ccccccccccccccccccccccccccccccccccc$	-12% 22% 0% -69% 3% 52% -1% -30% -23% 110% -81% 88% 45% 25% 2% 2%
$\begin{array}{c ccccccccccccccccccccccccccccccccccc$	-12% 22% 0% -69% 3% -5% 52% -1% -30% -23% 110% -81% 88% 45% 25% 2%
$\begin{array}{c ccccccccccccccccccccccccccccccccccc$	-12% 22% 0% -69% 3% -5% 52% -1% -30% -23% 110% -81% 88% 45% 25% 2% 2% > 500%
$\begin{array}{c ccccccccccccccccccccccccccccccccccc$	-12% 22% 0% -69% 3% 52% -1% -30% -23% 110% -81% 88% 45% 25% 2% 2%
$\begin{array}{c ccccccccccccccccccccccccccccccccccc$	-12% 22% 0% -69% 3% -5% 52% -1% -30% -23% 110% -81% 88% 45% 25% 2% 2% > 500%
$\begin{array}{c ccccccccccccccccccccccccccccccccccc$	-12% 22% 0% -69% 3% 52% -1% -30% -23% 110% -81% 88% 45% 25% 2% >500% 9% 74%
$\begin{array}{c ccccccccccccccccccccccccccccccccccc$	-12% 22% 0% -69% 3% 52% -1% -30% -23% 110% -81% 88% 45% 25% 2% 2% > 500% 9% 74% 13%



Student Instructional Category Overhead and Operational Total	Account27300Student Transportation; Vehicle Servicing and Maintenance27400Student Transportation; Purchase of School Buses27500Student Transportation; Insurance on Buses27700Student Transportation; Contracted Transportation Services27900Student Transportation; Other Student Transportation Services27910Student Transportation; Bus Driver Training31200Food Services Operations; Food Preparation and Dispensing31400Food Services Operations; Food Purchases31900Other Food Services
Nonoperational	 33200 Community Recreation 33400 Athletic Coaches 33930 Latch Key Kid Program 33940 Child Care Services 33950 Step Ahead 41000 Facilities Acquisition and Construction; Land Acquisition and Development 43000 Facilities Acquisition and Construction; Professional Services 45100 Building Acquisition, Construction and Improvements 45400 Building Acquisition, Construction; Rent of Buildings, Facilities, and Equipment 46000 Facilities Acquisition and Construction; Purchase of Moveable Equipment 47000 Facilities Acquisition and Construction; Purchase of Mobile or Fixed Equipment 52400 Debt Services; Lease Rental; Buildings; Principal 54200 Common School Fund; Principal
Nonoperational Total	
Prorated By Fund	264912007 Account Code - PERF264922007 Account Code - Social Security264942007 Account Code - Group Insurance264962007 Account Code - Unemployment Compensation264982007 Account Code - Severance / Early Retirement Pay
Prorated By Fund Total	

School Corporation Expenditures by Expenditure Type Biannual Financial Report Data Jac-Cen-Del Community Sch Corp (6900)

FY 1999	FY 2006	FY 2008	FY 2009	10 Year Increase	3 Year Increase	1 Year Increase
\$66,753	\$131,612	\$156,660	\$151,913	128%	15%	-3%
\$102,158	\$260,503	\$150,621	\$127,478	25%	-51%	-15%
\$7,898	\$19,991	\$8,328	\$6,076	-23%	-70%	-27%
\$0	\$2,906	\$7,747	\$3,025		4%	-61%
\$4,079	\$3,786	\$2,022	\$8,915	119%	135%	341%
\$400	\$330	\$172	\$480	20%	45%	1 79%
\$117,538	\$136,869	\$171,233	\$180,681	54%	32%	6%
\$117,642	\$142,311	\$161,437	\$177,858	51%	25%	10%
\$18,054	\$22,748	\$50,540	\$10,702	-41%	-53%	-79%
\$1,503,645	\$1,978,419	\$1,986,043	\$2,144,694	43%	8%	8%
¢ 44, 404	* 04,005	* 4.4.000	¢40.007	550/	400/	000/
\$41,431	\$21,335	\$14,068	\$18,697	-55%	-12%	33%
\$64,268	\$92,774	\$101,860	\$98,918	54%	7%	-3%
\$14,731	\$3,825	\$7,464	\$8,091	-45%	112%	8%
\$0	\$3,573	\$3,721	\$2,415	000/	-32%	-35%
\$11,601	\$12,660	\$7,995	\$9,323	-20%	-26%	17%
\$45,455	\$6,487	\$3,670	\$5,317	-88%	-18%	45%
\$10,184	\$17,073	\$108,546	\$130,859	> 500%	> 500%	21%
\$1,296,368	\$257,710	\$93,200	\$347,063	-73%	35%	272%
\$0	\$6,139	\$3,856	\$30	0404	-100%	-99%
\$72,251	\$23,165	\$47,708	\$14,041	-81%	-39%	-71%
\$37	\$36,939	\$17,444	\$55,581	> 500%	50%	219%
\$145,094	\$27,538	\$0	\$0	-100%	-100%	
\$50,172	\$0	\$0	\$0	-100%	00/	00/
\$505,000	\$541,000	\$539,000	\$540,000	7%	0%	0%
\$130,115	\$99,000	\$89,625	\$78,125	-40%	-21%	-13%
\$2,386,707	\$1,149,218	\$1,038,158	\$1,308,461	-45%	14%	26%
\$80,919	\$97,304	\$48,426	\$0			
\$264,132	\$333,861	\$161,391	\$0			
\$231,066	\$515,560	\$283,157	\$0			
\$2,084	\$3,979	\$0	\$0			
\$0	\$0	\$15,856	\$0			
\$578,201	\$950,705	\$508,830	\$0			

