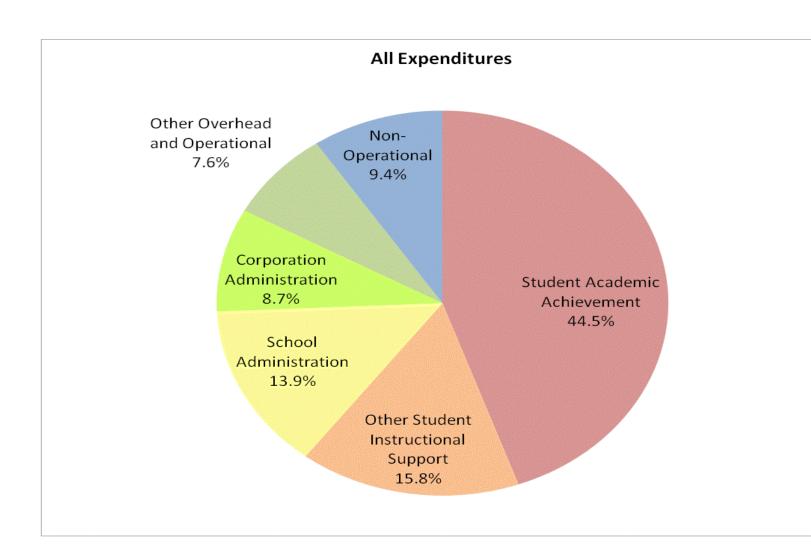
Indplis Metropolitan High School (96	570)
--------------------------------------	------

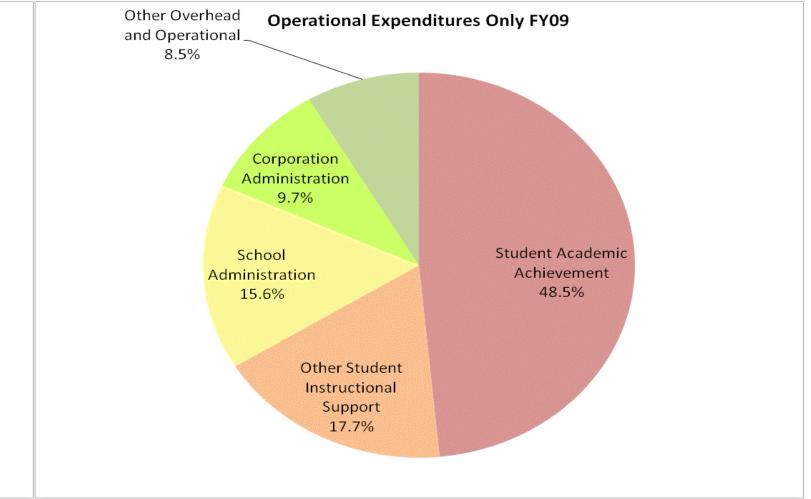
St	tudent Instructional Cat
Stu	udent Academic Achiev
S	Student Instructional St
	Overhead and Opera
	Nonopera
	Grand

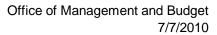
Student Instructional Expenditures (Academic Achievement plus Sup



School Corporation Expenditures by Expenditure Type Biannual Financial Report Data Indplis Metropolitan High School (9670)

		FY99 % of Total		FY06 % of Total		FY08 % of Total		FY09 % of Total
ategory	FY 1999	Ехр	FY 2006	Ехр	FY 2008	Ехр	FY 2009	Ехр
vement	\$0		\$890,709	45.4%	\$1,803,560	50.8%	\$1,827,389	44.5%
Support	\$0		\$383,372	19.6%	\$715,658	20.1%	\$1,222,133	29.8%
rational	\$0		\$221,036	11.3%	\$578,369	16.3%	\$667,156	16.3%
rational	\$0		\$465,592	23.7%	\$455,664	12.8%	\$386,961	9.4%
nd Total	\$0		\$1,960,707		\$3,553,251	109%	\$4,103,638	
-								
		FY1999		FY2006		FY2008		FY2009
upport)				65.0%		70.9%		74.3%





Student Instructional Category	Account	FY 1999	FY 2006	FY 2008	FY 2009 10 Ye	ear Increase 3 Year Increase	1 Year Increase
Student Academic Achievement							
	11300 Regular Programs; High School	\$0	\$693,060	\$1,568,869	\$1,721,563	148%	10%
	15100 Enrichment Programs; Non-Credit	\$0	\$0	\$12,398	\$21,548		74%
	22130 Improvement of Instruction; Instructional Staff Training	\$0 \$0	\$15,103	\$47,278	\$32,709	117% -100%	-31%
	22220 Library/Media Services; School Library 22360 Instruction, Related Technology; Network Support	\$0 \$0	\$5,019 \$15,556	\$0 \$8,006	\$0 \$51,569	-100%	> 500%
	26497 2007 Account Code - Teachers Retirement Fund	\$0 \$0	\$70,161	\$69,425	\$0 \$0	25270	> 500 /0
Student Academic Achievement Total		\$0	\$798,899	\$1,705,977	\$1,827,389	129%	7%
Student Instructional Support							
	21220 Guidance Services; Counseling Services	\$0	\$17,754	\$247,810	\$487,567	> 500%	97%
	21340 Health Services; Nurse Services	\$0	-\$934	\$0	\$30		
	21810 Special Education Administration; Service Area Direction	\$0	\$64,512	\$70,237	\$162,361	152%	131%
Churchenst In struction of Current Tatal	24100 Office of The Principal	\$0	\$263,681	\$381,134	\$572,175	117%	50%
Student Instructional Support Total		\$0	\$345,013	\$699,182	\$1,222,133	254%	75%
Overhead and Operational							
	23150 Board of Education; Legal Services	\$0	\$1,915	\$0	\$0	-100%	
	23210 Executive Administration; Office of The Superintendent	\$0	\$0	\$227,801	\$297,669		31%
	23220 Executive Administration; Community Relations 25150 Fiscal Services; Payroll Services	\$0 ¢0	\$17,367	\$29,830 \$5,087	\$15,466 \$6,515	-11% 119%	-48% 28%
	25150 Fiscal Services, Fayron Services 25160 Fiscal Services; Financial Accounting	\$0 \$0	\$2,976 \$28,764	\$5,087 \$25,850	\$28,718	0%	11%
	25191 Other Fiscal Services; Refund of Revenue	\$0 \$0	\$20,160	\$469	\$1,484	-93%	217%
	25195 Other Fiscal Services; Bank Account Service Charge	\$0	\$1	\$160	\$3,575	> 500%	> 500%
	25720 Personnel Services; Recruitment and Placement	\$0	\$1,064	\$1,100	\$2,355	121%	114%
	26200 Operation and Maintenance of Plant Services; Maintenance of Buildings	\$0	\$360	\$248	\$534	48%	116%
	26400 Operation and Maintenance of Plant Services; Maintenance of Equipment	\$0 \$0	\$219	\$0 \$0	\$50	-77%	
	26495 2007 Account Code - Support Services, Central ; Other Staff Services ; Official Bonds 26499 2007 Account Code - Other	\$0 \$0	\$107 \$0	\$0 \$5,179	\$0 \$0		
	26600 Operation and Maintenance of Plant Services; Security Services	\$0 \$0	\$0 \$0	\$173	\$0 \$1,903		> 500%
	26700 Operation and Maintenance of Plant Services; Insurance	\$0	\$22,927	\$21,308	\$19,007	-17%	-11%
	27100 Student Transportation; Vehicle Operation	\$0	\$0	\$0	\$157		
	27300 Student Transportation; Vehicle Servicing and Maintenance	\$0	\$0	\$7,073	\$6,594		-7%
	27400 Student Transportation; Purchase of School Buses	\$0 \$0	\$0 *0	\$99,979	\$0		-100%
	27500 Student Transportation; Insurance on Buses 27700 Student Transportation; Contracted Transportation Services	\$0 \$0	\$0 \$35,094	\$547 \$67,565	\$1,610 \$52,148	49%	194% -23%
	31200 Food Services Operations; Food Preparation and Dispensing	\$0 \$0	\$6,055	\$7,409	\$7,143	18%	-4%
	31400 Food Services Operations; Food Purchases	\$0	\$75,384	\$66,591	\$212,634	182%	219%
	31900 Other Food Services	\$0	\$8,643	\$5,631	\$9,594	11%	70%
Overhead and Operational Total		\$0	\$221,036	\$572,000	\$667,156	202%	17%
Nonoperational							
	33990 Other Community Services; Other	\$0	\$0	\$24,936	\$36,682		47%
	45500 Facilities Acquisition and Construction; Rent of Buildings, Facilities, and Equipment	\$0	\$25,545	\$32,607	\$103,434	305%	217%
	46000 Facilities Acquisition and Construction; Purchase of Moveable Equipment	\$0	\$440,047	\$298,059	\$167,014	-62%	-44%
	54200 Common School Fund; Principal	\$0 \$0	\$0 *0	\$100,062	\$46,676		-53%
Nonoperational Total	54250 Common School Fund; Interest	\$0 \$0	\$0 \$465,592	\$0 \$455,664	\$33,155 \$386,961	-17%	-15%
		ΨŬ	\$ +00,002	\$ +00,004	<i>\\</i>	11 /0	1070
Prorated By Fund			.	•			
	26492 2007 Account Code - Social Security	\$0 \$0	\$55,512	\$52,991	\$0 \$0		
	26493 2007 Account Code - Workmen's Compensation 26494 2007 Account Code - Group Insurance	\$0 \$0	\$2,167 \$67,540	\$0 \$65,012	\$0 \$0		
	26494 2007 Account Code - Group instrance 26496 2007 Account Code - Unemployment Compensation	\$0 \$0	\$4,950	\$2,426	\$0 \$0		
Prorated By Fund Total		\$0	\$130,168	\$120,429	\$0		
			•				

School Corporation Expenditures by Expenditure Type Biannual Financial Report Data Indplis Metropolitan High School (9670)

