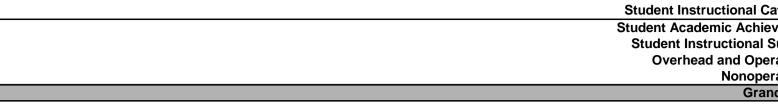
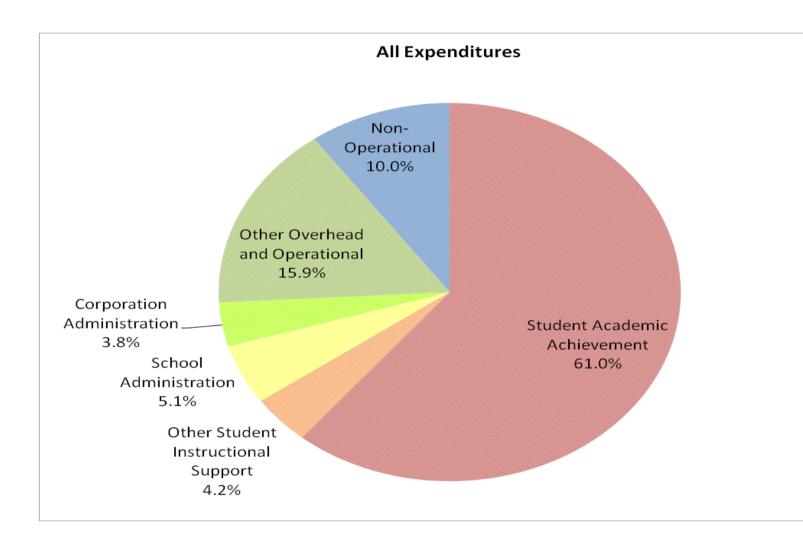
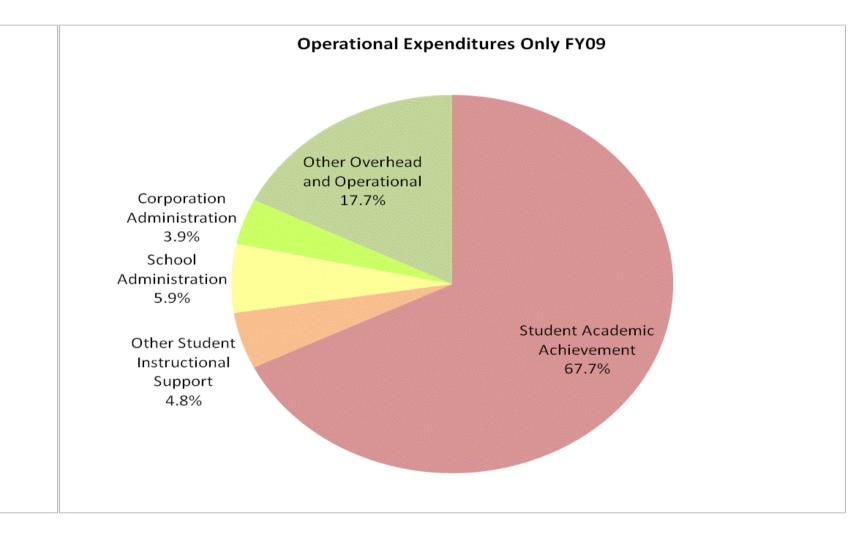
Fort Wayne Community Schools (235)



Student Instructional Expenditures (Academic Achievement plus Su



		FY99 % of Total		FY06 % of Total		FY08 % of Total		FY09 % of Total
Category	FY 1999	Ехр	FY 2006	Exp	FY 2008	Ехр	FY 2009	Exp
evement	\$142,598,830	59.8%	\$204,376,949	61.3%	\$208,302,697	60.9%	\$205,942,924	61.0%
Support	\$19,748,881	8.3%	\$29,176,505	8.8%	\$30,316,355	8.9%	\$31,432,914	9.3%
erational	\$49,263,657	20.6%	\$63,335,567	19.0%	\$68,280,080	20.0%	\$66,356,734	19.7%
erational	\$27,005,361	11.3%	\$36,491,075	10.9%	\$35,184,853	10.3%	\$33,666,159	10.0%
and Total	\$238,616,730		\$333,380,096		\$342,083,984	1%	\$337,398,731	
		FY1999		FY2006		FY2008		FY2009
Support)		68.0%		70.1%		69.8%		70.4%





Student Instructional Category	Account				
Student Academic Achievement					
	11025 Regular Programs; Non Spec Ed Preschool				
	11050 Regular Programs; Full Day Kindergarten 11100 Regular Programs; Elementary				
	11200 Regular Programs; Middle/Junior High				
	11300 Regular Programs; High School				
	11350 Regular Programs; High School; Academic Honors Diploma				
	11355 Regular Programs; High School; Academic Honors High Ability Student Programs				
	11410 Vocational Education; Agriculture A 11430 Vocational Education; Distributive Education				
	11430 Vocational Education; Health Occupations				
	11460 Vocational Education; Occupational Home Economics				
	11470 Vocational Education; Business Education				
	11480 Vocational Education; Industrial Education A				
	11510 Vocational Education; Cooperative Education				
	11520 Vocational Education; Area School Participation 11610 Regular Programs; Alternative Education Programs; Elementary				
	11620 Regular Programs; Alternative Education Programs; Middle/Junior High School				
	11630 Regular Programs; Alternative Education Programs; High School				
	12110 Gifted And Talented; Gifted and Talented				
	12150 Gifted And Talented; High Ability Student Programs				
	12210 Mental Disabilities; Mild Mental Disabilities				
	12220 Mental Disabilities; Moderate Mental Disabilities 12230 Mental Disabilities; Severe Mental Disabilities				
	1230 Physical Impairment; Orthopedic Impairment				
	12320 Physical Impairment; Multiple Disabilities				
	12330 Physical Impairment; Visual Impairment				
	12340 Physical Impairment; Hearing Impairment				
	12350 Physical Impairment; Homebound				
	12410 Emotional Disabilities; Emotional Disabilities; Full Time 12520 Culturally Different; Compensatory				
	12610 Learning Disability				
	12710 Equal Opportunity At Risk				
	12810 Special Education Preschool				
	12900 Other Special Programs				
	13100 Adult/Continuing Education Programs; Adult Basic Education 13300 Adult/Continuing Education Programs; Occupational Programs				
	13600 Adult/Continuing Education Programs; Special Interest Programs				
	13900 Adult/Continuing Education Programs; Other Adult/Continuing Education Program				
	14100 Summer School Programs; Elementary				
	14200 Summer School Programs; Middle/Junior High School				
	14300 Summer School Programs; High School				
	16100 Remediation Testing 17100 Payments to Other Governmental Units Within State; Transfer Tuition				
	22110 Improvement of Instruction; Service Area Direction				
	22120 Improvement of Instruction; Instruction and Curriculum Development				
	22130 Improvement of Instruction; Instructional Staff Training				
	22190 Improvement of Instruction; Other Improvement of Instructional Services				
	22210 Library/Media Services; Service Area Direction				
	22220 Library/Media Services; School Library 22230 Library/Media Services; Audiovisual				
	22240 Library/Media Services; Educational Television				
	22250 Library/Media Services; Computer Assisted Instruction Services				
	22290 Library/Media Services; Other Educational Media Services				
	22310 Instruction, Related Technology; Technology Service Supervision and Administration				
	22320 Instruction, Related Technology; Student Learning Centers 22360 Instruction, Related Technology; Network Support				
	22300 Instruction, Related Technology, Network Support 22400 Academic Student Assessment				
	22900 Other Support Service, Instructional Staff				
	25510 Textbooks for Rent or Resale; Direction of Rental Service				
	25520 Textbooks for Rent or Resale; Textbooks, Workbooks, and Repairs				
Student Academic Achievement Total	26497 2007 Account Code - Teachers Retirement Fund				
Student Academic Achievement Total					

Student Instructional Support

21110 Attendance and Social Work Services; Service Area Direction

21120 Attendance and Social Work Services; Attendance Services

21140 Attendance and Social Work Services; Pupil Accounting

21190 Attendance and Social Work Services; Other Attendance and Social Work Services

21220 Guidance Services; Counseling Services

				10 Year		
FY 1999	FY 2006	FY 2008	FY 2009		3 Year Increase	1 Year Increase
\$0	\$258,989	\$2,000,833	\$2,220,386		> 500%	11%
\$0 \$0	\$250,989 \$981,584	\$2,000,833 \$7,404,370	\$2,220,380 \$7,497,980		> 500%	1%
\$37,402,709	\$46,107,845	\$53,808,833	\$62,823,088	68%	36%	17%
\$16,124,767	\$17,858,749	\$23,417,786	\$26,747,991	66%	50%	14%
\$18,071,941	\$21,103,531	\$28,115,936	\$32,708,909	81%	55%	16%
\$0	\$155,096	\$97,080	\$55,882		-64%	-42%
\$0	\$0	\$652,768	\$745,908			14%
\$50,334	\$0	\$0	\$0	-100%		
\$105,328	\$128,054	\$162,186	\$188,862	79%	47%	16%
\$165,610	\$304,338	\$366,780	\$383,572	132%	26%	5%
\$190,733	\$195,526	\$306,798	\$444,985	133%	128%	45%
\$412,194 \$616 701	\$208,437 \$726,452	\$249,274 \$1,027,702	\$318,766	-23%	53%	28%
\$616,791 \$273,734	\$726,453 \$326,785	\$1,037,703 \$512,775	\$1,302,868 \$674,616	111% 146%	79% 106%	26% 32%
\$2,800,000	\$3,538,113	\$3,794,812	\$3,779,606	35%	7%	0%
\$0	\$0	\$205,542	\$392,739	0070	170	91%
\$190,011	\$0	\$217,113	\$501	-100%		-100%
\$0	\$0	\$1,317,186	\$2,287,492			74%
\$44,239	\$73,465	\$111,556	\$188,575	326%	157%	69%
\$0	\$382,740	\$0	\$0		-100%	
\$3,099,437	\$7,681,432	\$10,371,742	\$11,887,794	284%	55%	15%
\$951,348	\$1,274,530	\$1,700,710	\$2,368,419	149%	86%	39%
\$488,544	\$2,282,447	\$2,311,513	\$3,056,718	> 500%	34%	32%
\$343,466	\$693,906	\$1,030,122	\$678,652	98%	-2%	-34%
\$223,509	\$80,709 \$144,200	\$90,526	\$97,814 \$72,222	-56%	21%	8%
\$82,882 \$771,439	\$144,300 \$529,467	\$218,320 \$843,105	\$73,223 \$789,835	-12% 2%	-49% 49%	-66% -6%
\$440,385	\$486,535	\$633,142	\$639,447	45%	31%	-0%
\$854,847	\$608,977	\$1,060,774	\$1,237,941	45%	103%	17%
\$510,233	\$1,241,240	\$3,482,550	\$3,637,856	> 500%	193%	4%
\$2,018,985	\$1,438,060	\$1,757,503	\$2,108,574	4%	47%	20%
\$1,841,146	\$2,251,274	\$1,044,297	\$102,128	-94%	-95%	-90%
\$1,293,720	\$1,401,305	\$1,580,334	\$1,875,714	45%	34%	19%
\$822,934	\$1,983,729	\$2,173,678	\$2,181,593	165%	10%	0%
\$0	\$0	\$108,656	\$174,676			61%
\$61,445	\$102,112	\$130,873	\$66,715	9%	-35%	-49%
\$52,335	\$238,844	\$694,860	\$672,591	> 500%	182%	-3%
\$2,583,574 \$998,570	\$2,530,241 \$869,223	\$2,146,150 \$972,380	\$2,157,491 \$1,081,158	-16% 8%	-15% 24%	1% 11%
\$362,262	\$66,161	\$43,973	\$108,473	-70%	64%	147%
\$484,538	\$91,788	\$19,422	\$31,499	-93%	-66%	62%
\$1,985,552	\$1,249,979	\$3,043,962	\$3,394,986	71%	172%	12%
\$0	\$0	\$225	\$228			1%
\$0	\$0	\$595,328	\$1,207,316			103%
\$6,226,912	\$7,737,628	\$3,835,380	\$2,427,978	-61%	-69%	-37%
\$0	\$0	\$4,061,542	\$5,255,831			29%
\$341,824	\$635,006	\$347,370	\$324,488	-5%	-49%	-7%
\$55,646	\$57,071	\$92,296 \$2,268,708	\$152,078	173%	166%	65% 11%
\$2,053,028 \$63,413	\$1,859,802 \$153,408	\$2,368,708 \$132,263	\$2,621,289 \$142,456	28% 125%	41% -7%	8%
\$03,413 \$0	\$100,400	\$91,489	\$188,241	12370	-7 70	106%
\$662,001	\$3,321,135	\$1,279,142	\$0	-100%	-100%	-100%
\$361,493	\$280,012	\$360,700	\$388,201	7%	39%	8%
\$0	\$0	\$153,087	\$305,749			100%
\$0	\$0	\$1,265,957	\$2,569,091			103%
\$0	\$2,045,893	\$1,494,075	\$180,823		-91%	-88%
\$0	\$0	\$184,882	\$766,310			314%
\$0 \$0	\$0 \$0	\$0 ¢4 724	\$355,090			4009/
\$0 \$2,090,542	\$0 \$3,140,059	\$4,734 \$1,594,802	\$0 \$7,871,737	277%	151%	-100% 394%
\$3,605,018	\$6,032,306	\$2,549,052	\$7,871,737	211/0	13170	334 /0
\$112,179,420	\$144,858,284	\$179,648,957	\$205,942,924	84%	42%	15%
\$266,895	\$277,018	\$252,398	\$294,085	10%	6%	17%
\$2,695	\$2,125	\$1,949 \$85,424	\$2,072	-23%	-3%	6% 26%
\$182 \$660,275	\$70,824 \$1,038,082	\$85,424 \$1,206,067	\$116,310 \$1,964,756	> 500% 198%	64% 89%	36% 63%
\$2,865,183	\$3,295,906	\$4,088,803	\$4,915,571	72%	49%	20%
+=,000,100	<i>40,200,000</i>	÷ .,000,000	÷.,	1270		2070



Student Instructional Category	Account21310Health Services; Service Area Direction21320Health Services; Medical Services21340Health Services; Nurse Services21390Health Services; Other Health Services21410Psychological Services; Service Area Direction21420Psychological Testing21520Speech Pathology and Audiology Services; Speech Pathology Services21620Occupational Therapy, Related Services; Occupational Therapy Services21810Special Education Administration; Service Area Direction21990Other Support Services, Students; Other Student Services24100Office of The Principal
Student Instructional Support Total	
Overhead and Operational	 23110 Board of Education; Service Area Direction 23120 Board of Education; Legal Services 23150 Board of Education; Legal Services 23160 Board of Education; Other Governing Body Services 23100 Executive Administration; Other Governing Body Services 23100 Executive Administration; Other Governing Body Services 2320 Executive Administration; Staff Relations and Negotiations 2321 Executive Administration; Staff Relations and Negotiations 2320 Executive Administration; Staff Relations and Negotiations 2321 Fiscal Services; Budgeting 23140 Fiscal Services; Control Area Direction 23180 Fiscal Services; Relation (Accounting) 2319 Fiscal Services; Relation (A Revonue) 2320 Executive Administration; Administration (Bervices) 2310 Other Fiscal Services; Relation of Revonue) 23110 This Services; Relation (A Revonue) 23110 Other Fiscal Services; Relation (Service) 23110 Priscal Services; Relation (Service) 23110 Priscal Services; Relation (Service) 23110 Priscal Services; Relations, and Distribution Services; Service Area Direction 2320 Purchasing, Warehousing, and Distribution Services; Warehousing and Distribution Services; Parohasing 2330 Priscing, Parohasing, and Distribution Services; Warehousing and Distributing 2330 Priscing, Parohasing, and Distribution Services; Warehousing and Distributing 2330 Priscing, Research, Development and Evaluation 2330 Priscing, Parohasing, and Distribution Services; Service Area Direction 2330 Priscing, Parohasing, and Distribution Services; Service Supervison And Administration 2330 Priscing, Parohasing, and Distribution Services; Service Area Direction 2330 Priscing, Parohasing, and Distribution Services; Service Area Direction 2330 Priscing, Parohasing, and Distribution Services; Service Area Direction 2330 Priscing,

				10 Year		
FY 1999	FY 2006	FY 2008	FY 2009	Increase	3 Year Increase	1 Year Increase
\$46,974	\$58,419	\$73,766	\$82,388	75%	41%	12%
\$600	\$921	\$522	\$400	-33%	-57%	-23%
\$344,319	\$504,770	\$854,562	\$1,056,307	207%	109%	24%
\$31,272	\$30,281	\$35,187	\$43,244	38%	43%	23%
\$106,351	\$104,052	\$134,874	\$175,264	65%	68%	30%
\$782,685	\$1,079,087	\$1,267,665	\$1,481,054	89%	37%	17%
\$1,010,966	\$1,216,585	\$1,832,709	\$2,334,981	131%	92%	27%
\$91,225	\$113,328	\$143,027	\$169,534	86%	50%	19%
\$0	\$0	\$0	\$537,663			
\$174,372	\$216,612	\$250,074	\$266,671	53%	23%	7%
\$0 \$0 470 495	\$0 \$14 202 005	\$0 \$14 204 220	\$716,277	4040/	E2 0/	200/
\$8,470,485	\$11,262,905	\$14,381,326	\$17,276,337 \$24,422,044	104%	53%	20%
\$14,854,480	\$19,270,916	\$24,608,354	\$31,432,914	112%	63%	28%
\$45,114	\$63,966	\$63,472	\$48,104	7%	-25%	-24%
\$6,728	\$5,597	\$1,811	\$3,696	-45%	-34%	104%
\$363,716	\$433,301	\$450,169	\$438,562	21%	1%	-3%
\$12,499	\$9,332	\$13,618	\$3,723	-70%	-60%	-73%
\$21,202	\$38,413	\$33,851	\$25,510	20%	-34%	-25%
\$638,452	\$680,080	\$813,013	\$1,001,442	57%	47%	23%
\$113,928	\$124,162	\$144,169	\$76,369	-33%	-38%	-47%
\$278,876	\$143,761	\$186,454	\$234,381	-16%	63%	26%
\$260,330	\$205,963	\$270,902	\$253,186	-3%	23%	-7%
\$107,428	\$120,572	\$155,744	\$201,087	87%	67%	29%
\$69,498 \$58,030	\$84,972	\$106,110	\$134,421	93%	58%	27%
\$58,939 \$189,740	\$81,811 \$191,565	\$68,082 \$254,963	\$57,421 \$304,170	-3% 60%	-30% 59%	-16% 19%
\$188,590	\$173,862	\$249,818	\$300,365	59%	73%	20%
\$0	\$51,037	\$66,662	\$81,254	3370	59%	20%
\$57,377	\$68,160	\$81,723	\$94,919	65%	39%	16%
-\$9,377	-\$445,684	-\$182,145	\$14,456			
\$610	\$610	\$0	\$460	-25%	-25%	
\$0	\$0	\$21,759	\$66,784			207%
\$99,273	\$121,835	\$163,336	\$252,692	155%	107%	55%
\$1,314,291	\$1,227,850	\$883,157	\$281,871	-79 %	-77%	-68%
\$303,982	\$345,508	\$366,155	\$727,974	139%	111%	99%
\$533,709	\$377,479	\$290,038	\$4,826	-99%	-99%	-98%
\$0	\$8,924	\$9,031	\$0		-100%	-100%
\$59,025	\$19,609	\$151,149	\$253,782	330%	> 500%	68%
\$129,288	\$63,685	\$150,766	\$199,649	54%	213%	32%
\$167,144 \$400,206	\$518,072 \$277,412	\$582,536 \$472,264	\$623,354 \$542,444	273% 32%	20% 44%	7%
\$409,396 \$56,631	\$377,413 \$19,941	\$473,364 \$55,427	\$542,114 \$94,027	52% 66%	44% 372%	15% 70%
\$30,031 \$0	\$19,941	\$129,033	\$255,185	0078	512/0	98%
\$0 \$0	\$0 \$0	\$141,438	\$278,837			97%
\$0	\$0	\$325,917	\$661,521			103%
\$0	\$0	\$1,113,054	\$2,524,941			127%
\$0	\$0	\$815,638	\$1,224,757			50%
\$0	\$0	\$554,946	\$1,138,425			105%
\$0	\$0	\$150,343	\$216,612			44%
\$1,206,783	\$2,161,661	\$1,572,167	\$105,666	-91%	-95%	-93%
\$6,539	\$16,112	\$0	\$0	-100%	-100%	
\$70,958	\$7,460	\$11,183	-\$902	-101%	-112%	-108%
\$11,762,038	\$15,089,825	\$17,408,992	\$19,941,667	70%	32%	15%
\$448,612	\$466,526	\$642,141	\$807,763	80%	73%	26%
\$1,455,941	\$355,947	\$314,272	\$358,091	-75%	1%	14%
\$14,666 \$43,000	\$14,824 \$20,000	\$14,100 \$20,000	\$0 \$0			
\$291,765	\$20,000 \$217,717	\$123,804	\$0 \$218,551	-25%	0%	77%
\$506,130	\$871,396	\$814,831	\$854,279	-23% 69%	-2%	5%
\$303,565	\$1,214,478	\$1,006,417	\$959,234	216%	-21%	-5%
\$211,577	\$94,481	\$63,933	\$69,954	-67%	-26%	9%
\$1,419,451	\$1,398,333	\$1,835,231	\$2,128,439	50%	52%	16%
\$4,988,875	\$5,687,978	\$7,790,888	\$9,301,521	86%	64%	19%
\$225,254	\$0	\$0	\$0	-100%		
\$1,780,441	\$2,819,067	\$3,984,009	\$4,156,431	133%	47%	4%
\$1,907,187	\$2,097,501	\$2,722,542	\$972,925	-49%	-54%	-64%
\$182,000	\$405,194	\$239,717	\$284,893	57%	-30%	19%
\$0	\$128,332	\$215	\$0		-100%	-100%
\$27,906	\$9,950	\$61,630	\$77,372	177%	> 500%	26%



Student Instructional Category	Account 27900 Student Transportation; Other Student Transportation Services				
	31100 Food Services Operations; Service Area Direction 31200 Food Services Operations; Food Preparation and Dispensing				
	31300 Food Services Operations; Food Delivery				
	31400 Food Services Operations; Food Purchases				
	31900 Other Food Services				
Overhead and Operational Total					
Nonoperational					
	 33100 Community Service Operations; Direction of Community Services 33400 Athletic Coaches 33910 High School Band Uniforms 33920 Contributions to Historical Societies 				
	33990 Other Community Services; Other				
	40100 Facilities Acquisition and Construction; Service Area Direction				
	41000 Facilities Acquisition and Construction; Land Acquisition and Development 43000 Facilities Acquisition and Construction; Professional Services				
	45100 Building Acquisition, Construction and Improvements				
	45200 Building Acquisition, Construction and Improvement; Energy Savings Contracts				
	45300 Building Acquisition, Construction and Improvement; Skilled Craft Employees				
	45400 Building Acquisition, Construction and Improvement; Sports Facilities 45500 Facilities Acquisition and Construction; Rent of Buildings, Facilities, and Equipment				
	46000 Facilities Acquisition and Construction; Purchase of Moveable Equipment				
	47000 Facilities Acquisition and Construction; Purchase of Mobile or Fixed Equipment				
	49000 Facilities Acquisition and Construction; Other Facilities Acquisition and Construction				
	51100 Debt Services; Principal on Debt; Bonds				
	51600 Debt Services; Principal on Debt; Other Department of Local Government Finance Approved Debt 52100 Debt Services; Interest on Debt; Bonds				
	52200 Debt Services; Interest on Debt; Temporary Loans				
	53100 Debt Services; Lease Rental; Buildings ; Principal				
	53150 Debt Services; Lease Rental; Buildings ; Interest				
	54200 Common School Fund; Principal				
	54250 Common School Fund; Interest 59100 Other Debt Services Obligations; Registrars Fee				
	60700 Nonprogramed Charges; Scholarships				
Nonoperational Total					
Description of Des French					
Prorated By Fund	26491 2007 Account Code - PERF				
	26491 2007 Account Code - PERF 26492 2007 Account Code - Social Security				
	26493 2007 Account Code - Workmen's Compensation				
	26494 2007 Account Code - Group Insurance				
	26496 2007 Account Code - Unemployment Compensation				
Prototod Ry Fund Total	26498 2007 Account Code - Severance / Early Retirement Pay				
Prorated By Fund Total					

				10 Year		
FY 1999	FY 2006	FY 2008	FY 2009	Increase	3 Year Increase	1 Year Increase
\$609,505	\$757,950	\$243,646	\$597,114	-2%	-21%	145%
\$379,072	\$506,328	\$655,556	\$798,942	111%	58%	22%
\$3,419,206	\$4,318,525	\$5,406,017	\$6,203,588	81%	44%	15%
\$128,457	\$177,170	\$243,746	\$255,705	99%	44%	5%
\$3,979,075	\$5,096,499	\$5,499,668	\$5,525,986	39%	8%	0%
\$29,690	\$36,367	\$90,287	\$118,639	300%	226%	31%
\$40,874,084	\$49,081,418	\$59,920,493	\$66,356,734	62%	35%	11%
¢450.055	¢4.45.470	\$407.000	¢450.004	C 0/	00/	05%
\$150,255		\$127,320 \$660,457	\$159,084 \$767,502	6%	9%	25%
\$661,637		\$669,457	\$767,592	16%	21%	15%
\$17,363 \$12,500		\$23,427	\$11,800 \$0	-32%	-67%	-50%
\$12,500 \$185,215		\$0 \$107 011	\$0 \$201.011	-100%	109/	20/
\$185,215		\$197,911 \$158,026	\$201,011 \$186,200	9%	19% 52%	2%
\$51,137 \$541,219		\$158,036 \$445,281	\$186,299 \$75,265	264% -86%	-88%	18% -83%
\$350,064		\$445,281 \$171,266	\$75,265 \$160,066	-54%	-75%	-7%
\$350,064 \$12,621,118		\$171,200	\$10,000	-54%	-24%	-8%
\$12,021,110		\$465,487	\$513,056	-12/0	-2+ /0	10%
\$993,051		\$1,395,282	\$1,772,400	78%	82%	27%
\$995,051		\$483,854	\$275,178	10/0	117%	-43%
\$16,682		\$657,876	\$642,088	> 500%	19%	
\$18,882		\$26,763	\$042,088 \$0	-100%	1370	-2%
\$4,620,451		\$1,343,764	\$1,034,736	-78%	-36%	-23%
\$215,823		\$83,611	\$566,526	162%	-30 /8	> 500%
\$213,023		\$1,740,000	\$1,820,000	102 /0	51%	5%
\$0 \$0		\$471,703	\$565,418		0170	20%
\$0 \$0		\$2,149,922	\$2,070,242		-9%	-4%
\$648,416		\$0	\$0	-100%	-100%	- 70
\$3,763,640		\$7,147,331	\$6,010,000	60%	-24%	-16%
\$0,700,040		\$1,619,150	\$2,768,140	0070	2470	71%
\$1,328,345		\$3,117,117	\$2,866,142	116%	-13%	-8%
\$0		\$27,638	\$41,399			50%
\$0 \$0		\$0	\$29,852			0070
\$0		\$7,050	\$28,507			304%
\$26,195,799		\$34,554,617	\$33,666,159	29%	-4%	-3%
•						
\$3,641,684		\$1,990,267	\$0			
\$9,720,769		\$4,753,514	\$0			
\$1,093,646		\$451,109	\$0			
\$28,379,477		\$35,090,286	\$0			
\$11,571		\$58,375	\$0			
\$1,665,803		\$1,008,013	\$0			
\$44,512,951	\$84,937,919	\$43,351,563	\$0			

