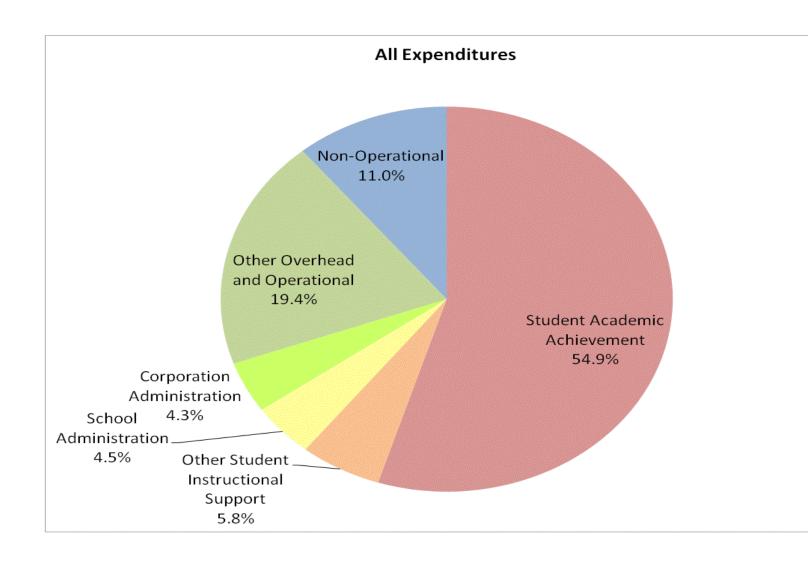
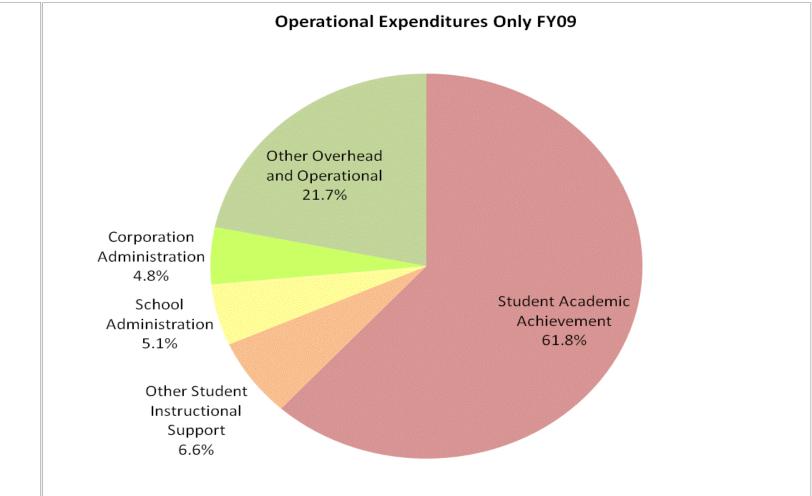
Evansville-Vanderburgh Sch Corp (7995)

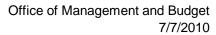
Student Instructional C Student Academic Achie Student Instructional Overhead and Ope Nonope Not Cate Gran

Student Instructional Expenditures (Academic Achievement plus



	FY99 % of Total		FY06 % of Total		FY08 % of Total		FY09 % of Total
FY 1999	Ехр	FY 2006	Ехр	FY 2008	Ехр	FY 2009	Exp
\$98,548,897	58.8%	\$144,646,320	58.3%	\$127,865,868	57.0%	\$129,289,442	54.9%
\$14,256,161	8.5%	\$19,491,341	7.9%	\$22,829,589	10.2%	\$24,358,677	10.3%
\$36,817,864	22.0%	\$45,595,119	18.4%	\$51,187,021	22.8%	\$55,794,099	23.7%
\$18,031,440	10.8%	\$38,278,856	15.4%	\$22,520,430	10.0%	\$25,934,033	11.0%
\$0		\$9,093		\$0	-100%	\$0	
\$167,654,361		\$248,020,729		\$224,402,908	-5%	\$235,376,251	
	FY1999		FY2006		FY2008		FY2009
	67.3%		66.2%		67.2%		65.3%
	\$98,548,897 \$14,256,161 \$36,817,864 \$18,031,440 \$0	FY 1999         Exp           \$98,548,897         58.8%           \$14,256,161         8.5%           \$36,817,864         22.0%           \$18,031,440         10.8%           \$0         \$167,654,361	FY 1999         Exp         FY 2006           \$98,548,897         58.8%         \$144,646,320           \$14,256,161         8.5%         \$19,491,341           \$36,817,864         22.0%         \$45,595,119           \$18,031,440         10.8%         \$38,278,856           \$0         \$9,093           \$167,654,361         \$248,020,729	FY 1999         Exp         FY 2006         Exp           \$98,548,897         58.8%         \$144,646,320         58.3%           \$14,256,161         8.5%         \$19,491,341         7.9%           \$36,817,864         22.0%         \$45,595,119         18.4%           \$18,031,440         10.8%         \$38,278,856         15.4%           \$0         \$9,093         \$9,093         \$7006	FY 1999ExpFY 2006ExpFY 2008\$98,548,89758.8%\$144,646,32058.3%\$127,865,868\$14,256,1618.5%\$19,491,3417.9%\$22,829,589\$36,817,86422.0%\$45,595,11918.4%\$51,187,021\$18,031,44010.8%\$38,278,85615.4%\$22,520,430\$0\$9,093\$0\$167,654,361\$248,020,729\$224,402,908FY1999	FY 1999ExpFY 2006ExpFY 2008Exp\$98,548,89758.8%\$144,646,32058.3%\$127,865,86857.0%\$14,256,1618.5%\$19,491,3417.9%\$22,829,58910.2%\$36,817,86422.0%\$45,595,11918.4%\$51,187,02122.8%\$18,031,44010.8%\$38,278,85615.4%\$22,520,43010.0%\$0\$9,093\$0-100%\$167,654,361\$248,020,729\$224,402,908FY2008FY1999FY2006FY2006FY2008	FY 1999ExpFY 2006ExpFY 2008ExpFY 2009\$98,548,89758.8%\$144,646,32058.3%\$127,865,86857.0%\$129,289,442\$14,256,1618.5%\$19,491,3417.9%\$22,829,58910.2%\$24,358,677\$36,817,86422.0%\$45,595,11918.4%\$51,187,02122.8%\$55,794,099\$18,031,44010.8%\$38,278,85615.4%\$22,520,43010.0%\$25,934,033\$0\$9,093\$0-100%\$0\$0\$167,654,361\$248,020,729\$224,402,908FY2008FY1999FY2006FY2008FY2008





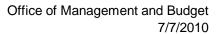
Student Instructional Category	Account
Student Academic Achievement	
	11050 Regular Programs; Full Day Kindergarten
	11100 Regular Programs; Elementary
	11200 Regular Programs; Middle/Junior High
	11300 Regular Programs; High School
	11420 Vocational Education; Agriculture B
	11430 Vocational Education; Distributive Education
	11440 Vocational Education; Health Occupations
	11450 Vocational Education; Consumer and Homemaking
	11460 Vocational Education; Occupational Home Economics
	11470 Vocational Education; Business Education
	11480 Vocational Education; Industrial Education A
	11490 Vocational Education; Industrial Education B
	11510 Vocational Education; Cooperative Education
	11590 Other Vocational Education Programs
	12210 Mental Disabilities; Mild Mental Disabilities
	12220 Mental Disabilities; Moderate Mental Disabilities
	12230 Mental Disabilities; Severe Mental Disabilities
	12310 Physical Impairment; Orthopedic Impairment
	12320 Physical Impairment; Multiple Disabilities
	12330 Physical Impairment; Visual Impairment
	12340 Physical Impairment; Hearing Impairment
	12350 Physical Impairment; Homebound
	12410 Emotional Disabilities; Emotional Disabilities; Full Time
	12510 Culturally Different; Communication Disorders
	12610 Learning Disability
	12710 Equal Opportunity At Risk 12810 Special Education Preschool
	12900 Other Special Programs
	13100 Adult/Continuing Education Programs; Adult Basic Education
	13200 Adult/Continuing Education Programs; Advanced Adult Education
	13300 Adult/Continuing Education Programs; Occupational Programs
	13900 Adult/Continuing Education Programs; Other Adult/Continuing Education Program
	14100 Summer School Programs; Elementary
	14200 Summer School Programs; Middle/Junior High School
	14300 Summer School Programs; High School
	16100 Remediation Testing
	16200 Preventive Remediation
	17900 Payments to Other Governmental Units Within State; Other
	22110 Improvement of Instruction; Service Area Direction
	22120 Improvement of Instruction; Instruction and Curriculum Development
	22130 Improvement of Instruction; Instructional Staff Training
	22210 Library/Media Services; Service Area Direction
	22220 Library/Media Services; School Library
	22230 Library/Media Services; Audiovisual
	22250 Library/Media Services; Computer Assisted Instruction Services
	22290 Library/Media Services; Other Educational Media Services
	22360 Instruction, Related Technology; Network Support
	22900 Other Support Service, Instructional Staff
	25510 Textbooks for Rent or Resale; Direction of Rental Service
	25520 Textbooks for Rent or Resale; Textbooks, Workbooks, and Repairs
	25540 Textbooks for Rent or Resale; Other Textbook Rental Service
	26497 2007 Account Code - Teachers Retirement Fund

#### Student Academic Achievement Total

Student Instructional Support

- 21110 Attendance and Social Work Services; Service Area Direction
- 21120 Attendance and Social Work Services; Attendance Services
- 21130 Attendance and Social Work Services; Social Work Services
- 21210 Guidance Services; Service Area Direction
- 21220 Guidance Services; Counseling Services
- 21240 Guidance Services; Information Services 21290 Guidance Services; Other Guidance Services
- 21310 Health Services; Service Area Direction
- 21320 Health Services; Medical Services
- 21340 Health Services; Nurse Services 21410 Psychological Services; Service Area Direction
- 21490 Other Psychological Services
- 21610 Occupational Therapy, Related Services; Service Area Direction
- 21810 Special Education Administration; Service Area Direction

FY 1999	FY 2006	FY 2008	FY 2009	10 Year Increase	3 Year Increase	1 Year Increase
\$0	\$904,196	\$4,249,176	\$5,993,043		> 500%	41%
\$29,247,010	\$27,450,470	\$30,273,239	\$37,166,596	27%	35%	23%
\$12,128,712	\$13,528,750	\$15,241,529	\$19,804,773	63%	46%	30%
\$15,924,643	\$16,311,400	\$19,323,689	\$25,542,514	60%	57%	32%
\$64,034	\$99,036	\$113,008	\$140,637	120%	42%	24%
\$232,743	\$284,937	\$410,428	\$529,740	128%	86%	29%
\$103,217	\$59,741	\$110,585	\$138,391	34%	132%	25%
\$465,262	\$513,874	\$712,604	\$705,100		37%	-1%
\$175,106	\$168,401	\$196,904	\$240,661	37%	43%	22%
\$201,664	\$234,742	\$224,345	\$306,908	52%	31%	37%
\$901,230	\$840,292	\$1,085,394	\$1,372,435	52%	63%	26%
\$128,683	\$106,149	\$119,936	\$148,651	16%	40%	24%
\$252,442	\$255,603	\$303,636	\$417,736	65%	63%	38%
\$384,674	\$495,465	\$377,843	\$544,286	41%	10%	44%
\$1,420,902	\$2,014,883	\$2,357,790	\$2,903,513	104%	44%	23%
\$736,568	\$1,835,139	\$1,910,800	\$2,279,020	209%	24%	<b>19%</b>
\$322,699	\$338,235	\$371,928	\$534,667	66%	58%	44%
\$338,567	\$411,953	\$579,712	\$697,743	106%	69%	20%
\$570,615	\$427,104	\$658,087	\$769,700	35%	80%	17%
\$180,256	\$200,327	\$184,794	\$215,677	20%	8%	17%
\$367,930	\$479,895	\$498,437	\$652,502	77%	36%	31%
\$101,072	\$144,359	\$169,209	\$169,915	<b>68%</b>	18%	0%
\$1,782,247	\$2,519,136	\$2,880,553	\$3,479,615	<b>95%</b>	38%	<b>21%</b>
\$1,232,614	\$1,303,303	\$1,595,074	\$1,998,476	<b>62%</b>	53%	25%
\$3,389,955	\$4,316,542	\$5,221,716	\$6,691,279	<b>97%</b>	55%	28%
\$231,493	\$56,142	\$26,945	\$73,474	-68%	31%	173%
\$1,050,062	\$921,942	\$964,433	\$997,297	-5%	8%	3%
\$626,708	\$751,374	\$894,682	\$1,118,915		49%	25%
\$308,449	\$278,073	\$243,026	\$182,623	-41%	-34%	-25%
\$148,142	\$130,311	\$179,628	\$225,636		73%	26%
\$346,828	\$321,056	\$342,683	\$374,817	8%	17%	9%
\$47,252	\$60,981	\$70,081	\$116,341	146%	<b>9</b> 1%	66%
\$21,699	\$177,457	\$333,837	\$368,220	> 500%	107%	10%
\$0	\$266,364	\$156,982	\$182,493		-31%	16%
\$90,390	\$45,839	\$172,660	\$295,708	227%	> 500%	71%
\$674,286	\$685,152	\$599,479	\$706,641	5%	3%	18%
\$312,394	\$132,121	\$20,042	\$31,444	-90%	-76%	57%
\$0 \$1 025 044	\$70,439	\$39,653	\$0 ¢4 997 507	4.500/	-100%	-100%
\$1,935,044 \$212,582	\$2,728,860 \$6,143	\$3,582,441 \$867,532	\$4,887,597	153% > 500%	79% > 500%	36% 190%
\$460,939	\$282,557	\$110,227	\$2,513,810 \$229,114	-50%	-19%	108%
\$33,446	\$10,610	\$18,770	\$16,064	-52%	51%	-14%
\$413,767	\$334,437	\$369,769	\$495,867	20%	48%	34%
\$142,562	\$21,688	\$33,149	\$40,748	-71%	88%	23%
\$577,083	\$876,407	\$2,656,086	\$261,867	-55%	-70%	-90%
\$342,166	\$328,686	\$355,364	\$438,449	28%	33%	23%
\$0	\$463,517	\$248,627	\$0	2070	-100%	-100%
\$0	\$0	\$0	\$153		10070	100/0
\$85,537	\$102,845	\$369,456	\$249,901	192%	143%	-32%
\$1,184,714	\$2,364,662	\$1,829,319	\$2,019,017	70%	-15%	10%
\$13,953	\$14,633	\$16,541	\$19,668	41%	34%	<b>19%</b>
\$1,637,548	\$4,292,013	\$3,555,064	\$0			
\$81,549,889	\$90,968,241	\$107,226,893	\$129,289,442	59%	42%	21%
. , ,		. , ,	. , ,			
\$668,958	\$1,999,443	\$3,340,688	\$3,254,791	387%	63%	-3%
\$0	\$0	\$16,266	\$45,965			183%
\$73,646	\$29,769	\$338,743	\$446,726	> 500%	> 500%	32%
\$43,522	\$1,082,992	\$1,554,173	\$1,397,994	> 500%	29%	-10%
\$2,432,704	\$2,613,605	\$3,132,545	\$4,058,644	67%	55%	30%
\$90,486	\$98,158	\$101,821	\$82,376	-9%	-16%	-19%
\$41,059	\$40,679	\$56,516	\$158,075	285%	289%	180%
\$89,343	\$108,958	\$125,406	\$153,260	72%	41%	22%
\$22,984	\$15,078	\$6,784	\$18,504	-19%	23%	173%
\$1,072,274	\$641,447	\$737,302	\$936,100	-13%	46%	27%
\$113,251	\$118,574	\$144,932	\$342,794	203%	189%	137%
\$644,648	\$801,822	\$887,601	\$1,009,073	57%	26%	14%
\$0	\$0	\$53,023	-\$53,023			-200%
\$196,250	\$802,828	\$930,337	\$1,814,664	> 500%	126%	95%



Student Instructional Category	Account
otadent instructional outegory	21890 Special Education Administration; Other Special Education Administration
	21990 Other Support Services, Students; Other Student Services
	24100 Office of The Principal
	24900 Other Support Services, School Administration
Student Instructional Support Total	
Overhead and Operational	
Overhead and Operational	23110 Board of Education; Service Area Direction
	23150 Board of Education; Legal Services
	23160 Board of Education; Promotion Expenses
	23210 Executive Administration; Office of The Superintendent
	23220 Executive Administration; Community Relations
	23230 Executive Administration; Staff Relations and Negotiations
	23290 Executive Administration; Other Executive Administration Services
	25120 Fiscal Services; Service Area Direction
	25191 Other Fiscal Services; Refund of Revenue
	25192 Other Fiscal Services; Petty Cash
	25195 Other Fiscal Services; Bank Account Service Charge
	25196 Other Fiscal Services; Cash Change
	25199 Other Fiscal Services; Other
	25210 Purchasing, Warehousing, and Distribution Services; Service Area Direction 25230 Purchasing, Warehousing, and Distribution Services; Warehousing and Distributing
	25250 Printing, Publishing, and Duplicating Services
	25400 Planning, Research, Development and Evaluation
	25600 Public Information Services
	25720 Personnel Services; Recruitment and Placement
	25810 Administrative Technology Services; Technology Services Supervison And Administration
	25890 Other Technology Services
	25990 Other Support Services, Central
	26100 Operation and Maintenance of Plant Services; Service Area Direction
	26200 Operation and Maintenance of Plant Services; Maintenance of Buildings
	26300 Operation and Maintenance of Plant Services; Maintenance of Grounds
	26400 Operation and Maintenance of Plant Services; Maintenance of Equipment
	26495 2007 Account Code - Support Services, Central ; Other Staff Services ; Official Bonds
	26499 2007 Account Code - Other 26500 Operation and Maintenance of Plant Services: Vehicle Maintenance (not busce)
	26500 Operation and Maintenance of Plant Services; Vehicle Maintenance (not buses) 26600 Operation and Maintenance of Plant Services; Security Services
	26700 Operation and Maintenance of Plant Services; Insurance
	26800 Operation and Maintenance of Plant Services; Other Operation and Maintenance of Plant
	27010 Student Transportation; Service Area Direction
	27100 Student Transportation; Vehicle Operation
	27200 Student Transportation; Monitoring Services
	27300 Student Transportation; Vehicle Servicing and Maintenance
	27400 Student Transportation; Purchase of School Buses
	27500 Student Transportation; Insurance on Buses
	27700 Student Transportation; Contracted Transportation Services
	27900 Student Transportation; Other Student Transportation Services
	31100 Food Services Operations; Service Area Direction 31200 Food Services Operations; Food Proparation and Dispensing
	31200 Food Services Operations; Food Preparation and Dispensing 31400 Food Services Operations; Food Purchases
	31900 Other Food Services
Overhead and Operational Total	

Nonoperational

33300 Civic Services

33910 High School Band Uniforms

33930 Latch Key Kid Program

33940 Child Care Services

33950 Step Ahead

33990 Other Community Services; Other

40100 Facilities Acquisition and Construction; Service Area Direction

41000 Facilities Acquisition and Construction; Land Acquisition and Development

43000 Facilities Acquisition and Construction; Professional Services

45100 Building Acquisition, Construction and Improvements

45200 Building Acquisition, Construction and Improvement; Energy Savings Contracts

45300 Building Acquisition, Construction and Improvement; Skilled Craft Employees

45400 Building Acquisition, Construction and Improvement; Sports Facilities


45500 Facilities Acquisition and Construction; Rent of Buildings, Facilities, and Equipment

47000 Facilities Acquisition and Construction; Purchase of Mobile or Fixed Equipment

49000 Facilities Acquisition and Construction; Other Facilities Acquisition and Construction

51100 Debt Services; Principal on Debt; Bonds

FY 1999	FY 2006	FY 2008	FY 2009 1	0 Year Increase	3 Year Increase	1 Year Increase
\$28,413 \$0	\$50,252 \$0	\$40,771 \$49,250	\$40,072 \$31,709	41%	-20%	-2% -36%
\$0 \$6,206,938 \$0	\$6,470,901	\$49,230 \$8,078,006 \$0	\$10,517,440	69%	63%	30%
\$0 \$11,724,475	\$0 \$14,874,506	\$19,594,162	\$103,513 <b>\$24,358,677</b>	108%	64%	24%
· · · · ·	+ ,- ,	• - • - • -	• • • • • • • •			
\$62,485	\$122,085	\$69,702	\$97,600	56%	-20%	40%
\$62,465 \$88,362	\$122,085 \$117,094	\$09,702 \$167,370	\$97,600 \$171,421	94%	-20% 46%	40% 2%
\$0	\$0	\$0	\$2,849	0.70		_/*
\$561,377	\$607,924	\$975,127	\$1,375,145	145%	126%	41%
\$0 \$10,986	\$0 \$21,622	\$809 \$0	\$346 \$0	-100%	-100%	-57%
\$0	\$0	\$64,443	\$177,726	10070		176%
\$777,064	\$862,512	\$890,363	\$1,089,532	40%	26%	22%
\$24,526	\$14,361	\$103,528	\$23,908	-3%	66%	-77%
\$99	\$100	\$50	\$0	-100%	-100%	-100%
\$12,838	\$0 \$1 000	\$0	\$1,306 \$2,200	-90%	4.00/	4.00/
\$2,300 \$7,649	\$1,900 \$1,074	\$1,900 \$214	\$2,200 \$1,920	-4% -75%	16% 79%	16% > 500%
۶ <i>۲</i> ,049 \$0	\$1,074	\$5,201	\$3,277	-75%	19%	> 500 % -37%
\$332,419	\$487,753	\$370,564	\$612,246	84%	26%	65%
\$227,254	\$164,990	\$191,154	\$184,809	-19%	12%	-3%
\$6,132	\$291,084	\$245,541	\$247,610	> 500%	-15%	1%
\$0	\$0	\$127,727	\$239,256			87%
\$245,772	\$237,277	\$335,662	\$609,277	148%	157%	82%
\$0	\$0	\$815,809	\$1,783,550		4000/	119%
\$780,816	\$590,746	\$346,418	\$0	-100%	-100%	-100%
\$1,609,662 \$712,246	\$1,189,817	\$2,084,149 \$008,748	\$3,461,414	115%	191%	66%
\$712,316 \$5,628,596	\$690,545 \$7,042,382	\$908,748 \$8,538,253	\$1,072,919 \$9,349,340	51% 66%	55% 33%	18% 9%
\$2,896	\$7,042,382	\$0,550,255 \$0	\$9,549,540 \$0	-100%	5570	370
\$134,084	\$81,134	\$83,398	\$425,496	217%	424%	410%
\$1,626	\$3,637	\$4,493	\$0	,•		
\$0	\$30,000	\$20,000	\$0			
\$83,849	\$165,159	\$114,810	\$276,501	<b>230%</b>	<b>67%</b>	141%
\$193,390	\$109,584	\$121,748	\$174,852	-10%	<b>60%</b>	44%
\$392,997	\$642,674	\$851,405	\$1,056,139	169%	64%	24%
\$6,200,151	\$5,855,045	\$8,007,371	\$9,953,461	61%	70%	24%
\$269,015 \$2,708,455	\$338,888 \$3,440,506	\$441,047 \$4,509,732	\$725,595 \$5,571,178	170% 99%	114% 62%	65% 24%
\$2,798,455 \$469,697	\$3,440,506 \$705,024	\$978,017	\$1,261,762	169%	79%	24 %
\$1,190,613	\$1,733,035	\$2,341,669	\$2,605,985	119%	50%	11%
\$1,219,147	\$1,847,625	\$670,672	\$242,149	-80%	-87%	-64%
\$75,962	\$161,915	\$181,907	\$489,076	> 500%	202%	169%
\$1,720,474	\$2,287,043	\$2,490,508	\$2,520,097	46%	10%	1%
\$41,196	\$46,954	\$40,199	\$40,552	-2%	-14%	1%
\$281,881	\$335,917	\$418,142	\$640,121	127%	91%	53%
\$6,102,149	\$3,444,467	\$4,296,182	\$4,832,454	-21%	40%	12%
\$73,917	\$3,660,675	\$4,029,886	\$4,150,341	> 500%	13%	3%
\$0 \$32,342,152	\$279,627 <b>\$37,612,174</b>	\$396,000 <b>\$46,239,919</b>	\$320,688 \$55,794,099	73%	15% <b>48%</b>	-19% 21%
<b>φ</b> 3 <b>Ζ</b> ,3 <b>4</b> Ζ,13 <b>Ζ</b>	φ <b>37,012,17</b> 4	<b>940,239,919</b>	<b>400,794,099</b>	13/0	40 /0	<b>Z</b> I /0
\$492,023	\$628,496	\$594,276	\$623,805	27%	-1%	5%
\$34,758	\$0	\$0	\$0	-100%	170	0,0
\$23,472	\$38,513	\$51,018	\$62,933	168%	63%	23%
\$28	\$7,307	\$776,249	\$1,538,538	> 500%	> 500%	98%
\$27,506	\$0	\$0	\$0	-100%		
\$0	\$0	\$13,999	\$31,913			128%
\$0	\$0	\$0	\$13,803			
\$28,390	\$19,547	\$560,588	\$2,621,248	> 500%	> 500%	368%
\$518,788 \$10,481,599	\$409,729 \$16,315,452	\$304,614 \$4 104 834	\$2,999,619 \$3,460,001	478%	> 500%	> 500%
\$10,481,599 \$2,398,815	\$16,315,452 \$7,012,955	\$4,194,834 \$2,199,913	\$3,460,001 \$0	-67% -100%	-79% -100%	-18% -100%
\$2,398,815 \$743,777	\$7,012,955 \$724,191	\$2,199,913 \$836,206	۵۵ \$551,441	-100%	-100% -24%	-100% -34%
\$0	\$724,191	\$61,868	\$551,441 \$0	-20/0		-100%
\$130,000	\$0	\$180,412	\$1,615,005	> 500%		> 500%
\$1,192,730	\$1,841,733	\$971,761	\$442,412	-63%	-76%	-54%
\$72,559	\$0	\$0	\$0	-100%		
\$0	\$3,685,000	\$4,400,000	\$5,190,000		41%	18%



Student Instructional Category	Account 52100 Debt Services; Interest on Debt; Bonds 52200 Debt Services; Interest on Debt; Temporary Loans 53100 Debt Services; Lease Rental; Buildings ; Principal 53150 Debt Services; Lease Rental; Buildings ; Interest 54200 Common School Fund; Principal 54250 Common School Fund; Interest	FY 1999 \$0 \$840,293 \$0 \$0 \$809,630 \$0	FY 2006 \$1,709,707 \$726,508 \$3,378,000 \$0 \$1,377,160 \$0	FY 2008 \$1,749,714 \$760,101 \$1,621,000 \$1,890,000 \$1,129,773 \$0	\$1,493,854 \$394,350 \$0 \$3,780,000 \$1,094,405 \$20,706	<pre>'ear Increase 3 Y -53% 35%</pre>	-13% -46% -100% -21%	-15% -48% -100% 100% -3%
Nonoperational Total		\$17,794,368	\$37,874,298	\$22,296,328	\$25,934,033	46%	-32%	16%
Prorated By Fund Prorated By Fund Total	264912007 Account Code - PERF264922007 Account Code - Social Security264932007 Account Code - Workmen's Compensation264942007 Account Code - Group Insurance264962007 Account Code - Unemployment Compensation264982007 Account Code - Severance / Early Retirement Pay	\$2,071,533 \$7,930,368 \$312,323 \$11,790,721 \$8,414 \$2,130,119 <b>\$24,243,478</b>	\$2,479,656 \$8,493,626 \$1,169,105 \$27,957,971 \$113,418 \$26,468,640 <b>\$66,682,416</b>	\$1,769,786 \$4,201,639 \$913,807 \$20,245,175 \$17,145 \$1,898,055 <b>\$29,045,606</b>	\$0 \$0 \$0 \$0 \$0 \$0 <b>\$0</b>			
Not Categorized Not Categorized Total	40000 2007 Nonprogrammed Charges Heading	\$0 <b>\$0</b>	\$9,093 <b>\$9,093</b>	\$0 <b>\$0</b>	\$0 <b>\$0</b>			

