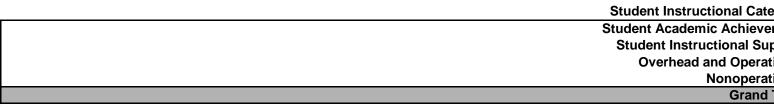
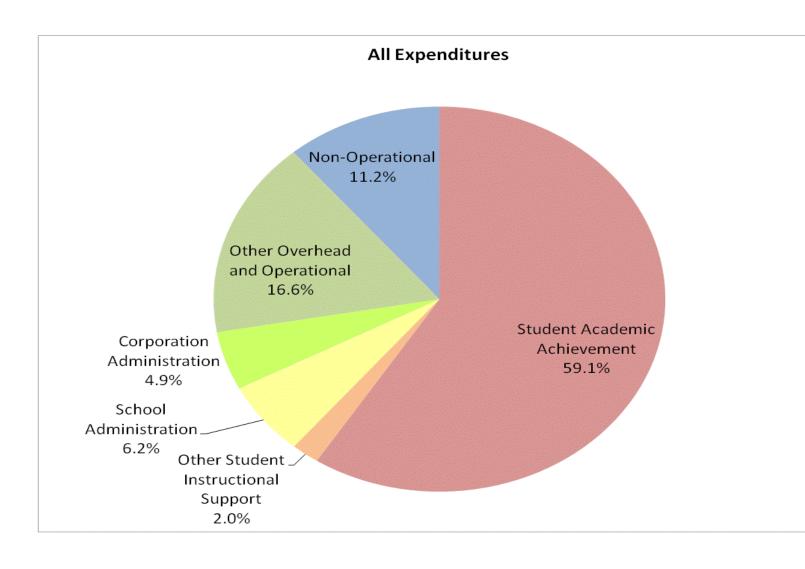
Edinburgh Community	Sch Corp	(4215)
---------------------	----------	--------

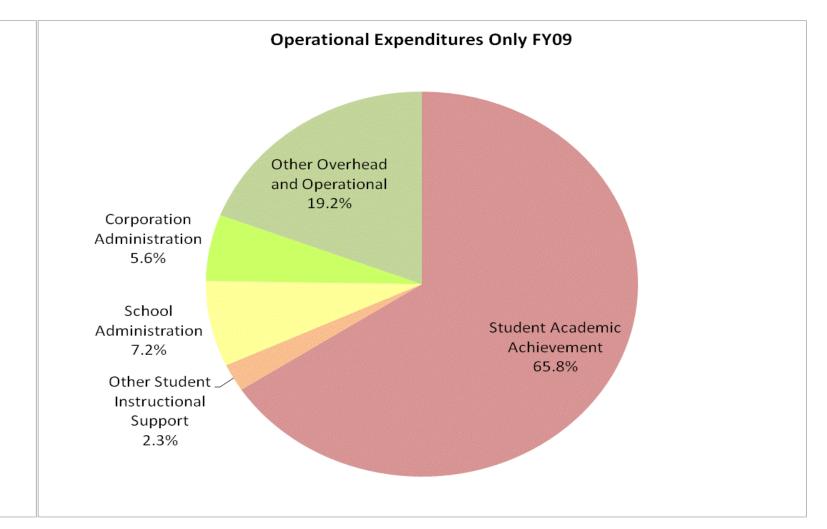


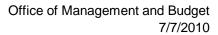
Student Instructional Expenditures (Academic Achievement plus Sup



School Corporation Expenditures by Expenditure Type Biannual Financial Report Data Edinburgh Community Sch Corp (4215)

		FY99 % of Total		FY06 % of Total		FY08 % of Total		FY09 % of Total
ategory	FY 1999	Ехр	FY 2006	Ехр	FY 2008	Exp	FY 2009	Ехр
vement	\$4,194,127	61.4%	\$5,140,951	56.1%	\$5,581,035	59.6%	\$5,528,779	59.1%
Support	\$523,415	7.7%	\$670,955	7.3%	\$680,370	7.3%	\$765,638	8.2%
rational	\$1,460,908	21.4%	\$1,743,882	19.0%	\$1,850,575	19.8%	\$2,008,720	21.5%
rational	\$652,506	9.6%	\$1,606,329	17.5%	\$1,250,189	13.4%	\$1,045,578	11.2%
nd Total	\$6,830,957		\$9,162,117		\$9,362,169	2%	\$9,348,715	
-								
		EV4000		EV2006		EV2009		EV2000
		FY1999		FY2006		FY2008		FY2009
upport)		69.1%		63.4%		66.9%		67.3%

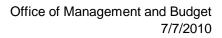




Student Instructional Category	Account
Student Academic Achievement	
	11050 Regular Programs; Full Day Kindergarten 11100 Regular Programs; High School 11301 Regular Programs; Middle/Junior High 11302 Regular Programs; High School 11305 Vocational Education; Cooperative Education 11301 Vocational Education; Cooperative Education 11302 Vocational Education; Cooperative Education Programs; Elementary 11303 Regular Programs; Alternative Education Programs; Elementary 11303 Regular Programs; Alternative Education Programs; Elementary 11304 Herd And Talented; Giffed and Talented 1210 Gifted And Talented; Gifted and Talented 1220 Physical Impairment; Kusup Disabilities 1230 Physical Impairment; Mustipue Disabilities 12310 Floptical Impairment; Husup Disabilities 12310 Physical Impairment; Mustipue Disabilities; Full Time 12320 Physical Impairment; Mustipue Disabilities; Full Time 12410 Burdial Education Programs; Adult Basic Education 13900 Adult/Continuing Education Progra
Student Academic Achievement Total	
Student Instructional Support	 21130 Attendance and Social Work Services; Social Work Services 21210 Guidance Services; Service Area Direction 21220 Guidance Services; Counseling Services 21230 Guidance Services; Appraisal Services 21310 Health Services; Service Area Direction 21320 Health Services; Medical Services 21340 Health Services; Other Health Services 21390 Health Services; Other Health Services 24100 Office of The Principal
Student Instructional Support Total	
Overhead and Operational	 23110 Board of Education; Service Area Direction 23120 Board of Education; Service Area Assistants 23150 Board of Education; Legal Services 23160 Board of Education; Promotion Expenses 23190 Board of Education; Other Governing Body Services 23210 Executive Administration; Office of The Superintendent 23220 Executive Administration; Community Relations 23230 Executive Administration; Other Executive Administration Services 25110 Fiscal Services; Office of The Business Manager 25120 Fiscal Services; Receiving and Disbursing Funds 25191 Other Fiscal Services; Refund of Revenue

School Corporation Expenditures by Expenditure Type Biannual Financial Report Data Edinburgh Community Sch Corp (4215)

FY 1999	FY 2006	FY 2008	FY 2009	10 Year Increase	3 Year Increase	1 Year Increase
\$0	\$57,815	\$46,995	\$76,570		32%	63%
\$1,356,888	\$1,341,681	\$1,723,783	\$1,833,021	35%	37%	6%
\$423,354	\$605,352	\$769,376	\$861,360	103%	42%	12%
\$822,464	\$985,559	\$1,159,766	\$1,324,827	61%	34%	14%
\$0	\$14,660	\$10,586	\$14,358		-2%	36%
\$107,826	\$91,880	\$71,340	\$68,867	-36%	-25%	-3%
\$1,543	\$0	\$0	\$0	-100%		
\$0	\$0	\$0	\$133,279			
\$0	\$0	\$20,105	\$20,068			0%
\$0	\$0	\$1,439	\$0			-100%
\$15,019	\$11,771	\$28,822	\$29,477	96%	150%	2%
\$4,595	\$354,371	\$461,238	\$519,602	> 500%	47%	13%
\$0	\$13,233	\$14,990	\$45,454		243%	203%
\$0	\$0	\$579	\$0		210/0	-100%
\$0 \$0	\$0 \$0	\$0 \$0	\$402			-10070
		پ و \$1,703		267%	390%	293%
\$1,824	\$1,364		\$6,686	20170	390%	
\$0	\$0	\$3,466	\$0	0.407		-100%
\$2,375	\$7,240	\$6,908	\$1,649	-31%	-77%	-76%
\$79,536	\$0	\$0	\$0	-100%		
\$0	\$0	\$405	\$0			-100%
\$0	\$192	\$13	\$518		169%	> 500%
\$101,988	\$76,951	\$4,905	\$1,094	-99%	-99%	-78%
\$600	\$600	\$0	\$0	-100%	-100%	
\$6,073	\$34,240	\$15,534	\$16,456	171%	-52%	6%
\$0	\$8,054	\$7,207	\$5,187		-36%	-28%
\$6,198	\$8,313	\$14,400	\$8,889	43%	7%	-38%
\$14,142	\$23,520	\$20,791	\$1,565	-89%	-93%	-92%
\$24,494	\$21,357	\$20,298	\$5,764	-76%	-73%	-72%
\$0	\$2,400	\$3,090	\$0		-100%	-100%
\$48,761	\$45,426	\$0	\$0	-100%	-100%	
\$406,725	\$145,047	\$230,472	\$88,518	-78%	-39%	-62%
\$0	\$111	\$0	\$0		-100%	
\$13,599	\$4,597	\$1,600	\$3,000	-78%	-35%	87%
\$7,119	\$27,915	\$34,863	\$38,975	448%	40%	12%
\$104,921	\$5,757	\$80,281	\$100,977	-4%	> 500%	26%
\$11,360	\$0	\$0	\$0	-100%		_0,0
\$0	\$0	\$0	\$5,000	10070		
\$0 \$0	\$171,139	\$222,071	\$230,177		34%	4%
					3470	
\$0 \$74 000	\$0 \$04 704	\$2,180	\$3,280	4.00/	400/	50%
\$71,282	\$94,764	\$67,291	\$83,762	18%	-12%	24%
\$127,335	\$206,971	\$112,952	\$0			
\$3,760,019	\$4,362,284	\$5,159,451	\$5,528,779	47%	27%	7%
¢0	¢2 505	¢0	0.1		400%	
\$0 ¢77 504	\$2,595	\$0	\$0	0001	-100%	A07
\$77,521	\$9,032	\$10,008	\$9,379	-88%	4%	-6%
\$90,165	\$103,644	\$108,228	\$124,520	38%	20%	15%
\$0	\$0	\$0	\$4,250			
\$1,500	\$0	\$0	\$0	-100%		
\$2,536	\$2,540	\$2,318	\$2,469	-3%	-3%	7%
\$27,831	\$32,266	\$40,566	\$45,077	62%	40%	11%
\$116	\$1,338	\$152	\$0	-100%	-100%	-100%
\$258,632	\$406,320	\$466,510	\$579,943	124%	43%	24%
\$458,302	\$557,734	\$627,782	\$765,638	67%	37%	22%
* • • • , • • =	<i>•••••••••••••••••••••••••••••••••••••</i>	····	<i></i>			
Aca	*** ***	#cc 117	A14			4 100 10 1
\$22,308	\$18,856	\$23,445	\$19,522	-12%	4%	-17%
\$41,186	\$0	\$0	\$0	-100%		
\$19,888	\$31,242	\$2,832	\$15,240	-23%	-51%	438%
\$517	\$692	\$2,148	\$1,769	242%	156%	-18%
\$10,029	\$6,900	\$6,333	\$7,813	-22%	13%	23%
\$107,169	\$179,442	\$245,641	\$285,587	166%	59%	16%
\$5,846	\$1,177	\$8,971	\$16,636	185%	> 500%	85%
\$6,432	\$0	\$0	\$0	-100%	- 00070	3070
\$0,452 \$0	\$0 \$0	\$0 \$7,606	\$0 \$12,374	- 100 /0		63%
					000/	
\$0 \$00 505	\$43,602	\$60,395	\$79,713		83%	32%
\$23,585	\$0	\$0	\$0	-100%		
\$0	\$3,402	\$2,461	\$0		-100%	-100%
\$62,099	\$1,540	\$1,074	\$1,007	-98%	-35%	-6%



Student Instructional Category	Account 25195 Other Fiscal Services; Bank Account Service Charge 25195 Other Fiscal Services; Cash Change 25199 Other Fiscal Services; Cash Change 25400 Planning, Research, Development and Evaluation 25750 Personnel Services; Health Services 25800 Administrative Technology Services; Network Support 25870 Administrative Technology Services; Professional Development Costs For Administrative Technology Services 26100 Operation and Maintenance of Plant Services; Service Area Direction 26200 Operation and Maintenance of Plant Services; Maintenance of Grounds 26400 Operation and Maintenance of Plant Services; Maintenance of Equipment 26490 Operation and Maintenance of Plant Services; Vehicle Maintenance (not buses) 26500 Operation and Maintenance of Plant Services; Security Services 26500 Operation and Maintenance of Plant Services; Insurance 27010 Student Transportation; Service Area Direction 27010 Student Transportation; Vehicle Operation 27100 Student Transportation; Vehicle Operation 27101 Student Transportation; Nervice Area Direction 27102 Student Transportation; Insurance on Buses <td< th=""></td<>
	31400 Food Services Operations; Food Purchases
Overhead and Operational Total	
Nonoperational	 33910 High School Band Uniforms 33930 Latch Key Kid Program 33940 Child Care Services 33990 Other Community Services; Other 41000 Facilities Acquisition and Construction; Land Acquisition and Development 43000 Facilities Acquisition and Construction; Professional Services 45100 Building Acquisition, Construction and Improvements 45200 Building Acquisition, Construction and Improvement; Sports Facilities 45400 Building Acquisition and Construction; Purchase of Mobile or Fixed Equipment 49000 Facilities Acquisition and Construction; Other Facilities Acquisition and Construction 51100 Debt Services; Interest on Debt; Bonds 52100 Debt Services; Lease Rental; Buildings; Principal 53150 Debt Services; Lease Rental; Buildings; Interest 53200 Debt Services; Lease Rental; Buildings; Bank Fee
Prorated By Fund Prorated By Fund Total	 26491 2007 Account Code - PERF 26492 2007 Account Code - Social Security 26493 2007 Account Code - Workmen's Compensation 26494 2007 Account Code - Group Insurance 26496 2007 Account Code - Unemployment Compensation 26498 2007 Account Code - Severance / Early Retirement Pay

School Corporation Expenditures by Expenditure Type Biannual Financial Report Data Edinburgh Community Sch Corp (4215)

FY 1999 \$0	FY 2006 \$0	FY 2008 \$20	FY 2009 \$30	10 Year Increase	3 Year Increase	1 Year Increase 50%
_{\$0} \$160	\$0 \$240	\$20 \$285	\$30 \$240	50%	0%	-16%
\$0	\$240 \$0	\$205 \$0	\$3,360		0 70	-1076
\$9,793	\$11,300	\$0	\$0,000 \$0		-100%	
\$0	\$631	\$821	\$542		-14%	-34%
\$0	\$0	\$15,351	\$15,011			-2%
\$0	\$0	\$4,596	\$0			-100%
\$0	\$0	\$0	\$1,235			
\$450	\$450	\$450	\$0		-100%	-100%
\$30,871	\$39,428	\$22,152	\$0	-100%	-100%	-100%
\$419,905	\$625,009	\$664,522	\$829,799	98%	33%	25%
\$20,274	\$35,273	\$43,513	\$50,211	148%	42%	15%
\$109,379 \$1,425	\$63,230 \$1,715	\$57,477 \$486	\$48,969 \$0	-55%	-23%	-15%
\$1,425 \$9,275	\$1,715	\$480 \$0	\$0 \$0			
\$9,275 \$0	\$0 \$0	\$0 \$0	\$351			
\$2,964	\$3,081	\$3,790	\$3,998	35%	30%	6%
\$42,922	\$73,181	\$49,885	\$51,150	19%	-30%	3%
\$5,895	\$0	\$0	\$0			• / •
\$60,928	\$75,744	\$97,109	\$87,243	43%	15%	-10%
\$37,384	\$43,101	\$73,058	\$52,839	41%	23%	-28%
\$35,246	\$2,667	\$0	\$0	-100%	-100%	
\$5,986	\$7,046	\$4,715	\$4,677	-22%	-34%	-1%
\$1,639	\$0	\$0	\$0	-100%		
\$1,594	\$3,112	\$0	\$0		-100%	
\$30,630	\$37,999	\$34,768	\$51,910	69%	37%	49%
\$111,141	\$142,224	\$185,235	\$185,503	67%	30%	0%
\$130,995	\$132,525	\$155,022	\$181,990	39%	37%	17%
\$1,367,915	\$1,584,810	\$1,774,160	\$2,008,720	47%	27%	13%
¢0	¢0	¢0.004	¢0			4000/
\$0 \$18,599	\$0 \$8,276	\$2,624 \$0	\$0 \$0	-100%	-100%	-100%
\$10,599 \$0	\$4,140	\$4,326	\$5,533	-100 /0	-100 %	28%
\$972	\$7,591	\$13,812	\$2,033	109%	-73%	-85%
\$4,489	\$81,175	\$4,185	\$1,664		-98%	-60%
\$0	\$2,500	\$7,627	\$0		-100%	-100%
\$74,875	\$798,364	\$227,445	\$38,844		-95%	-83%
\$28,919	\$62,492	\$124,985	\$124,985		100%	0%
\$0	\$0	\$4,126	\$8,638			109%
\$217,371	\$19,667	\$29,724	\$20,183	-91%	3%	-32%
\$0	\$446	\$0	\$0		-100%	
\$0	\$40,000	\$85,000	\$90,000		125%	6%
\$0	\$124,416	\$119,332	\$115,787		-7%	-3%
\$0	\$0	\$0	\$7,638			(
\$300,919	\$455,345	\$517,302	\$420,000		-8%	-19%
\$0 \$4.550	\$0 \$0	\$109,385	\$209,478			92%
\$4,550 \$0	\$0 \$0	\$0 \$0	\$0 \$795	-100%		
\$650,695	\$0 \$1,604,412	\$0 \$1,249,873	\$1,045,578	61%	-35%	-16%
4030,033	Φ1,004,412	φ1,249,073	φ1,045,576	0170	-33 /6	-1070
\$55,713	\$85,822	\$57,878	\$0			
\$289,670	\$358,369	\$185,218	\$0 \$0			
\$20,267	\$39,818	\$15,542	\$0			
\$228,376	\$520,854	\$266,877	\$0			
\$0	\$5,461	\$415	\$0			
\$0	\$42,554	\$24,975	\$0			
\$594,026	\$1,052,877	\$550,904	\$0			

