
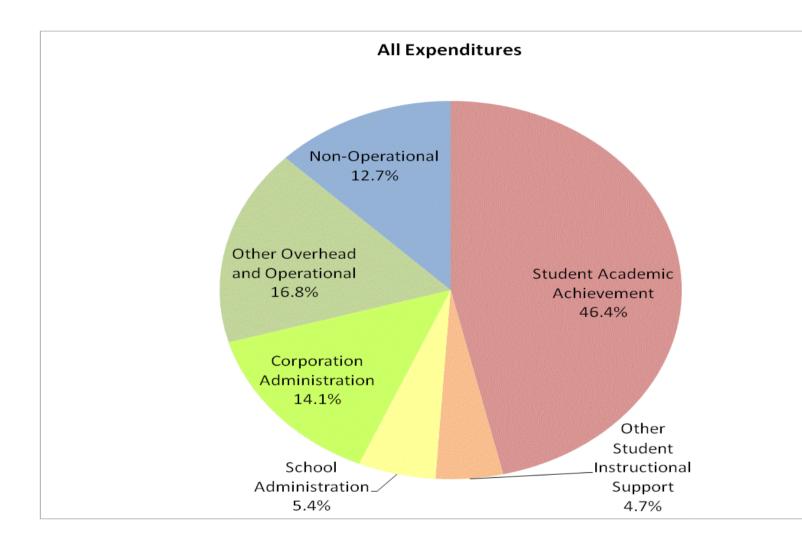
Eastbrook Community Sch Corp (2815)

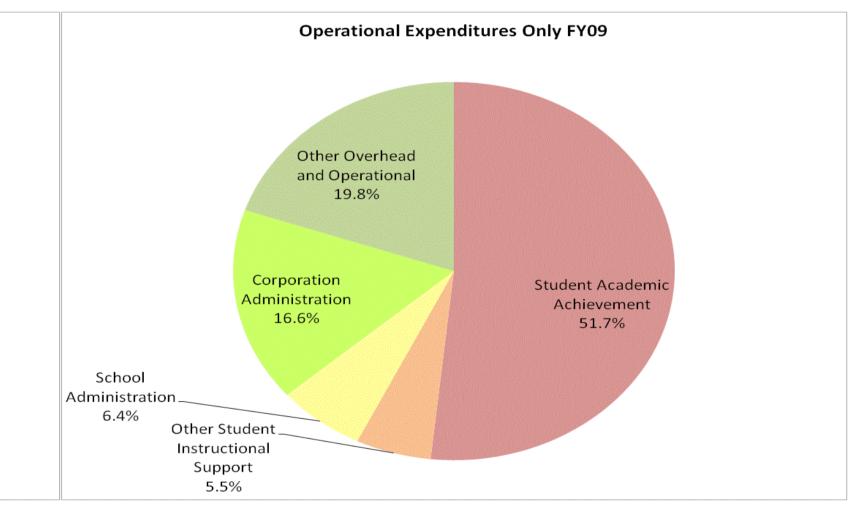


Student Instructional Expenditures (Academic Achievement plus



## School Corporation Expenditures by Expenditure Type Biannual Financial Report Data Eastbrook Community Sch Corp (2815)

	F١	Y99 % of Total		FY06 % of Total		FY08 % of Total		FY09 % of Total
al Category	FY 1999	Ехр	FY 2006	Ехр	FY 2008	Ехр	FY 2009	Ехр
chievement	\$5,630,844	56.3%	\$7,977,557	56.8%	\$7,529,004	49.5%	\$6,762,890	46.4%
nal Support	\$985,082	9.9%	\$1,323,879	9.4%	\$1,412,393	9.3%	\$1,479,373	10.1%
Operational	\$2,179,999	21.8%	\$2,726,856	19.4%	\$4,238,424	27.9%	\$4,498,531	30.8%
operational	\$1,200,354	12.0%	\$2,020,888	14.4%	\$2,023,148	13.3%	\$1,849,227	12.7%
Grand Total	\$9,996,278		\$14,049,180		\$15,202,970	4%	\$14,590,021	
		51/4000		EVODOD		51/0000		<b>E</b> V0000
		FY1999		FY2006		FY2008		FY2009
us Support)		66.2%		66.2%		58.8%		56.5%





Student Instructional Category	Account
Student Academic Achievement	
Student Academic Achievement	<ul> <li>11050 Regular Programs; Full Day Kindergarten</li> <li>11100 Regular Programs; Elementary</li> <li>11200 Regular Programs; Middle/Junior High</li> <li>11300 Regular Programs; High School</li> <li>11350 Regular Programs; High School, Academic Honors Diploma</li> <li>11350 Regular Programs; High School, Academic Honors Diploma</li> <li>11350 Regular Programs; High School, Academic Honors High Ability Student Programs</li> <li>11410 Vocational Education; Agriculture A</li> <li>11450 Vocational Education; Consumer and Homemaking</li> <li>11520 Vocational Education; Conspetency Testing</li> <li>1191 Other Regular Programs; Competency Testing</li> <li>12110 Gifted And Talented; Gifted and Talented</li> <li>12150 Gifted And Talented; High Ability Student Programs</li> <li>12140 Emotional Disabilities; Full Time</li> <li>12510 Culturally Different; Communication Disorders</li> <li>12110 Learning Disability</li> <li>12121 Equal Opportunity At Risk</li> <li>12120 Special Education Programs; High School</li> <li>13100 Remediation Testing</li> <li>13200 Preventive Remediation</li> <li>13200 Preventive Area Direction</li> <li>13210 Improvement of Instruction; Instruction and Curriculum Development</li> <li>122120 Improvement of Instruction; Instructional Staff Training</li> <li>12220 Library/Media Services; Audiovisual</li> <li>122212 Library/Media Services; Other Educational Media Services</li> <li>1110 Improvement of Instruction; Instructional Media Services</li> <li>11220 Library/Media Services; Other Educational Media Services</li> <li>11220 Library/Media Services; Computer Assisted Instruction Services</li> <li>11220 L</li></ul>
Student Academic Achievement Total	26497 2007 Account Code - Teachers Retirement Fund
Student Instructional Support	<ul> <li>21110 Attendance and Social Work Services; Service Area Direction</li> <li>21220 Guidance Services; Counseling Services</li> <li>21340 Health Services; Nurse Services</li> <li>21420 Psychological Testing</li> <li>21520 Speech Pathology and Audiology Services; Speech Pathology Services</li> <li>21610 Occupational Therapy, Related Services; Service Area Direction</li> <li>21810 Special Education Administration; Service Area Direction</li> <li>21890 Special Education Administration; Other Special Education Administration</li> <li>24100 Office of The Principal</li> </ul>
Student Instructional Support Total	
Overhead and Operational	<ul> <li>23110 Board of Education; Service Area Direction</li> <li>23120 Board of Education; Service Area Assistants</li> <li>23150 Board of Education; Legal Services</li> <li>23190 Board of Education; Other Governing Body Services</li> <li>23210 Executive Administration; Office of The Superintendent</li> <li>25110 Fiscal Services; Office of The Business Manager</li> <li>25130 Fiscal Services; Budgeting</li> <li>25140 Fiscal Services; Receiving and Disbursing Funds</li> <li>25191 Other Fiscal Services; Refund of Revenue</li> <li>25195 Other Fiscal Services; Bank Account Service Charge</li> <li>25750 Personnel Services; Other Professional Services</li> <li>25920 Ditch Assessments</li> <li>26200 Operation and Maintenance of Plant Services; Maintenance of Buildings</li> <li>26300 Operation and Maintenance of Plant Services; Maintenance of Grounds</li> </ul>

## School Corporation Expenditures by Expenditure Type Biannual Financial Report Data Eastbrook Community Sch Corp (2815)

				10 Year		
FY 1999	FY 2006	FY 2008	FY 2009		3 Year Increase	1 Year Increase
\$0	\$21,916	\$91,471	\$110,411		404%	21%
\$2,001,051	\$2,447,832	\$2,411,791	\$2,545,866	27%	4%	6%
\$611,386	\$675,772	\$725,079	\$714,288	17%	6%	-1%
\$1,162,633	\$1,410,354 \$0	\$1,361,070 ¢0	\$1,427,081	23%	1%	5%
\$0 \$0	\$0 \$0	\$0 \$2,597	\$14,289 \$4,234			63%
\$0 \$47,730	\$61,243	\$111,623	\$118,311	148%	93%	6%
\$71,579	\$90,601	\$94,355	\$102,353	43%	13%	8%
\$94,719	\$81,902	\$92,428	\$0	-100%	-100%	-100%
\$0	\$32,351	\$27,871	\$20,287		-37%	-27%
\$0	\$0	\$12,000	\$19,672			64%
\$0	\$0	\$35	\$520			> 500%
\$0	\$0	\$0	\$22,150			
\$111,080	\$133,938	\$152,001	\$138,417	25%	3%	-9%
\$16,709 \$0	\$5,870 \$46,224	\$6,592 \$67,267	\$4,133	-75%	-30%	-37%
ə0 \$62,318	\$46,224 \$108,915	\$67,267 \$52,513	\$53,280 \$0	-100%	15% -100%	-21% -100%
\$107,769	\$252,770	\$348,584	\$365,037	239%	-100%	-100%
\$0	\$252,770	\$0	\$269	20070	4470	570
\$0	\$43,351	\$72,463	\$49,704		15%	-31%
\$38,914	\$28,372	\$16,981	\$17,813	-54%	-37%	5%
\$0	\$0	\$0	\$1,591			
\$13,695	\$46,750	\$24,352	\$0	-100%	-100%	-100%
\$58,448	\$0	\$19,914	\$6,830	-88%		-66%
\$171,442	\$246,504	\$248,841	\$273,050	<b>59%</b>	11%	10%
\$0	<b>\$0</b>	\$6,080	\$17,456			187%
\$2,059	\$0	\$8,782	\$0	-100%		-100%
<b>\$0</b>	\$1,670	\$10,911	\$23,638		> 500%	117%
\$0 \$0	\$61,753	\$4,778	\$3,975	200/	-94%	-17%
\$96,265	\$118,635	\$125,066	\$128,304	33%	8%	3%
\$8,457 \$0	\$13,213 \$24,475	\$12,399 \$73,237	\$8,694 \$8,622	3%	-34% -65%	-30% -88%
\$0 \$2,476	\$24,475 \$0	\$73,237	\$0,022 \$0	-100%	-03 %	-00 70
\$0	\$0	\$17,773	\$40,430	10070		127%
\$ <b>0</b>	\$319,886	\$331,680	\$358,766		12%	8%
\$0	\$0	\$21,708	\$48,511			123%
\$0	\$0	\$0	\$136			
\$87,993	\$152,463	\$135,642	\$114,772	<b>30%</b>	-25%	-15%
\$231,777	\$267,056	\$197,409	\$0			
\$4,998,501	\$6,693,815	\$6,885,289	\$6,762,890	35%	1%	-2%
\$0	\$4,174	\$555	\$1,075		-74%	94%
\$203,807	\$241,123	\$251,309	\$272,262	34%	13%	8%
\$26,337	\$32,191	\$45,208	\$61,995	135%	93%	37%
\$10,828	\$39,937	\$39,880	\$46,233	327%	16%	16%
\$0	\$0	\$65,843	\$136,129			107%
\$0	\$0	\$0	\$65,205	4.407	=0/	00/
\$70,215	\$106,219	\$109,685	\$101,106	44%	-5%	-8%
\$0 ¢554.000	\$3,461	\$1,098	\$1,866	400/	-46%	70%
\$554,922	\$680,994	\$763,979	\$793,502	43%	17%	4%
\$866,109	\$1,108,099	\$1,277,557	\$1,479,373	71%	34%	16%
\$0	\$0	\$5,000	\$10,000			100%
\$25,391	\$15,253	\$5,000	\$0	-100%	-100%	-100%
\$15,771	\$14,618	\$29,490	\$16,111	2%	10%	-45%
\$2,067	\$1,200	\$8,251	\$3,582	73%	198%	-57%
\$112,523	\$133,162	\$161,227	\$201,935	<b>79%</b>	<b>52%</b>	25%
\$118,314	\$76,235	\$90,574	\$79,892	-32%	5%	-12%
\$0	\$0	\$550	\$1,380			151%
\$1,088	\$656	\$1,088	\$0	-100%	-100%	-100%
\$0	\$0	\$0	\$1,644			
\$3,881	\$0	\$0	\$0 \$0	-100%		
\$0 \$0	\$243	\$0 \$1 040 684	\$0 \$1 725 027		-100%	<b>67</b> 0/
\$0 \$111	\$0 \$333	\$1,040,681 \$0	\$1,735,927	250/	750/	67%
\$111 \$767 974	\$333 \$966 022	\$0 \$1 031 336	\$84 \$010 21 <i>1</i>	-25%	-75%	_110/
\$767,974 \$6,526	\$966,022 \$9,473	\$1,031,336 \$10,856	\$919,214 \$15,491	20% 137%	-5% 64%	-11% 43%
<b>40,020</b>	ψ0, 110	ψ i 0,000	ψιστοι	101 /0	UT /0	-10 /0



27910 Student Transportation; Bus Driver Training 31200 Food Services Operations; Food Preparation and Dispensing 31400 Food Services Operations; Food Purchases 31900 Other Food Services Overhead and Operational Total	
Nonoperational         33100         Community Service Operations; Direction of Community Services           33200         Community Recreation         33400         Athletic Coaches           43000         Facilities Acquisition and Construction; Professional Services         44000         Facilities Acquisition and Construction; Educational Specifications Development           45100         Building Acquisition, Construction and Improvements         45200         Building Acquisition, Construction and Improvement; Energy Savings Contracts           45200         Building Acquisition and Construction; Purchase of Mobile or Fixed Equipment         47000         Facilities Acquisition and Construction; Other Facilities Acquisition and Construction; Other Facilities Acquisition and Construction; Other Facilities Acquisition and Construction         51500         Debt Services; Principal on Debt; Bond Anticipation Notes         51600         Debt Services; Interest on Debt; Temporary Loans         52500         Debt Services; Lease Rental; Buildings ; Principal         53100         Debt Services; Lease Rental; Buildings ; Interest         53200         Debt Services; Lease Rental; Buildings ; Interest         53200	
Nonoperational Total	
Prorated By Fund       26491 2007 Account Code - PERF         26492 2007 Account Code - Social Security         26493 2007 Account Code - Workmen's Compensation         26494 2007 Account Code - Group Insurance         26496 2007 Account Code - Unemployment Compensation         26498 2007 Account Code - Severance / Early Retirement Pay	

## School Corporation Expenditures by Expenditure Type Biannual Financial Report Data Eastbrook Community Sch Corp (2815)

				10 Year		
FY 1999	FY 2006	FY 2008	FY 2009	Increase	3 Year Increase	1 Year Increase
\$125,769	\$201,301	\$125,858	\$178,293	42%	-11%	42%
\$694	\$297	\$0	\$0			
\$293	\$264	\$507	\$0	-100%	-100%	-100%
\$1,332	\$0	\$0	\$0	-100%		
\$18,942	\$106,215	\$101,484	\$76,673	305%	-28%	-24%
\$20,678	\$0	\$53	\$75	-100%		41%
\$255,944	\$276,670	\$321,402	\$346,880	36%	25%	8%
\$18,638	\$22,114	\$29,714	\$37,510	101%	70%	26%
\$89,082	\$196,069	\$266,862	\$248,518	1 <b>79</b> %	27%	-7%
\$38,750	\$0	\$289,834	\$0	-100%		-100%
\$3,478	\$12,055	\$11,850	\$12,032	246%	0%	2%
\$15,962	\$1,535	\$0	\$0	-100%	-100%	
\$43	\$0	\$0	\$0	-100%		
\$374,137	\$460,755	\$449,382	\$329,006	-12%	-29%	-27%
\$0	\$0	\$138,058	\$269,391			95%
\$8,093	\$10,944	\$16,237	\$14,892	84%	36%	-8%
\$2,025,480	\$2,505,413	\$4,135,295	\$4,498,531	122%	80%	9%
<i><i><i>v</i><sub>2</sub>,<i>v</i><sub>2</sub><i>v</i><sub>1</sub>,<i>v</i><sub>2</sub><i>v</i><sub>1</sub>,<i>v</i><sub>2</sub><i>v</i><sub>1</sub>,<i>v</i><sub>2</sub><i>v</i><sub>1</sub>,<i>v</i><sub>2</sub><i>v</i><sub>1</sub>,<i>v</i><sub>2</sub><i>v</i><sub>1</sub>,<i>v</i><sub>2</sub><i>v</i><sub>1</sub>,<i>v</i><sub>1</sub>,<i>v</i><sub>1</sub>,<i>v</i><sub>1</sub>,<i>v</i><sub>1</sub>,<i>v</i><sub>1</sub>,<i>v</i><sub>1</sub>,<i>v</i><sub>1</sub>,<i>v</i><sub>1</sub>,<i>v</i><sub>1</sub>,<i>v</i><sub>1</sub>,<i>v</i><sub>1</sub>,<i>v</i><sub>1</sub>,<i>v</i><sub>1</sub>,<i>v</i><sub>1</sub>,<i>v</i><sub>1</sub>,<i>v</i><sub>1</sub>,<i>v</i><sub>1</sub>,<i>v</i><sub>1</sub>,<i>v</i><sub>1</sub>,<i>v</i><sub>1</sub>,<i>v</i><sub>1</sub>,<i>v</i><sub>1</sub>,<i>v</i><sub>1</sub>,<i>v</i><sub>1</sub>,<i>v</i><sub>1</sub>,<i>v</i><sub>1</sub>,<i>v</i><sub>1</sub>,<i>v</i><sub>1</sub>,<i>v</i><sub>1</sub>,<i>v</i><sub>1</sub>,<i>v</i><sub>1</sub>,<i>v</i><sub>1</sub>,<i>v</i><sub>1</sub>,<i>v</i><sub>1</sub>,<i>v</i><sub>1</sub>,<i>v</i><sub>1</sub>,<i>v</i><sub>1</sub>,<i>v</i><sub>1</sub>,<i>v</i><sub>1</sub>,<i>v</i><sub>1</sub>,<i>v</i><sub>1</sub>,<i>v</i><sub>1</sub>,<i>v</i><sub>1</sub>,<i>v</i><sub>1</sub>,<i>v</i><sub>1</sub>,<i>v</i><sub>1</sub>,<i>v</i><sub>1</sub>,<i>v</i><sub>1</sub>,<i>v</i><sub>1</sub>,<i>v</i><sub>1</sub>,<i>v</i><sub>1</sub>,<i>v</i><sub>1</sub>,<i>v</i><sub>1</sub>,<i>v</i><sub>1</sub>,<i>v</i><sub>1</sub>,<i>v</i><sub>1</sub>,<i>v</i><sub>1</sub>,<i>v</i><sub>1</sub>,<i>v</i><sub>1</sub>,<i>v</i><sub>1</sub>,<i>v</i><sub>1</sub>,<i>v</i><sub>1</sub>,<i>v</i><sub>1</sub>,<i>v</i><sub>1</sub>,<i>v</i><sub>1</sub>,<i>v</i><sub>1</sub>,<i>v</i><sub>1</sub>,<i>v</i><sub>1</sub>,<i>v</i><sub>1</sub>,<i>v</i><sub>1</sub>,<i>v</i><sub>1</sub>,<i>v</i><sub>1</sub>,<i>v</i><sub>1</sub>,<i>v</i><sub>1</sub>,<i>v</i><sub>1</sub>,<i>v</i><sub>1</sub>,<i>v</i><sub>1</sub>,<i>v</i><sub>1</sub>,<i>v</i><sub>1</sub>,<i>v</i><sub>1</sub>,<i>v</i><sub>1</sub>,<i>v</i><sub>1</sub>,<i>v</i><sub>1</sub>,<i>v</i><sub>1</sub>,<i>v</i><sub>1</sub>,<i>v</i><sub>1</sub>,<i>v</i><sub>1</sub>,<i>v</i><sub>1</sub>,<i>v</i><sub>1</sub>,<i>v</i><sub>1</sub>,<i>v</i><sub>1</sub>,<i>v</i><sub>1</sub>,<i>v</i><sub>1</sub>,<i>v</i><sub>1</sub>,<i>v</i><sub>1</sub>,<i>v</i><sub>1</sub>,<i>v</i><sub>1</sub>,<i>v</i><sub>1</sub>,<i>v</i><sub>1</sub>,<i>v</i><sub>1</sub>,<i>v</i><sub>1</sub>,<i>v</i><sub>1</sub>,<i>v</i><sub>1</sub>,<i>v</i><sub>1</sub>,<i>v</i><sub>1</sub>,<i>v</i><sub>1</sub>,<i>v</i><sub>1</sub>,<i>v</i><sub>1</sub>,<i>v</i><sub>1</sub>,<i>v</i><sub>1</sub>,<i>v</i><sub>1</sub>,<i>v</i><sub>1</sub>,<i>v</i><sub>1</sub>,<i>v</i><sub>1</sub>,<i>v</i><sub>1</sub>,<i>v</i><sub>1</sub>,<i>v</i><sub>1</sub>,<i>v</i><sub>1</sub>,<i>v</i><sub>1</sub>,<i>v</i><sub>1</sub>,<i>v</i><sub>1</sub>,<i>v</i><sub>1</sub>,<i>v</i><sub>1</sub>,<i>v</i><sub>1</sub>,<i>v</i><sub>1</sub>,<i>v</i><sub>1</sub>,<i>v</i><sub>1</sub>,<i>v</i><sub>1</sub>,<i>v</i><sub>1</sub>,<i>v</i><sub>1</sub>,<i>v</i><sub>1</sub>,<i>v</i><sub>1</sub>,<i>v</i><sub>1</sub>,<i>v</i><sub>1</sub>,<i>v</i><sub>1</sub>,<i>v</i><sub>1</sub>,<i>v</i><sub>1</sub>,<i>v</i><sub>1</sub>,<i>v</i><sub>1</sub>,<i>v</i><sub>1</sub>,<i>v</i><sub>1</sub>,<i>v</i><sub>1</sub>,<i>v</i><sub>1</sub>,<i>v</i><sub>1</sub>,<i>v</i><sub>1</sub>,<i>v</i><sub>1</sub>,<i>v</i><sub>1</sub>,<i>v</i><sub>1</sub>,<i>v</i><sub>1</sub>,<i>v</i><sub>1</sub>,<i>v</i><sub>1</sub>,<i>v</i><sub>1</sub>,<i>v</i><sub>1</sub>,<i>v</i><sub>1</sub>,<i>v</i><sub>1</sub>,<i>v</i><sub>1</sub>,<i>v</i><sub>1</sub>,<i>v</i><sub>1</sub>,<i>v</i><sub>1</sub>,<i>v</i><sub>1</sub>,<i>v</i><sub>1</sub>,<i>v</i><sub>1</sub>,<i>v</i><sub>1</sub>,<i>v</i><sub>1</sub>,<i>v</i><sub>1</sub>,<i>v</i><sub>1</sub>,<i>v</i><sub>1</sub>,<i>v</i><sub>1</sub>,<i>v</i><sub>1</sub>,<i>v</i><sub>1</sub>,<i>v</i><sub>1</sub>,<i>v</i><sub>1</sub>,<i>v</i><sub>1</sub>,<i>v</i><sub>1</sub>,<i>v</i><sub>1</sub>,<i>v</i><sub>1</sub>,<i>v</i><sub>1</sub>,<i>v</i><sub>1</sub>,<i>v</i><sub>1</sub>,<i>v</i><sub>1</sub>,<i>v</i><sub>1</sub>,<i>v</i><sub>1</sub>,<i>v</i><sub>1</sub>,<i>v</i><sub>1</sub>,<i>v</i><sub>1</sub>,<i>v</i><sub>1</sub>,<i>v</i><sub>1</sub>,<i>v</i><sub>1</sub>,<i>v</i><sub>1</sub>,<i>v</i><sub>1</sub>,<i>v</i><sub>1</sub>,<i>v</i><sub>1</sub>,<i>v</i><sub>1</sub>,<i>v</i><sub>1</sub>,<i>v</i><sub>1</sub>,<i>v</i><sub>1</sub>,<i>v</i><sub>1</sub>,<i>v</i><sub>1</sub>,<i>v</i><sub>1</sub>,<i>v</i><sub>1</sub>,<i>v</i><sub>1</sub>,<i>v</i><sub>1</sub>,<i>v</i><sub>1</sub>,<i>v</i><sub>1</sub>,<i>v</i><sub>1</sub>,<i>v</i><sub>1</sub>,<i>v</i><sub>1</sub>,<i>v</i><sub>1</sub>,<i>v</i><sub>1</sub>,<i>v</i><sub>1</sub>,<i>v</i><sub>1</sub>,<i>v</i><sub>1</sub>,<i>v</i><sub>1</sub>,<i>v</i><sub>1</sub>,<i>v</i><sub>1</sub>,<i>v</i><sub>1</sub>,<i>v</i><sub>1</sub>,<i>v</i><sub>1</sub>,<i>v</i><sub>1</sub>,<i>v</i><sub>1</sub>,<i>v</i><sub>1</sub>,<i>v</i><sub>1</sub>,<i>v</i><sub>1</sub>,<i>v</i><sub>1</sub>,<i>v</i><sub>1</sub>,<i>v</i><sub>1</sub>,<i>v</i><sub>1</sub>,<i>v</i><sub>1</sub>,<i>v</i><sub>1</sub>,<i>v</i><sub>1</sub>,<i>v</i><sub>1</sub>,<i>v</i><sub>1</sub>,<i>v</i><sub>1</sub>,<i>v</i><sub>1</sub>,<i>v</i><sub>1</sub>,<i>v</i><sub>1</sub>,<i>v</i><sub>1</sub>,<i>v</i><sub>1</sub>,<i>v</i><sub>1</sub>,<i>v</i><sub>1</sub>,<i>v</i><sub>1</sub>,<i>v</i><sub>1</sub>,<i>v</i><sub>1</sub>,<i>v</i><sub>1</sub>,<i>v</i><sub>1</sub>,<i>v</i><sub>1</sub>,<i>v</i><sub>1</sub>,<i>v</i><sub>1</sub>,<i>v</i><sub>1</sub>,<i>v</i><sub>1</sub>,<i>v</i><sub>1</sub>,<i>v</i><sub>1</sub>,<i>v</i><sub>1</sub>,<i>v</i><sub>1</sub>,<i>v</i><sub>1</sub>,<i>v</i><sub>1</sub>,<i>v</i><sub>1</sub>,<i>v</i><sub>1</sub>,<i>v</i><sub>1</sub>,<i>v</i><sub>1</sub>,<i>v</i><sub>1</sub>,<i>v</i><sub>1</sub>,<i>v</i><sub>1</sub>,<i>v</i><sub>1</sub>,<i>v</i><sub>1</sub>,<i>v</i><sub>1</sub>,<i>v</i><sub>1</sub>,<i>v</i><sub>1</sub>,<i>v</i><sub>1</sub>,<i>v</i><sub>1</sub>,<i>v</i><sub>1</sub>,<i>v</i><sub>1</sub>,<i>v</i><sub>1</sub>,<i>v</i><sub>1</sub>,<i>v</i><sub>1</sub>,<i>v</i><sub>1</sub>,<i>v</i><sub>1</sub>,<i>v</i><sub>1</sub>,</i></i>	<i><b>4</b>2,000,110</i>	<i><i>v</i> 1,100,200</i>	<i>•</i> 1, 100,001	/		• / •
\$15	\$1,035	\$1,719	\$1,541	> 500%	49%	-10%
\$5,427	\$14,260	\$4,751	\$0	-100%	-100%	-100%
\$112,059	\$150,139	\$141,247	\$167,876	<b>50%</b>	12%	19%
\$1,250	\$25,984	\$30,447	\$36,772	> 500%	<b>42%</b>	21%
\$0	\$0	\$0	\$4,995			
\$164,415	\$37,780	\$282,492	\$115,179	-30%	205%	-59%
\$0	\$369,210	\$184,619	\$306,489		-17%	66%
\$6,957	\$31,956	\$39,992	\$0	-100%	-100%	-100%
\$352,571	\$37,806	\$52,656	\$90,123	-74%	138%	71%
\$36,859	\$25,067	\$0	\$0	-100%	-100%	
\$0	\$0	\$145,749	\$155,810			7%
\$0	\$2,036	\$12,599	\$0		-100%	-100%
\$0	\$49,445	\$0	\$0		-100%	
\$0	\$0	\$24,423	\$0			-100%
\$379,860	\$925,538	\$782,797	\$555,000	<b>46%</b>	-40%	-29%
\$0	\$0	\$149,049	\$277,256			86%
\$5,000	\$16,585	\$0	\$0	-100%	-100%	
\$118,313	\$300,380	\$152,016	\$138,187	17%	-54%	-9%
\$1,182,725	\$1,987,222	\$2,004,557	\$1,849,227	56%	-7%	-8%
<i>w</i> 1,102,120	<i><i><i>w</i></i>,<i>oo</i>,<i>zzz</i></i>	<i>\\</i> 2,004,001	¥1,040,221	0070	170	070
\$93,485	\$90,525	\$40,468	\$0			
\$463,347	\$579,944	\$308,704	\$0			
\$7,939	\$57,626	\$0	\$0			
\$358,223	\$794,858	\$521,362	\$0			
\$470	\$0	\$394	\$0			
\$0	\$231,678	\$29,345	\$0			
\$923,464	\$1,754,631	\$900,273	\$0			
, ,	, ,,	, ,	<b>+</b> -			

