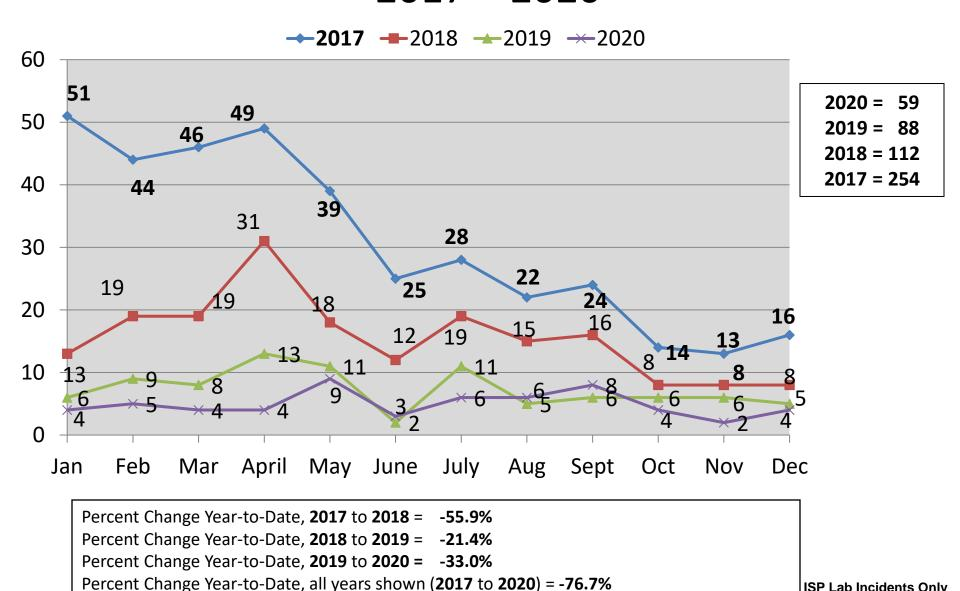
## Indiana State Police Clandestine Lab Incidents 2020 Annual

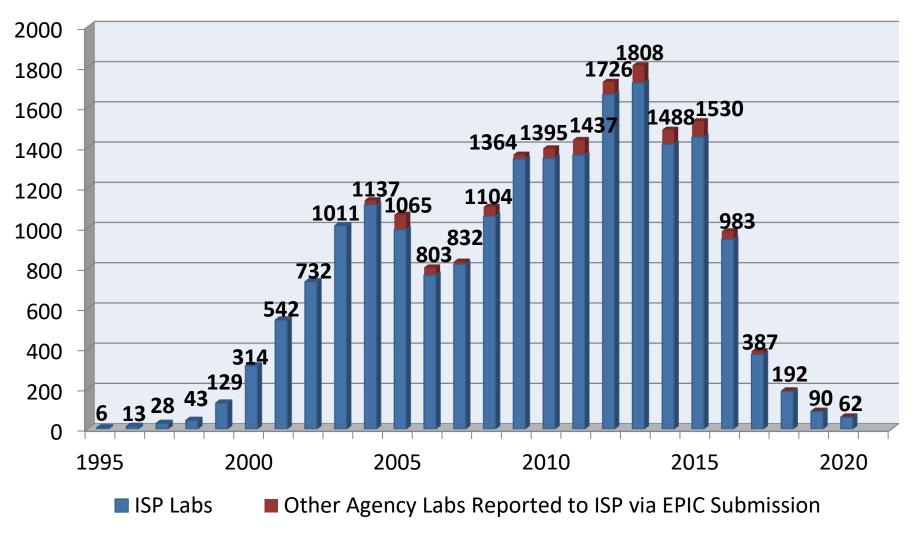


■ Number of Labs Seized

### Annual Comparison ISP Clandestine Lab Incidents 2017 - 2020



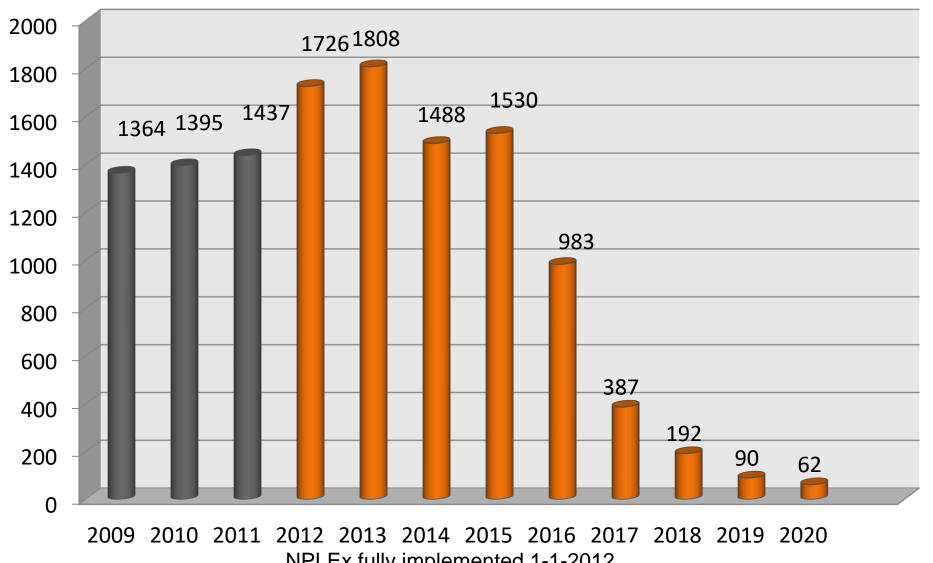
## Indiana Law Enforcement Clandestine Lab Incidents 1995 – 2020



All Agencies' Lab Incidents

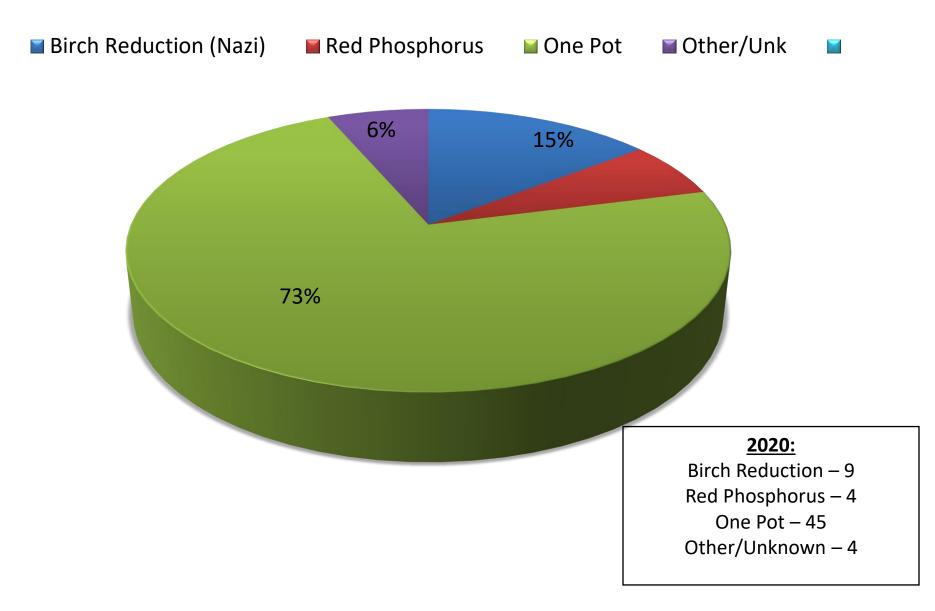
### Comparison of Lab Seizures:

Pre-tracking of PSE 3 years before NPLEx PSE block sale system tracking and after

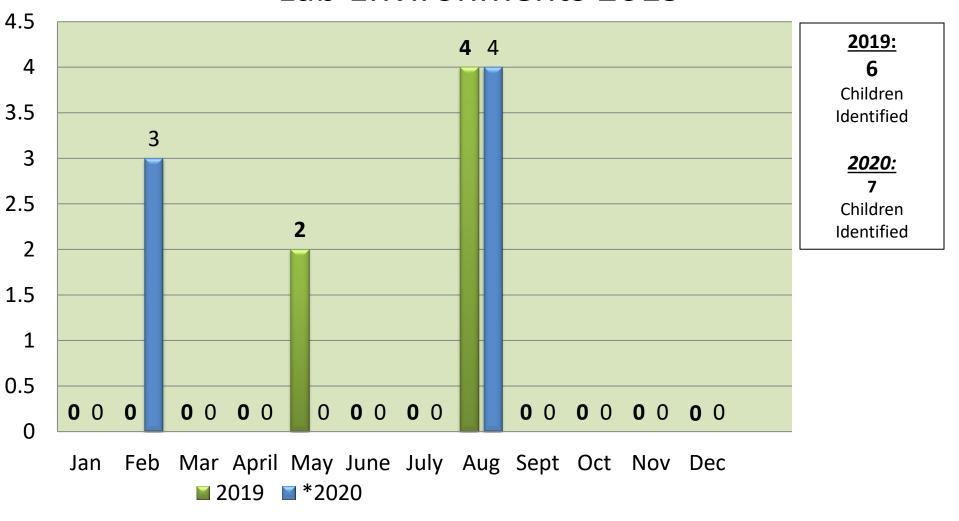


NPLEx fully implemented 1-1-2012 All Agencies' Lab Incidents

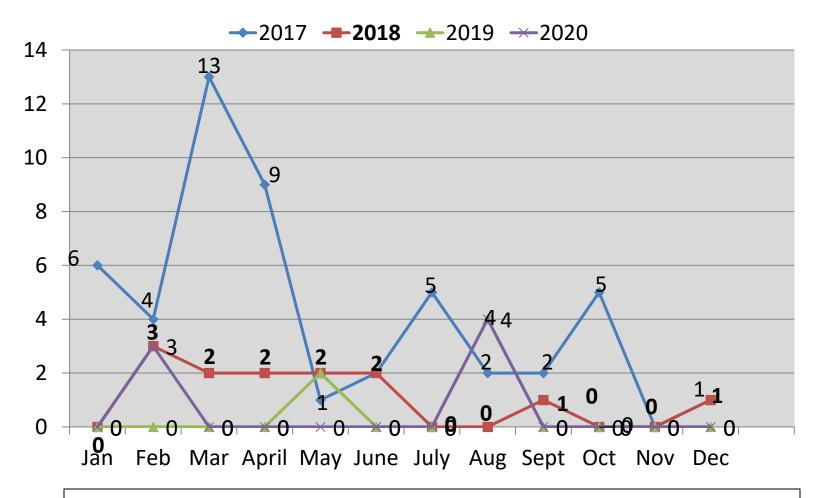
### Indiana State Police Lab Seizure Type 2020



### Indiana State Police Children Identified in Clandestine Lab Environments 2019



### Annual Comparison ISP Children Indentified in Clandestine Lab Environments 2017 – 2020



```
2020 = 7
2019 = 6
2018 = 11
2017 = 35
```

```
Percent Change Year-to-Date, 2017 to 2018 = -68.6%

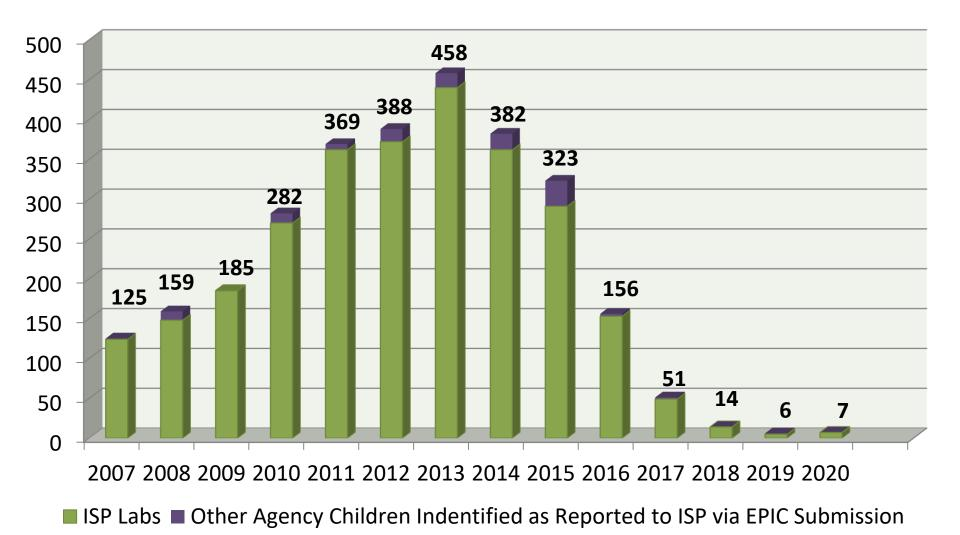
Percent Change Year-to-Date, 2018 to 2019 = -45.5%

Percent Change Year-to-Date, 2019 to 2020 = +16.7%
```

Parasat Characa Varanta Data all usana abassa (2017 to

Percent Change Year-to-Date, all years shown (2017 to 2019) = -80.0%

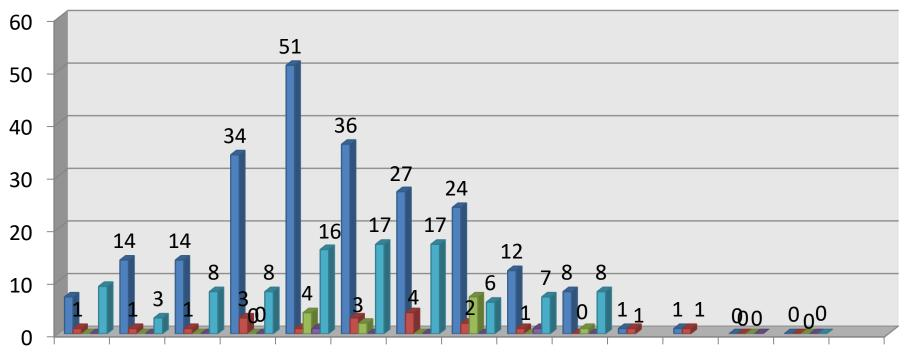
## Indiana Law Enforcement Children Identified in Clandestine Lab Environments 2007 - 2020



All Agencies' Lab Incidents

### Indiana Meth Lab Injuries and Deaths 2007- 2020

■ Adults Injured ■ Adult Deaths ■ Children Injured ■ Child Deaths ■ LE Injured



2007 2008 2009 2010 2011 2012 2013 2014 2015 2016 2017 2018 2019 2020

#### **Adult Injuries:**

284 total

#### **Law Enforcement Injuries:**

129 total

#### Adult Deaths:

Police Action Shooting: 4

Pursuit Crash: 2 Car Crash: 1 Suicide: 4

Fire/Explosion: 11 Homicide: 3

One Pot Explosion(no fire): 1

Overdose: 2 Other: 3

#### **Child Deaths:**

Fire: 1

Medical/Health: 1

Overdose: 1

#### **Child Injuries:**

Fire: 7

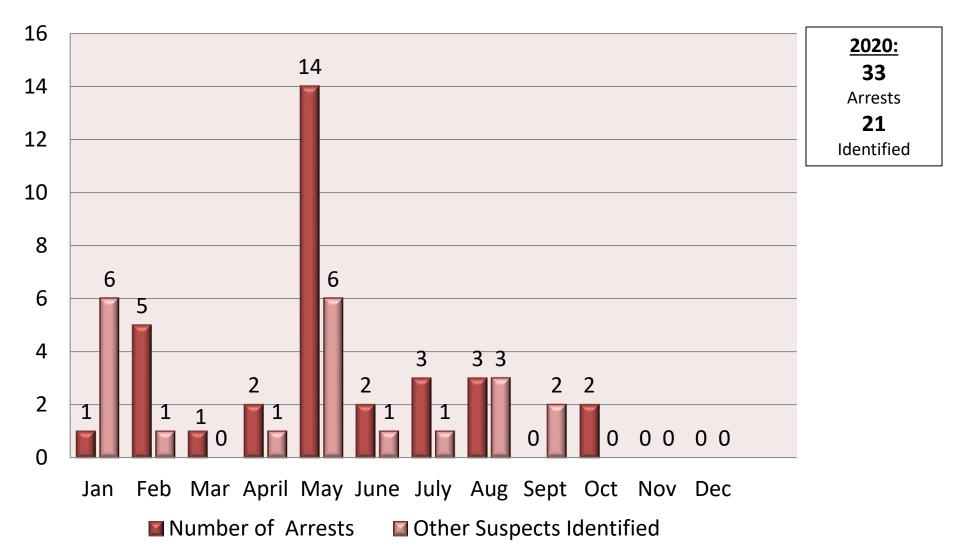
Chemical Burns: 2

Exposure to Chemical Vapors: 9

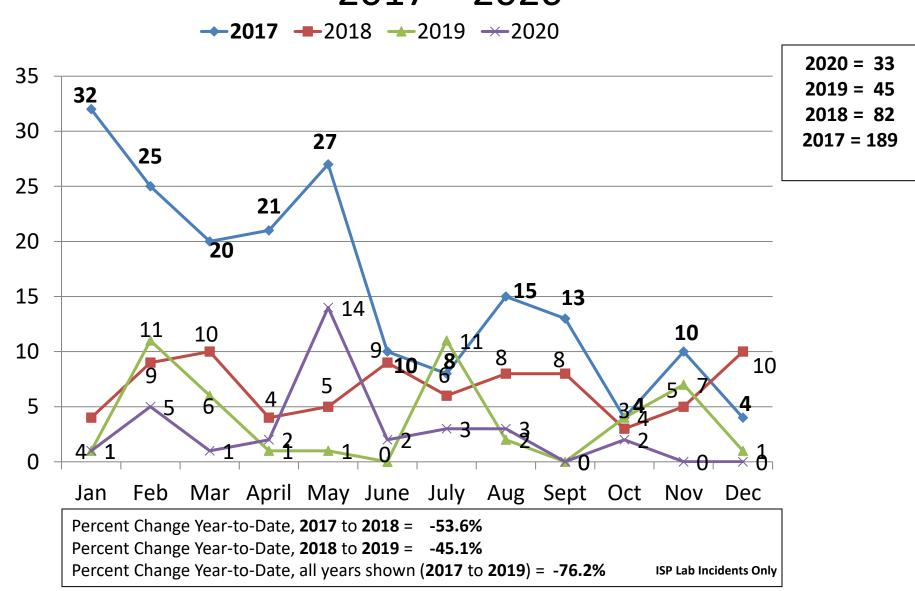
Swallowed Chemical: 3

#### All Agencies' Lab Incidents

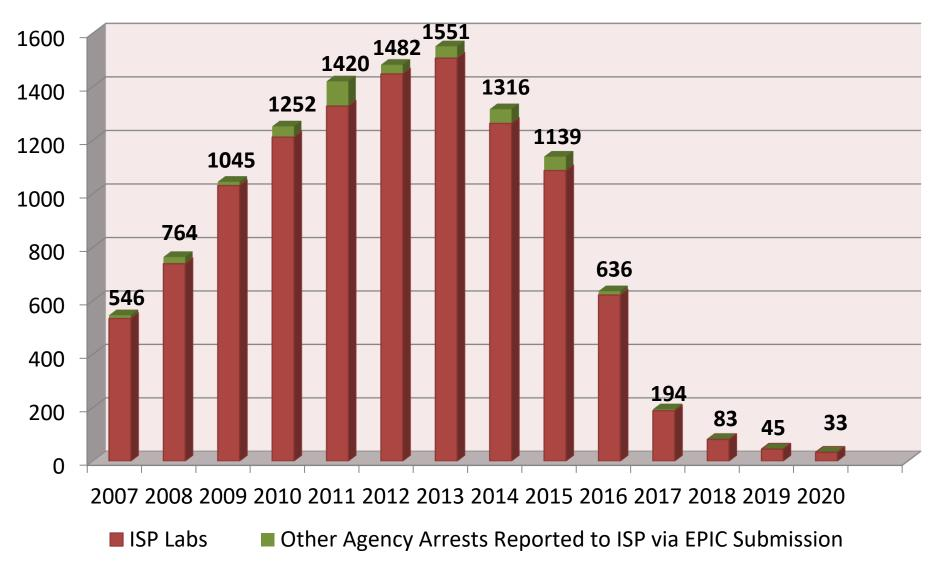
### Indiana State Police Clandestine Lab Arrests & Suspects Identified But Not Arrested at Time of Lab - 2020



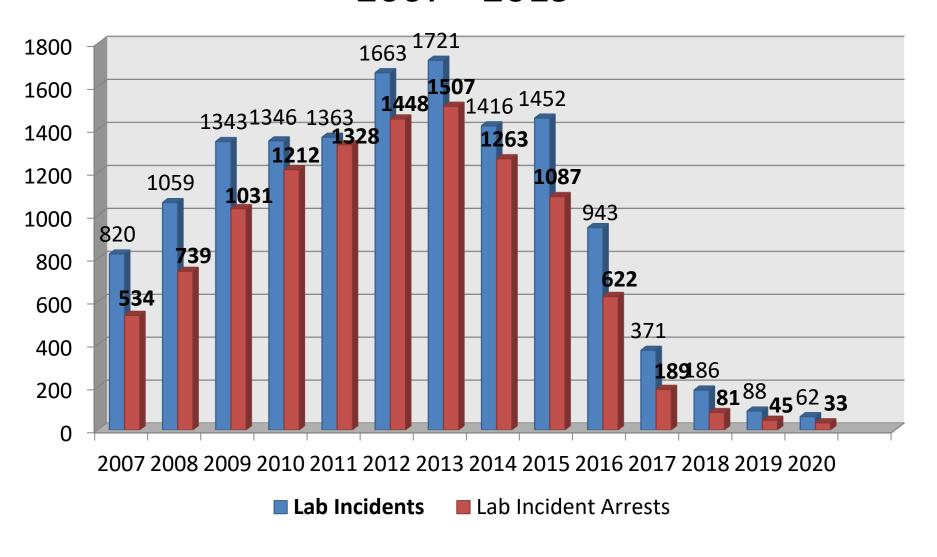
## Annual Comparison ISP Clandestine Lab Arrests 2017 – 2020



# Indiana Law Enforcement Clandestine Lab Arrests 2007 – 2019

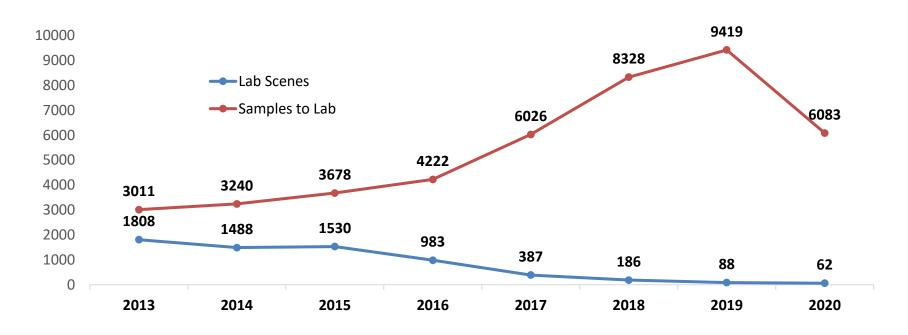


## Annual Comparison Lab Incidents & Lab Arrests 2007 - 2019



Average arrest rate of lab seizures - 2007-2020 = 80 %

### Meth Submissions vs Meth Labs



While clandestine laboratories seizures have declined since 2013, samples of methamphetamine submitted to the Indiana State Police Laboratory system have risen.

According to MPH public data, there were 3,757 arrests for meth-related charges which accounted for 6.8% of all drug arrests in 2013. In 2020, the same data source indicates 10,093 meth-related arrests accounting for nearly 27.7% of all drug arrests.

\*2020 samples to lab based provisional data