## ARTICLE 14. TOLL ROADS

## Rule 1. Toll Rate Structure

#### 105 IAC 14-1-1 Definitions

Authority: IC 8-9.5-8-8; IC 8-15-2-14; IC 8-23-2-6 Affected: IC 8-15-2

Sec. 1. The following definitions apply throughout this article unless the context indicates another or different meaning or intent:

- (1) "Authority" means the Indiana finance authority.
- (2) "Axle" means the common axis of rotation of one (1) or more wheels:
  - (A) whether power driven or freely rotating;
  - (B) whether in one (1) or more segments; and
  - (C) regardless of the number of wheels carried thereon.
- (3) "Department" means the Indiana department of transportation.
- (4) "Emergency vehicle" means the following:
  - (A) Fire and police vehicles.
  - (B) Ambulances.
  - (C) Other vehicles authorized by the department.
- (5) "LCV double" means an LCV consisting of a:
  - (A) truck-tractor;
    - (B) semitrailer;
    - (C) converter dolly; and
    - (D) second semitrailer;

complying with the requirements in 135 IAC 2-7-2.

(6) "LCV triple" means a combination of vehicles consisting of:

- (A) a truck-tractor;
- (B) a semitrailer; and
- (C) two (2) trailers;

complying with the requirements in 135 IAC 2-7-2.

(7) "Longer combination vehicle" or "LCV" means an LCV double or LCV triple combination.

(8) "Operator" means every person who:

- (A) drives or is in actual physical control of a vehicle upon the toll road; or
- (B) is exercising control over or steering a vehicle being towed or pushed by another vehicle.

(9) "Police officer" means all officers of the Indiana state police assigned to duty on the toll road by the superintendent of state police.

- (10) "Public police officer" means a peace officer of:
  - (A) the United States; or
  - (B) Indiana or its political subdivisions;
- while in discharge of their official duties.
- (11) "Toll" means the compensation to be paid to the department for the privilege of using the toll road or any portion thereof.
- (12) "Toll attendant" means a toll road employee assigned to and on duty at a toll plaza for the purpose of:
  - (A) collecting tolls; or
  - (B) issuing toll tickets.
- (13) "Toll plaza" means the portion of the toll road:
  - (A) beginning where the pavement widens on the approach to the toll booths;
  - (B) ending at the point where the pavement narrows to the normal width of roadway after passing the toll booths; and
  - (C) including all booths and buildings located thereon.
- (14) "Toll road" means all:
  - (A) traffic lanes;
  - (B) acceleration lanes;
  - (C) deceleration lanes;

(D) shoulders;

(E) median strips;

(F) bridges;

(G) overpasses;

(H) underpasses;

(I) interchanges;

(J) approaches;

(K) entrance and exit ramps;

(L) toll plazas;

(M) travel plazas;

(N) maintenance areas; and

(O) other areas adjacent thereto;

under the control or jurisdiction of the department and comprising a part of the Indiana east-west toll road.

(15) "Toll road employee" means each person in the official employ of the department.

(16) "Vehicle" means every device (motorized or non-motorized) in, upon, or by which any person or property is or may be transported or drawn upon a highway.

(Indiana Department of Transportation; 105 IAC 14-1-1; filed May 4, 2006, 12:25 p.m.: 29 IR 2864)

#### 105 IAC 14-1-2 Classification of vehicles

Authority: IC 8-9.5-8-8; IC 8-15-2-14; IC 8-23-2-6 Affected: IC 8-15-2

Sec. 2. For the purposes of the toll payable under the toll schedule adopted by the department for the use of the Indiana toll road, the following classifications shall apply:

(1) Class 2. Any vehicle with two (2) axles, including motorcycles.

(2) Class 3. Any vehicle or combination with three (3) axles.

(3) Class 4. Any vehicle or combination with four (4) axles.

(4) Class 5. Any vehicle or combination with five (5) axles.

(5) Class 6. Any vehicle or combination with six (6) axles.

(6) Class 7. Any vehicle or combination with seven (7) or more axles and all LCVs.

(7) Class 8. Commuters.

(Indiana Department of Transportation; 105 IAC 14-1-2; filed May 4, 2006, 12:25 p.m.: 29 IR 2864)

## 105 IAC 14-1-3 Payment of tolls

Authority: IC 8-9.5-8-8; IC 8-15-2-14; IC 8-23-2-6

Affected: IC 8-9.5-8-6; IC 8-15-2

Sec. 3. (a) Every operator of a vehicle using the toll road shall pay the toll prescribed by the department, except when the use shall have been exempted from the payment by the department.

(b) All persons driving vehicles upon the toll road, except as provided in section 6 of this rule, are required to pay the prescribed toll at each toll plaza encountered while using the toll road. Tolls may be paid by:

(1) currency or change presented to a toll collector; or


(2) correct change deposited in the automatic coin machine.

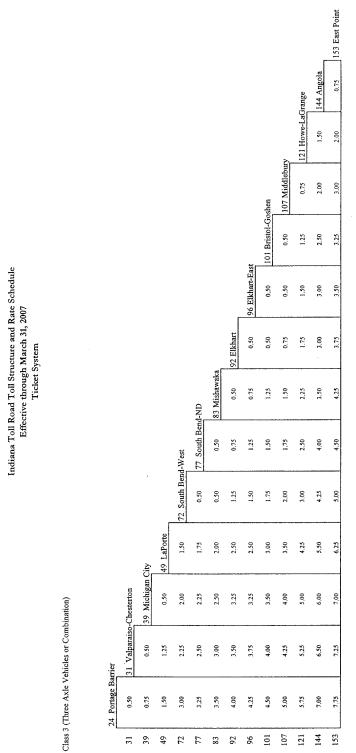
(c) In the event that a lease exists between the authority (or its successor) and the department, under IC 8-9.5-8-6, the following toll rates are effective on the toll road:

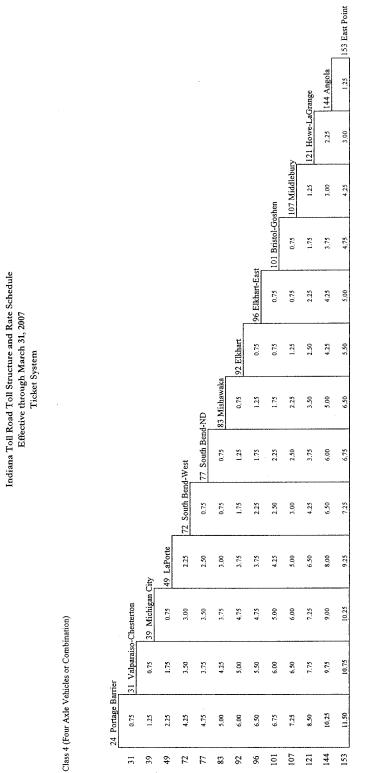
[See following pages for Indiana Toll Road Toll Structure and Rate Schedule.]

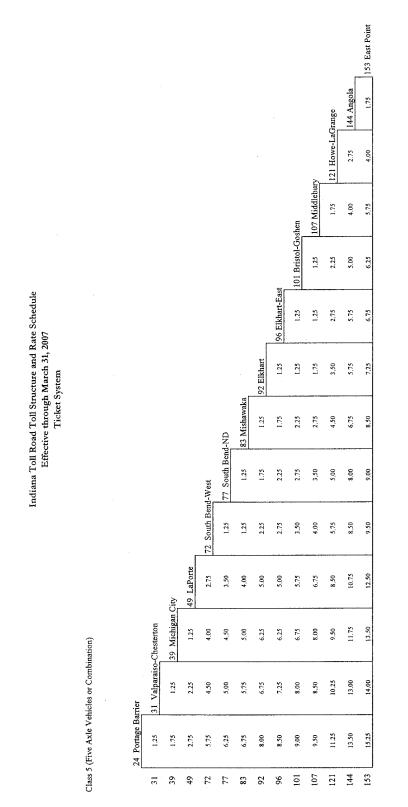
					Indiana Toll Road Toll : Effective throu Barrié (Tolls will be charged as indicat	Indiana Toll Road Toll Structure and Rate Schedule Effective through Match 31, 2007 Barrier System (Tolls will be churged ar indicated below only upon entry and exit)	Ĵ				
		Direction of Travel	Entry or Exit	<b>Class 2</b> Two Axie Vehicles and Motorcycles	Class 3 Three Axle Vehicles or Combination	Class 4 Four Axle Vehicles or Combination	Class 5 Five Axle Vehicles or Combination	<b>Class 6</b> Six Axie Vehicles or Combination	Class 7 Seven or More Asia Vehicles or Combination	Class 8A (1) Commuters	Class 8B (1) Commuters
Plaza 1	West Point	8MB	EXIT	<b>\$</b> 0.50	\$1.50	\$2.25	\$2.75	\$3.25	\$6.00	0°030	<b>\$</b> 0.35
		8	ENTRY	0.50	1.50	2.25	2.75	3.25	6.00	0.30	0.35
Plaza 5	Calumet Ave '	WB	EXIT	22,0	1.25	1.75	2.25	2.50	5.00	0.10	0.15
		EB	ENTRY	0.25	1.25	1.75	2.25	2.50	5.00	0.10	0.15
Plazs 10	Cline Ave	WB	EXIT	0.25	0.75	1.25	1.75	2.00	3.75	0.10	0.15
		EB	ENTRY	0.25	0.75	1.25	1.75	2.00	3.75	0.10	0.15
Plaza 17	Plaza 17 I-65/Gary East	WB	ENTRY	0.15	0.50	0.75	1.25	1.25	2.50	0.05	0.05
		EB	EXIT	0.15	0.50	0.75	1.25	1.25	2.50	0.05	0.05
Plaza 21	Lake Station/1-94	WB	ENTRY	0.30	0.50	0.75	- 1.25	1.25	2.50	0.15	0.15
		EB	EXIT	0£.0	0.50	0.75	1.25	1.25	2.50	0.15	0.15
Plaza 23	Willow Creek Rd.	WB	ENTRY	0.30	0.50	0.75	1.25	1.25	2.50	. 0.15	0.15
		63	EXIT	0.30	0.50	0.75	1.25	1.25	2.50	0.15	0.15
(I) 8 A con	nmuters pay on exit or entry.	, but not both; 8	B commuters pay o	un entry and exit or have a trip th	(1) 8 A commuter pay on earl or early, but not both, 8 B commuters pay on entry and earl or have a trip that includes an early or earl in the taket system.	v ticket system.					


# TOLL ROADS









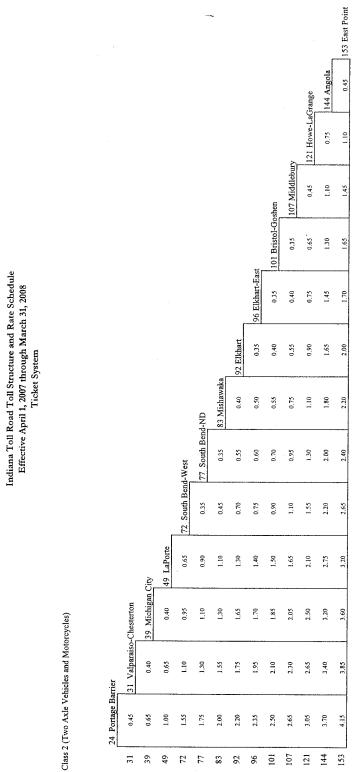








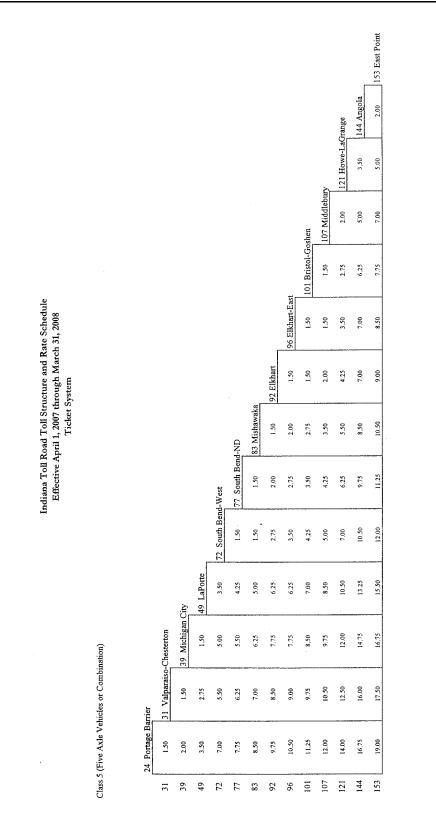



					Indiana Toll Road To Bifective April 1, 2 Bar (Tolls will be charged as indi	Indiana Toll Road Toll Structure and Rate Schedule Effective April 1, 2007 through March 31, 2008 Barriter System (Tolls will be charged as indicated below only upon early and earl)	ule esit)				
		Direction of Travel	Entry or Exit	Class 2 Two Ade Vehicles and Motorcycles	<b>Class 3</b> Three Axle Vehicles or Combination:	Class 4 Four Axte Vehicles or Combination	Class 5 Five Axle Vehicles or Combination	<b>Class 6</b> Six Axle Vehicles of Combination	Class 7 Seven or More Aide Vehicles or Combination	Class 8A (1) Commuters	Class 8B (1) Commuters
Plaza 1	West Point	WB	EXIT	\$0.50	\$1.50	27.22	\$3.50	\$4.25	\$7.75	<b>\$</b> 0.30	<b>\$</b> 0.35
		89	ENTRY	0.50	1.50	2.75	3.50	4,25	7.75	0:30	0.35
Plaza 5	Calumet Ave	WB	EXIT	0.25	1.25	2.25	2.75	3.25	\$2.8	0.10	0.15
		EB	ENTRY	0.25	1.25	2.25	2.75	3.25	6.25	0.10	0.15
Plaza 10	Cline Ave	WB	EXIT	0.25	. 87	1.75	500	2.50	4.50	0.10	0.15
		EB	ENTRY	0.25	00-1	1.75	2.00	2.50	4.50	0110	0.15
Plaza 17	L-65/Gary East	WB	ENTRY	0.15	0.75	1.00	1.50	1.75	3.00	0.05	0.05
		83	EXIT	0.15	0.75	1.00	1.50	1.75	3.00	0.05	0.05
Plaza 21	Lake Station/1-94	WB	ENTRY	06.0	0.75	1.00	1.50	57.1	3.00	0.15	0.15
		EB	EXIT	0.30	0.75	1.00	1.50	1.75	3.00	0.15	0.15
Plaza 23	Willow Creek Rd.	8.B	ENTRY	0.30	0.75	1.00	1.50	1.75	3.00	0.15	. 0.15
		EB	EXIT	0.30	0.75	1.00	1.50	1.75	3.00	0.15	0.15
(I) 8 A com	imuters pay on exit or entry, br	ut not both; 8	B commuters pay on	(1) 8.A commutes pay on exit or early, but not both, 8.B commutes pay on early and exit or have a trip that includes an early or exit in the ticket system.	tt includes an entry or exit in th	he ticket system.					

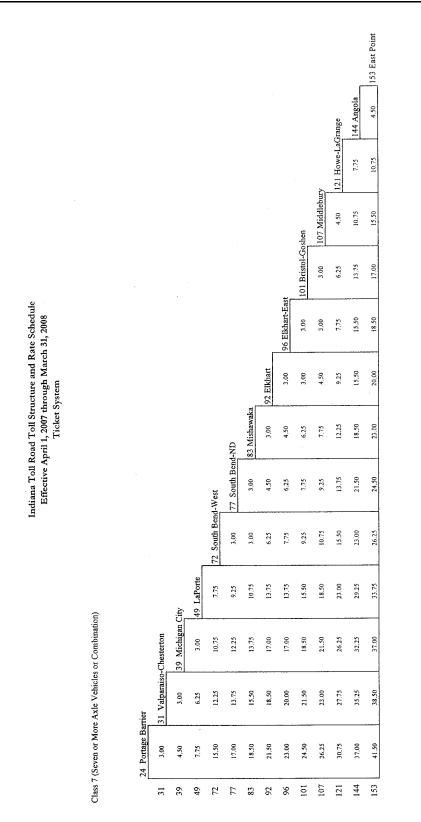







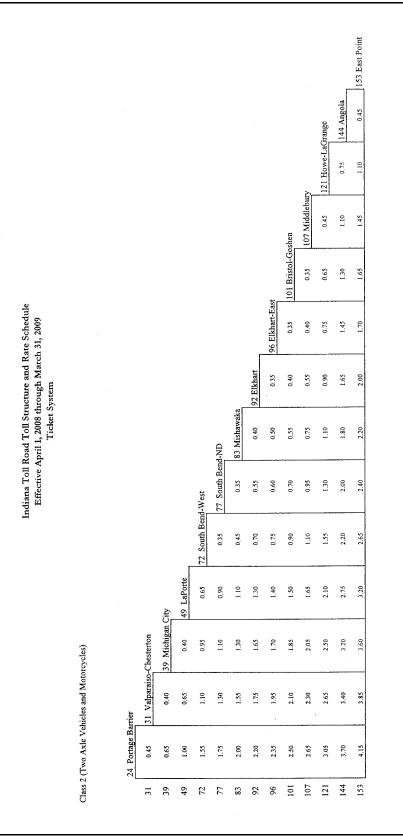











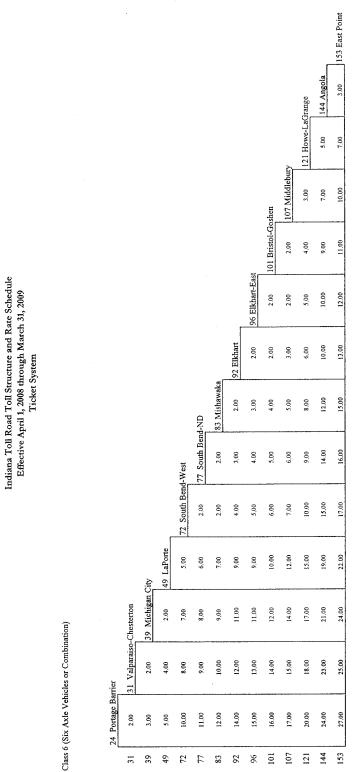
					Indiana Toll Road Toll Effective April 1, 200 Barri (Tolls will be charged as indica	Indiana Toll Road Toll Structure and Rate Schedule Effective April 1, 2008 through March 31, 2009 Barrite System (Tolk will be churged at indicated below only upon entry and exit)	le ⊭xit)				
		Direction of Travel	Entry or Exit	<b>Class 2</b> Two Axle Vehicles and Motocrycles	Class 3 Three Asle Vehicles or Combination	Class 4 Four Asle Vehicles or Combination	Class 5 Five Axle Vehicles or Combination	<b>Class 6</b> Six Axle Vehicles or Combination	Class 7 Seven or More Asle Vehicles or Combination	Class 8A (1) Commuters	Class 8B <sup>(1)</sup> Commuters
Plaza 1	West Point	EB MB	EXIT ENTRY	\$0.50 0.50	\$1.75 1.75	\$3.25 3.25	\$4.25 4.25	\$5.00 5.00	\$9.25 9.25	<b>5</b> 0.30 0.30	\$0.35 0.35
Plaza 5	Calumet Ave	WB EB	EXIT ENTRY	0.25 0.25	1.25	2.75 2.75	3.50	4.00	7.50	0.10	0.15 0.15
Plaza 10	Cline Ave	KB EB	EXIT ENTRY	0.25 0.25	1.00	2.00	2.50	3.00 3.00	5.50 5.50	0.10	0.15 0.15
Plaza 17	l-65/Gary East	EB EB	ENTRY EXIT	0.15	0.75 0.75	1.25 1.25	1.75 1.75	28	3.75 3.75	0.05	0.05
Plaza 21	Lake Station/1-94	EB &B	ENTRY EXIT	0.30	0.75	1.25	1,75 	2.00	3.75 3.75 3.75	0.15 0.15	0.15 0.15
Plaza 23	Willow Greek Rd.	EB KB	ENTRY EXIT	0.30	0.75 0.75	1.25 1.25	1.75 1.75	2.00	3.75 3.75	0.15 0.15	0.15 0.15
(I) & A cor	mmuters pay on exit of entry	/, but not both; 8	3 B commuters pay	(1) 8 A commuters pay on exit or entry, but not looks 8 B commuters pay on entry and exit or have a trip that includes an entry or exit in the ticket system.	that includes an entry or exit in the	e firites custom					









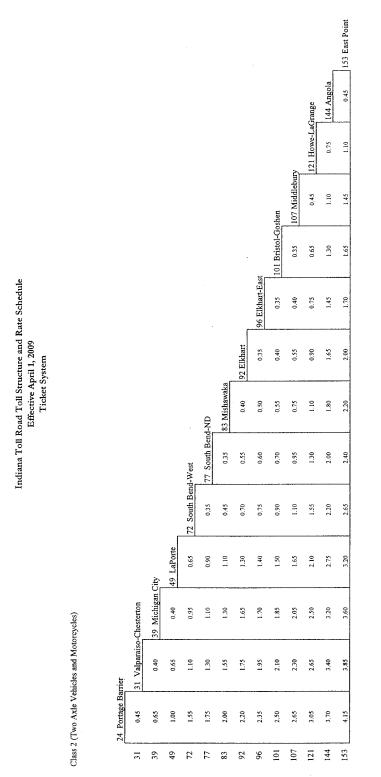








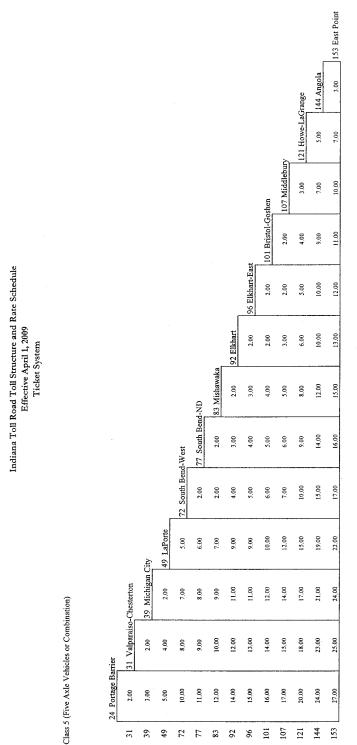



					Indiana Toli Road Toli Effectiv Batri (Tolls will be charged as indica	Indiana Toll Road Toll Structure and Rate Schedule Effective April 1, 2009 Barriter System (Tolle will be charged as indicated below only upon entry and exit)	ule cait.)				
		Direction of Travel	Entry or Exit	Class 2 Two Axie Vehicles and Mororcycles	Class 3 Three Axle Vehicles or Combination	Class 4 Four Axle Vchicles or Combination	Class 5 Five Axie Vchicles or Combination	Class 6 Six Atle Vehicles or Combination	Class 7 Seren or More Asla Vehicles or Combination	Class 8A <sup>(1)</sup> Commuters	Class 8B <sup>(1)</sup> Commutes
Plaza 1	West Point	88 83 61	exit Entry	\$0.50 0.50	\$1.75 1.75	\$3.75 3.75	\$5.00 5.00	\$5.75 5.75	\$11.00 11.00	\$0.30 0.30	\$0.35
Plaza 5	Calumet Ave	WB EB	EXIT ENTRY	0.25 0.25	1.50	3.00	4.00 4.00	4.75 4.75	8.75 8.75	0.10 0.10	0.15 0.15
Plaza 10	Cline Ave	EB	EXIT ENTRY	0.25 0.25	1.00	225 225	3.00	3.50	6.50	0.10 0.10	0.15 0.15
Plaza 17	1-65/Gary East	EB BB	ENTRY EXIT	0.15 0.15	0.75 0.75	1.50	2.00	2.25 2.25	4.25 - 22.4 - 22.4	0.05 0.05	0.05 0.05
Plaza 21	Lake Station/1-94	EB BB	ENTRY EXIT	0.30	0.75 0.75	1.50 1.50	2.00	કુલ્લા છે.	27 - 77 27 - 77 27 - 7	0.15 0.15	0.15
Plaza 23	Willow Greek Rd.	WB EB	ENTRY EXIT	0.30	0.75 0.75	1.50	200	225 255	52.4 27.4	0.15 0.15	0.15
(1) 8 A con	mmuters pay on exit or entry,	, but not both; 8	B commuters pay on	1 entry and exit or have a trip tha	(1) 8 A commutes pay on exit or early, but not both: 8 B commutes pay on early and exit or have a tip that includes an early or exit in the indext system.	: ticket system.					

















(Indiana Department of Transportation; 105 IAC 14-1-3; filed May 4, 2006, 12:25 p.m.: 29 IR 2865)

#### 105 IAC 14-1-4 Loss of toll ticket; excessive time on toll road

Authority: IC 8-9.5-8-8; IC 8-15-2-14; IC 8-23-2-6 Affected: IC 8-15-2

Sec. 4. The operator of any vehicle who, for any reason:

(1) does not have a toll ticket upon reaching the exit toll plaza at which he or she seeks to leave the toll road; or

(2) presents a toll ticket that was issued at entry fourteen (14) hours or more before exiting from the toll road; shall be charged the highest toll chargeable for the applicable vehicle classification from either terminus of the toll road. (Indiana Department of Transportation; 105 IAC 14-1-4; filed May 4, 2006, 12:25 p.m.: 29 IR 2898)

## 105 IAC 14-1-5 Exit of vehicle at point of entry; disabled vehicle in tow

Authority: IC 8-9.5-8-8; IC 8-15-2-14; IC 8-23-2-6 Affected: IC 8-15-2

Sec. 5. The presentation of a toll ticket, by the operator of any vehicle, for payment at the same toll plaza at which the toll ticket was issued shall be prima facie evidence of violation of 135 IAC 2-2-4 or 135 IAC 2-2-5, or both. Therefore, the operator shall be charged the highest toll chargeable for the appropriate vehicle classification from either terminus of the toll road. A disabled vehicle in tow by an authorized emergency service vehicle on the toll road shall not be charged a toll if it is necessary, under 135 IAC 2, for the particular vehicle to leave the toll road at the same plaza at which it entered. *(Indiana Department of Transportation; 105 IAC 14-1-5; filed May 4, 2006, 12:25 p.m.: 29 IR 2898)* 

\*

## 105 IAC 14-1-6 Toll-free travel

Authority: IC 8-9.5-8-8; IC 8-15-2-14; IC 8-23-2-6 Affected: IC 8-15-2

Sec. 6. No free vehicular passage will be permitted over any part of the toll road except to the following:

- (1) The department's:
  - (A) members;
  - (B) officers;
  - (C) employees;
  - (D) agents; and
  - (E) representatives.

(2) Police officers of:

- (A) the United States; or
  - (B) Indiana or its political subdivisions;

while in discharge of their official duties.

(3) Fire or other authorized emergency vehicles entering the toll road:

(A) for the purpose of performing emergency services; or

(B) as authorized by the department.

(Indiana Department of Transportation; 105 IAC 14-1-6; filed May 4, 2006, 12:25 p.m.: 29 IR 2898)