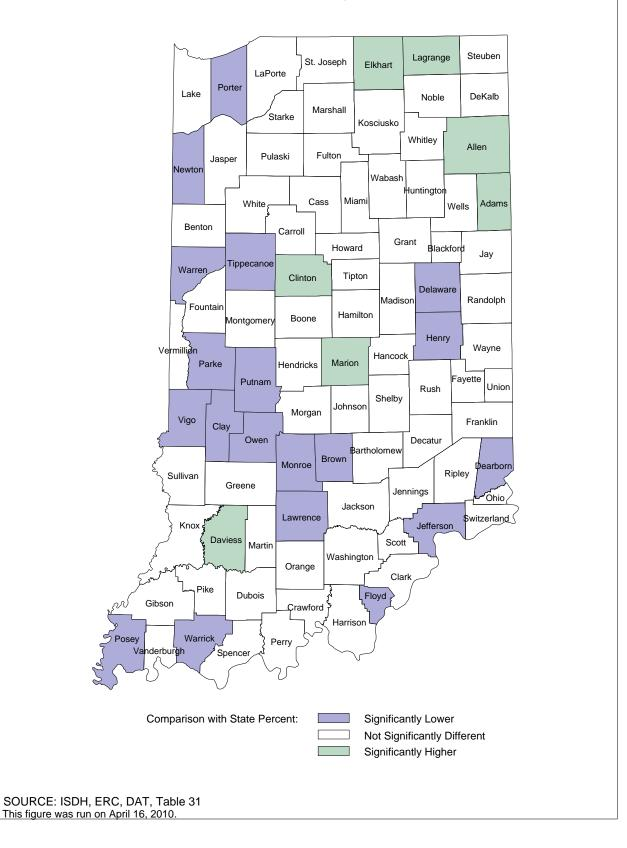
General Fertility Rates



Low Birthweight Infants (under 2,500 Grams)

Indiana Counties, 2007



(A lower percentage is better)

SOURCE: ISDH, ERC, DAT, Table 32 This figure was run on April 16, 2010.

Very Low Birthweight Infants (under 1,500 Grams)

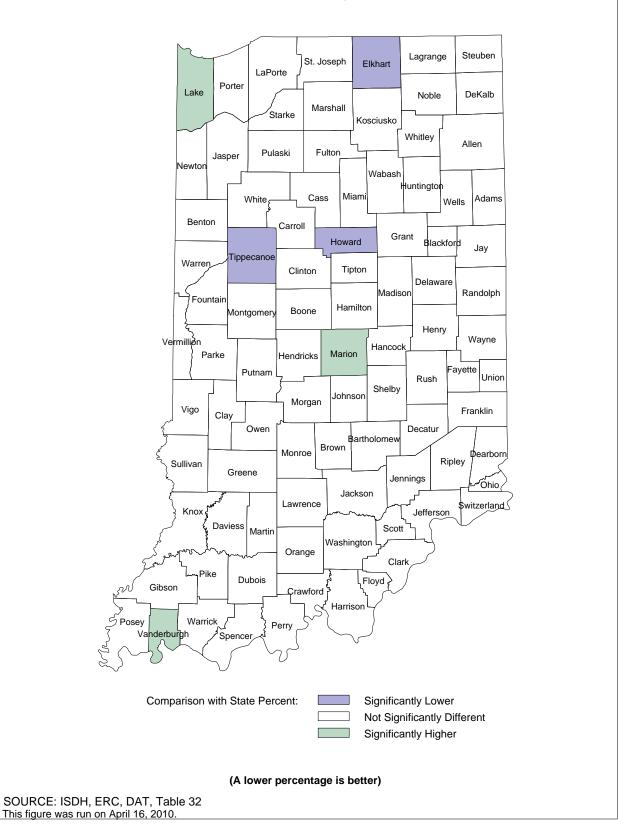
Indiana Counties, 2007



(A lower percentage is better)

SOURCE: ISDH, ERC, DAT, Table 32 This figure was run on April 16, 2010.

Preterm Infants





Prenatal Care (First Trimester)

Indiana Counties, 2007



(A higher percentage is better)

SOURCE: ISDH, ERC, DAT, Table 32 Please see Preface for details.

Because of certificate revisions, 2007 data are not strictly comparable with prior years. This figure was run on April 16, 2010.

Return to Table of Contents

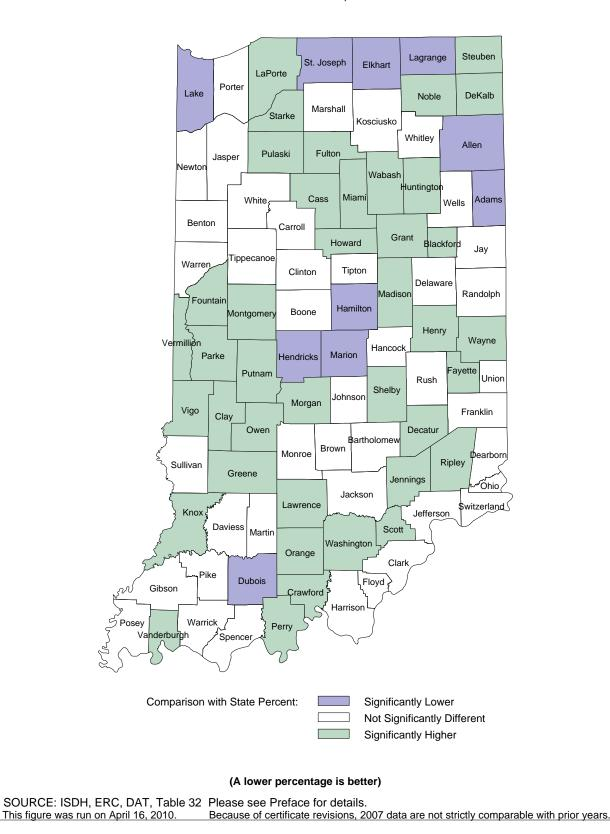
Indiana Natality Report - 2007 Figure 33

Alcohol Use During Pregnancy Indiana Counties, 2007

Please note: Because of certificate revisions, these data are no longer collected. Please see **Preface** for details.



Smoking During Pregnancy



Live Births to Unmarried Parents

