
GALLUP®

GALLUP

## Marian University Alumni: Great Jobs and Great Lives

2018 Undergraduate Alumni Scorecard



## Indiana College Value Index

### **2018 Marian University Results Summary**

Value and Preparation	■ %4 (Agree) ■ %5 (Strongly agree)	%4 + %5
My education from Marian University was worth the cost. (Overall)	27% 50%	77%
My education from Marian University was worth the cost. (Among 53% of Marian alumni with loans*)	26% 40%	66%
Marian University prepared me well for life outside of college.	36% 40%	76%



Marian alumni who say someone at Marian helped them find a job after graduation



Marian alumni who are satisfied or extremely satisfied with the education they received

Work Fulfillment**	■ %4 (Agree) ■ %5 (Strongly agree)	%4 + %5
I am deeply interested in the work that I do.	28% 51%	79%
My job gives me the opportunity to do work that interests me.	30% 49%	79%
I have the ideal job for me.	30% 36%	66%



MARIAN UNIVERSITY

- Indianapolis

**GALLUP**<sup>®</sup>

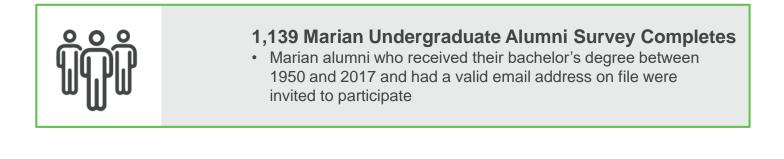
\*Among alumni who took out undergraduate loans to attend Marian

\*\*Work fulfillment questions were only asked of alumni who indicated they are employed full time by an employer

3

## 2018 Marian University Study

**Methodology Summary** 





#### **Gallup-Purdue Index Core Survey**

• Includes custom items developed by Gallup and the Indiana Commission for Higher Education



#### Survey Fielded: Jan. 29-Feb. 27, 2018

· Nonresponders received up to five email reminders



# Comparison Groups Are Derived From the Gallup-Purdue Index National Database (1950-2017)

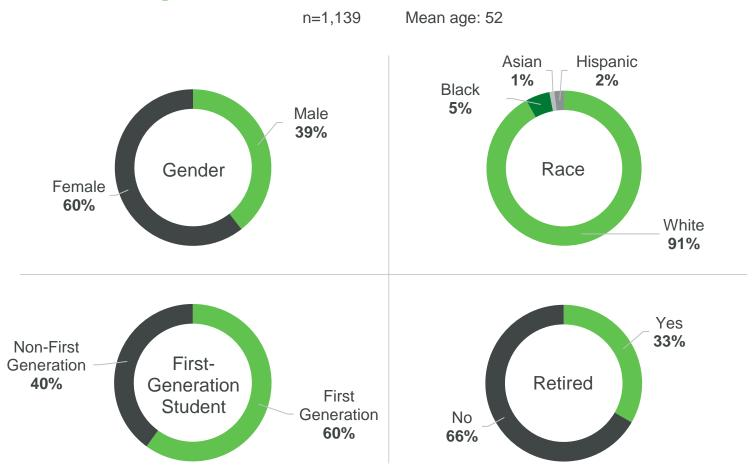
MARIAN UNIVERSITY

Indianapolis

- College graduates nationally: n=66,813
- GPI IN college graduates: n=2,001

**Respondent Demographics** 

#### Undergraduate Alumni Who Graduated Between 1950 and 2017



#### **Total Annual Personal Income**



#### **Total Annual Household Income**

2%							
7%	18%	36%		22%	, D	5%	10%
■<\$12 ■\$120	,000 ,000-\$239,999	■ \$12,000-\$35,999 ■ \$240,000+	■ \$36,000- ■ Don't knc		■\$60,0	00-\$1	19,999

Note: Due to rounding, percentages may sum to 100% +/-1%

5

Indianapolis

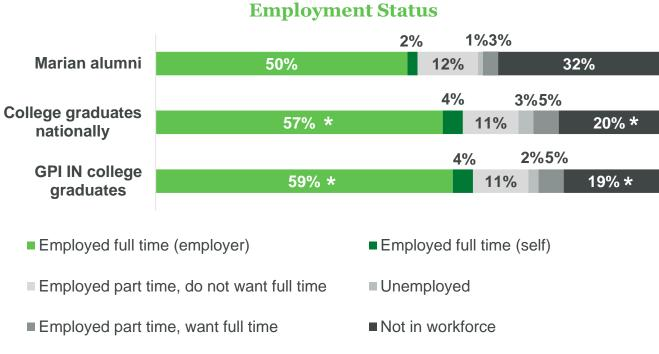
# Great Jobs: Workplace Engagement

MARIAN UNIVERSITY

Indiana

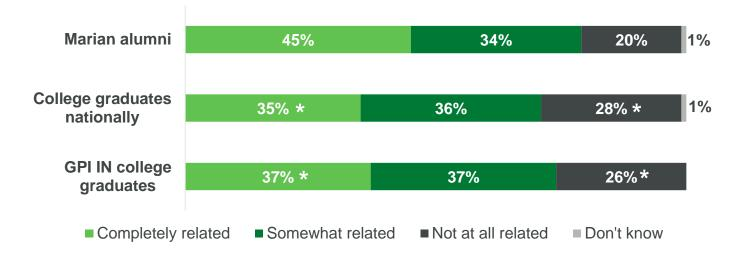
- 7 Employment Outcomes
- **9** Gallup's Employee Engagement Measures
- **10** Engagement Index
- 11 Workplace Fulfillment
- **12** Career Services

### **Employment Outcomes Marian University Results**



#### How closely related is your current work to your undergraduate major(s)?

(Among employed alumni)



MARIAN UNIVERSITY

Indianapolis

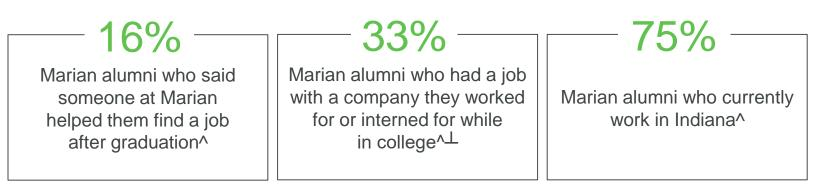
**GALLUP**<sup>®</sup>

\*A comparison group's outcome is statistically different from Marian's outcome at the 95% confidence level Note: Due to rounding, percentages may sum to 100% +/-1%

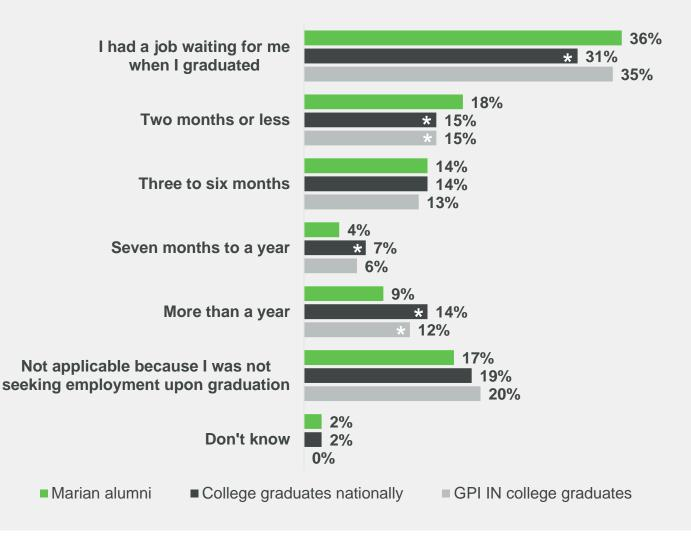
7

## **Employment Outcomes**

**Marian University Results** 



#### About how long did it take for you to obtain a good job after you completed your undergraduate education at [University]?



MARIAN UNIVERSITY

Indianapolis

**GALLUP**<sup>\*</sup>

\*A comparison group's outcome is statistically different from Marian's outcome at the 95% confidence level ^A custom item developed for the Indiana Commission for Higher Education; national comparisons not available \_Among alumni who said they obtained a good job after graduation

8

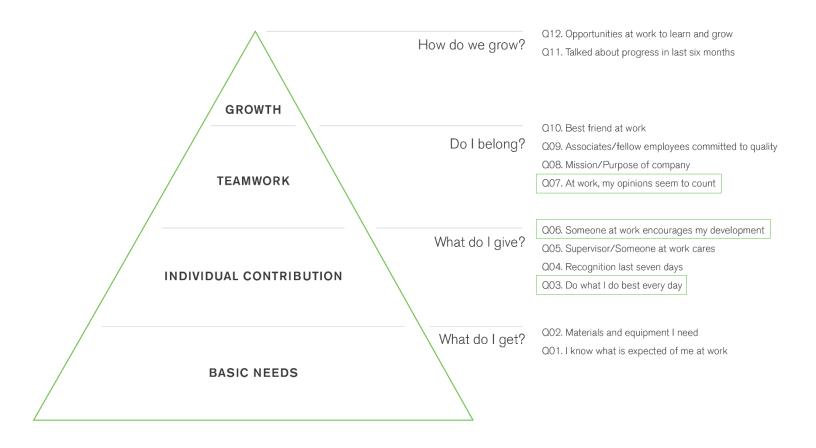
### Gallup's Employee Engagement Measures Maximizing Employees' Performance

Gallup has measured the engagement of more than 6.4 million employees globally from hundreds of organizations and companies.

Workplace engagement is an important driver of overall well-being and is the leading indicator of organizational performance, such as higher profitability and better financial outcomes.

Gallup's Q<sup>12</sup> instrument measures an individual's emotional connection to and investment in their job. The 12 engagement elements function like Maslow's hierarchy of needs, with basic needs that must be fulfilled before employees can progress.

To reduce response burden for Marian's survey, the 12 elements were reduced to three elements that correlate highly with the full Q<sup>12</sup> index. These three elements are highlighted below.



Copyright © 1993-1998, 2018 Gallup, Inc. All rights reserved. The Gallup Q<sup>12</sup> items are Gallup proprietary information and are protected by law. You may not administer a survey with the Q<sup>12</sup> items or reproduce them without written consent from Gallup.

MARIAN UNIVERSITY

Indianapolis

# Engagement Index

**Marian University Results** 

Gallup categorizes workers as engaged, not engaged or actively disengaged based on their responses to a three-question index that measures elements that best predict employee and workgroup performance. This index correlates highly with the full Q<sup>12</sup> index.

### Engaged

- Highly involved in and enthusiastic about their work and workplace.
- They are psychological "owners," driving performance and innovation and moving the organization forward.

### Not Engaged

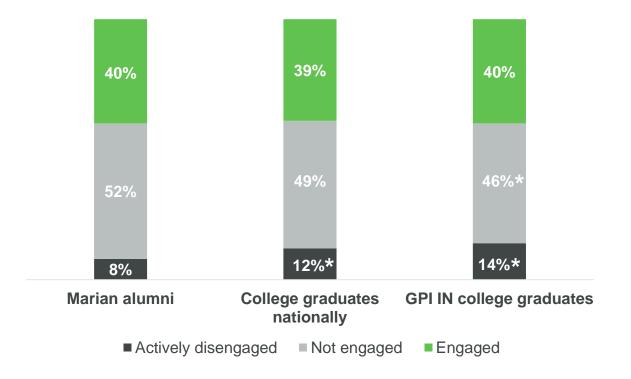
- Psychologically unattached to their work and company.
- Because their engagement needs are not being fully met, they are putting time — but not energy or passion — into their work.

### Actively Disengaged

- Resentful that their needs are not being met and are acting out their unhappiness.
- Every day, these workers potentially undermine what their engaged coworkers accomplish.

#### **Engagement Index**

(Among graduates employed full time by an employer)



MARIAN UNIVERSITY

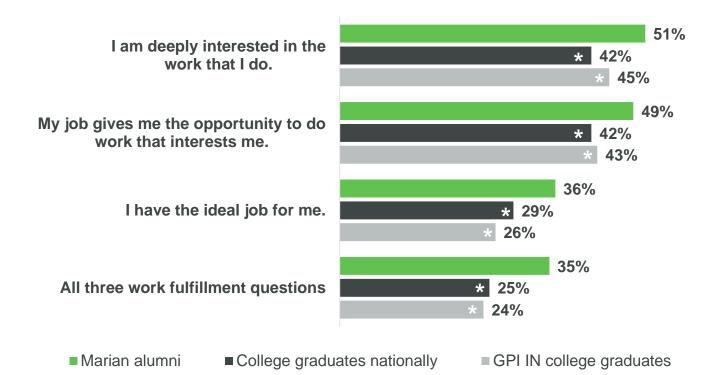
Indianapolis

**GALLUP**<sup>®</sup>

\*A comparison group's outcome is statistically different from Marian's outcome at the 95% confidence level Note: Due to rounding, percentages may sum to 100% +/-1%

#### **Workplace Fulfillment**

(% Strongly agree, among employed graduates)



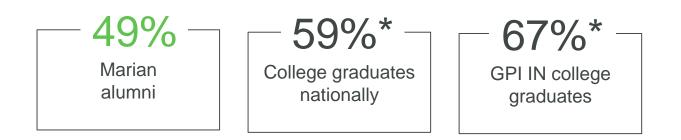
\*A comparison group's outcome is statistically different from Marian's outcome at the 95% confidence level



Indiana

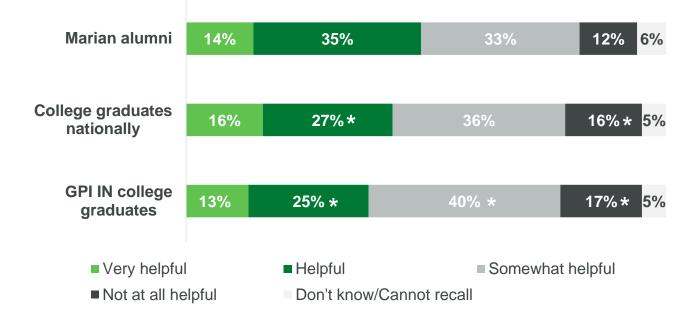
#### While attending [University], did you visit the career services office at least once?

(% Yes, among graduates who graduated after 2010)



#### How helpful was the career services office to you?

(Among graduates who visited career services at least once)



MARIAN UNIVERSITY

Indianapolis

**GALLUP**<sup>\*</sup>

\*A comparison group's outcome is statistically different from Marian's outcome at the 95% confidence level



- Defining a "Good Life" 14
- 15 Well-Being Elements
- 16 Number of Thriving Elements

MARIAN UNIVERSITY

Indianapolis

### Defining a "Good Life" Gallup's Global Well-Being Research



Gallup has conducted decades of global research surveying a representative sample of 99% of the world's population from more than 160 countries.

Well-being is associated with numerous positive health and employment outcomes: lower medical and health expenditures, fewer ER visits, lower absenteeism, etc.

Factor analysis identified five interrelated and interdependent elements of well-being:

#### Purpose

Liking what you do each day and being motivated to achieve goals.

#### **Social**

Having supportive relationships and love in your life.

#### **Financial**

Managing your economic life to reduce stress and increase security.

#### Community

Liking where you live, feeling safe and having pride in your community.

#### **Physical**

Having good health and enough energy to get things done daily.

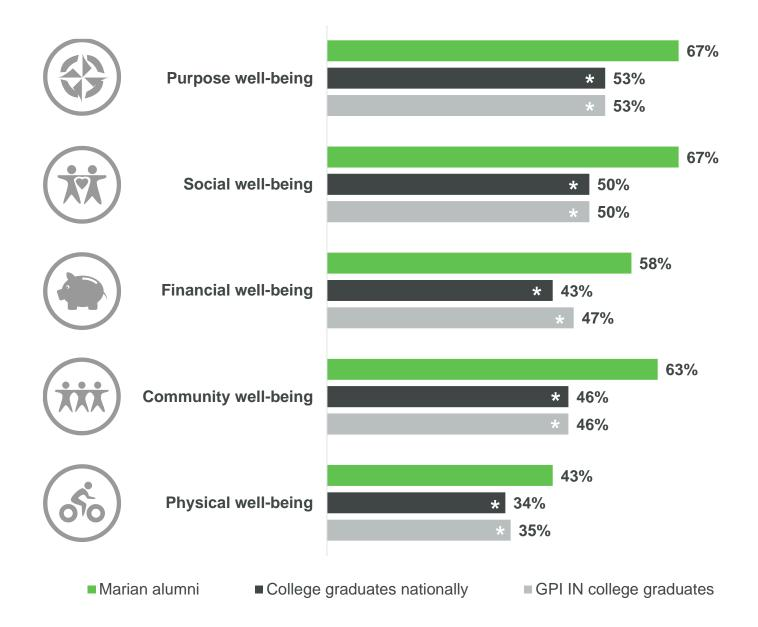


MARIAN UNIVERSITY

Indianapolis

Well-Being, by Element

(% Thriving)



\*A comparison group's outcome is statistically different from Marian's outcome at the 95% confidence level

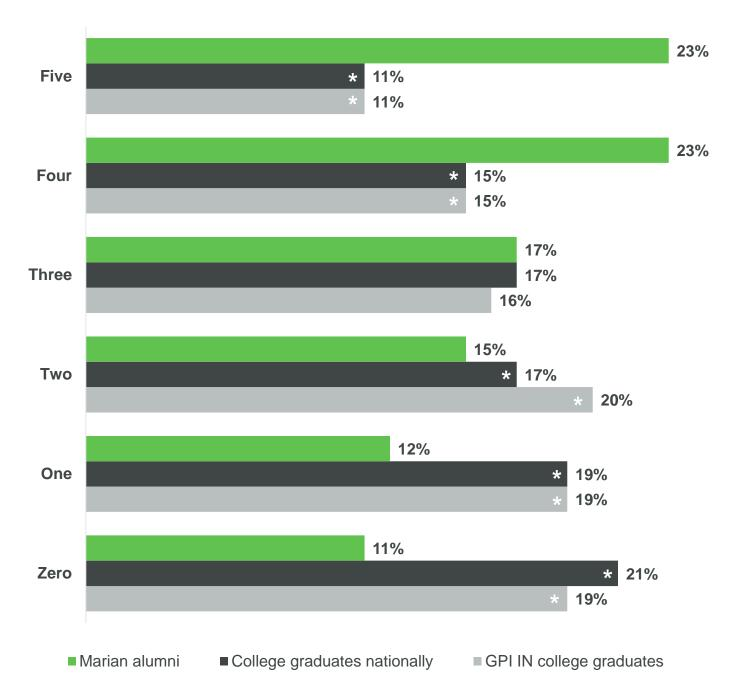
MARIAN UNIVERSITY

Indianapolis

## Number of Thriving Elements

#### **Marian University Results**

Gallup examines not only the individual levels of well-being, but also the difficult-to-reach pinnacle of well-being — thriving in all five elements: purpose, social, financial, community and physical.



MARIAN UNIVERSITY

Indianapolis

**GALLUP**<sup>®</sup>

#### Well-Being, by Number of Thriving Elements

\*A comparison group's outcome is statistically different from Marian's outcome at the 95% confidence level



- **18** The Gallup-Purdue Index
- **19** Six Critical College Experiences
- **20** Three Support Experiences
- 21 Three Experiential Learning Experiences

MARIAN UNIVERSITY

Indiana

**GALLUP**<sup>®</sup>

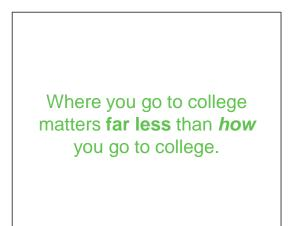
22 Sources of Experiences

## The Gallup-Purdue Index

### **Examining the Outcomes of College Graduates**

The Gallup-Purdue Index is a nationally representative annual survey of U.S. college graduates (n=70,000+), measuring the degree to which graduates have "great jobs" through successful and engaging careers and lead "great lives" by thriving in their overall well-being. Survey measures include:

- overall well-being (five elements)
- workplace engagement (Q<sup>12</sup>)
- college experiences
- · affinity and attachment to alma mater



How can college promote lifelong well-being and engagement? By providing supportive and experiential learning opportunities for students. Gallup research shows that six critical college experiences are strongly associated with well-being and engagement at work. Three of the six relate to graduates feeling supported in college, and the other three tie to experiential learning.

Graduates who strongly agree with the following statements have higher odds of workplace engagement and lifelong well-being (compared with graduates who do not strongly agree):

Emotional Support Experiences	/orkplace igagement	Well-Being
Had a professor who cared about you as a person	 1.7x	1.4x
Had at least one professor who made you excited about learning	 1.7x	1.4x
Had a mentor who encouraged you to pursue your goals and dreams	 1.9x	1.4x
Experiential Learning Experiences	/orkplace gagement	Well-Being
Experiential Learning Experiences Had an internship or job that allowed you to apply what you were learning in the classroom		Well-Being 1.3x
Had an internship or job that allowed you to	igagement	

MARIAN UNIVERSITY

- Indianapolis

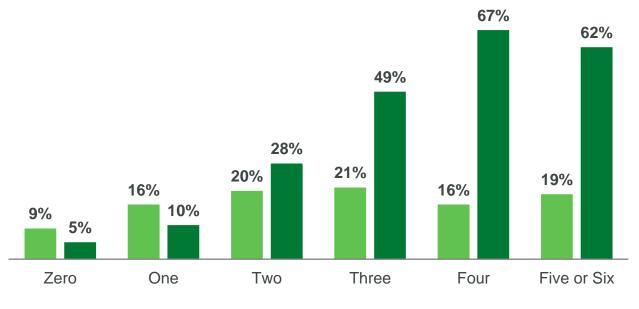
### Six Critical College Experiences Preparing Students for Life After College

Almost half of graduates nationally (47%) had none or only one of the six critical college experiences during their time in college. Only 3% of graduates nationally experienced all six of these experiences while in college.

Graduates nationally were also asked to rate the extent to which they agree or disagree that their institution prepared them well for life outside of college. While only 5% of those who had zero of the six experiences strongly agreed their institution prepared them well for life outside of college, 85% of those who had all six experiences did so.

A similar pattern can be seen in Marian's data — alumni with more positive experiences are more likely to strongly agree they were prepared well for life outside of college.

#### **Positive Experiences and Preparedness**



(% Strongly agree, among Marian alumni)

#### Number of the Six Critical College Experiences

Number of positive experiences
Prepared me well for life outside of college\*

MARIAN UNIVERSITY

Indianapolis

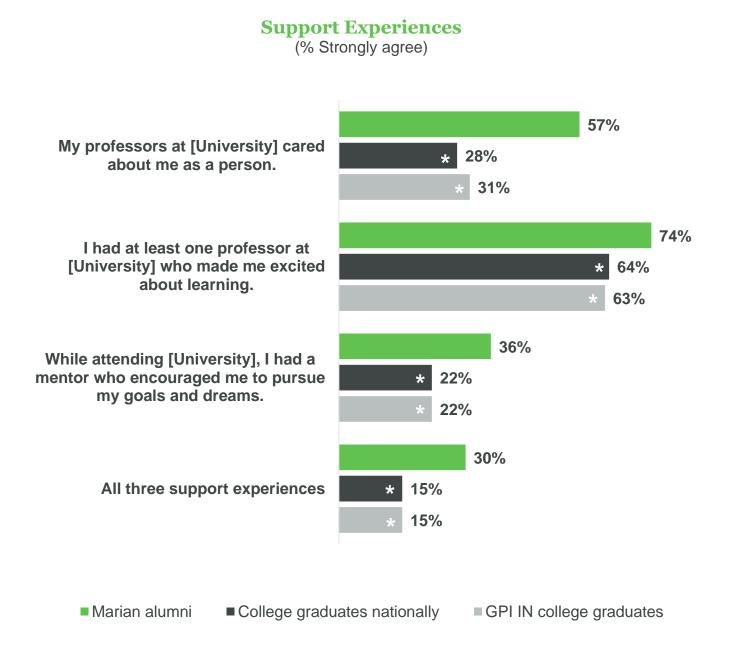
**GALLUP**<sup>\*</sup>

\*Respondents who strongly agree that their university prepared them well for life outside of college

### **Three Support Experiences**

#### **Marian University Results**

Gallup research shows that the odds that a given college alumna/us is engaged at work are higher if they strongly agree to having had each of six critical college experiences. The three "support experiences" items below comprise half of the six critical college experiences that prepare students for life outside of college.



MARIAN UNIVERSITY

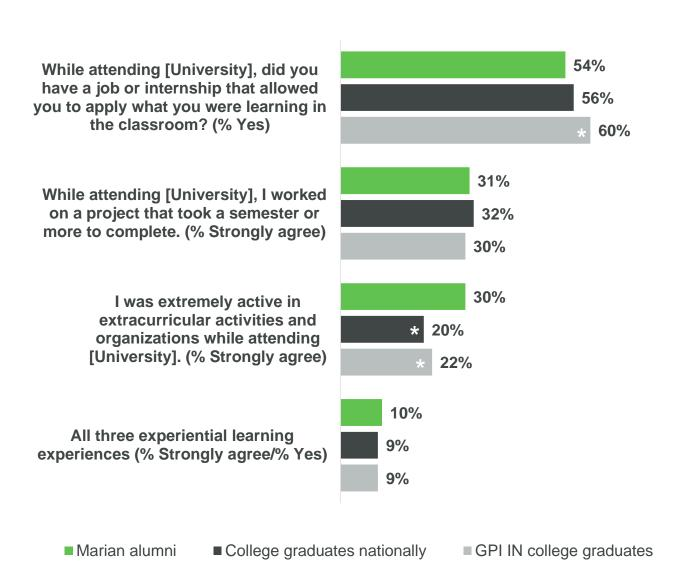
Indianapolis

**GALLUP**<sup>®</sup>

\*A comparison group's outcome is statistically different from Marian's outcome at the 95% confidence level

### Three Experiential Learning Experiences Marian University Results

The three "experiential learning" items below comprise the other half of the six critical college experiences that prepare students for life outside of college.



#### **Experiential Learning**

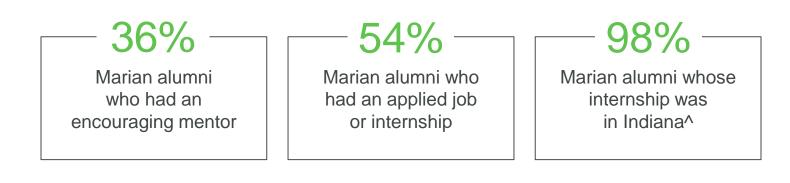
\*A comparison group's outcome is statistically different from Marian's outcome at the 95% confidence level

MARIAN UNIVERSITY

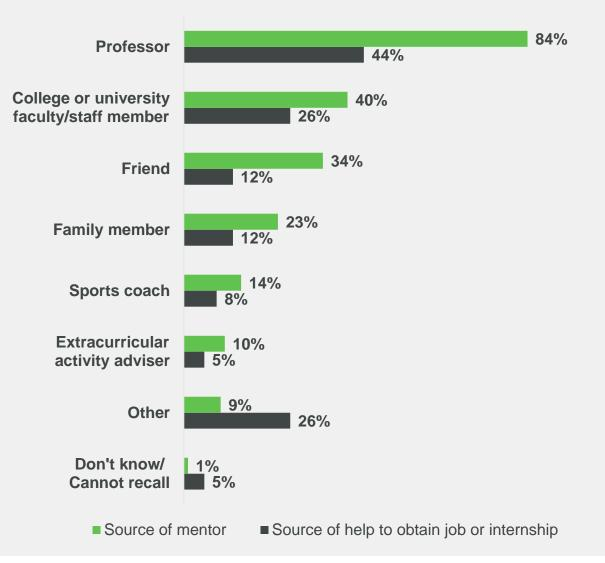
Indianapolis

## Sources of Experiences

**Mentorship and Internship** 



Sources of Mentor and Job/Internship at Marian^^



^Among alumni who said they had an internship or job that allowed them to apply what they were learning in the classroom and who graduated between 2011 and 2017 ^^Among alumni who indicated they had an applied job or internship or had a mentor who encouraged them to pursue their goals and dreams while attending Marian

MARIAN UNIVERSITY

Indianapolis

# **Great Advocates: Alumni Attachment**

MARIAN UNIVERSITY

Indian

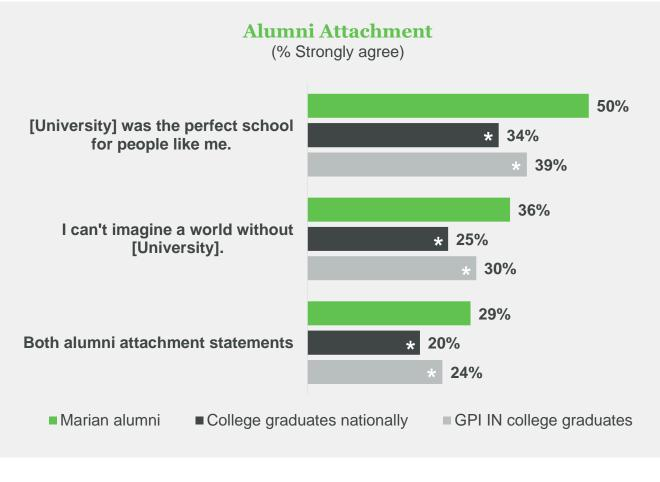
24	Alumni Attachment	

- **25** Reflections on Educational Decisions
- 26 Reflections on Academic Experience

### Alumni Attachment

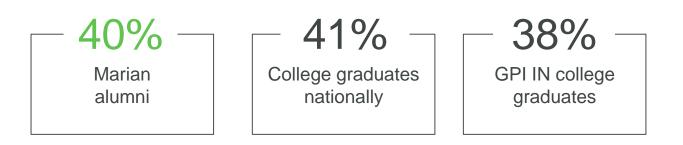
### **Marian University Results**

Gallup explores the connection between graduates and their alma mater by looking at their level of agreement with two questions: "[University] was the perfect school for people like me" and "I can't imagine a world without [University]." Graduates who strongly agree with both items are considered "emotionally attached" to their alma mater.



# How likely is it that you would recommend [University] to family, friends or colleagues?

(% Extremely likely)



MARIAN UNIVERSITY

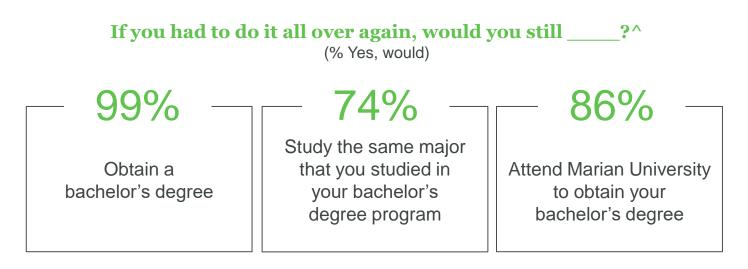
Indianapolis

**GALLUP**<sup>\*</sup>

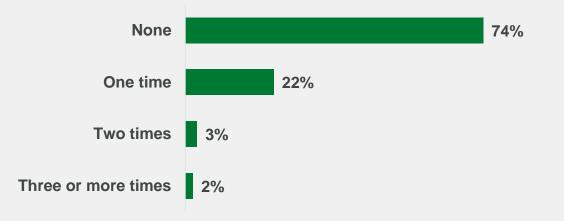
\*A comparison group's outcome is statistically different from Marian's outcome at the 95% confidence level

## **Reflections on Educational Decisions**

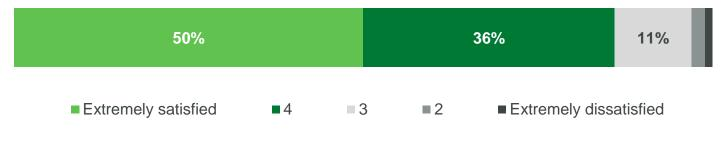
**Marian University Results** 



#### How many times did you change your major while attending Marian University to complete your undergraduate degree?^⊥



# How satisfied are you with the education you received from Marian University?^



MARIAN UNIVERSITY

Indianapolis

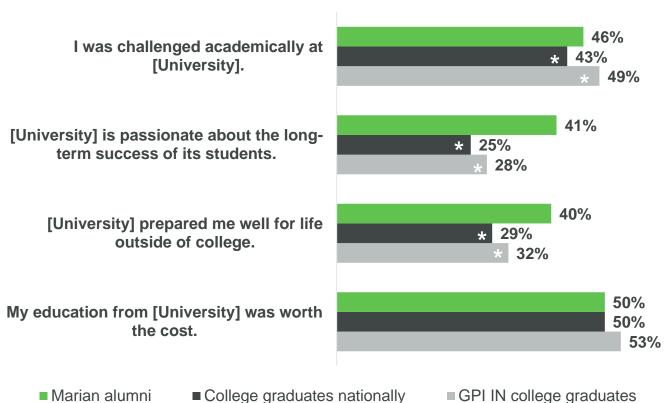
**GALLUP**<sup>\*</sup>

LExcludes times they switched from undecided or undeclared to declared in a major field of study A custom item developed for the Indiana Commission for Higher Education; national comparisons not available Note: Percentages less than 4% are not shown

# **Reflections on Academic Experience**

**Marian University Results** 

#### **Perceptions of Academic Experience**



(% Strongly agree)

\*A comparison group's outcome is statistically different from Marian's outcome at the 95% confidence level



Indianap





Results for the Marian alumni study are based on web surveys conducted Jan. 29-Feb. 27, 2018, with a sample of 1,139 Marian undergraduate alumni. Alumni were included in the study if Marian had an email address on file and they graduated between 1950 and 2017. Marian provided a total of 9,494 email addresses.

Results for the Gallup-Purdue Index, the study used for comparison purposes, are based on web surveys conducted Feb. 4-March 7, 2014; Dec. 16, 2014-June 29, 2015; and Aug. 22-Oct. 11, 2016, with a random sample of 29,560 respondents, 30,151 respondents and 11,483 respondents, respectively, with a bachelor's degree or higher, aged 18 and older, with internet access and living in all 50 U.S. states and the District of Columbia.

The 2014 Gallup-Purdue Index sample was compiled from two sources: the Gallup Panel and the Gallup Daily tracking survey. The 2015 and 2016 Gallup-Purdue Index samples were recruited via the Gallup Daily tracking survey. The Gallup Panel is a proprietary, probability-based longitudinal panel of U.S. adults who are selected using random-digit-dial (RDD) and address-based sampling methods. The Gallup Panel is not an opt-in panel. The Gallup Panel includes 60,000 individuals, and Panel members can be surveyed by phone, mail or web. Gallup Panel members with a college degree and access to the internet were invited to take the Gallup-Purdue Index survey online. The Gallup Daily tracking survey sample includes national adults with a minimum quota of 70% cellphone respondents and 30% landline respondents, with additional minimum quotas by time zone within region. Landline and cellular telephone numbers are selected using RDD methods. Landline respondents are chosen at random within each household on the basis of which member had the most recent birthday. Gallup Daily tracking respondents with a college degree, who agreed to future contact, were invited to take the Gallup-Purdue Index survey online.

Gallup-Purdue Index interviews are conducted via the web, in English only. Samples are weighted to correct for unequal selection probability and nonresponse. The data are weighted to match national demographics of gender, age, race, Hispanic ethnicity, education and region. Demographic weighting targets are based on the most recent Current Population Survey figures for the aged 18 and older U.S. bachelor's degree or higher population.

MARIAN UNIVERSITY

Indianapolis

All reported margins of sampling error for the Gallup-Purdue Index of all college graduates include the computed design effects for weighting.

- For results based on the total sample of those with a bachelor's degree, the margin of sampling error is ±0.5 percentage points at the 95% confidence level.
- For results based on employee engagement of those with a bachelor's degree, the margin of sampling error is ±0.7 percentage points at the 95% confidence level.
- For results based on those who graduated from a university in Indiana, the margin of sampling error is ±3.1 percentage points at the 95% confidence level.
- For results based on employee engagement of those who graduated from a university in Indiana, the margin of sampling error is ±4.0 percentage points at the 95% confidence level.

MARIAN UNIVERSITY

Indianapolis

**GALLUP**<sup>®</sup>

In addition to sampling error, question wording and practical difficulties in conducting surveys can introduce error or bias into the findings of public opinion polls.





### Appendix **Marian University**

What is your highest completed level of education?	
Bachelor's degree	51%
Postgraduate work or degree	49%

What type of postgraduate work or degree did you complete?^	
Postgraduate work only, no degree	14%
Master of Arts (M.A.)	27%
Master of Science (M.S.)	23%
Master of Business Administration (MBA)	11%
Juris Doctor (J.D.)	5%
Other master's degree	14%
Doctor of Medicine (M.D.)	2%
Ph.D.	9%
Other professional degree (e.g., LLB, DDS, DVM)	4%
Other	8%
Don't know	0%

While attending Marian University (% Yes)	
Did you participate in NAIA intercollegiate athletics?	24%
Did you participate in intramural sports?	37%
Did you participate in a student club or organization?	67%
Did you have a paid job or internship?	68%
Did you hold a leadership position in a club or organization?*	43%
Did you participate in a research project with a professor or faculty member?**	31%

^Among Marian alumni who indicated their highest level of education is postgraduate work or degree
 \*Such as student government, a fraternity/sorority or athletic team
 \*\*This may include a project you participated in as part of a class you took, a thesis project or paper, a research project submitted to a professional conference, or a paper submitted to a journal for publication

MARIAN UNIVERSITY

- Indianapolis

### Appendix Marian University

Throughout your college experience at Marian University, did you receive any need-based federal financial aid?	
Yes	60%
No	35%
Don't know	5%
Approximately how much money did you borrow in student loans to obtain your	

undergraduate degree at Marian University?^	
Mean	\$37,290
Median	\$30,000

Approximately how much money did you borrow in student loans to obtain your
postgraduate work or degree?^

Mean	\$48,847
Median	\$29,500

Have you delayed any of the following because of your student loans? (% Yes)		
Getting married	12%	
Having children	19%	
Going back to school for more training or another degree	35%	
Starting your own business	14%	
Buying a car	27%	
Buying a home	29%	
Moving out of your parent's/parents' home	12%	

^Among alumni who indicated they took out a loan; adjusted to reflect inflated amounts for 2016

### Appendix **Marian University**

Was Marian University a good place or not a good place for students who are members of racial and ethnic minorities? <sup>^</sup>	
Good place	65%
Not a good place	7%
Don't know	28%

Was Marian University a good place or not a good place for lesbian, gay, bisexual or transgender students? <sup>^</sup>		
Good place	28%	
Not a good place	14%	
Don't know	58%	

While attending Marian University, I interacted with people from different on a regular basis.^^	backgrounds
%5 – Strongly agree	30%
%4	34%
%3	22%
%2	10%
%1 – Strongly disagree	4%
Don't know	0%

In what state was the high school where you obtained your high school diploma located?	
Indiana	86%
Outside of Indiana	14%

MARIAN UNIVERSITY

– Indianapolis –

**GALLUP**<sup>\*</sup>

^Asked of alumni who graduated between 1990 and 2017 ^^Asked of alumni who graduated between 2011 and 2017

## About Us

#### Gallup

Gallup delivers analytics and advice to help leaders and organizations solve their most pressing problems. Combining more than 80 years of experience with its global reach, Gallup knows more about the attitudes and behaviors of employees, customers, students and citizens than any other organization in the world. For more information, visit **www.gallup.com** or **education.gallup.com**.

### **Marian University**

Located within 10 minutes of downtown Indianapolis, Marian University is one of the nation's preeminent Catholic institutions of higher learning, and ranks as one of *U.S. News* & *World Report*'s top universities in the Midwest region. Marian University was founded in 1937 by the Sisters of St. Francis, Oldenburg, Indiana, and the Franciscan Values that the Sisters ingrained into the university's culture are still prevalent today.

The university has experienced tremendous growth in the past 15 years under the leadership of President Daniel J. Elsener, including the opening of the Marian University College of Osteopathic Medicine in 2013 — the state's first new medical school in 110 years. Marian University's football team captured the NAIA national championship in 2012 and 2015. In 2016 and 2017, the women's basketball team won back-to-back NAIA national championships. Marian University is also home to the most successful collegiate cycling program in the nation, which currently holds 38 national titles.

MARIAN UNIVERSITY

Indianapolis

#### **Copyright Standards**

This document contains proprietary research, copyrighted and trademarked materials of Gallup, Inc. Accordingly, international and domestic laws and penalties guaranteeing patent, copyright, trademark and trade secret protection safeguard the ideas, concepts and recommendations related within this document. The materials contained in this document and/or the document itself may be downloaded and/or copied provided that all copies retain the copyright, trademark and any other proprietary notices contained on the materials and/or document. No changes may be made to this document without the express written permission of Gallup, Inc.

Any reference whatsoever to this document, in whole or in part, on any web page must provide a link back to the original document in its entirety. Except as expressly provided herein, the transmission of this material shall not be construed to grant a license of any type under any patents, copyright or trademarks owned or controlled by Gallup, Inc.

Copyright © 1993-1998, 2018 Gallup, Inc. All rights reserved. Gallup<sup>®</sup>, Q<sup>12®</sup> and Gallup Panel<sup>™</sup> are trademarks of Gallup, Inc. All other trademarks and copyrights are property of their respective owners. The Gallup Q<sup>12</sup> items are Gallup proprietary information and are protected by law. You may not administer a survey with the Q<sup>12</sup> items or reproduce them without written consent from Gallup.

MARIAN UNIVERSITY

– Indianapolis –