
GALLUP[®]



Indiana University Southeast Alumni: Great Jobs and Great Lives

2018 Undergraduate Alumni Scorecard



Indiana College Value Index

2018 IU Southeast University Results Summary

Value and Preparation	■ %4 (Agree)	%5 (Strongly agree)	%4 + %5
My education from IU Southeast was worth the cost. (Overall)	23%	65%	88%
My education from IU Southeast was worth the cost. (Among 48% of IU Southeast alumni with loans*)	26%	59%	85%
IU Southeast prepared me well for life outside of college.	38%	34%	72%

16%

IU Southeast alumni who say someone at IU Southeast helped them find a job after graduation

89%

IU Southeast alumni who are satisfied or extremely satisfied with the education they received

Work Fulfillment**	■ %4 (Agree) %5 (Strongly agree)	%4 + %5
I am deeply interested in the work that I do.	27% 41%	68%
My job gives me the opportunity to do work that interests me.	27% 40%	67%
I have the ideal job for me.	26% 29%	55%

27%

IU Southeast alumni who strongly agree to all three work fulfillment questions

^{*}Among alumni who took out undergraduate loans to attend IU Southeast
**Work fulfillment questions were only asked of alumni who indicated they are employed full time by an employer





2018 IU Southeast Study

Methodology Summary



743 IU Southeast Undergraduate Alumni Survey Completes

 IU Southeast alumni who received their bachelor's degree between 1970 and 2017 and had a valid email address on file were invited to participate



Gallup-Purdue Index Core Survey

 Includes custom items developed by Gallup and the Indiana Commission for Higher Education



Survey Fielded: Jan. 29-Feb. 26, 2018

· Nonresponders received up to five email reminders



Comparison Groups Are Derived From the Gallup-Purdue Index National Database (1970-2017)

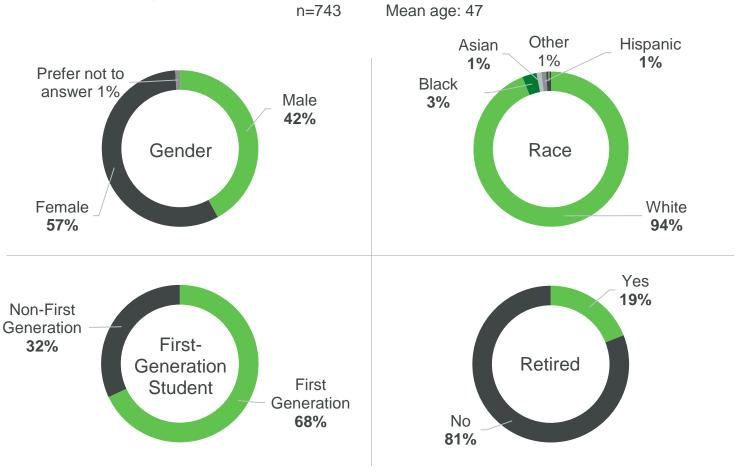
- College graduates nationally: n=53,354
- GPI IN college graduates: n=1,529



Profile of Respondents

Respondent Demographics

Undergraduate Alumni Who Graduated Between 1970 and 2017



Total Annual Personal Income



Total Annual Household Income



Note: Due to rounding, percentages may sum to 100% +/-1%





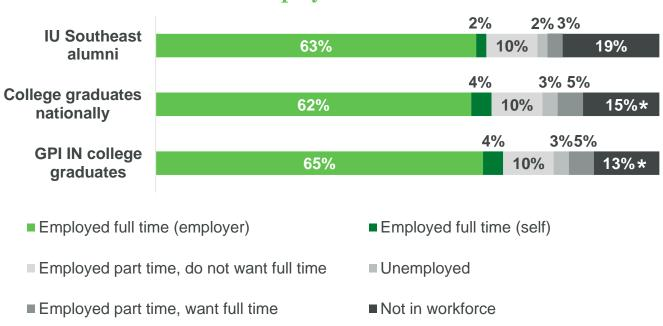


- 7 Employment Outcomes
- **9** Gallup's Employee Engagement Measures
- 10 Engagement Index
- 11 Workplace Fulfillment
- 12 Career Services

Employment Outcomes

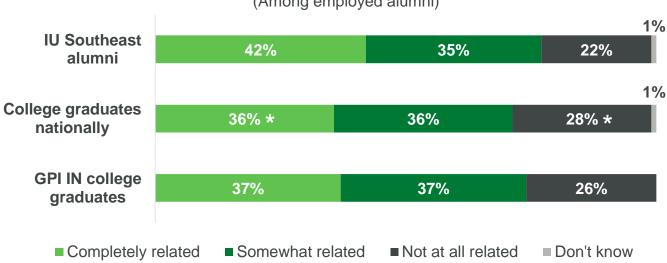
IU Southeast University Results





How closely related is your current work to your undergraduate major(s)?

(Among employed alumni)



*A comparison group's outcome is statistically different from IU Southeast's outcome at the 95% confidence level Note: Due to rounding, percentages may sum to 100% +/-1%





Employment Outcomes

IU Southeast University Results

16%

IU Southeast alumni who said someone at IU Southeast helped them find a job after graduation*

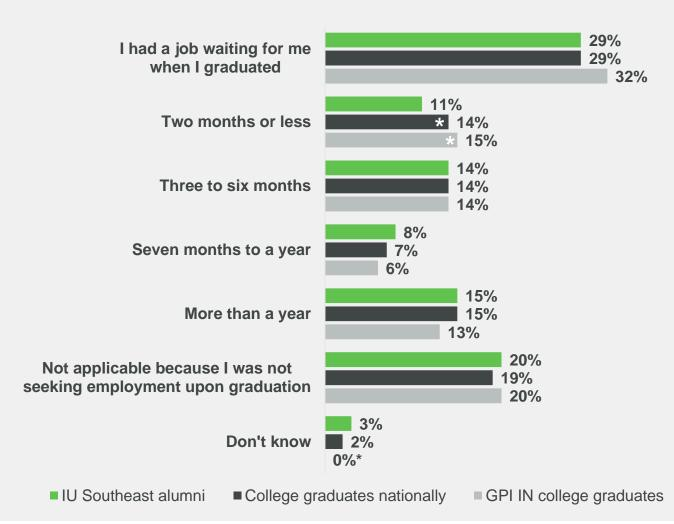
38%

IU Southeast alumni who had a job with a company they worked for or interned for while in college^L

56%

IU Southeast alumni who currently work in Indiana^

About how long did it take for you to obtain a good job after you completed your undergraduate education at [University]?



^{*}A comparison group's outcome is statistically different from IU Southeast's outcome at the 95% confidence level





[^]A custom item developed for the Indiana Commission for Higher Education; national comparisons not available

Among alumni who said they obtained a good job after graduation

Gallup's Employee Engagement Measures

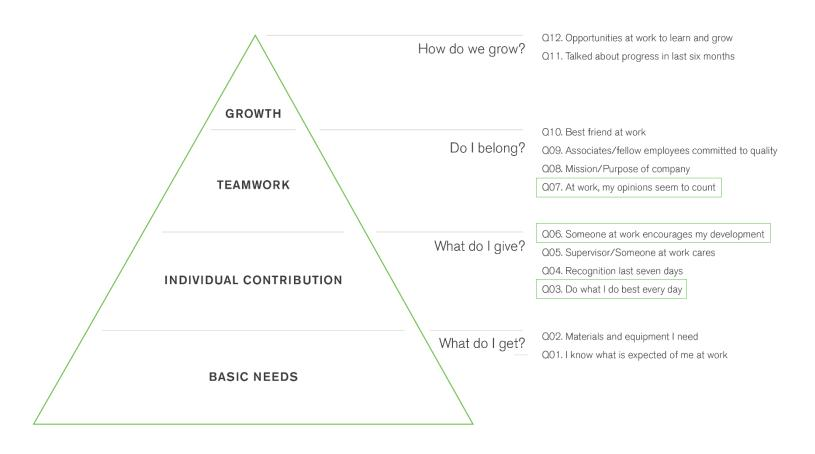
Maximizing Employees' Performance

Gallup has measured the engagement of more than 6.4 million employees globally from hundreds of organizations and companies.

Workplace engagement is an important driver of overall well-being and is the leading indicator of organizational performance, such as higher profitability and better financial outcomes.

Gallup's Q^{12®} instrument measures an individual's emotional connection to and investment in their job. The 12 engagement elements function like Maslow's hierarchy of needs, with basic needs that must be fulfilled before employees can progress.

To reduce response burden for IU Southeast's survey, the 12 elements were reduced to three elements that correlate highly with the full Q¹² index. These three elements are highlighted below.



Copyright © 1993-1998, 2018 Gallup, Inc. All rights reserved. The Gallup Q¹² items are Gallup proprietary information and are protected by law. You may not administer a survey with the Q¹² items or reproduce them without written consent from Gallup.





Engagement Index

IU Southeast University Results

Gallup categorizes workers as engaged, not engaged or actively disengaged based on responses to a three-question index that measures elements that best predict employee and workgroup performance. This index correlates highly with the full Q¹² index.

Engaged

- Highly involved in and enthusiastic about their work and workplace.
- They are psychological "owners," driving performance and innovation and moving the organization forward.

Not Engaged

- Psychologically unattached to their work and company.
- Because their engagement needs are not being fully met, they are putting time

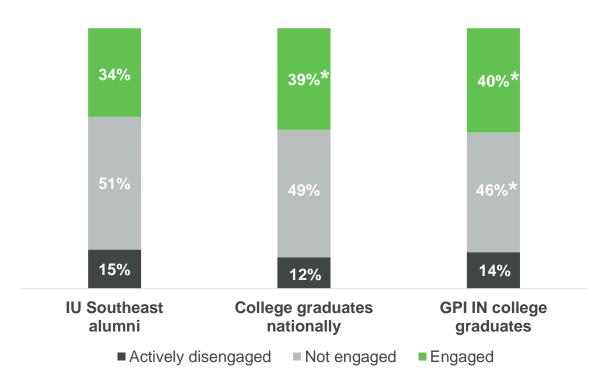
 but not energy or passion — into their work.

Actively Disengaged

- Resentful that their needs are not being met and are acting out their unhappiness.
- Every day, these workers potentially undermine what their engaged coworkers accomplish.

Engagement Index

(Among graduates employed full time by an employer)



^{*}A comparison group's outcome is statistically different from IU Southeast's outcome at the 95% confidence level Note: Due to rounding, percentages may sum to 100% +/-1%



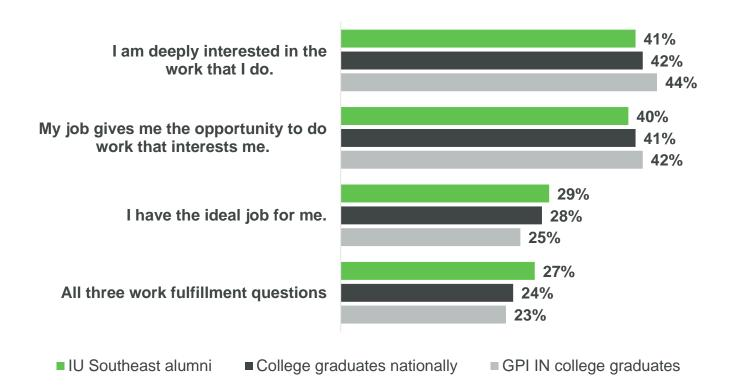


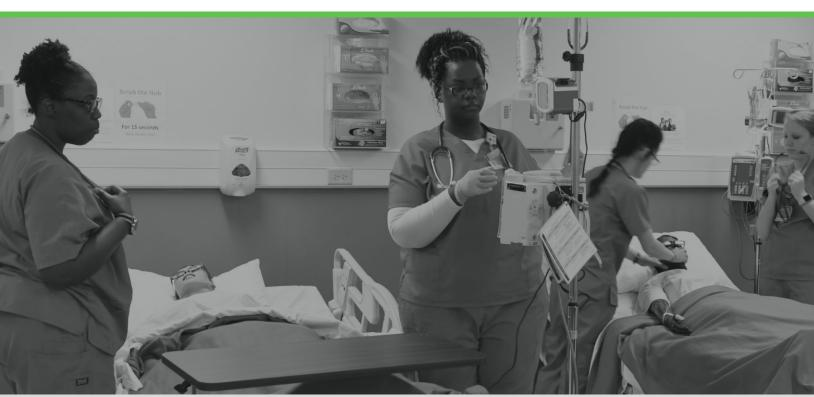
Workplace Fulfillment

IU Southeast University Results

Workplace Fulfillment

(% Strongly agree, among employed graduates)







Career Services

IU Southeast University Results

While attending IU Southeast, did you visit the career services office at least once?

(% Yes, among graduates who graduated after 2010)

72%

IU Southeast alumni

61%*

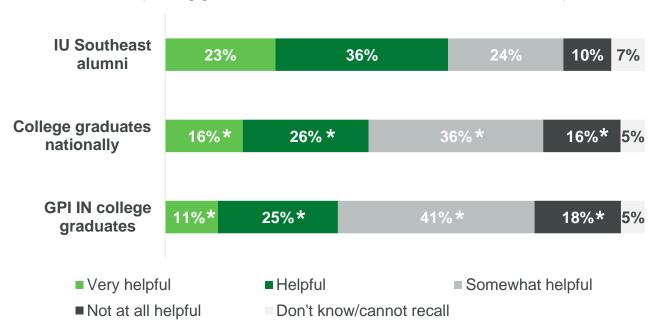
College graduates nationally

68%

GPI IN college graduates

How helpful was the career services office to you?

(Among graduates who visited career services at least once)



^{*}A comparison group's outcome is statistically different from IU Southeast's outcome at the 95% confidence level







- **14** Defining a "Good Life"
- 15 Well-Being Elements
- 16 Number of Thriving Elements

Defining a "Good Life"

Gallup's Global Well-Being Research



Gallup has conducted decades of global research surveying a representative sample of 98% of the world's population from 150 countries.

Well-being is associated with numerous positive health and employment outcomes, including lower medical and health expenditures, fewer ER visits, lower absenteeism, etc.

Factor analysis identified five interrelated and interdependent elements of well-being:

Purpose

Liking what you do each day and being motivated to achieve goals.

Social

Having supportive relationships and love in your life.

Financial

Managing your economic life to reduce stress and increase security.

Community

Liking where you live, feeling safe and having pride in your community.

Physical

Having good health and enough energy to get things done daily.

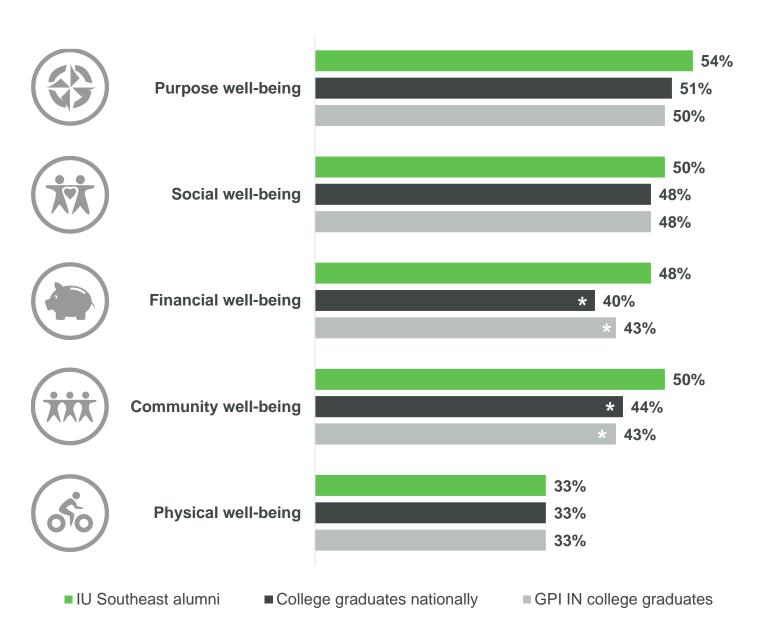




Well-Being Elements

IU Southeast University Results

Well-Being, by Element (% Thriving)



^{*}A comparison group's outcome is statistically different from IU Southeast's outcome at the 95% confidence level



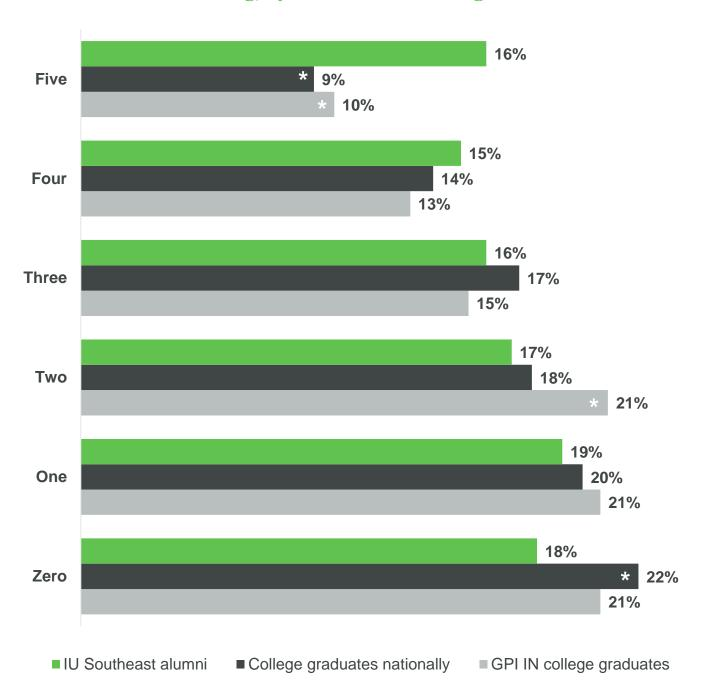


Number of Thriving Elements

IU Southeast University Results

Gallup examines not only the individual levels of well-being, but also the difficult-to-reach pinnacle of well-being — thriving in all five elements: purpose, social, financial, community and physical.

Well-Being, by Number of Thriving Elements



^{*}A comparison group's outcome is statistically different from IU Southeast's outcome at the 95% confidence level





16



- 18 The Gallup-Purdue Index
- 19 Six Critical College Experiences
- 20 Three Support Experiences
- 21 Three Experiential Learning Experiences
- 22 Sources of Experiences

The Gallup-Purdue Index

Examining the Outcomes of College Graduates

The Gallup-Purdue Index is a nationally representative annual survey of U.S. college graduates (n=70,000+), measuring the degree to which graduates have "great jobs" through successful and engaging careers and lead "great lives" by thriving in their overall well-being. Survey measures include:

- overall well-being (five elements)
- workplace engagement (Q¹²)
- college experiences
- affinity and attachment to alma mater

Where you go to college matters **far less** than **how** you go to college.

How can college promote lifelong well-being and engagement? By providing supportive and experiential learning opportunities for students. Gallup research shows that six critical college experiences are strongly associated with well-being and engagement at work. Three of the six relate to graduates feeling supported in college, and the other three tie to experiential learning.

Graduates who strongly agree to the following statements had higher odds of workplace engagement and lifelong well-being (compared with graduates who did not strongly agree):

Emotional Support Experiences		Vorkplace ngagement	Well-Being
Had a professor who cared about you as a person	→	1.7x	1.4x
Had at least one professor who made you excited about learning	→	1.7x	1.4x
Had a mentor who encouraged you to pursue your goals and dreams		1.9x	1.4x
Experiential Learning Experiences		Vorkplace ngagement	Well-Being
Experiential Learning Experiences Had an internship or job that allowed you to apply what you were learning in the classroom			Well-Being 1.3x
Had an internship or job that allowed you to		ngagement	, in the second



Six Critical College Experiences

Preparing Students for Life After College

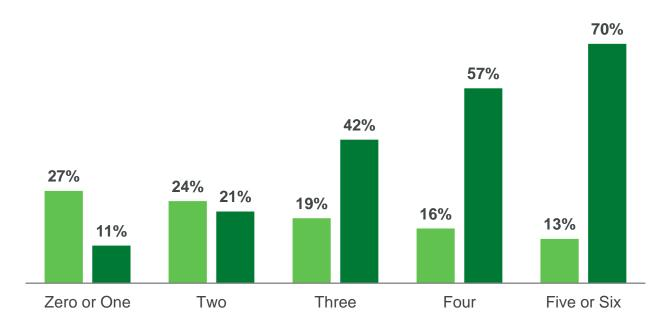
Almost half of graduates nationally (47%) had none or only one of the six critical college experiences during their time in college. Only 3% of graduates nationally have had all six of these experiences while in college.

Graduates nationally were also asked to rate the extent to which they agree or disagree that their institution prepared them well for life outside of college. While only 5% of those who had zero of the six experiences strongly agreed their institution prepared them well for life outside of college, 85% of those who had all six experiences did so.

A similar pattern can also be seen in IU Southeast's data. Alumni with more positive experiences are more likely to strongly agree they were prepared well for life outside of college.

Positive Experiences and Preparedness

(% Strongly agree, among IU Southeast alumni)



Number of the Six Critical College Experiences

■ Number of positive experiences

■ Prepared me well for life outside of college*

^{*}Respondents who strongly agree that their university prepared them well for life outside of college





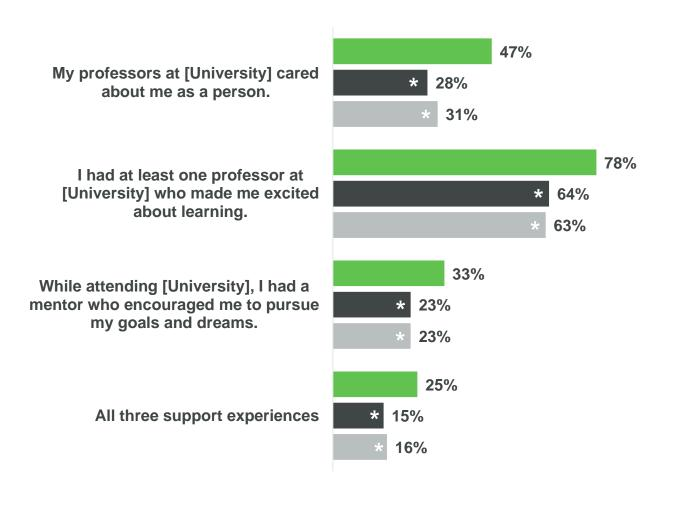
Three Support Experiences

IU Southeast University Results

Gallup research shows the odds that a given college alumna/us is engaged at work are higher if they strongly agree to having had each of six critical college experiences. The three "support experience" items below represent half of the six critical college experiences that prepare students for life outside of college.

Support Experiences

(% Strongly agree)



[■]IU Southeast alumni ■ College graduates nationally ■ GPI IN college graduates

^{*}A comparison group's outcome is statistically different from IU Southeast's outcome at the 95% confidence level



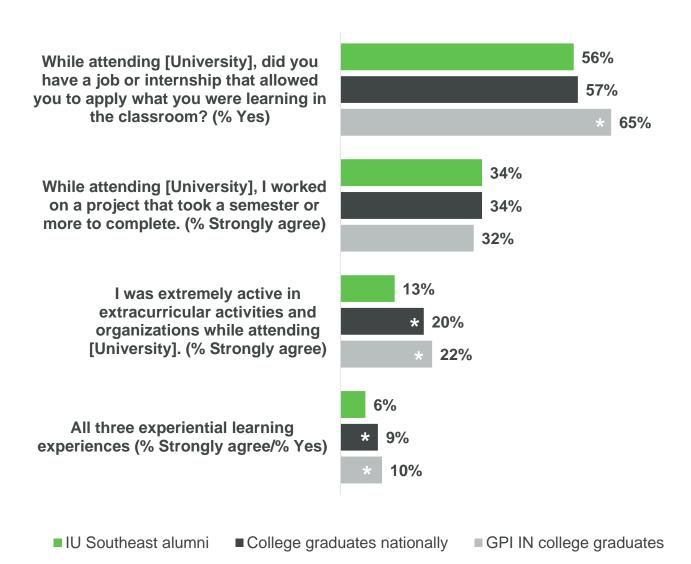


Three Experiential Learning Experiences

IU Southeast University Results

The three "experiential learning" items below represent the other half of the six critical college experiences that prepare students for life outside of college.

Experiential Learning



^{*}A comparison group's outcome is statistically different from IU Southeast's outcome at the 95% confidence level





Sources of Experiences

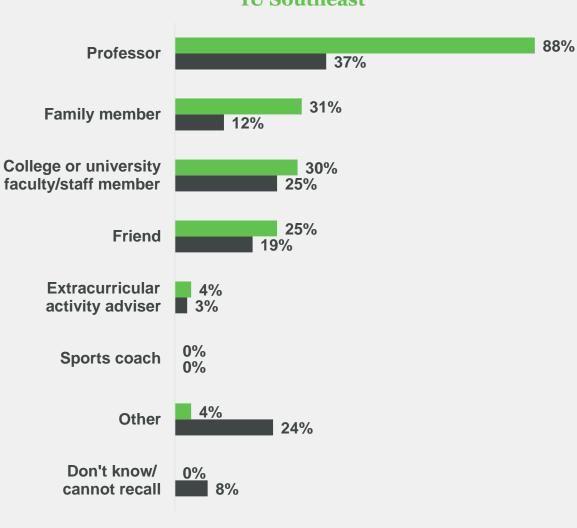
Mentorship and Internship

IU Southeast alumni who had an encouraging mentor

IU Southeast alumni who had an applied job or internship

IU Southeast alumni whose internship was in Indiana^





■ Source of mentor

■ Source of help to obtain job or internship

graduated between 2011 and 2017

^Among alumni who indicated they had an applied job or internship or had a mentor who encouraged them to pursue their goals and dreams while attending IU Southeast





[^]Among alumni who said they had an internship or job that allowed them to apply what they were learning in the classroom and who



- 24 Alumni Attachment
- 25 Reflections on Educational Decisions
- 26 Reflections on Academic Experience



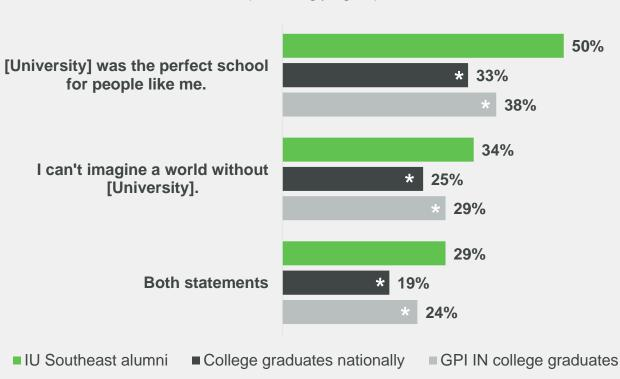
Alumni Attachment

IU Southeast University Results

Gallup explores the connection between graduates and their alma mater by looking at their level of agreement with two questions: "My university was the perfect school for people like me" and "I can't imagine a world without my university." Graduates who strongly agree with both items are considered "emotionally attached" to their alma mater.

Alumni Attachment

(% Strongly agree)



How likely is it that you would recommend [University] to family, friends or colleagues?

(% Extremely likely)

- 56% -IU Southeast
alumni

GPI IN college graduates

^{*}A comparison group's outcome is statistically different from IU Southeast's outcome at the 95% confidence level





Reflections on Educational Decisions

IU Southeast University Results

If you had to do it all over again, would you still ____?^
(% Yes, you would)

97%

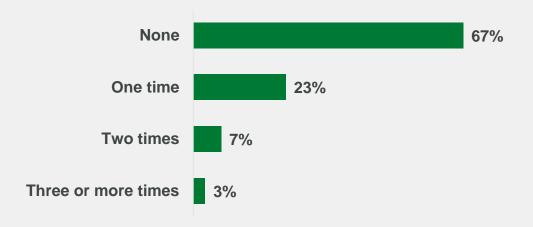
Obtain a bachelor's degree

67%

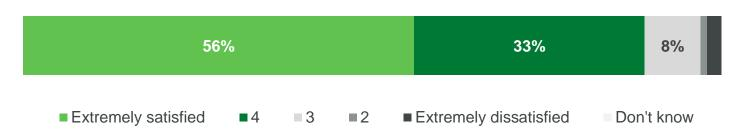
Study the same major that you studied in your bachelor's degree program 88%

Attend IU Southeast to obtain your bachelor's degree

How many times did you change your major while attending IU Southeast to complete your undergraduate degree?^⊥



How satisfied are you with the education you received from IU Southeast?^



[^]LExcludes times they switched from undecided or undeclared to declared in a major field of study ^A custom item developed for the Indiana Commission for Higher Education; national comparisons not available Note: Percentages less than 4% are not shown



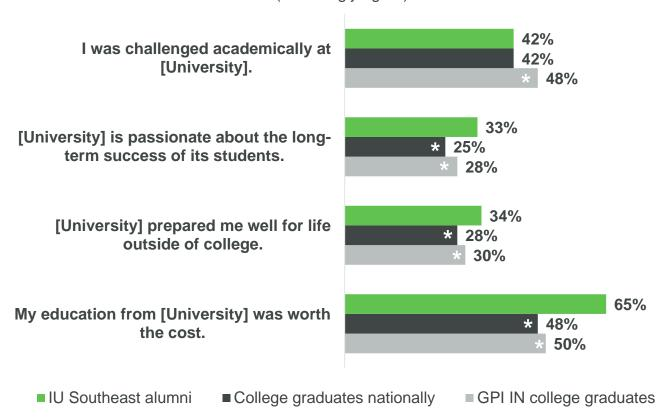


Reflections on Academic Experience

IU Southeast University Results

Perceptions of Academic Experience

(% Strongly agree)



^{*}A comparison group's outcome is statistically different from IU Southeast's outcome at the 95% confidence level







Methodology

IU Southeast University

National Comparison

For the purposes of this report, data from Ball State University are compared with data collected from the national Gallup-Purdue Index study of college graduates. Some differences may exist between the national comparison points included in this report and national estimates that Gallup has previously released because this report focuses on graduates who received their undergraduate degrees from 1970–2017. Comparison groups included in this scorecard are:

- College graduates nationally: Bachelor's degree holders surveyed via the national Gallup-Purdue Index which includes those who participated in the national study and reported they have a bachelor's degree only from a Title IV degree-granting four-year public, private, for-profit or nonprofit institution in the U.S. as defined by the U.S. Department of Education.
- **GPI IN graduates:** Bachelor's degree holders surveyed via the national Gallup-Purdue Index who indicated that they obtained a bachelor's degree from a university located in Indiana.

Methodology

Results for the IU Southeast alumni study are based on web surveys conducted Jan. 29-Feb. 26, 2018, with a sample of 743 IU Southeast undergraduate alumni. Alumni were included in the study if IU Southeast had an email address on file and they graduated between 1970 and 2017. IU Southeast provided a total of 11,074 email addresses.

Results for the Gallup-Purdue Index, the study used for comparison purposes, are based on web surveys conducted Feb. 4-March 7, 2014; Dec. 16, 2014-June 29, 2015; and Aug. 22-Oct. 11, 2016, with a random sample of 29,560 respondents, 30,151 respondents and 11,483 respondents, respectively, with a bachelor's degree or higher, aged 18 and older, with internet access and living in all 50 U.S. states and the District of Columbia.





Methodology

IU Southeast University

The 2014 Gallup-Purdue Index sample was compiled from two sources: the Gallup PanelTM and the Gallup Daily tracking survey. The 2015 and 2016 Gallup-Purdue Index samples were recruited via the Gallup Daily tracking survey. The Gallup Panel is a proprietary, probability-based longitudinal panel of U.S. adults who are selected using random-digit-dial (RDD) and address-based sampling methods. The Gallup Panel is not an opt-in panel. The Gallup Panel includes 60,000 individuals, and Panel members can be surveyed by phone, mail or web. Gallup Panel members with a college degree and access to the internet were invited to take the Gallup-Purdue Index survey online. The Gallup Daily tracking survey sample includes national adults with a minimum quota of 70% cellphone respondents and 30% landline respondents, with additional minimum quotas by time zone within region. Landline and cellular telephone numbers are selected using RDD methods. Landline respondents are chosen at random within each household on the basis of which member had the most recent birthday. Gallup Daily tracking respondents with a college degree, who agreed to future contact, were invited to take the Gallup-Purdue Index survey online.

Gallup-Purdue Index interviews are conducted via the web, in English only. Samples are weighted to correct for unequal selection probability and nonresponse. The data are weighted to match national demographics of gender, age, race, Hispanic ethnicity, education and region. Demographic weighting targets are based on the most recent Current Population Survey figures for the aged 18 and older U.S. bachelor's degree or higher population.

All reported margins of sampling error for the Gallup-Purdue Index of all college graduates include the computed design effects for weighting.

- For results based on the total sample of those with a bachelor's degree, the margin of sampling error is ±0.4 percentage points at the 95% confidence level.
- For results based on employee engagement of those with a bachelor's degree, the margin of sampling error is ±0.7 percentage points at the 95% confidence level.
- For results based on those who are nontraditionally aged graduates, the margin of sampling error is ±3.5 percentage points at the 95% confidence level.
- For results based on employee engagement of those who are nontraditionally aged graduates, the margin of sampling error is ±4.2 percentage points at the 95% confidence level.

In addition to sampling error, question wording and practical difficulties in conducting surveys can introduce error or bias into the findings of public opinion polls.







Appendix

IU Southeast University

What is your highest completed level of education?	
Bachelor's degree	58%
Postgraduate work or degree	42%

What type of postgraduate work or degree did you complete?^	
Postgraduate work only, no degree	14%
Master of Arts (M.A.)	13%
Master of Science (M.S.)	40%
Master of Business Administration (MBA)	13%
Juris Doctor (J.D.)	4%
Other master's degree	11%
Doctor of Medicine (M.D.)	1%
Ph.D.	7%
Other professional degree (e.g., LLB, DDS, DVM)	3%
Other	7%
Don't know	0%

While attending IU Southeast (% Yes)	
Were you a member of a national fraternity or sorority?*	13%
Did you participate in NAIA intercollegiate athletics?	5%
Did you participate in intramural sports?	15%
Did you participate in a student club or organization?	42%
Did you have a paid job or internship?	73%
Did you hold a leadership position in a club or organization?**	24%
Did you participate in a research project with a professor or faculty member?***	38%

[^]Among IU Southeast alumni who indicated their highest level of education is postgraduate work or degree
*Does not include academic and honors fraternities and sororities
**Such as student government, a fraternity/sorority or athletic team
***This may include a project you participated in as part of a class you took, a thesis project or paper, a research project submitted to a professional conference or a paper submitted to a journal for publication





Appendix

IU Southeast University

Throughout your college experience at IU Southeast did you red federal financial aid?	ceive any need-based
Yes	55%
No	42%
Don't know	4%

Approximately how much money did you borrow in student loans to obtain your undergraduate degree at IU Southeast?^		
Mean	\$23,577	
Median	\$19,800	

Approximately how much money did you borrow in student loans to obtain your postgraduate work or degree?^		
Mean	\$48,427	
Median	\$27,200	

Have you delayed any of the following because of your student loans? (% Yes)		
Getting married	10%	
Having children	18%	
Going back to school for more training or another degree	37%	
Starting your own business	18%	
Buying a car	27%	
Buying a home	26%	
Moving out of your parent's/parents' home	14%	

^Of alumni who indicated they took out a loan; adjusted to reflect inflated amounts for 2016





Appendix

IU Southeast University

Was IU Southeast a good place or not a good place for students who are members of racial and ethnic minorities?^		
Good place	65%	
Not a good place	3%	
Don't know	32%	

Was IU Southeast a good place or not a good place for lesbian, gay, bisexual or transgender students?^		
Good place	51%	
Not a good place	2%	
Don't know	47%	

While attending IU Southeast, I interacted with people from different backgrounds on a regular basis.^^	
%5 – Strongly agree	37%
%4	30%
%3	19%
%2	9%
%1 – Strongly disagree	5%
Don't know	0%

In what state was the high school where you obtained your high school diploma?	
Indiana	80%
Outside of Indiana	20%

^Asked of alumni who graduated between 1990 and 2017 ^Asked of alumni who graduated between 2011 and 2017





About Us

Gallup

Gallup delivers analytics and advice to help leaders and organizations solve their most pressing problems. Combining more than 80 years of experience with its global reach, Gallup knows more about the attitudes and behaviors of employees, customers, students and citizens than any other organization in the world. For more information, visit www.gallup.com or education.gallup.com.

IU University Southeast

IU Southeast is one of seven campuses of Indiana University. Offering more than 100 degree programs and concentrations, the scenic 180-acre campus is located less than 15 minutes from downtown Louisville, Kentucky. It currently has an enrollment of more than 5,000 students and employs more than 400 faculty members. About 400 students now live on campus in five fully furnished, lodge-style residence halls. For more information, visit **www.ius.edu**.



Copyright Standards

This document contains proprietary research, copyrighted and trademarked materials of Gallup, Inc. Accordingly, international and domestic laws and penalties guaranteeing patent, copyright, trademark and trade secret protection safeguard the ideas, concepts and recommendations related within this document. The materials contained in this document and/or the document itself may be downloaded and/or copied provided that all copies retain the copyright, trademark and any other proprietary notices contained on the materials and/or document. No changes may be made to this document without the express written permission of Gallup, Inc.

Any reference whatsoever to this document, in whole or in part, on any web page must provide a link back to the original document in its entirety. Except as expressly provided herein, the transmission of this material shall not be construed to grant a license of any type under any patents, copyright or trademarks owned or controlled by Gallup, Inc.

Copyright © 1993-1998, 2018 Gallup, Inc. All rights reserved. Gallup[®], Q12[®], Gallup-Sharecare Well-Being 5[™] and Gallup Panel[™] are trademarks of Gallup, Inc. All other trademarks and copyrights are property of their respective owners.

The Gallup Q¹² items are Gallup proprietary information and are protected by law. You may not administer a survey with the Q¹² items or reproduce them without written consent from Gallup.



