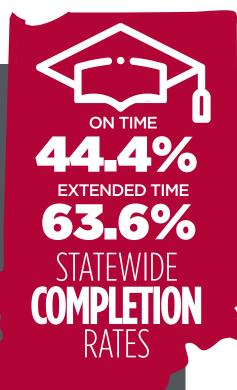
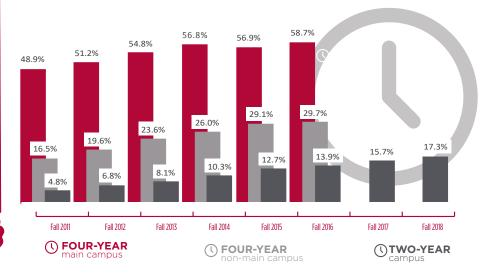
# **Data-At-A-Glance**



**ON-TIME COMPLETION** 

Same campus and degree level

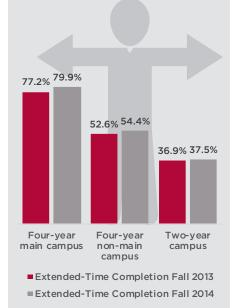


Completion rates stayed on track in 2020, despite pandemic disruption.

College graduation rates either remained level or improved at most colleges and universities. The overall college completion rates for both on-time and extended-time completion improved between 2019 and 2020.

### EXTENDED-TIME COMPLETION

Any campus or degree level within six years



### **ADULT STUDENTS**

15,4% of adult students completed on time (2020)

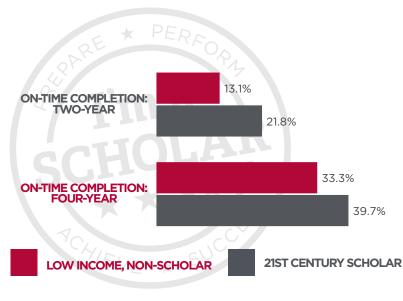
**35.7%** of adult students completed in extended time (2020)

#### There was a 2-percentage point drop between 2019 & 2020

in on-time completion. But on-time completion rates for adults have almost doubled in 5 years.


# SCHOLARS ON TRACK

Scholars are more likely to graduate on time than their low-income peers.



### **GAPS PERSIST**

Adult learners, low-income and minority students are less likely to graduate on time than their peers across all campus types.



## PART-TIME STUDENTS

90% of part-time students start at two-year campuses. The extendedtime completion rate of those who start part-time (25.9%) is lower than students who enter fulltime (37.5%) at two-year institutions.



