# GALLUP®

#### GALLUP



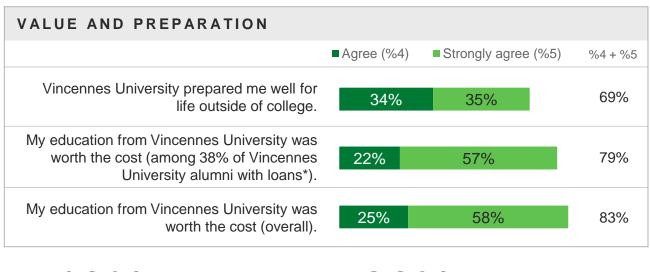


# Vincennes University Alumni: Great Jobs and Great Lives

2020 UNDERGRADUATE ALUMNI SCORECARD

### Vincennes University Value Index

2020 VINCENNES UNIVERSITY RESULTS SUMMARY

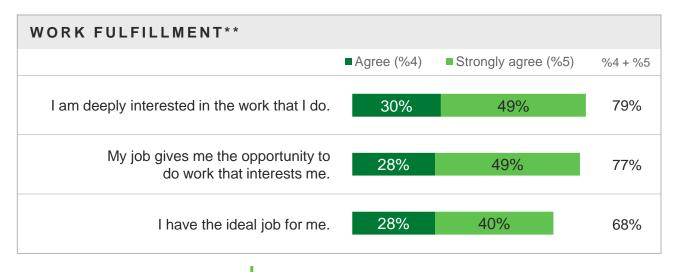


13%

Vincennes University alumni who say someone at Vincennes University helped them find a job after graduation

# 86%

Vincennes University alumni who are satisfied or extremely satisfied with the education they received



36%

Vincennes University alumni who strongly agree to all three work fulfillment questions

\*Among alumni who took out undergraduate loans to attend Vincennes University \*\*Work fulfillment questions were only asked of alumni who indicated they are employed full time by an employer

3



### Methodology Summary

# 1,911

#### Vincennes University Undergraduate Alumni Survey Completes

Vincennes University alumni who received their associate degree between 1950 and 2019 and had a valid email address on file were invited to participate.

#### Gallup Alumni Survey (GAS) Core Survey

Includes custom items developed by Gallup and the Indiana Commission for Higher Education

#### Survey Fielded: Mar. 30-Apr. 28, 2020

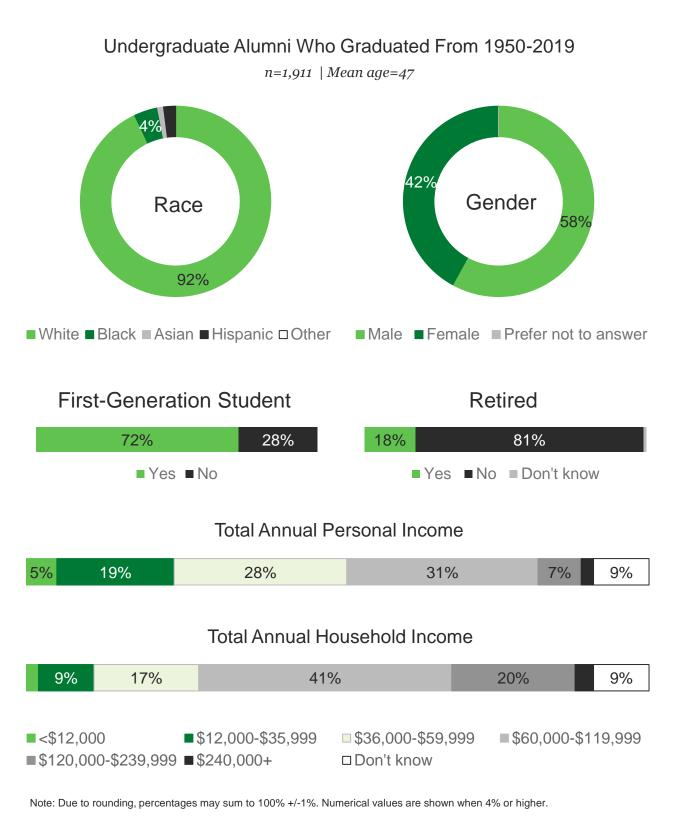
Nonresponders received up to five email reminders.

#### Comparison Groups Are Derived From the Gallup Alumni Survey National Database (1950-2019)

College graduates nationally: n=71,741 | GAS IN college graduates: n=2,111



### Profile of Respondents



VINCENNES

UNIVERSITY





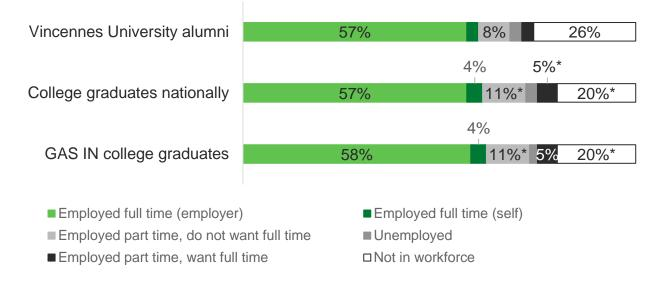
### Great Jobs: Workplace Engagement

- 7 Employment Outcomes
- 11 Gallup's Employee Engagement Measures
- 12 Engagement Index
- 13 Workplace Fulfillment
- 14 Career Services and Internships



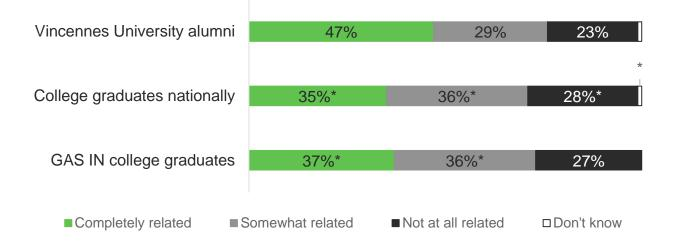
### **Employment Outcomes**

#### **Employment Status**



#### How closely related is your current work to your undergraduate major(s)?

Among employed alumni



\*A comparison group's outcome is statistically different from Vincennes University's outcome at the 95% confidence level. Note: Due to rounding, percentages may sum to 100% +/-1%. Numerical values are shown when 4% or higher.



### **Employment Outcomes**

# 13%

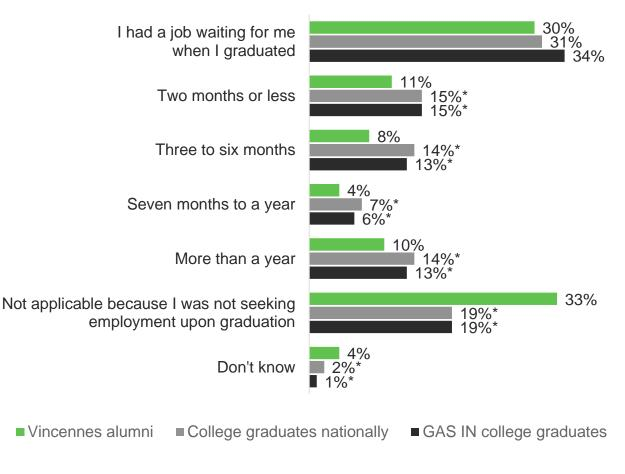
Vincennes University alumni who said someone at Vincennes University helped them find a job after graduation^

44%

Vincennes University alumni who had a job with a company they worked for or interned for while in college^⊥ 70%

Vincennes University alumni who currently work in Indiana<sup>^</sup>

#### About how long did it take for you to obtain a good job after you completed your undergraduate education at Vincennes University?

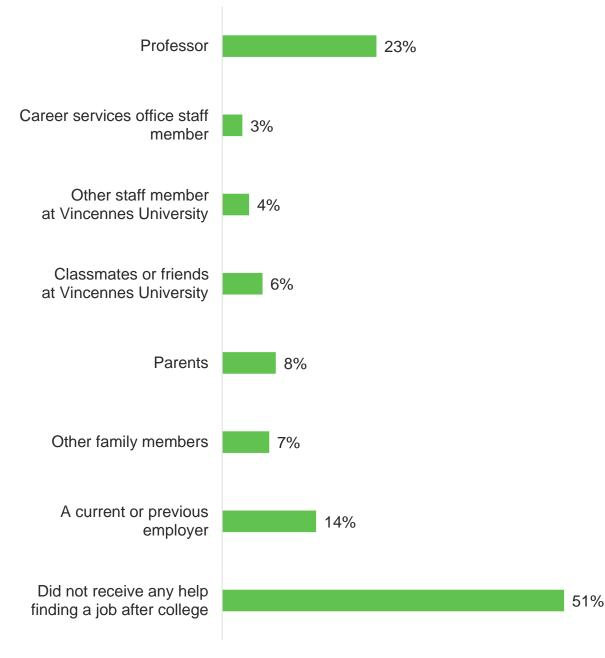


\*A comparison group's outcome is statistically different from Vincennes University's outcome at the 95% confidence level. ^A custom item developed for the Indiana Commission for Higher Education; national comparisons not available \_Among alumni who said they obtained a good job after graduation



### Sources of Employment

Sources of Assistance in Finding a Job After Graduation From Vincennes University<sup>^</sup>



^Among alumni who said they obtained a good job after graduation



GALLUP<sup>®</sup>

Copyright © 2020 Gallup, Inc. All rights reserved.

### Location of Employment

#### **Top 10 Current Locations of Employment**

1	Indiana (72%)	6	Michigan (1%)	
2	Illinois (4%)	7	Ohio (1%)	
3	Florida (4%)	8	Washington (1%)	
4	California (3%)	9	Georgia (1%)	
5	Kentucky (2%)	10	Texas and Virginia (tie) (1%)	

# Which of the following describes why you are working in [STATE OF EMPLOYMENT]?

24%	Specific job offer
9%	More career opportunities in my field
72%	Personal reasons (family, friends, relationship, medical, etc.)
21%	Financial reasons (cost of living, taxes, etc.)
18%	Lifestyle (weather, recreational activities, cultural activities, etc.)
4%	Pursuing further education in [STATE OF EMPLOYMENT]
8%	None of these reasons

13%

Vincennes University alumni who said someone at Vincennes University helped them find a job after graduation^

44%

Vincennes University alumni who had a job with a company they worked for or interned for while in college^⊥

70%

Vincennes University alumni who currently work in Indiana^

^A custom item developed for the Indiana Commission for Higher Education; national comparisons not available Among alumni who said they obtained a good job after graduation



### Gallup's Employee Engagement Measures

#### MAXIMIZING EMPLOYEES' PERFORMANCE

Gallup has measured the engagement of more than 6.4 million employees globally from hundreds of organizations and companies.

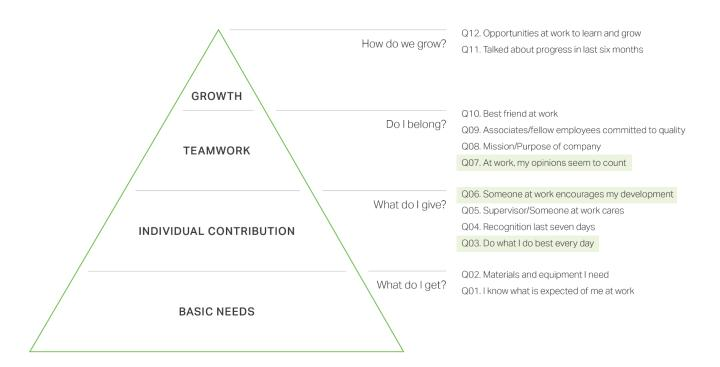
Workplace engagement is an important driver of overall wellbeing and is the leading indicator of organizational performance such as higher profitability and better financial outcomes.

Gallup's Q<sup>12</sup> instrument measures an individual's emotional connection to and investment in their job. The 12 engagement elements function like Maslow's hierarchy of needs, with basic needs that must be fulfilled before employees can progress. To reduce response burden for Vincennes University's survey, the 12 elements were reduced to three elements that correlate highly with the full Q<sup>12</sup> index:

**Q03.** Do what I do best every day

**Q06.** Someone at work encourages my development

**Q07.** At work, my opinions seem to count



The Gallup Q<sup>12</sup> items are Gallup proprietary information and are protected by law. You may not administer a survey with the Q<sup>12</sup> items or reproduce them without written consent from Gallup.



### Engagement Index

Gallup categorizes workers as engaged, not engaged or actively disengaged based on responses to a three-question index that measures elements that best predict employee and workgroup performance. This index correlates highly with the full Q<sup>12</sup> index.

#### ENGAGED

Workers are highly involved in and enthusiastic about their work and workplace. They are psychological "owners," drive performance and innovation, and move the organization forward.

#### NOT ENGAGED

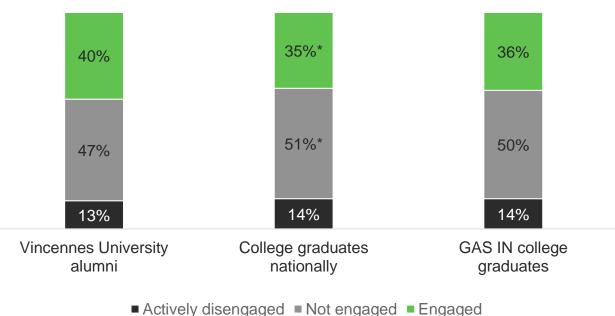
Workers are psychologically unattached to their work and company. Because their engagement needs are not being met fully, they are putting time — but not energy or passion — into their work.

#### ACTIVELY DISENGAGED

Workers are resentful that their needs aren't being met and are acting out their unhappiness. Every day, these workers potentially undermine what their engaged coworkers accomplish.

#### **Engagement Index**

#### Among graduates employed full time by an employer



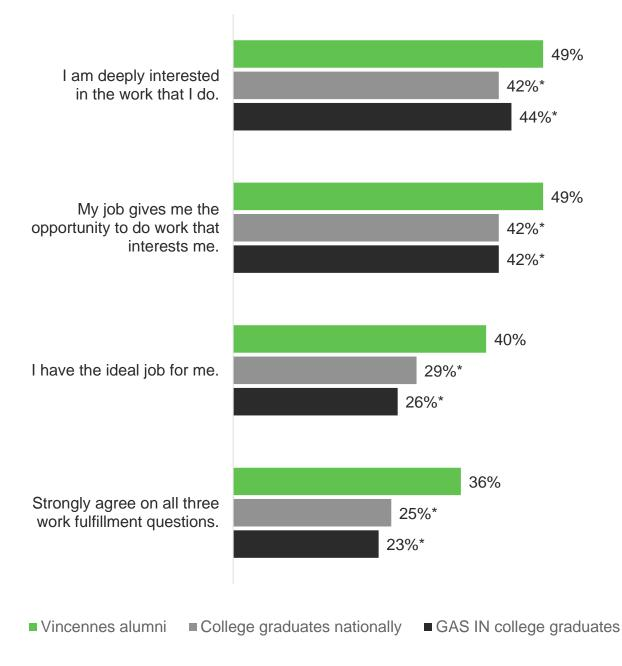
\*A comparison group's outcome is statistically different from Vincennes University's outcome at the 95% confidence level. Note: Due to rounding, percentages may sum to 100% +/-1%.



### Workplace Fulfillment

Workplace Fulfillment

% Strongly agree, among employed graduates



\*A comparison group's outcome is statistically different from Vincennes University's outcome at the 95% confidence level.



13



#### **Career Services and Internships**

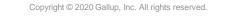
While attending Vincennes University, how often did you visit, or access resources provided by, the career services office?

% Very often, often or rarely

66%	-	73%*				72%	
Vincennes University alumni	C	College gradua	ites nationa	ally	G	AS IN col	llege graduates
How helpful was the career services office to you? Among graduates who visited career services at least once							
Vincennes University alumni	12%	24%		23%	6%		34%
College graduates nationally	9%*	21%*	3	85%*		13%*	22%*
GAS IN college graduates	7%	17%	29%		11%		35%

■ Very helpful ■ Helpful ■ Somewhat helpful ■ Not at all helpful □ Don't know/cannot recall

\*A comparison group's outcome is statistically different from Vincennes University's outcome at the 95% confidence level.



14



#### **Career Services and Internships**

How often did you receive career advice from other faculty or staff members at Vincennes University who were not career service employees?

% Very often, often or rarely





75%

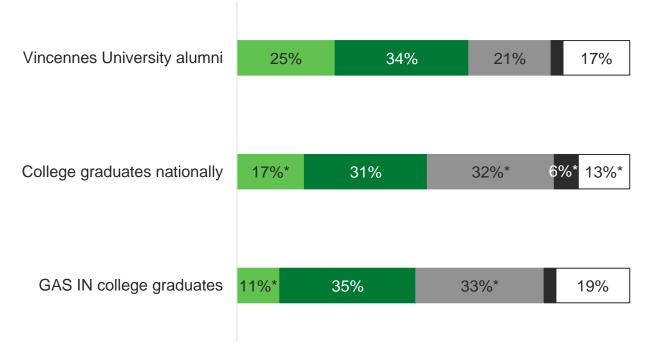
Vincennes University alumni

College graduates nationally

GAS IN college graduates

How helpful was the career-related information you received from faculty or staff members?

Among graduates who received advice at least once



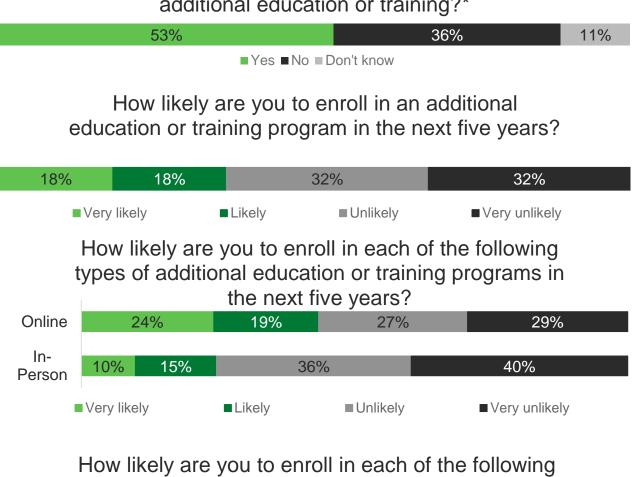
■ Very helpful ■ Helpful ■ Somewhat helpful ■ Not at all helpful □ Don't know/cannot recall

\*A comparison group's outcome is statistically different from Vincennes University's outcome at the 95% confidence level. Numerical values are shown when 4% or higher.



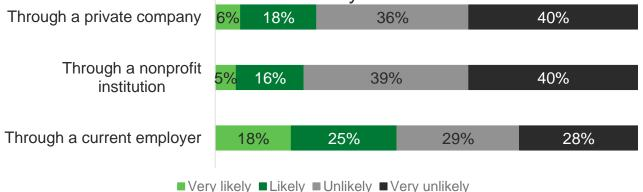
### **Skills Training Programs**

Does your employer offer tuition assistance for additional education or training?\*



types of additional education or training programs in

the next five years?



\*Among respondents who are employed full time by an employer





## Great Lives: Wellbeing

- 18 Defining a "Good Life"
- 19 Wellbeing Elements
- 20 Number of Thriving Elements



### Defining a "Good Life"

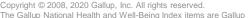
#### GALLUP'S GLOBAL WELLBEING RESEARCH

### Gallup has conducted decades of global research surveying a representative sample of 98% of the world's population from 150 countries.

Wellbeing is associated with numerous positive health and employment outcomes: lower medical and health expenditures, fewer ER visits, lower absenteeism, etc.

#### Factor analysis identified five interrelated and interdependent elements of wellbeing:



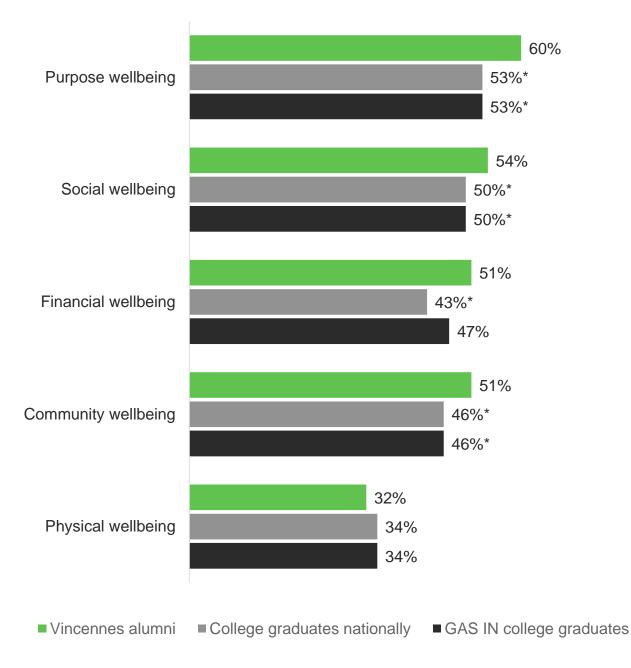


The Gallup National Health and Well-Being Index items are Gallup proprietary information and are protected by law. You may not administer a survey with the Gallup National Health and Well-Being Index items or reproduce them



### Wellbeing Elements

#### Wellbeing, by Element % Thriving



\*A comparison group's outcome is statistically different from Vincennes University's outcome at the 95% confidence level.

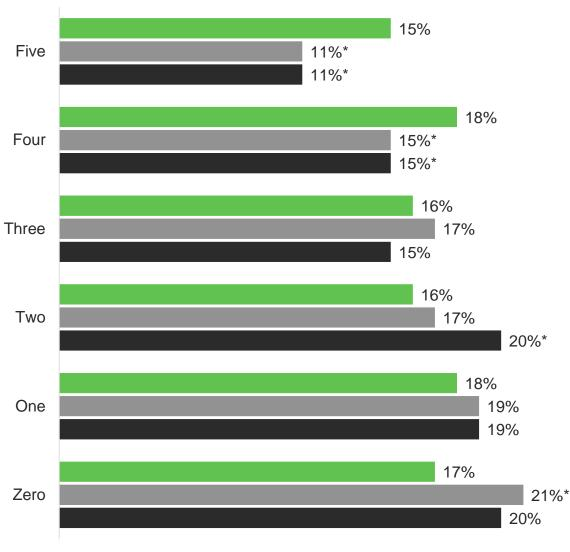
Copyright © 2008, 2020 Gallup, Inc. All rights reserved.

The Gallup National Health and Well-Being Index items are Gallup proprietary information and are protected by law. You may not administer a survey with the Gallup National Health and Well-Being Index items or reproduce them



### Number of Thriving Elements

Gallup examines not only the individual levels of wellbeing, but also the difficult-to-reach pinnacle of thriving in all five wellbeing elements: purpose, social, financial, community and physical.



#### Wellbeing, by Number of Thriving Elements

■ Vincennes alumni ■ College graduates nationally ■ GAS IN college graduates

\*A comparison group's outcome is statistically different from Vincennes University's outcome at the 95% confidence level.

Copyright © 2008, 2020 Gallup, Inc. All rights reserved.

The Gallup National Health and Well-Being Index items are Gallup proprietary information and are protected by law. You may not administer a survey with the Gallup National Health and Well-Being Index items or reproduce them





### Great Experiences: Support and Experiential Learning

- 22 The Gallup Alumni Survey
- 23 Six Critical College Experiences
- 24 Three Support Experiences
- 25 Three Experiential Learning Experiences
- 26 Sources of Experiences





### The Gallup Alumni Survey

#### EXAMINING THE OUTCOMES OF COLLEGE GRADUATES

The Gallup Alumni Survey is a nationally representative annual survey of U.S. college graduates (n=70,000+), measuring the degree to which graduates have "great jobs" through successful and engaging careers and lead "great lives" by thriving in their overall wellbeing. Survey measures include:

- overall wellbeing (five elements)
- workplace engagement (Q<sup>12</sup>)
- college experiences
- affinity and attachment to alma mater ٠

#### Where you go to college matters far less than how you go to college.

How can college promote lifelong wellbeing and engagement? By providing supportive and experiential learning opportunities for its students. Gallup research shows that six critical college experiences are strongly associated with wellbeing and engagement at work. Three of the six relate to graduates feeling supported in college, and the other three tie to experiential learning.

Graduates who strongly agree to the following statements had higher odds of workplace engagement and lifelong wellbeing (compared with graduates who did not strongly agree):

EMOTIONAL SUPPORT EXPERIENCES	Workplace Engagement	Wellbeing
Had a professor who cared about you as	1.7x	1.4x
Had at least one professor who made you excited about learning	1.7x	1.4x
Had a mentor who encouraged you to pursue your goals and dreams	1.9x	1.4x
EXPERIENTIAL LEARNING		
EXPERIENCES	Workplace Engagement	Wellbeing
	•	Wellbeing 1.3x
EXPERIENCES Had an internship or job that allowed you to	Engagement	C C



### Six Critical College Experiences

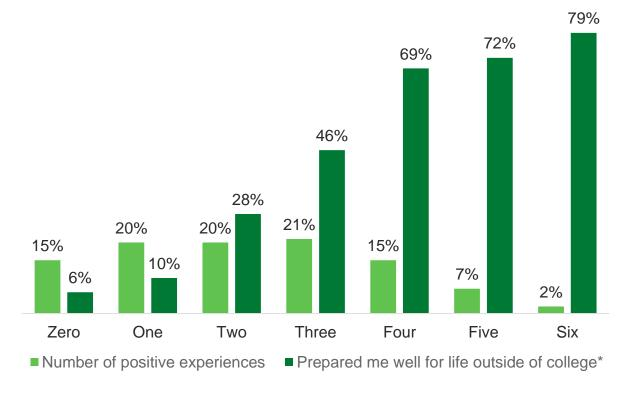
#### PREPARING STUDENTS FOR LIFE AFTER COLLEGE

Almost half (45%) of graduates nationally had none or only one of the six important college experiences during their time in college. Only 3% of graduates nationally have experienced all six of these experiences while in college.

Graduates nationally were also asked to rate the extent to which they agree or disagree that their institution prepared them well for life outside of college. While only 5% of those who had zero of the six experiences strongly agreed their institution prepared them well for life outside of college, 80% of those who had all six experiences did so.

A similar pattern is also in Vincennes University's data. Alumni with more positive experiences are more likely to strongly agree they were prepared well for life outside of college.

#### **Positive Experiences and Preparedness**



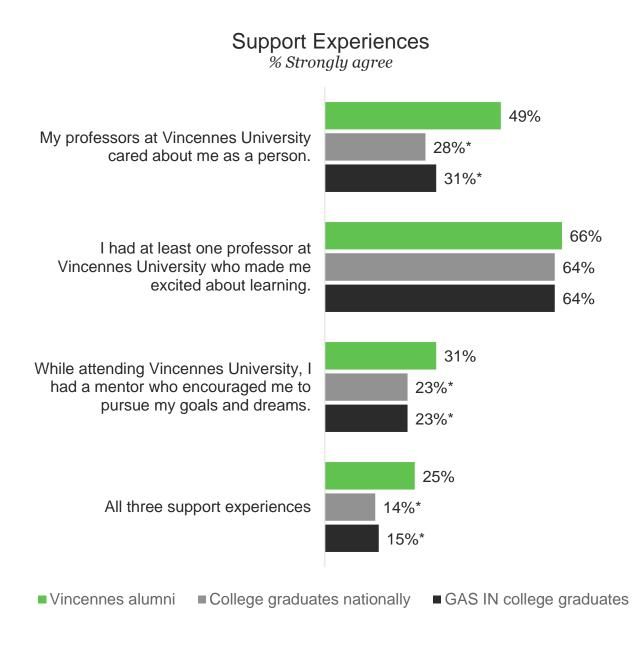
% Strongly agree, among Vincennes University alumni

\*Respondents who strongly agree that their university prepared them well for life outside of college



### **Three Support Experiences**

Gallup research shows that the odds that a given college graduate is engaged at work are higher if they strongly agree to having had each of six critical college experiences. The three "support experience" items below comprise half of the six critical college experiences that prepare students for life outside of college.



\*A comparison group's outcome is statistically different from Vincennes University's outcome at the 95% confidence level.

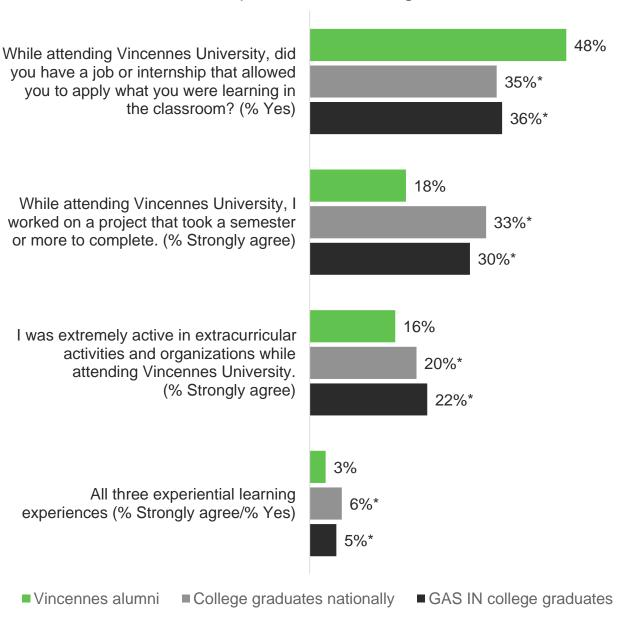


24



### **Three Experiential Learning Experiences**

The three "experiential learning" items below comprise the other half of the six critical college experiences that prepare students for life outside of college.



**Experiential Learning** 

\*A comparison group's outcome is statistically different from Vincennes University's outcome at the 95% confidence level.



### Sources of Experiences

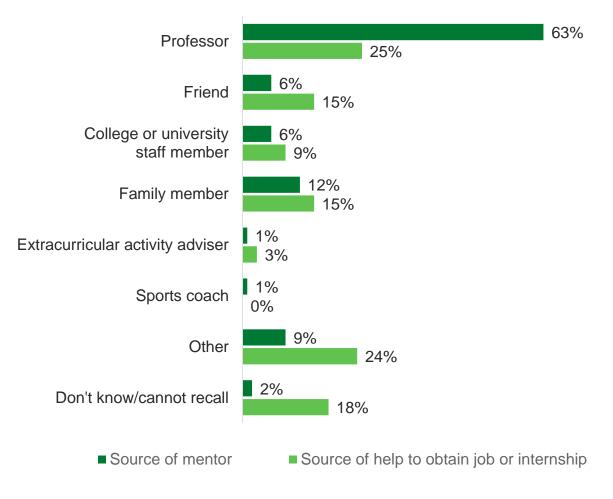
31%

Vincennes University alumni who had an encouraging mentor

48%

Vincennes University alumni who had an applied job or internship

#### Sources of Mentors and Jobs/Internships at Vincennes University^



^A custom item developed for the Indiana Commission for Higher Education; national comparisons not available Among alumni who said they had an applied job or internship





### Great Advocates: Alumni Attachment

- 28 Alumni Attachment
- 29 Reflections on Educational Decisions
- 30 Reflections on Academic Experience



### Alumni Attachment

Gallup explores the connection between graduates and their alma mater by looking at their level of agreement with two questions: "My university was the perfect school for people like me" and "I can't imagine a world without my university." Graduates who strongly agree with both items are considered "emotionally attached" to their alma mater.

#### Alumni Attachment

#### % Strongly agree

50% Vincennes University was the 34%\* perfect school for people like me. 39%\* 33% I can't imagine a world 25%\* without Vincennes University. 30% 27% 20%\* Both statements 25% Vincennes University alumni College graduates nationally GAS IN college graduates 47%

Vincennes University alumni who are extremely likely to recommend their university to family, friends or colleagues

40%\*

College graduates nationally who are extremely likely to recommend their university to family, friends or colleagues

38%\*

Indiana graduates who are extremely likely to recommend their university to family, friends or colleagues

VINCENNES

UNIVERSITY

\*A comparison group's outcome is statistically different from Vincennes University's outcome at the 95% confidence level.






### **Reflections on Educational Decisions**



% Yes, you would





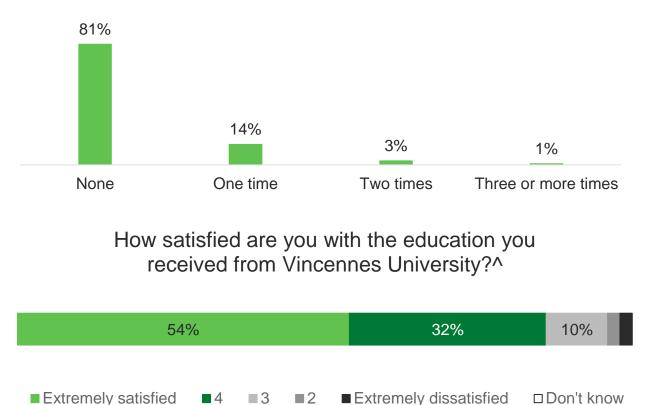
91%

Obtain an associate degree

Study the same major that you studied in your associate degree program

Attend Vincennes University to obtain your associate degree

How many times did you change your major while attending Vincennes University to complete your undergraduate degree?^L

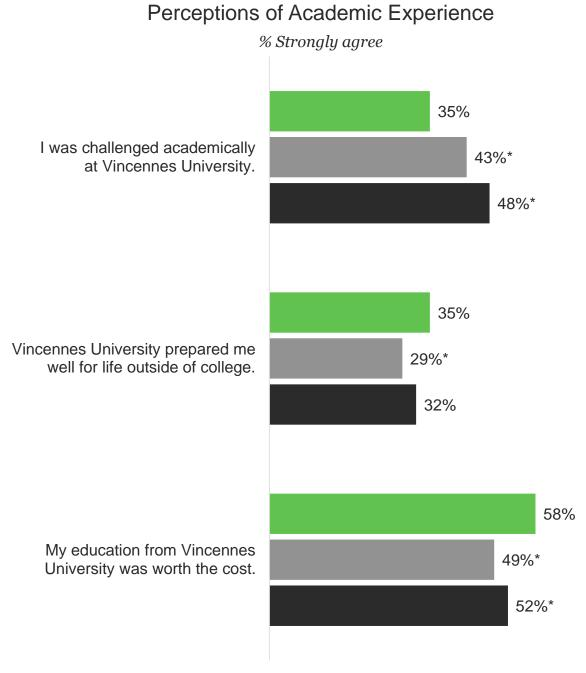


^A custom item developed for the Indiana Commission for Higher Education; national comparisons not available Lexcludes times they switched from undecided or undeclared to declared in a major field of study Numerical values are shown when 4% or higher.

29



### **Reflections on Academic Experience**



■ Vincennes alumni ■ College graduates nationally ■ GAS IN college graduates

\*A comparison group's outcome is statistically different from Vincennes University's outcome at the 95% confidence level.





30



## Methodology



### Methodology

#### NATIONAL COMPARISON

For the purposes of this report, data from Vincennes University are compared with data collected from the national Gallup Alumni Survey study of college graduates. Some differences may exist between the national comparison points included in this report and national estimates that Gallup has previously released because this report focuses on graduates who received their undergraduate degrees from 1950-2019. Comparison groups included in this scorecard are:

**College graduates nationally:** Bachelor's degree holders surveyed via the national Gallup Alumni Survey which includes those who participated in the national study and reported they have a bachelor's degree only from a Title IV degree-granting four-year public, private, for-profit or nonprofit institution in the U.S. as defined by the U.S. Department of Education.

**GAS IN graduates:** Bachelor's degree holders surveyed via the national Gallup Alumni Survey who indicated that they obtained a bachelor's degree from a university located in Indiana.

#### METHODOLOGY

Results for the Vincennes University alumni study are based on web surveys conducted Mar. 30-Apr. 28, 2020, with a sample of 1,911 Vincennes University undergraduate alumni. Alumni were included in the study if Vincennes University had an email address on file and they graduated between 1950 and 2019. Vincennes University provided a total of 24,856 email addresses.

Results for the Gallup Alumni Survey, the study used for comparison purposes, are based on web surveys conducted Feb. 4-Mar. 7, 2014, Dec. 16, 2014-Jun. 29, 2015, Aug. 22-Oct. 11, 2016, and Apr. 25-Jun. 3, 2018 with a random sample of 29,560 respondents, 30,151 respondents, 11,483 respondents, and 5,107 respondents respectively, with a bachelor's degree or higher, aged 18 and older, with internet access, living in all 50 U.S. states and the District of Columbia.



### Methodology

The 2014 Gallup Alumni Survey sample was compiled from two sources: the Gallup Panel<sup>™</sup> and the Gallup Daily tracking survey. The 2015 and 2016 Gallup Alumni Survey samples were recruited via the Gallup Daily tracking survey. The 2018 Gallup Alumni Survey sample was recruited via the Strada-Gallup Education Consumer Survey. The Gallup Panel is a proprietary, probability-based longitudinal panel of U.S. adults who are selected using random-digit-dial (RDD) and address-based sampling methods. The Gallup Panel is not an opt-in panel. The Gallup Panel includes 60,000 individuals, and Panel members can be surveyed by phone, mail or web. Gallup Panel members with a college degree and access to the internet were invited to take the Gallup Alumni Survey online.

The Gallup Daily tracking survey sample includes national adults with a minimum quota of 70% cellphone respondents and 30% landline respondents, with additional minimum quotas by time zone within region. Landline and cellular telephone numbers are selected using RDD methods. Landline respondents are chosen at random within each household on the basis of which member had the most recent birthday. Gallup Daily tracking respondents with a college degree, who agreed to future contact, were invited to take the Gallup Alumni Survey online.

Gallup Alumni Survey interviews are conducted via the web, in English only. Samples are weighted to correct for unequal selection probability and nonresponse. The data are weighted to match national demographics of gender, age, race, Hispanic ethnicity, education and region. Demographic weighting targets are based on the most recent Current Population Survey figures for the aged 18 and older U.S. bachelor's degree or higher population.

All reported margins of sampling error for the Gallup Alumni Survey of all college graduates include the computed design effects for weighting.

For results based on the total sample of those with a bachelor's degree, the margin of sampling error is  $\pm 0.5$  percentage points at the 95% confidence level.

For results based on employee engagement of those with a bachelor's degree, the margin of sampling error is  $\pm 0.8$  percentage points at the 95% confidence level.

For results based on those with a bachelor's degree from an Indiana institution, the margin of sampling error is  $\pm 3.1$  percentage points at the 95% confidence level.

For results based on employee engagement of those with a bachelor's degree from an Indiana institution, the margin of sampling error is  $\pm 4.5$  percentage points at the 95% confidence level.

In addition to sampling error, question wording and practical difficulties in conducting surveys can introduce error or bias into the findings of public opinion polls.









What is your highest completed level of education?	
Associate degree	51%
Bachelor's degree	30%
Postgraduate work or degree	18%

What type of postgraduate work or degree did you complete?^	
Postgraduate work only, no degree	15%
Master of Arts (M.A.)	16%
Master of Science (M.S.)	37%
Master of Business Administration (MBA)	15%
Juris Doctor (J.D.)	2%
Other master's degree	11%
Doctor of Medicine (M.D.)	<1%
Ph.D.	5%
Other professional degree (e.g., LLB, DDS, DVM)	5%
Other	5%
Don't know	2%

While attending Vincennes University (% Yes)	
Were you a member of a national fraternity or sorority?	9%
Did you participate in NCAA intercollegiate athletics?	5%
Did you participate in intramural sports?	20%
Did you participate in a student club or organization?	38%
Did you have a paid job or internship?	58%
Did you hold a leadership position in a club or organization such as your student government, a fraternity or sorority, or an athletic team?	20%
Did you participate in a research project with a professor or faculty member?**	15%

^Among Vincennes University alumni who indicated their highest level of education is postgraduate work or degree

\*\*This may include a project you participated in as part of a class you took, a thesis project or paper, a research project submitted to a professional conference, or a paper submitted to a journal for publication.



Throughout your college experience at Vincennes University, did you receive any merit-based scholarships?	
Yes	29%
No	62%
Don't know	9%

Throughout your college experience at Vincennes University, did you receive any need-based federal financial aid?	
Yes	48%
No	47%
Don't know	5%

Approximately how much money did you borrow in student loans to obtain your undergraduate degree at Vincennes University?^	
Mean	\$28,288
Median	\$22,650

Approximately how much money did you borrow in student loans to obtain your postgraduate work or degree?^	
Mean	\$56,789
Median	\$28,650

Have you delayed any of the following because of your student loans?		
Getting married	11%	
Having children	13%	
Going back to school for more training or another degree	33%	
Starting your own business	14%	
Buying a car	23%	
Buying a home	24%	
Moving out of your parent's/parents' home	14%	

^Of alumni who indicated they took out a loan; adjusted to reflect inflated amounts for 2019



Was Vincennes University a good place or not a good place for students who are members of racial and ethnic minorities? <sup>^</sup>		
Good place	57%	
Not a good place	3%	
Don't know	40%	

Was Vincennes University a good place or not a good place for lesbian, gay, bisexual or transgender students? <sup>^</sup>		
Good place	30%	
Not a good place	4%	
Don't know	66%	

While attending Vincennes University, I interacted with people from different backgrounds on a regular basis.^^	
%5 — Strongly agree	40%
%4	25%
%3	19%
%2	9%
%1 — Strongly disagree	6%
Don't know	1%

In what state was the high school where you obtained your high school diploma?	
Indiana	70%
Outside of Indiana	30%

^Asked of alumni who graduated between 1990 and 2019 ^^Asked of alumni who graduated between 2011 and 2019



#### About Us

#### GALLUP

Gallup delivers analytics and advice to help leaders and organizations solve their most pressing problems. Combining more than 80 years of experience with its global reach, Gallup knows more about the attitudes and behaviors of employees, customers, students and citizens than any other organization in the world. For more information, visit www.gallup.com or education.gallup.com.

#### VINCENNES UNIVERSITY

VU is state-supported with campuses in Vincennes and Jasper and additional sites such as Indianapolis, Lebanon and Gibson County. A leader in developing Early Colleges statewide, VU also offers instruction at military sites throughout the nation.

In addition to offering a wide range of associate degree and certificate programs, VU also offers bachelor's degree programs in technology, homeland security, nursing, secondary education programs in mathematics and science, and special education/elementary education.



### **Copyright Standards**

This document contains proprietary research, copyrighted materials and literary property of Gallup, Inc. It is for the guidance of your organization only and is not to be copied, quoted, published or divulged to others outside your organization. All of Gallup, Inc.'s content is protected by copyright. Neither the client nor the participants shall copy, modify, resell, reuse or distribute the program materials beyond the scope of what is agreed upon in writing by Gallup, Inc. Any violation of this Agreement shall be considered a breach of contract and misuse of Gallup, Inc.'s intellectual property.

This document is of great value to Gallup, Inc. Accordingly, international and domestic laws and penalties guaranteeing patent, copyright, trademark and trade secret protection safeguard the ideas, concepts and recommendations related within this document.

No changes may be made to this document without the express written permission of Gallup, Inc.

Gallup<sup>®</sup>, Q<sup>12<sup>®</sup></sup> and The Gallup National Health and Well-Being Index items<sup>®</sup> are trademarks of Gallup, Inc. All rights reserved. All other trademarks and copyrights are property of their respective owners.

