Indiana Utility Regulatory Commission

1998-1999 ANNUAL REPORT

Chairman's Letter
Commission Responsibility
Procedures
Commissioners
Office of External Affairs
Office of the Secretary11
Administrative Law Judges
General Counsel
Director of Utilities
Telecommunications Division
Consumer Affairs Division
Public Information Division
Court Reporting Division15
Human Resources Coordinator
Pipeline Safety Division15
Energy Policy Division16
Engineering Division16
Rates Division
State Utility Forecasting Group17
Reports
Organizational Chart69

TABLE OF CONTENTS

Indiana Utility Regulatory Commission

The Honorable Frank O'Bannon Governor 206 Statehouse Indianapolis, Indiana 46204 Senator Robert Garton Chairman Legislative Council State House Indianapolis, Indiana 46204

Dear Sirs:

On behalf of the Commissioners and staff and in compliance with the requirements of IC 8-1-1-14, I am hereby filing with you the Annual Report of the Indiana Utility Regulatory Commission for Fiscal Year 1998-99. This Annual Report has been prepared for the benefit of the people of the State of Indiana in conformity with the requirements of IC 8-1-14 (b).

The Commission's mission is to assure that utilities and others use adequate planning and resources to make readily available to the public the provision of safe and reliable utility services at reasonable cost. In fulfilling this mission, the Commission presides as trier of fact in formal administrative proceedings. The Commission also performs various ministerial functions necessary to enforce statutes, administrative rules, and Commission orders. The Commission also may initiate proceedings and take informal action to fulfill its statutory mandate. In each of these roles, the Commission undertakes the challenge of balancing customers' interest in affordable rates for safe and reliable utility service against the utilities' need to attract capital and collect adequate funds to operate.

I hope that this report will aid your efforts to understand and address these changes. The Commissioners and staff remain ready to assist the Governor and General Assembly in the development and implementation of progressive utility regulatory laws for Indiana.

Sincerely,

William D. McCarty Chairman

COMMISSION RESPONSIBILITY

The Commission is a fact-finding body that hears evidence in cases filed before it and makes decisions based on the evidence presented in those cases. An advocate of neither the public nor the utilities, the IURC is required by state statute to make decisions that balance the interests of all parties to ensure the utilities provide adequate and reliable service at reasonable prices.

The IURC regulates electric, natural gas, telecommunications, steam, water and sewer utilities. These utilities may be investorowned, municipal, not-for-profit, or cooperative utilities, or they might operate as water conservancy districts.

The Commission does not regulate municipal sewer utilities.

Indiana statutes allow municipal utilities, notfor-profit corporations, and co-operative telephone and electric companies to remove themselves from the Commission's jurisdiction by ordinance of the local governing body or a majority vote of the people in the municipality. As of June 30, 1999, 453 utilities have withdrawn from the Commission's jurisdiction.

The Commission regulates various aspects of the public utilities' business including the rates, financing, bonding, environmental compliance plans and service territories. The Commission has regulatory oversight concerning construction projects, and acquisition of additional plants and equipment. The Commission has authority to initiate investigations of all utilities' rates and practices.

The IURC receives its authority from Indiana Code Title Eight. Numerous court decisions further define the Commission's function.

The Commission promulgates its "*Rules and Regulations Concerning Practice and Procedure*" as well as "*Rules and Regulations and Standards of Service*" to govern each type of utility. The Commission through a process involving public hearings that also require approval from the Attorney General, the Secretary of State and the Governor makes changes in the rules.

Originally a state agency established to regulate railroad activity, the Indiana Utility Regulatory Commission has undergone great change since it was established as the Railroad Commission in the late 1800s. By 1913, the agency was given regulatory responsibility over natural gas, water, electric, telephone and transportation services, and it was re-named the Public Service Commission.

In 1987, the General Assembly changed the name of the agency once again and the PSCI became the IURC.

The Commission no longer regulates either railroads or transportation.

MISSION STATEMENT

The Commission's mission is to assure that utilities and others use adequate planning and resources for the provision of safe and reliable utility services at reasonable cost.

PROCEDURES

Utilities must follow administrative law requirements in proceedings before the Indiana Utility Regulatory Commission. Those proceedings include requests for rate changes and territorial authority.

Hearing Procedure

- The utility files a petition with the Commission which is given a Cause Number and assigned to an Administrative Law Judge and staff. A Commissioner may also be assigned.
- A pre-hearing conference is held to establish a schedule for the submittal of evidence both for and against the utility's petition.
- The utility pre-files its written case-in-chief, which contains evidence in support of its proposal.
- Other parties, including the Office of the Utility Consumer Counselor (OUCC), file their cases-in-chief, which contain evidence in support of their positions. The OUCC is a separate state agency whose responsibility is to represent ratepayers in proceedings before the Commission.
- A hearing may be held in the service territory of the utility to allow customers of the utility to express their opinions concerning the utility's petition.
- The utility and all parties to the case present their testimony, including expert testimony, in a public hearing at which expert witnesses may be cross-examined.
- The utility may present rebuttal testimony after all other evidence in the case is heard.
- In most cases, parties to the case file proposed Orders with the Administrative Law Judge.
- The Administrative Law Judge submits a proposed Order for review by the Commissioners.
- The Commission issues a decision on the proposed Order, either directing modifications, approving or rejecting the utility's original proposal. These decisions are made at Commission conferences.

Commission conferences are generally held each Wednesday at 1:30 p.m. EST in Room E-306 in the Indiana Government Center South.

Indiana Utility Regulatory Commission

CHAIRMAN WILLIAM D. MCCARTY

William D. McCarty was appointed chairman of the Indiana Utility Regulatory Commission on June 23, 1997, by Governor Frank O'Bannon. Chairman McCarty's term runs to March 31, 2001.

Chairman McCarty chairs a five member commission that administers the laws regulating utilities that provide electric, natural gas, telecommunications, water, or private sewer services. The Commission oversees an agency employing approximately 70 people, including a technical staff of engineers, accountants and economists; a legal staff; a staff of administrative law judges; and a pipeline safety staff that is jointly funded by the federal government and the State of Indiana.

An attorney, Chairman McCarty served for 15 years as a state senator prior to joining the Commission. He served as a member of the Senate Commerce Committee and the IURC Committee on Practice and Procedure. He held the position of assistant to the vice president for business affairs at Ball State University prior to his appointment to the Commission. In addition, he maintained a private law practice for 18 years.

Chairman McCarty received a bachelor's degree Magna cum laude from Wabash College, where he was inducted into Phi Beta Kappa. He went on to earn a master's degree in international relations from The Johns Hopkins University and a law degree from the Indiana University School of Law at Indianapolis. He has also served as an instructor of history, political science and economics at Anderson University.

COMMISSIONER DAVID E. ZIEGNER

David Ziegner was appointed to the Indiana Utility Regulatory Commission on August 25, 1990, by Governor Evan Bayh and re-appointed to a full, four-year term in December 1995. A Democrat, Mr. Ziegner has continued to serve with the Commission through June 1999.

Commissioner Ziegner is a member of the National Association of Utility Regulatory Commissioners' Committee on Electricity and is a member of the Mid-America Regulatory Conference.

Mr. Ziegner is a native Hoosier. He earned his B.A. in history and journalism from Indiana University in 1976. He gained his J.D. degree from the Indiana University School of Law in Indianapolis in 1979 and was admitted to the Indiana Bar and U.S. District Court in that same year.

As a staff attorney for the Legislative Services Agency, Mr. Ziegner developed his background in both utility and regulatory issues. As the agency's senior staff attorney, he specialized in legislative issues concerning utility reform, local measured telephone service, the citizens utility board and pollution control. Most recently, Mr. Ziegner was the General Counsel for the IURC.

Mr. Ziegner, his wife, Barbara, and their daughter, Jennifer, reside in Greenwood and are members of the Northminster Presbyterian Church. He is an avid follower of all Indiana University sports and has been a fan of the St. Louis Cardinals for over 30 years.

COMMISSIONER G. RICHARD KLEIN

G. Richard "Dick" Klein was appointed to the Indiana Utility Regulatory Commission on January 31, 1990, by Governor Evan Bayh and was reappointed on January 1, 1994 and again in 1998. A Democrat, Mr. Klein's term in office will expire January 1, 2002.

Commissioner Klein is a member of the National Association of Regulatory Utility Commissioners' Committee on Communications and a member of the Mid-America Regulatory Conference.

Before being appointed to the Commission, Mr. Klein worked as a construction electrician from 1955 to 1972, and in 1972 was elected as the Business Manager/Financial Secretary for the International Brotherhood of Electrical Workers Local 873. He also served as President of the North Central Building Trades Council and President of the Howard/Tipton County AFL-CIO Central Labor Council. He has also served in leadership capacities for the United Way, Salvation Army and several committees established by the Kokomo city administrations.

Mr. Klein and his wife Mary, live in Morgantown and have three grown children.

COMMISSIONER CAMIE J. SWANSON-HULL

Camie J. Swanson-Hull was appointed to the Indiana Utility Regulatory Commission on July 15, 1996, by Governor Evan Bayh. An Independent, Ms. Swanson-Hull's appointment expires January 1, 2000.

From 1983 to 1993, Commissioner Swanson-Hull worked as an attorney in the law firm of Rogers, Jones and Swanson-Hull, becoming partner in 1989. She subsequently served as a deputy attorney general and section chief for the Indiana Attorney General. From 1994 to her appointment, she was Director of Volunteer Services for the American Lung Association.

She is a member of the National Association of Regulatory Utility Commissioners Energy Resources and the Environment Committee; the Ad Hoc Committee on Consumer Affairs; and she is the vice-chair of the Mentoring Committee. She is a member of the Mid-America Regulatory Conference; and a member of the Advisory Council for the New Mexico State University Center for Public Utilities. She is also a member of the Advisory Council of the Board of Directors of the Electric Power Research Institute.

Commissioner Swanson-Hull earned a bachelor's degree with distinction from Indiana University in Fort Wayne, Indiana and a Juris Doctor degree from the Indiana University School of Law at Bloomington.

Ms. Swanson-Hull and her husband reside in Noblesville and have three grown sons.

COMMISSIONER JUDITH G. RIPLEY

Judith Ripley was appointed to the Indiana Utility Regulatory Commission on August 17, 1998 by Governor Frank O'Bannon. A Republican, Commissioner Ripley's term expires April 1, 2002.

A life-long resident of Indiana, Commissioner Ripley studied liberal arts and education at Indiana University and the University of Cincinnati. She received her Bachelor of Laws degree from the Indiana University School of Law in Indianapolis. Until her appointment to the IURC, Commissioner Ripley practiced law in Indianapolis. She was a past member of the Board of Governors of the Indianapolis Bar Association, an appointee to the Marion County Municipal Court Nominating Commission and presently is completing a term as Delegate to the State Bar Association.

Office of External Affairs

As Executive Director of External Affairs, Michael Leppert is the senior supervisory authority of the Commission's consumer services, media relations, and legislative efforts.

The Executive Director of External Affairs serves as the Commission's liaison to the General Assembly and works with the Commission's legislative team to monitor, track, and analyze utility matters before the state legislature. The Executive Director also helps elected officials with utilityrelated constituent matters.

In addition, Mr. Leppert has served on the Board of Directors of the *Coalition to Keep Indiana Warm* since its inception. This not-for-profit organization, a partnership of utility, community, and government representatives, strives to provide heat to low-income Hoosiers.

The Office of External Affairs is comprised of the Commission's Consumer Affairs and Public Information Divisions. The Commission's Consumer Affairs Division mediates disputes between utilities and consumers and deals with consumer education issues. The Public Information Division provides information to various groups about Commission decisions and utility regulation.

Detailed descriptions of these divisions are found later in this section.

Office of the Secretary

Director of Operations Joseph Sutherland is the senior supervisory authority over all aspects of the internal operations of the Commission. The Director of Operations reports to the Commissioners, manages ancillary functions such as human resources and data processing, and all Commission financial affairs including the agency's budget. The Commission, the Office of Utility Consumer Counselor and certain other costs related to utility regulation are funded by fees paid by utilities.

The Director of Operations also serves as the Commission's Executive Secretary, supervising the administrative functions associated with the Commission, such as preparing agendas for the Commission's conferences, weekly dockets and minutes of the Commission meetings.

The Director's immediate staff performs several additional functions including daily accounting, tasks, purchasing, records maintenance, personnel management arranging field hearing sites, and performing special projects. The staff also receives and file stamps all documents filed with the Commission including petitions and evidence filed in ongoing cases.

In 1999, the Office of the Secretary was reorganized to include the Commission's Court Reporting, Data Processing, Human Resources, and Pipeline Safety Divisons. Descriptions of these Commission operations are found later in this report.

An outline of the Commission's budget is found in the Reports Section.

Administrative Law Judges

Chief Judge Clayton Miller oversees a staff of five attorneys who perform the duties of Administrative Law Judges for the Commission. All petitions filed with the Commission are assigned to a specific judge who oversees the entire process until a final order is issued.

The law judges handle procedural matters for each case, and they preside over hearings that are conducted in a manner similar to a courtroom proceeding. After the hearings are concluded, the presiding judge considers all the evidence in the record of the case and writes a proposed order containing the judges' recommendation for Commission action. The proposed order is then submitted to the Commissioners for their consideration in making a final decision on the case.

The judges act as legal advisors to the Commissioners by interpreting and applying the legal principles established by Indiana and federal statutes, as well as established case law.

The judges generally are responsible for a caseload of about 40 separate cases at any given time. General Administrative Orders in 1995 direct the Commission to rule on most petitions within 10 months of the filing of the petitioner's case-inchief.

Because of the highly technical nature of many cases, the judges rely on the Commission's technical staff for help in analyzing accounting, engineering and matters of economic impact.

General Counsel

General Counsel Nikki Shoultz and Assistant General Counsel Kristina Kern Wheeler conduct research and analyze legal questions for the Commissioners and staff. They act as the legal representatives of the Commission to the public, and answer questions from the public about Commission jurisdiction, procedure and statutory interpretation. They are also the Commission's legal representatives to other state agencies.

As part of the Commission's legislative team, the attorneys monitor and analyze bills that would affect the Commission and the utility industry. As the liaison to the Attorney General, the attorneys work with that agency on appeals of Commission Orders in the courts as well as other litigation involving the Commission.

As the division responsible for agency rulemakings, the General Counsel drafts final versions of rules, presides over public hearings and follows the rules through the statutory process.

The General Counsel works closely with the Consumer Affairs Division to resolve customer complaints involving legal issues. The division also negotiates and monitors agency contracts with third parties for equipment and services, and works with counsel from other state commissions, federal agencies, and the National Association of Regulatory Utility Commissioners to track a wide range of national utility and regulatory issues.

Director of Utilities

Director of Utilities Robert Glazier supervises the Commission's Technical Staff, which includes the Energy Policy, Engineering, and Rates Divisions.

The Technical Staff advises Commissioners and Administrative Law Judges on technical matters in cases filed before the Commission and, in selected cases, presents testimony during administrative law proceedings.

The Technical Staff prepares comments for the Commission on proposed rulemakings and other matters being considered by the Federal Energy Regulatory Commission and the Securities and Exchange Commission. The Technical Staff prepares various documents including reports to the General Assembly's Regulatory Flexibility Committee regarding the energy industry. Those reports contain an annual industry overview regarding potential legislative changes needed for the industries.

The Director of Utilities supervises the activities of the State Utility Forecasting Group at Purdue University as well as coordinating Technical Staff input on rulemakings initiated by the Office of General Counsel.

The Technical Staff also contributes to the preparation of the budget and reviews legislation affecting utility regulation.

Telecommunications

Sandy Ibaugh oversees the Telecommunications Division, which was created in 1996 in response to the passage of the Telecommunications Act of 1996 (TA-96) - federal legislation aimed at opening the local exchange industry to competition.

Under the federal act, the Commission has reviewed and approved competitive interconnection agreement filings, and acted as arbitrator and/or mediator to resolve interconnection disputes. Also, as a result of the federal act, other filings submitted to the Commission by the telecommunications industry has dramatically increased as companies seek to either enter the local exchange service field, the long-distance service market, or expand their service offerings.

Ms. Ibaugh and Assistant Director Stan Sallier supervise a team of analysts devoted solely to telecommunications issues. Staff assignments include the preparation of reports regarding the state's telecommunications industry to the General Assembly's Regulatory Flexibility Committee and involvement in proceedings before the Federal Communications Commission.

Since its formation, the Division has provided technical assistance on cases regarding the interconnection of incumbent local exchange companies to new competitors, certificates of territorial authority for competitive providers of local exchange and longdistance services, wholesale service tariffs, universal service issues, as well as other state specific matters.

Consumer Affairs

Consumer Affairs Director Faith Goff mediates disputes between utilities and consumers and deals with consumer education issues.

The division reviews and revises the *"Rules, Regulations and Standards of Service"* for the Indiana utilities. These rules must be followed by the utilities when dealing with their customers.

The division uses information gathered in the complaint handling process to alert the Commission to any consumer problems. If the office discovers a problem developing, it may request an investigation be conducted by the IURC or it may suggest to the utility's customers that they circulate a petition requesting a Commission investigation.

Consumer Affairs administers the Commission's rules on extended area telephone service (EAS) and other calling options. EAS allows telephone customers in one exchange to call customers in another without being assessed a toll charge.

The Consumer Affairs Division also attends Commission field hearings to answer any individual consumer questions or complaints that may arise during the hearing.

A listing of complaints for the fiscal year is found in the Reports Section.

Public Information

Public Information Director Ryan Soultz provides information to various groups both inside and outside the Commission. He is responsible for informing the media, both general news and industry trade publications, about Commission actions and utility regulation.

The Public Information Division is responsible for the oversight of the agency's internet website. The home page provides daily information regarding hearings before the Commission and updates for actions taken by the agency. The page contains bill information for residential customers, complaint information and descriptions of the Commission's duties.

The Public Information staff frequently provides information related to Commission actions and utility operations to utility consultants, financial analysts and individual members of the public.

The division issues news releases related to decisions made at Commission conferences, publishes yearly comparisons of residential electric and natural gas bills, and assists the media at all proceedings conducted by the Commission.

As the news source for the Commission, the division reviews statewide and national publications for utility-related news and publishes a daily intra-agency electronic newspaper.

Court Reporting

Chief Reporter Lynda Ruble and Reporter Amy Tokash attend and report all utility hearings as well as Commission conferences and field hearings held throughout the state.

The reporters prepare the official written transcripts of these hearings and Commission conferences upon request.

In July 1995, the division acquired Computer Aided Transcription stenography machines, which enable the reporters to produce transcripts in a more expeditious manner by providing transcripts within 24 hours of request.

The division is also responsible, upon request, for preparing the detailed Record of Proceedings for the Indiana Court of Appeals. This process encompasses not only preparing the official transcript from the hearing(s) conducted in a cause, but also entails the preparation and inclusion of all exhibits identified and offered into evidence during the hearings. It also includes the preparation and inclusion of all pleadings within the cause.

Human Resources

Human Resources Coordinator Ja-Deen Johnson 's primary functions include the enforcement of all federal and state regulations and policies, recruitment, training and development, labor relations issues, and all aspects of employee personnel management, including an agency evaluation program, compensation and benefits.

The Human Resources Coordinator also implements personnel policies, methods, procedures and standards for the Commission and maintains all Commission personnel files.

Pipeline Safety

Pipeline Safety Division Director Larry Nisley administers federal and state pipeline safety standards that apply to the natural gas industry. These standards apply to all gas operators in Indiana regardless of whether they have withdrawn from the Commission's economic jurisdiction.

Pipeline Safety Engineers enforce the minimum safety standards established by the U.S. Department of Transportation as they apply to the design, installation, inspection, testing, construction, extension, operation, replacement, and maintenance of the pipeline facilities of all gas pipeline operators.

The division is funded jointly by the Commission and the U.S. Department of Transportation.

The division monitors the Federal Department of Transportation's Anti-Drug program for gas operators within Indiana. Additionally, the division regularly sponsors or participates in various gas safety seminars each year. Pipeline safety engineers work closely with operators of small gas systems (municipal utilities and master meters) to help them operate a safe and efficient gas system.

Pipeline safety engineers are required to pass a series of eight courses given by the Transportation Safety Institute in Oklahoma City within three years of being hired.

Additional information pertaining to Pipeline Safety is found in the Reports Section.

Energy Policy

Energy Policy Director Morgan "Bob" Pauley oversees the Energy Policy Division, which evaluates actions by several federal agencies. The division also evaluates proposed rulings and prepares responses to the Federal Energy Regulatory Commission.

During this fiscal year, the division advised the Commission on competition issues in the gas and electric industries and monitored the activity of the federal government and other state governments to introduce competition into the energy industries. The division also provided advice on the issues of cost of capital, fair rate of return, fair value rate base, company financing, alternative ratemaking plans, Demand Side Management and Integrated Resource Plans.

To monitor federal, regional and state regulatory issues and trends, members of the division belong to various professional organizations, as well as the National Association of Regulatory Commissioners.

The division assists in preparing the State Utility Forecasting Group's studies on the future requirements for electric power. The division assisted in the writing of the Commission's 1999 report to the Regulatory Flexibility Committee of the Indiana General Assembly related to the energy industry.

Engineering

Director of Engineering Jerry Webb oversees the Engineering Division, which advises the Commission on technical matters in the electric, gas, water, and waste-water industries. Cost of service studies, rate design, utility plant in service, depreciation practices, reliability and expansion plans are analyzed.

The division makes recommendations to the Commission regarding 30-day filings, which are requests from utilities for approval of new rates, changes to non-recurring charges, altered rules and regulations or changes in periodic trackers. This process is designed to allow these types of requests to be reviewed and approved by the Commission in a more expeditious and less costly manner than a formally docketed case. The division staff works closely with utilities and other interested stakeholders to ensure the requests conform to the Commission's objectives.

The division ensures tariffs properly recover Commission approved revenue requirements and is the custodian of all tariffs. The division assists the Consumer Affairs Division with billing matters and service complaints that sometimes require field investigations. The division also maintains territorial service maps for electric utilities, and compiles yearly comparisons of residential utility bills, which can be found in the Reports Section. Engineering staff also serve on regional and national regulatory groups to further the goals of regulation and to keep abreast of issues. Mr. Webb is a past President of the National Conference of **Regulatory Utility Commission** Engineers.

Rates

Under the supervision of Rates Director Michael Gallagher, the Rates Division assists the Commissioners and Administrative Law Judges by analyzing pre-filed testimony and exhibits, attending evidentiary hearings, preparing questions for witnesses, and compiling data for Commission Orders. The Rates Division also conducts examinations of financial information for fuel and gas cost adjustments. In selected cases, division staff provides testimony in proceedings before the Commission.

This Division maintains the Commission's collection of annual reports from about 375 utilities. Certain utilities, such as resellers of interexchange services, WATS, radio common carriers and cellular telephone companies are not required to file annual reports due to the Commission's deregulation or the withdrawal of utilities from Commission jurisdiction. The Division conducts periodic reviews of all publicly-, municipally- and cooperatively-owned utilities with more than 5,000 customers. This review of about 110 utilities ensures that the rates and charges of the utilities subject to this review are reasonable and sufficient.

The division calculates the public utility fee billing rate, which is based upon the Commission's upcoming budget and the intrastate operating revenue of about 800 investor-owned, not-for-profit and cooperative utilities. A calculation of the 1998-99 public utility fee billing rate and a listing of each utility's contribution follows in the Reports Section.

The Division assisted in the Commission's 1999 Telecommunications and Energy Reports to the General Assembly's Regulatory Flexibility Committee.

State Utility Forecasting Group

F. T. Sparrow, Director

The State Utility Forecasting Group, SUFG, was established by state law in 1985 to provide the Commission with an impartial projection of the future growth of electric use in the state. The SUFG's offices are located at Purdue University.

The Commission released the most recent SUFG report on December 18, 1996. The study predicted that with no change to current regulation, "real" electricity prices, or those adjusted for inflation, will decline in Indiana until the end of the century but increased rates are expected beyond the year 2000. The SUFG is expected to issue its most recent report in late 1999.

Should the electricity industry be opened to competition and consumers be allowed to choose their supplier, the study predicts that the decreases would be even greater; however, the price advantage would disappear in 10 years and prices would begin to climb.

The study predicted that electricity sales will increase annually by 2.4 percent in the commercial sector, by 2.1 percent in the industrial sector and 1.4 percent in the residential sector for an overall average of 2 percent per year.

The SUFG also provides information for the General Assembly's Regulatory Flexibility Committee and testifies in certificates of need proceedings before the Commission.

Commission Budget 19
Significant Decisions, Issues and Actions
Water and Sewer
Electric
Natural Gas
Telecommunications
Year 2000 Challenge
Utility Rate Changes
Consumer Affairs
Residential Bill Comparisons
Telephone
Electricity 35-37
Electric Generation
Natural Gas
Water
Pipeline Safety
Public Utility Fee
Fee Billing
Organizational Chart

BUDGET Fiscal Year 1998-99

	<u>Appropriations</u>	Expenditures
Personal Services	3,885,822	3,441,614
Services other than personal	208,078	234,854
Services by contract	1,293,398	1,062,565
Material, supplies, & parts	43,579	32,010
Equipment	220,895	174,521
Grants, subsidies, awards	1,171	15,000
In-state travel	23,204	19,175
Out-of-state travel	98,700	74,577
TOTALS	5,774,847	5,054,316

The IURC is funded solely by utility fees. The total amount of fees billed to Indiana utilities in the 1998-99 fiscal year was \$8,762,523. These fees provide funds for the Commission's budget, the budgets of the Office of the Utility Consumer Counselor, the Utility Regulatory Nominating Committee and other utility regulatory functions. The utility fee paid by each public utility is calculated by applying the fee billing rate of 0.001000728 to gross intra-state operating revenues of that utility.

CALCULATIONS OF PUBLIC UTILITY FEE

	<u>99-00 Budget</u>	98-99 Reversions		
Public Utility Account	\$ 5,829,787 (1)	\$ 742,253 (2)		
Utility Consumer Counselor	3,747,443	684,264		
Legislative Study Committees	350,000	0		
Expert Witness Fund	736,250	293,463		
Contingency Fund	250,000	250,000		
Nominating Fund	<u>5,000</u>	<u>4,552</u>		
Totals	\$10,918,480	\$(1,974,532)		
Billable Portion (1) plus (2) equals (3))	\$8,943,948		
Intra-State Revenues				
Electric Utilities		\$ 3,978,323,853		
Cooperatives		510,151,836		
Gas Utilities		1,159,669,535		
Telecommunications Utilities		2,658,115,452		
Private Rural Sewage Utilities		16,472,069		
Water Utilities		209,076,415		
Total		\$8,531,809,159		
Public Utility Fee Billing Rate (3) divi	0.0010007			

Indiana Utility Regulatory Commission 19 Arranged chronologically by type of utility

WATER AND SEWER

UNITED WATER RATES CHANGE Cause Nos. 41406, 41407 July 8, 1998

The Commission approved a joint settlement agreement from United Water West Lafayette Inc., United Water Indiana Inc., and the Office of Utility Consumer Counselor to increase the utility's water rates. Under the terms of the agreement United Water is authorized to increase the rates for its West Lafayette Operations by 16.07 percent, its Warsaw Operations by 16.93 percent, its Mooresville Operations by 29.17 percent, and its Winchester Operations by 9.68 percent.

United Water had originally sought to increase its West Lafayette rates by 25 percent, its Warsaw rates by 23.17 percent, its Mooresville rates by 37.15 percent, and its Winchester rates by 24.36 percent.

MAPLETURN UTILITIES RATES DECREASED Cause No. 41194 July 8, 1998

The Commission approved an agreement from Mapleturn Utilities and the Office of Utility Consumer Counselor to decrease the not-for-profit utility's rates. As a result of the agreement, Mapleturn immediately reduced the rates it charges for sewer service by 10 percent.

DALECARLIA UTILITIES ASSIGNED TO FAIRWAYS ASSOCIATION Cause No. 41126 July 8, 1998

The Commission voted unanimously to assign Dalecarlia Utilities' indeterminate permit and certificate of territorial authority to the Fairways Association, Inc., a neighborhood association in the Dalecarlia service territory.

The Commission's action is part of an investigation into the operations and management of Dalecarlia Utilities initiated by the Office of Utility Consumer Counselor.

CITY OF LAFAYETTE WATER RATES INCREASE Cause No. 41116 August 5, 1998

The Commission approved a request from the City of Lafayette to increase the rates charged by the city for water service. Under a new rate schedule approved by the Commission, water rates will increase by 30 percent across-the-board.

Lafayette requested the increase the finance improvements to its water system.

CLINTON TOWNSHIP WATER RATES INCREASE Cause No. 40945 August 12, 1998

The Commission approved a request from the Clinton Township Water Company and the Office of Utility Consumer Counselor authorizing the utility to increase its rates by 10.77 percent across-the-board. Clinton Township requested the additional revenue to finance its capital improvement plan.

WEDGEWOOD PARK WATER RATES INCREASE Cause No. 40910-U August 12, 1998

The Commission approved a settlement agreement submitted by the Wedgewood Park Water Company and the Office of Utility Consumer Counselor authorizing the utility to increase its water rates by 37.23 percent.

BRIARWOOD UTILITIES TRANSFERRED Cause No. 41261 October 14, 1998

The Commission approved the transfer of control of Briarwood Utilities to the Monroe County Regional Sewer District. Once the transfer is complete, customers of the former Briarwood system will be charged the same rates as those charged by the Monroe County Regional Sewer District.

WATER AND SEWER

RIVERSIDE WATER RATES INCREASE Cause No. 40974-U November 18, 1998

The Commission approved a request from the Riverside Water Company to increase its rates by 23.53 percent across-the-board.

The rate increase was the first change in rates for the utility since 1990.

WATSON RURUAL WATER RATES INCREASE Cause No. 41057 November 25, 1998

The Commission authorized the Watson Rural Water Company to increase its rates by 99.9 percent across-the-board as part of a comprehensive capital improvement plan for the utility.

INDIANA-AMERICAN ACQUIRES FARMERSBURG MUNICIPAL Cause No. 41290 December 2, 1998

The Commission approved the transfer of the Farmersburg municipal water utility to the Indiana-American Water Company, Inc.

As a result of the transfer, Indiana-American will apply the rates approved for its Wabash Valley Operations to the Farmersburg system.

EDWARDSVILLE WATER RATES INCREASE Cause No. 41201 December 9, 1998

The Commission approved a request from the Edwardsville Water Company and the Office of Utility Consumer Counselor authorizing the utility to increase its rates by 16.9 percent acrossthe-board.

The utility requested the additional revenue to finance improvements to its system.

TOWN OF FILLMORE ESTABLISHES WATER UTILITY Cause No. 41339 December 22, 1998

The Commission approved request from the town of Fillmore to issue waterworks bonds and to establish a schedule of rates and charges for its new water utility, the Fillmore Municipal Water Utility.

The Fillmore Municipal Water Utility will purchase its water wholesale from Greencastle and then resell to its customers.

RAMSEY WATER RATES INCREASE Cause No. 41202 December 22, 1999

The Commission authorized the Ramsey Water Company to increase its rates by 35.7 percent across-the-board. The utility will use the additional revenue to finance improvements to its system.

The rate increase was approved for an interim period until the utility conducts a more recent cost-of-service study.

NORTHWEST INDIANA ACQUIRES PEOPLE'S WATER Cause No. 41322 February 3, 1999

The Commission approved the sale of People's Water Company to the Northwest Indiana Water Company.

The People's Water Company provided water utility service to approximately 800 customers in the Black Oak neighborhood of Gary. Northwest Indiana Water provides water service to approximately 62,000 customers in parts of Lake and Porter County, including the city of Gary.

WATER AND SEWER

OUCC ORDERED TO FIND OPERATOR FOR SHADED ACRES WATER CO. Cause No. 39600 February 10, 1999

The Commission order the Office of Utility Consumer Counselor to locate an interim operator for the Shaded Acres Water Company.

The utility had its rights and privileges as an Indiana corporation revoked in 1997 for failing to meet the filing requirements of the Secretary of State's office.

DIRECTIVES ISSUED TO UTILITY CENTER Cause Nos. 41187 February 25, 1999

The Commission, after investigating the operations and management of Utility Center, Inc., since June 1998, ordered the utility to comply with the following mandates:

- maintain its interconnection with the City of Fort Wayne's water system;
- develop and file long-term master plans for its water and sewer systems by April 1;
- file monthly progress reports on water system improvements and sewer system improvements;
- file monthly reports for iron content in its water system;
- file a monthly report of customer complaints;
- receive outside training for responding to customer service inquiries; and,
- set forth a written policy for handling customer service issues.

The Commission has continued to closely monitor the operations of Utility Center and its successor AquaSource, Inc.

BEDFORD WATER RATES INCREASE Cause No. 40517 March 22, 1999

The Commission approved a settlement from the City of Bedford and the Office of Utility Consumer Counselor for a two-step rate increase in the city's water rates.

Under the terms of the agreement, Bedford will immediately be allowed to implement a 23.33 percent increase in its water rates as Step One. Under Step Two, the city will increase its water rates by an additional 22.99 percent after it completes capital improvements to its water system.

SOUTH HAVEN RATE INCREASE DENIED, INVESTIGATION INITIATED Cause Nos. 40886 & 41410 March 22, 1999

The Commission denied a petition from South Haven Sewer Works, Inc., to increase its rates by 32.23 percent and subsequently initiated an investigation into utility's management practices.

The Commission cited the following incidents that have lead to its investigation of South Haven:

- use of personnel to perform non-utility functions;
- its customer service record;
- its misallocation of expenses; and,
- its treatment of industrial waste without an appropriate rate structure.

EMERGENCY RATE INCREASE APPROVED FOR PAOLI Cause No. 41405 April 14, 1999

The Commission approved a joint request from the town of Paoli and the Office of Utility Consumer Counselor authorizing the municipal water utility to immediately increase its rates by 24 percent on an interim, emergency basis.

WATER AND SEWER

AMERICAN SUBURBAN RATES INCREASE Cause No. 41254 April 14, 1999

The Commission approved a joint settlement agreement submitted by the Office of Utility Consumer Counselor and American Suburban Utilities, Inc. Under the terms of the agreement, American Suburban is authorized to increase its rates through two phases.

American Suburban is authorized to increase its sewer rates by 87.12 percent as the first step of the rate change. Under the second phase, American Suburban sewer rates may be increased by an additional 74.8 percent after March 31, 2000.

The utility had petitioned the Commission for authority to increase its rates initially by 114.93 percent with an additional 49.7 percent increase to follow.

INDIANA-AMERICAN ACQUIRES WATSON RURAL WATER Cause No. 41383 April 21, 1999

The Commission approved the acquisition of Watson Rural Water Company by Indiana-American Water Company. Indiana-American will apply the rates for its Southern Indiana operations to its newly acquired system in Cementville.

As a result of the transfer, the monthly rates for residential customers on the Cementville system will decrease by nearly 20 percent.

FAIRWAYS WATER, LAKE DALECARLIA WASTE DISTRICTS APPROVED; DALECARLIA INVESTIGATION COMPLETED Cause No. 41126 May 26, 1999

The Commission completed its investigation of Dalecarlia Utilities, Inc., and approved a purchase agreement that permanently transferred Dalecarlia's water utility to the Fairways Regional Water District and its sewer utility to the Lake Dalecarlia Regional Waster District.

WASHINGTON TOWNSHIP WATER RATES INCREASE; UTILITY IMPROVEMENTS TO BENEFIT MONROE, MORGAN COUNTIES Cause No. 41411 June 16, 1999

The Commission authorized the Washington Township Water Corporation of Monroe and Morgan Counties to increase its utility rates by 37.31 percent across-the-board. The Commission's order also allows the water utility to finance capital improvements to its system.

Washington Township originally requested a 51 percent rate increase.

CHANDLER WATER RATES INCREASE Cause No. 41124 June 16, 1999

The Commission approved an agreement between the Chandler Municipal Waterworks and the Office of Utility Consumer Counselor to increase water rates by 25.9 percent across-theboard to finance an improvement project.

The original request called for an increase of 34 percent.

ELECTRIC

COMMISSION RELEASES ANNUAL ELECTRIC BILL SURVEY July 1998

The Commission released its annual comparison of residential electric rates for utilities under its jurisdiction. The survey showed that the average monthly residential electric bill decreased for the fourth straight year. The survey showed that rates decreased by \$0.05, down to \$64.77, for 1,000 kWh.

According to the survey, the most expensive residential rates are charged by the Northern Indiana Public Service Company, and the least expensive rates are charged by Centerville Municipal Electric.

JACKSON COUNTY REMC RATES INCREASE Cause No. 41092 July 15, 1998

The Commission approved a request from the Jackson County Rural Electric Membership Corporation that it be allowed to increase its rates. The Commission granted Jackson County REMC authority to increase its rates by 10.17 percent. The utility had requested a 10.6 percent rate increase.

ANDERSON ELECTRIC RATES INCREASE Cause No. 41140 August 19, 1998

The Commission approved a joint agreement submitted by Anderson Municipal Light & Power and the Office of Utility Consumer Counselor.

Under the terms of the approved agreement, Anderson Municipal Light & Power was given authority to raise its rates by 3.55 percent.

NEGOTIATING TEAM APPOINTED IN AEP/CSW MERGER PROCEEDING Cause No. 41210 September 2, 1998

The Commission appointed a negotiating team charged with attempting to negotiate a settlement of the issues being investigated related to the merger of American Electric Power and Central and South West Corporation.

The Commission initiated an investigation into the merger of AEP and CSW on June 29, 1998.

BARGERSVILLE ELECTRIC RATES INCREASE Cause No. 41174 December 16, 1998

The Commission approved an agreement jointly submitted by the town of Bargersville and the Office of Utility Consumer Counselor regarding the town's electric rates.

The settlement allows Bargersville to increase the rates charged by its municipal electric utility by 1.5 percent.

IURC INITIATES INVESTIGATION INTO FAC PROCEEDINGS Cause No. 41363 January 20, 1999

The Commission initiated a generic investigation into fuel cost adjustment charge proceedings to determine if the existing FAC procedures are sufficient to define the appropriate treatments of wholesale power transactions.

The impetus of the investigation was the spiking of purchase power prices on the spot market during June 1998.

AES GRANTED AUTHORITY TO BUILD MERCHANT PLANT Cause No. 41361 March 11, 1999

The Commission approved a request from AES Greenfield LLC, an affiliate company of AES Corporation, to build and operate a gas-fired combustion turbine peaking plant in southern Indiana. The power produced by the AES plant will be sold only on the wholesale market.

The generating capacity of the approved plant is 400 MW.

ELECTRIC

SIGECO COGENERATION PLANT APPROVED Cause No. 41286 March 24, 1999

The Commission approved a plan from Southern Indiana Gas & Electric Company to begin construction of a cogeneration plant. SIGECO plans to sell steam generated by the coal-powered plant to GE Plastics in Mount Vernon, Indiana.

The estimated generating capacity of the plant is 42 MW of electric power.

SETTLEMENT APPROVED IN AEP COOK CASE Cause No. 38702-FAC 40-S1 March 30, 1999

The Commission approved a settlement agreement jointly submitted by AEP, the Office of Utility Consumer Counselor, the Citizens Action Coalition, and Indiana Consumers for Fair Utility Rates related to the D.C. Cook Nuclear Power Plant outage.

The settlement resulted in a \$55 million credit to AEP's Indiana customers for the months of July, August, and September 1999.

IPL PLANT APPROVED Cause No. 41337 April 7, 1999

The Commission approved a settlement agreement submitted by Indianapolis Power & Light, the Office of Utility Consumer Counselor, the Citizens' Action Coalition, and IPL Industrial Group related to the utility's plans to operate additional combustion turbines to meet peak power demands.

The new turbines have an estimated generating capacity of 200 MW.

DUKE AUTHORIZED TO BUILD MERCHANT PLANT IN VERMILLION COUNTY Cause No. 41388 April 7, 1999

The Commission approved a request from Duke Energy Vermillion LLC, an affiliate of Duke Energy Corporation, to build and operate a gas-fired merchant plant in Vermillion County. The power produced by the Duke plant will be sold only on the wholesale market.

The generating capacity of the approved plant is 640 MW.

AEP/CSW MERGER SETTLEMENT APPROVED Cause No. 41210 April 26, 1999

The Commission approved a settlement agreement negotiated by the Commission's negotiating team and representatives of AEP and CSW related to the merger of the two electric utilities.

Under the terms of the agreement, AEP's Indiana customers are projected to receive \$66.2 million in credits over an eight-year period. AEP also agreed to establish performance standards aimed at improving customer service and system reliability. In exchange, the Commission pledged not to oppose the merger before federal regulators.

MIDWEST ISO TO HEADQUARTER IN INDIANA June 1999

The Midwest Independent System Operator (MISO) Board of Directors selected Indiana for the organization's headquarters. The MISO anticipates it will employ about 150-175 people in high-technology jobs.

The MISO expects to be operational in the last half of 2000.

NATURAL GAS

SIGECO-MIDWESTERN GAS TRANSMISSION PROCEEDING STAYED Cause No. 41197 January 27, 1999

The Commission, voting 4-1, denied a motion from Midwestern Gas Transmission Co. to dismiss a case involving the transportation of natural gas to a new industrial consumer. SIGECO petitioned the Commission to issue a "cease and desist" order prohibiting Midwestern Gas Transmission from offering gas distribution service in Indiana.

The Commission decided to deny Midwestern's motion and stay its proceeding related to this issue while the question of federal preemption of state law and authority is pending before "proper reviewing authorities."

NATURAL GAS SURVEY RELEASE February 1999

The Commission released its annual comparison of residential gas rates for the 24 gas utilities under its jurisdiction. The survey shows that residential gas bills are lower for most Hoosiers this year compared to last year.

According to the survey, average bills for residential customers of Indiana's four largest natural gas utilities are lower than they were in 1998. The decline in natural gas rates is consistent with those nationwide due lower than forecast natural gas demand.

NISOURCE BIDS FOR COLUMBIA ENERGY April-June 1999

NiSource, the parent company of Northern Indiana Public Service Company, has offered to acquire Columbia Energy Group, a Virginia-based energy services company providing service to customers in 34 states and the District of Columbia.

To date, NiSource has offered \$68 per share, \$5.7 billion, to purchase Columbia Energy.

OUCC-LAWRENCEBURG SETTLEMENT APPROVED; RATES STAY THE SAME Cause No. 41377 May 12, 1999

The Commission approved an agreement jointly submitted by the Office of Utility Consumer Counselor and Lawrenceburg Natural Gas Company that allows the utility to increase its operating revenue without changing its rates.

Lawrenceburg had initially sought a 2.5 percent rate increase.

NIPSCO CHOICE EXPANDED June 11, 1999

The NIPSCO "Choice" program was expanded to encompass NIPSCO's entire service territory, making choice of gas supplier available to all of the utility's natural gas customers. Of NIPSCO's eligible customers, 4 percent of residential customers and 21 percent of industrial and commercial customers were participating in the pilot program.

The following gas marketers are participating qualified suppliers in the program: NESI Integrated Energy Resources Inc. (a NIPSCO affiliate); NICOR Energy, LLC; Volunteer Energy Corporation, and Columbia Energy Services Corporation.

NIPSCO and its affiliate NESI serve 87 percent of residential customers and the majority of commercial customers in the program.

IEI, SIGCORP SEEK COMMISSION APPROVAL OF MERGER Cause No. 41465 June 17, 1999

Indiana Energy, Inc., the parent company of Indiana Gas Company, Inc., and SIGCORP, the parent company of Southern Indiana Gas & Electric Company (SIGECO) filed a joint petition seeking the Commission's approval of their proposed merger.

Under the terms of the proposed merger, IEI and SIGCORP would merge to form a new utility holding company, Vectren. Indiana Gas and SIGECO will be subsidiaries of Vectren and continue to operate under their current names.

ALTERNATIVE TELEPHONE SERVICES INVESTIGATION Cause No. 41242 August 19, 1998

The Commission initiated an investigation into alternative, competitive telephone services that offer services similar to extended area service.

Recently, new alternative telecommunications companies have been providing the expansion of flat-rated calling areas on a competitive basis.

The Commission voted that it is in the public interest to explore the appropriateness of the provision of these alternative, competitive forms of EAS, and to explore feasible forms of wholesale compensation between telecommunications carriers.

COMMISSION REVIEWS AMERITECH-SBC MERGER Cause No. 41255 September 2, 1998

The Commission initiated a proceeding to gather information related to the proposed merger of Ameritech Corporation and SBC Communications. The Commission initiated the investigation to provide an Indiana-specific perspective to Federal Communications Commission related to the merger.

In May 1998, Ameritech, the parent company of Ameritech Indiana, announced that it had agreed to merge with Texas-based SBC.

LAPAZ TELEPHONE COMPLAINT DISMISSED; EAS RULES REVIEWED Cause No. 41127 September 29, 1998

The Commission dismissed a complaint brought by ten ratepayers of Sprint/United Telephone Company related to the implementation of an 1996 Extended Area Service order which expanded the LaPaz/Lakeville exchange's local calling area to include South Bend.

The complaint alleged that signatures were forged on the initial petition and that there were flaws in the balloting process. As a result of this proceeding, the Commission initiated a rulemaking to consider amending the current EAS rules.

COMMISSION HAS QUESTIONS ABOUT AMERITECH-SBC MERGER Cause No. 41255 September 30, 1998

The Commission directed Ameritech Indiana to provide details about the expected impact on Indiana of its proposed merger with SBC Communications. The Commission believes that the merger could have a direct effect on Ameritech Indiana customers, telephone competition in Indiana, employment levels, and quality of service.

The Commission will use the information gathered related to the merger to provide the Federal Communications Commission with its perspective and recommendations related to the merger.

Indiana Utility Regulatory Commission

GENERAL PRIINCIPLES ISSUED FOR IMPLEMENTING TA-96 Cause No. 40785 October 28, 1998

The Commission established guidelines for Indiana incumbent local telephone companies to bring their retail rates and costs into compliance with the federal Telecommunications Act of 1996.

The order establishes "subsidy tests" necessary to implement Section 254(k) of TA-96. The subsidy tests require that a service subject to competition cannot be subsidized by a service that is not competitive.

The issues involved with the fair and reasonable rebalancing of rates are:

- confiscation claims and liability;
- prohibited subsidization between customer groups;
- services included in the definition of universal service; and,
- a determination of joint and common costs of the telecommunications network and their allocation to service groups and services.

The Commission also adopted TA-96's definition of universal service. In effect, universal service is basic local service and access to a variety of intrastate, end-user services.

Finally, any company seeking to rebalance its rates must submit cost studies that place each service into one of three service groups:

- intrastate regulated services included in the definition of universal service;
- intrastate regulated services not included in the definition of universal service; and,
- intrastate non-regulated services not included in the definition of universal service.

SLAMMING, CRAMMING RULES ISSUED November 12, 1998

The Commission issued and approved its final rules related to telephone slamming and cramming, giving Indiana telephone customers a procedure to dispute incidents of slamming and/or cramming.

The rules, promulgated in accordance with House Enrolled Act 1297 (1998) which made slamming and cramming illegal in Indiana, protect consumers from financial responsibility for any charges resulting from a company billing a customer without consent.

AT&T GRANTED AUTHORITY TO SET ITS OWN LOCAL CALLING SCOPE Cause No. 41077 November 12, 1998

The Commission lifted the interim calling scope restriction that was placed on AT&T when it received its Certificate of Territorial Authority to operate as a facilities-based provider of local telephone service.

Under the interim restriction, AT&T's local calling scope was limited to the incumbent local telephone company's current calling scope.

COMMISSION REVIEWS GTE-BELL ATLANTIC MERGER Cause No. 41332 November 18, 1998

The Commission initiated proceedings to gather Indiana-specific information related to the proposed merger of GTE Corp. and Bell Atlantic Corp. The companies announced their intent to merge in July 1998.

The investigation was initiated by the Commission to determine if the merger would be in the public interest and its possible impact on the state of telephone competition, quality of service, and rates in Indiana.

ACCESS RATE REFORM ADDRESSED Cause No. 40785 December 9, 1998

The Commission determined that incumbent local telephone companies should continue the practice of "mirroring" FCC established access rate structures. While the Commission determined that the ILECs should continue to mirror the access rate structure, access rate levels will be determined as part of comprehensive company-specific rate rebalancing from cost studies filed with the Commission.

In order for reforms to access carrier rate charge levels to be implemented, each ILEC must conduct cost studies that use the cost of regulated services that are not considered part of universal service to determine its access charges.

Finally, the Commission established that retail rates for intrastate interexchange toll services must be geographically average in order to comply with Section 254(g) of TA-96. Under TA-96, rates charged to customers in rural and high cost areas by interexchange providers cannot be higher than the rates charged to customers in urban areas.

TA-96 RATE COMPLIANCE INVESTIGATIONS LAUNCHED Cause Nos. 40785-S1, 40785-S2, 40785-S3 January 20, 1999

The Commission initiated three separate investigations into the state's three largest telephone companies' rates. The investigation allows the Commission to gather and review evidence pertaining to the rates of Ameritech, GTE, and Sprint and their compliance with TA-96.

Ameritech, GTE, and Sprint collectively serve over 3.3 million of the state's 3.4 million access lines.

TIME-WARNER/AMERITECH AGREEMENT TREATS CALLS TO INTERNET PROVIDERS AS LOCAL CALLS Cause No. 41097 February 3, 1999

The Commission acted on a complaint filed by Time-Warner Telecom against Ameritech for violating the companies' interconnection agreement. Time-Warner indicated that Ameritech violated the agreement by not treating calls to Internet Service Providers (ISPs) as local calls.

The Commission ordered Ameritech and Time-Warner to measure ISP calls as local calls for the purpose of reciprocal compensation, as specified in their interconnection agreement. Similar interpretations of Ameritech's interconnection agreements as they relate to the treatment of ISP calls have been made in Illinois, Ohio, Michigan, and Wisconsin.

InTRAC SURCHARGE LOWERED Cause No. 39880-INTRAC 3 February 10, 1998

The Commission approved a request from the Indiana Relay Access Corporation for the Hearing and Speech Impaired (InTRAC) to lower the monthly surcharge imposed on all Indiana telephone customers by 30 percent.

All local telephone companies were ordered to lower the monthly InTRAC surcharge from \$0.10 to \$0.07 beginning April 1, 1999.

COMMISSION GAINS CLEAR AUTHORITY OVER SLAMMING, CRAMMING February 16, 1999

The Commission gained clear authority to act against telephone companies that switch or expand customers' telephone services without their authorization as Governor Frank O'Bannon signed the agency's rules into law.

Under Indiana law, telecommunications companies determined to have slammed or crammed customers face revocation of their certificates that allow them to operate in Indiana. The Commission may also refer slamming and cramming violations to the Attorney General for prosecution of deceptive sales practices.

NEW WHOLESALE DISCOUNT RATES SET FOR AMERITECH Cause No. 41055 February 25, 1999

The Commission ordered Ameritech to use new wholesale discount rates when selling its local telephone services to resalebased competitors.

Under the new wholesale rates approved by the Commission, a resale-based competitor that uses Ameritech's operator services can purchase service from Ameritech at a 21.46 percent discount from the retail rate charged to Ameritech business and residential customers. If a resale-based competitor does not use Ameritech's operator services, it can purchase service from Ameritech at a 25.04 percent discount rate.

Previously, Ameritech's wholesale discount rate was 21 percent regardless of whether or not the competitor used Ameritech's operator services.

COMMISSION STREAMLINING LOCAL TELEPHONE COMPANY CERTIFICATION PROCESS Cause No. 39983 April 28, 1999

The Commission initiated an investigation into streamlining the initial requirements and subsequent tariff approval procedures for companies seeking authority to resell bundled local telephone service.

Proposed regulatory changes under the Commission's consideration are:

- adopting a standardized form for use by competitive local exchange carriers (CLECs) petitioning the IURC for a certificate of territorial authority (CTA) to resell local telephone services;
- implementing new tariff approval procedures that will allow a CLEC to adopt the IURC-approved tariff of another CLEC and to provide service based on the interim tariff that is subject to the IURC's final approval;
- requiring a CLEC to supply the IURC the address and telephone number of customer service representatives; and,
- requiring a CLEC to notify the IURC each time it begins to provide service in an Indiana exchange.

Since the passage of the federal Telecommunications Act of 1996, the Commission has issued more than 120 certificates to companies seeking to compete in the local telephone market.

OPPORTUNITY INDIANA INVESTMENTS REVIEWED Cause No. 40849 April 28, 1999

After reviewing company expenditure reports related to Opportunity Indiana, the Commission directed Ameritech to prepare a plan detailing how the telephone company will fulfill its commitment to invest \$120 million in telecommunications infrastructure investments for schools, hospitals, and government centers.

Under Opportunity Indiana, Ameritech was allowed to operate under an alternative regulatory plan where regulation was relaxed over Ameritech's provision of services like Centrex and 800 WATS Line service. In exchange, Ameritech committed to place a cap on the price of basic local telephone service and to invest \$20 million annually in the provision of advanced telecommunications facilities to schools, hospitals, and government centers over a six year period beginning in 1994.

AMERITECH-SBC MERGER SUBJECT TO COMMISSION JURISDICTION Cause No. 41255 May 5, 1999

The Commission asserted its regulatory authority over the proposed merger of Ameritech Corporation with SBC Communications, Inc., and concluded that the proposed merger must be approved by the IURC.

Indiana law subjects sales, transfers, or leases of a public utility's "franchise, works, or system" to IURC approval. The IURC found that a transaction in which at least 50 percent of a public utility's stock is sold to a different entity constitutes the transfer of that public utility's "franchise, works, or system."

Under the terms of the Ameritech-SBC merger, while Ameritech would continue to own all of the stock of Ameritech Indiana, Ameritech would be transferred to and become a subsidiary of SBC.

GTE-BELL ATLANTIC MERGER SUBJECT TO COMMISSION JURISDICTION Cause No. 41322 May 26, 1999

The Commission asserted its regulatory authority over the proposed merger of GTE Corporation with Bell Atlantic Corporation and concluded that the proposed merger must be approved by the IURC.

Indiana law subjects sales, transfers, or leases of a public utility's "franchise, works, or system" to IURC approval. The IURC found that a transaction in which control of a public utility's corporate parent is sold to a different entity constitutes the transfer of that public utility's "franchise, works, or system."

Under the terms of the GTE-Bell Atlantic merger, GTE will become a subsidiary of Bell Atlantic.

THE YEAR 2000 CHALLENGE

COMMISSION MONITORS UTILITY READINESS FOR Y2K

Cause No. 41327

The IURC initiated investigation into the Year 2000 Problem (Y2K) on November 12, 1998, to assure that Indiana's utility industry is preparing for the new millenium.

Over the course of the investigation, the Commission has taken on the role of coordinator and facilitator of information sharing amongst utility industries, companies, and business and consumer groups. In an effort to promote this communication, the Commission hosted a two-day workshop where over 300 people representing various utility companies and consumer groups exchanged information related to preparing for Y2K.

The Commission not only coordinated its efforts regarding Y2K with Indiana's utility industry, but also worked with various federal, state, and local governmental entities to coordinate public outreach related to the questions surrounding the Year 2000.

Based upon findings from its investigation, the Commission is impressed by the level of preparation and coordination Indiana's utility industry has demonstrated for Y2K. While the preparation has been impressive, the Commission will continue to monitor utilities' preparations as they develop contingency plans for the Year 2000 conversion.

UTILITY RATE CHANGES FISCAL YEAR 1998-1999

						0	PERATIN	G F	REVENUE								
					LITIGATED					-		о	RIGINAL		NET	FAIR	
CAUSE					OR		RELIEF			COST OF	RATE OF	СС	OST RATE	o	PERATING	VALUE	FAIR VALUE
NO.	UTILITY NAME	TYPE	FILED	APPROVED	SETTLED	R	EQUESTED	Α	PPROVED	EQUITY	RETURN		BASE		INCOME	RETURN	RATE BASE
40517	City of Bedford (Phase IIStep I)	W	8/24/1998	3/22/1999	Settled	\$	336,849	\$	335,626								
40517	City of Bedford (Phase IIStep II)					\$	396,090	\$	392,692								
40886	South Haven Sewer Works, Inc.	S	6/11/1997	3/22/1999	Litigated	\$	726,015	\$	-	11.5%	9.262%	\$	5,980,536	\$	558,115	9.262%	\$ 5,980,536
40910	Wedgewood Park (1)	W	7/7/1997	8/12/1998	Settled	\$	18,135	\$	14,641	12%	11.49%	\$	92,050	\$	10,572	11.49%	\$ 92,050
40945	Clinton Township	W	8/11/1997	8/12/1998	Settled	\$	23,714	\$	23,714					\$	94,119		
40974	Riverside Water Company, Inc. (1)	W	8/29/1997	11/18/1998	Litigated	\$	73,783	\$	45,877	11.23%	9.85%	\$	231,753	\$	22,828	9.85%	\$ 231,753
41046	United Water West Lafayette, Inc.	W	11/3/1997	7/8/1998	Settled					9.70%	7.48%	\$	7,891,466	\$	590,084		
41047	United Water Indiana, Inc.	W	11/3/1997	7/8/1998	Settled					9.70%							
41047	Mooresville										8.39%	\$	3,407,840	\$	285,761		
41047	Warsaw										8.31%	\$	4,895,112	\$	406,764		
41047	Winchester										8.42%	\$	1,129,885	\$	95,127		
41057	Watson Rural Water Co., Inc.	W	11/7/1997	11/25/1998	Litigated			\$	412,954								
41092	Jackson County REMC	Е	12/29/1997	7/15/1998	Litigated	\$	2,457,363	\$	2,377,546								
41107	Town of Sellersburg	W	1/12/1998	9/23/1998	Settled	\$	160,817	\$	-								
41116	City of Lafayette	W	1/27/1998	8/5/1998	Litigated	\$	1,134,330	\$	1,134,330								
41118	Wabash Valley Power Assoc., Inc.	Е	11/18/1998	12/9/1998	Settled												
41122	City of Covington (step I)	W	2/6/1998	10/14/1998	Settled			\$	122,137					\$	146,445		
41122	City of Covington (step II)							\$	26,755					\$	148,310		
41124	Town of Chandler	W	2/9/1998	6/16/1999	Settled	\$	365,152	\$	365,152								
41140	Anderson Municipal Light & Power	Е	3/12/1998	8/19/1998	Settled	\$	1,347,303	\$	1,240,750	5.5%	5.37%	\$3	81,805,929	\$	1,707,978		
41175	Town of Bargersville	Е	5/21/1998	12/16/1998	Settled	\$	80,717	\$	35,102								
41184	Utilities Dist. of Western IN REMC	Е	5/28/1998	9/29/1998	Settled	\$	591,279	\$	500,500					\$	1,176,902		
41194	Mapleturn Utilities, Inc.	S	6/8/1998	7/8/1998	Settled												
41201	Edwardsville Water Corp.	W	6/15/1998	12/9/1998	Settled	\$	263,821	\$	195,841								
41202	Ramsey Water Co.	W	6/16/1998	12/22/1998	Litigated			\$	459,873								
41254	American Suburban Utilities, Inc.(Phase I)	W/S	8/21/1998	4/14/1999	Settled					10%	9.46%	\$	1,496,325	\$	141,552	9.46%	\$ 1,496,325
41285	Brushy Hollow Utilities, Inc. (2)	S	9/30/1998	1/27/1999	Settled												
41339	Town of Fillmore (2)	W	12/1/1998	12/22/1998	Settled												
41377	Lawrenceburg Gas Co.	G	1/28/1999	5/12/1999	Settled									\$	890,000		
41441	Washington Twnshp Water Corp of Monroe Co	W	5/12/1999	6/16/1999	Litigated	\$	92,957	\$	92,957								
l																	
	(1) Small Utility Filing																
	(2) Initial Rates Established																
	 * All data subject to verification 																
	Note: Blank cells are due to undisclosed information	ation in	the orders.														

CONSUMER AFFAIRS DIVISION CONSUMER COMPLAINTS AND INQUIRIES FISCAL YEAR 1998-99

	Water/ Sewer	Electric	Gas	Telephone
Billing Disputes	186	463	190	1,187
Complaint Form	1		1	2
Cramming				381
Deposit	3	28	18	14
Disconnections	50	227	129	197
Extended Area Service				58
FCC Referral				7
High Bill	44	38	13	8
Installation Problem	7	6	5	14
Long Distance			1	142
New Service Problem	13	37	45	83
Other	30	357	21	266
Rate Increase	127	4	1	5
Rules and Regulations	2	6	1	6
800, 900 Scams				42
Slamming			1	587
Service Problems	47	173		354
OUCC Referral			8	
Totals	514	1,345	437	4,016
Grand Total	6,342			

RESIDENTIAL BILL COMPARISIONS

FOUR MAJOR LOCAL EXCHANGE COMPANIES AS OF JULY 1, 1999

<u>Utility</u>	Residential	Business
GTE-North ⁽¹⁾	\$ 9.49	\$22.17
Ameritech ⁽²⁾	\$ 9.85	\$31.93
United Telephone ⁽³⁾ CONTEL ⁽⁴⁾	\$10.33	\$26.84
CONTEL ⁽⁴⁾	\$13.95	\$23.90

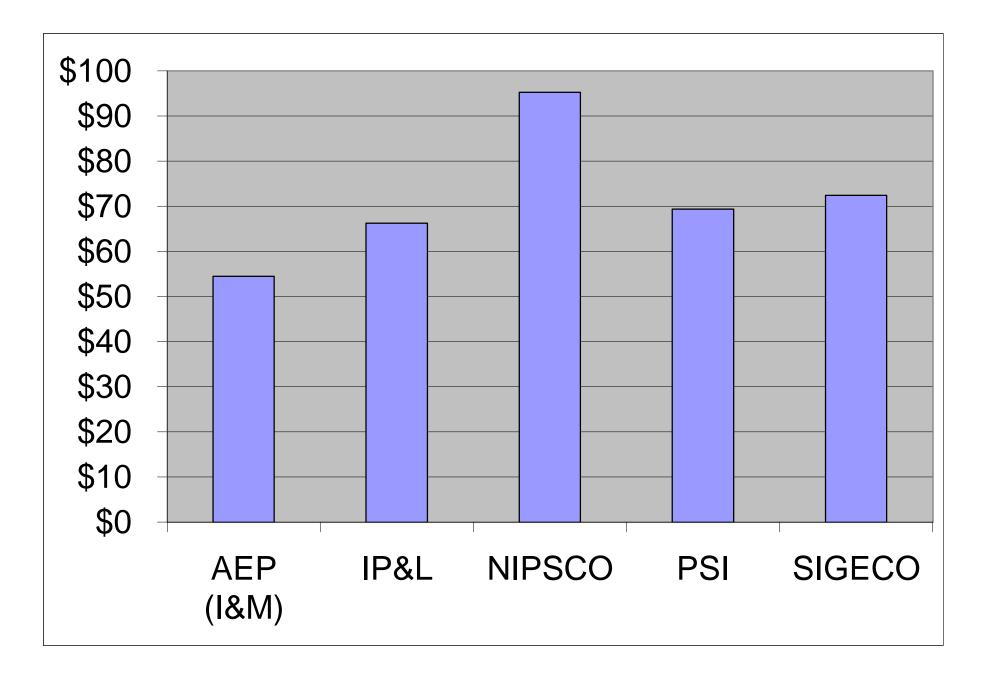
Rates are for single party monthly service and do not include mileage or access charges.

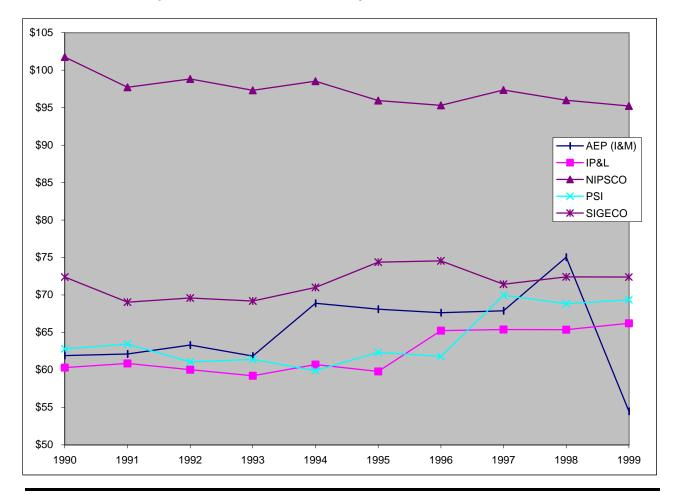
All rates are unchanged since July 1, 1993.

⁽¹⁾ Rate Group 2 (8,001 - 18,000 main line stations)
⁽²⁾ Rate Group 1 (1 - 60,000 main line stations)
⁽³⁾ Rate Group 6 (8,201 - 14,900 main line stations)
⁽⁴⁾ Rate Schedule 6e (8,501 - 11,000 main line stations)

RESIDENTIAL ELECTRIC BILLS FOR USAGE ON 7/1/99 IURC ENGINEERING DIVISION

NO.	NAME	500 kWh	1000 kWh	1500 kWh	2000 kWh
1	Northern Indiana Public Service Co.	51.13	95.22	139.30	183.38
2	Marshall County REMC	47.70	83.60	115.30	147.00
3	Wabash County REMC	45.09	80.19	104.08	127.97
4	Johnson County REMC	43.79	77.66	105.83	134.00
5	Newton County REMC	44.91	76.65	104.76	132.87
6	West Harrison Gas & Electric Co.	40.00	76.00	111.99	147.99
7	Kingsford Heights Municipal	38.92	74.09	109.27	144.45
8	Jackson County REMC	44.49	73.98	103.47	132.96
9	Boonville Municipal	38.09	73.47	108.86	144.24
10	Fulton County REMC	42.09	73.11	100.30	127.48
11	Southern Indiana Gas & Electric Co.	40.06	72.39	104.72	137.05
12	Northeastern REMC	41.50	71.05	100.61	130.16
13	Harrison County REMC	41.32	70.01	96.07	115.94
14	Paulding-Putnam REMC	40.08	69.41	98.74	122.08
15	PSI Energy	43.74	69.36	91.04	112.70
16	Utilities District of Western Indiana	41.74	68.79	95.84	122.89
17	Bargersville Municipal	38.24	67.92	91.86	115.79
18	Indianapolis Power & Light Co.	44.37	66.23	88.10	109.96
19	Garrett Municipal	36.28	64.65	90.74	116.27
20	Covington Municipal	35.10	64.65	92.01	119.26
21	Paoli Municipal	34.82	64.10	90.39	116.67
22	Straughn Municipal	32.52	63.24	93.97	124.69
23	Columbia City Municipal	34.97	62.44	89.92	117.39
24	Mishawaka Municipal	35.81	61.64	87.46	113.28
25	Crawfordsville Municipal	34.22	61.47	88.71	115.96
26	Anderson Municipal	34.61	60.79	85.08	109.37
27	Lebanon Municipal	33.51	60.26	83.20	106.14
28	Logansport Municipal	34.23	59.90	83.24	105.61
29	Edinburgh Municipal	31.04	59.77	88.50	117.23
30	Knightstown Municipal	31.66	59.05	82.48	105.91
31	Washington Municipal	33.50	58.56	83.62	105.59
32	Greenfield Municipal	31.04	58.55	80.06	101.57
33	Frankfort Municipal	34.14	58.00	81.86	101.43
34	Tipton Municipal	31.73	57.98	82.12	106.27
35	Richmond Municipal	34.96	57.87	80.79	101.97
36	Frankton Municipal	31.89	56.69	81.49	103.34
37	South Whitley Municipal	29.34	56.26	79.18	102.10
38	Lawrenceburg Municipal	31.35	55.99	76.14	96.28
39	Peru Municipal	30.90	55.77	79.17	102.57
40	American Electric Power Co. (I&M)	32.95	54.48	76.01	97.54
41	Auburn Municipal	27.24	49.48	71.72	93.95
42	Centerville Municipal	26.16	48.72	71.28	93.84
	AVERAGE	\$36.93	\$65.46	\$92.13	\$118.17





10 Year Comparison of Investor Owned Utility Residential Electric Bills at 1,000 kWh

	5 Years	10 Years
AEP (I&M)	(\$14.41) -20.9%	(\$7.44) -12.0%
IP&L	\$5.52 9.1%	\$5.92 9.8%
NIPSCO	(\$3.32) -3.4%	(\$6.54) -6.4%
PSI	\$9.46 15.8%	\$6.56 10.4%
SIGECO	\$1.38 1.9%	(\$0.01) 0.0%

INDIANA ELECTRIC GENERATING STATIONS

Indiana Michigan Power Company

Southern Indiana Gas & Electric Co.

			507
D.C. Cook (MI)	2,110	A.B. Brown	587
Rockport (50%)	1,300	Culley	386
Tanners Creek	995	Warrick # 4 (50%)	135
Fourth Street Turbine (leased)	18	Broadway	135
Twin Branch Hydro	4.8	Northeast	24
Berrien Springs Hydro (MI)	5.4		
Buchanan Hydro (MI)	4.1	Hoosier Energy REC	
Elkhart Hydro	3.0		
Constantine Hydro (MI)	1.2	Merom	1,016
Mottville Hydro (MI)	1.6	Ratts	250
Indianapolis Power & Light	t Co.	Wabash Valley Power Associa	tion
Petersburg	1,642	Gibson #5 (25 %)	156.25
E.W. Stout	1,000		
Pritchard	331	Indiana Municipal Power Age	ncy
Perry K. & W.	34.4		-
	0	Gibson #5 (24.95%)	155.9
Northern Indiana Public Servi	ice Co	CT Anderson	82
		CT Richmond	82
Schahfer	1,780	Trimble County #1 (KY) (12.88%)	63.75
Michigan City	589	(Member-owned)	
Bailly	511	Richmond	96
Mitchell	502	Peru	35
Oakdale Hydro	6.0	Crawfordsville	25
Norway Hydro	4.0	Rensselaer	16
PSI Energy Inc.		Municipals	
Gibson	3,232	Bluffton	5.6
Cayuga	1,115	Jasper	13.5
Wabash River	904	Logansport	55.5
Gallagher	560	Zoganoport	0010
Edwardsport	160		
Miami-Wabash	100	Except for hydro facilities, the totals	listed represent net
Connersville	98	winter output and includes all generation	
Noblesville	98 90	fiscal year. Hydro plants are run of	
	90 45	insear year. Tryero prants are fun of	
Markland Hydro	40		

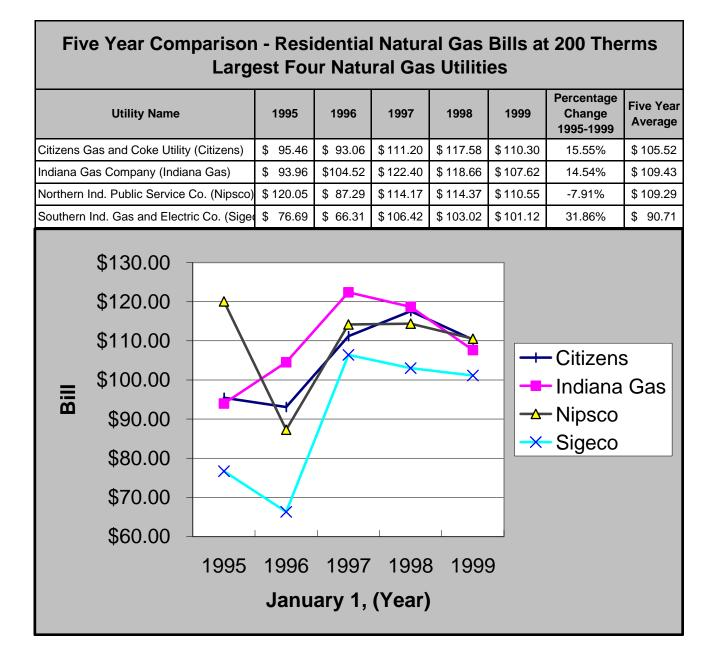
Indiana Utility Regulatory Commission

RESIDENTIAL GAS BILLS AS OF JANUARY 1, 1999 RANKED HIGHEST TO LOWEST AT 200 THERMS IURC ENGINEERING DIVISION

			150	200		250
Rank U	I Itility Name	1	Therms	Therms	т	herms
1	Lawrenceburg Gas Co. (Rate G-1) *	\$	101.38	\$ 128.61	\$	155.85
2	Indiana Natural Gas Corp.	\$	97.50	\$ 128.00	\$	158.50
3	Westfield Gas Corp.	\$	101.45	\$ 127.55	\$	153.64
4	Ohio Valley Gas Corp. (ANR) * (2)	\$	96.92	\$ 125.49	\$	154.07
5	Peoples Gas and Power Company	\$	95.21	\$ 122.48	\$	149.75
6	Midwest Gas Corporation (1)	\$	94.39	\$ 121.78	\$	149.17
7	Indiana Utilities Corp.	\$	93.69	\$ 121.13	\$	148.57
8	Lawrenceburg Gas Co. (Rate G-2) *	\$	94.30	\$ 120.68	\$	147.07
9	Aurora Municipal Gas Utility	\$	89.73	\$ 118.77	\$	147.80
10	Kokomo Gas and Fuel Co.	\$	92.01	\$ 117.18	\$	142.36
11	Northern Indiana Fuel and Light Co.	\$	90.93	\$ 116.91	\$	142.90
12	South Eastern Indiana Natural Gas Co.	\$	89.26	\$ 115.33	\$	141.40
13	Ohio Valley Gas Corp. (TXG) *	\$	89.27	\$ 115.11	\$	140.95
14	Fountaintown Gas Company	\$	87.92	\$ 114.05	\$	140.17
15	Community Nat. Gas Corp (Rate 1) *	\$	87.05	\$ 111.28	\$	135.51
17	Northern Indiana Public Service Co.	\$	84.29	\$ 110.55	\$	136.80
18	Citizens Gas and Coke Utility	\$	85.74	\$ 110.30	\$	134.87
16	Ohio Vally Gas Incorporated *	\$	84.34	\$ 108.71	\$	133.09
19	Indiana Gas Co.	\$	83.75	\$ 107.62	\$	131.48
20	Switzerland County Natural Gas Co.	\$	81.86	\$ 106.42	\$	130.98
21	Boonville Natural Gas Corp.	\$	81.72	\$ 105.55	\$	129.38
22	Community Nat. Gas Corp (Rate 2) *	\$	82.32	\$ 104.97	\$	127.63
23	Southern Ind. Gas & Ele. Co.	\$	78.34	\$ 101.12	\$	123.90
24	Snow and Ogden Gas Co., Inc.	\$	75.20	\$ 100.20	\$	125.20
25	Chandler Natural Gas Corp.	\$	70.48	\$ 91.92	\$	113.36
26	Grandview Municipal Gas Utility	\$	57.77	\$ 76.23	\$	94.05

RESIDENTIAL GAS BILL COMPARISION (1999-1995) BILLS CALCULATED BASED ON RATES IN EFFECT JANUARY FIRST OF EACH YEAR RANKED HIGHEST TO LOWEST BASED ON 5 YEAR AVERAGE IURC ENGINEERING DIVISION

		Consumption Level of 200 Therms									
Rank	Utility Name	Ę	5 Year		1999		1998	1997	1996		1995
Rank			Avg.		Bills		Bills	Bills	Bills		Bills
1	Lawrenceburg Gas Co. (Rate G-1) *	\$	132.74	\$	128.61	\$	145.68	\$155.88	\$106.32	\$	127.20
2	Lawrenceburg Gas Co. (Rate G-2) *	\$	128.16	\$	120.68	\$	139.37	\$154.03	\$101.60	\$	125.10
3	Westfield Gas Corp.	\$	125.29	\$	127.55	\$	140.09	\$128.30	\$110.99	\$	119.50
4	Indiana Natural Gas Corp.	\$	120.36	\$	128.00	\$	133.82	\$132.60	\$97.11	\$	110.27
5	Fountaintown Gas Company	\$	120.18	\$	114.05	\$	146.14	\$114.96	\$89.41	\$	136.36
6	Community Nat. Gas Corp (Rate 1) *	\$	120.10	\$	111.28	\$	121.43	\$139.55	\$104.62	\$	123.61
7	Aurora Municipal Gas Utility	\$	118.33	\$	118.77	\$	130.39	\$140.83	\$89.96	\$	111.68
8	Peoples Gas and Power Company	\$	116.60	\$	122.48	\$	135.19	\$122.03	\$90.23	\$	113.06
9	Ohio Valley Gas Corp. (PE) * (2)	\$	116.15	\$	125.49	\$	132.71	\$109.43	\$110.99	\$	102.13
10	Ohio Valley Gas Corp. (ANR) * (2)	\$	115.28	\$	125.49	\$	132.71	\$109.43	\$110.99	\$	97.76
11	Indiana Utilities Corp.	\$	114.92	\$	121.13	\$	129.21	\$127.28	\$94.20	\$	102.76
12	South Eastern Indiana Natural Gas C	\$	113.84	\$	115.33	\$	119.99	\$118.45	\$101.85	\$	113.60
13	Midwest Gas Corp. (TXG) * (1)	\$	113.38	\$	121.78	\$	134.33	\$109.33	\$91.70	\$	109.75
14	Boonville Natural Gas Corp.	\$	111.71	\$	105.55	\$	113.97	\$127.71	\$92.91	\$	118.41
15	Midwest Gas Corp. (TE) * (1)	\$	110.79	\$	121.78	\$	134.33	\$109.33	\$91.70	\$	96.79
16	Switzerland County Natural Gas Co.	\$	110.21	\$	106.42	\$	113.21	\$123.34	\$93.99	\$	114.09
17	Indiana Gas Co.	\$	109.43	\$	107.62	\$	118.66	\$122.40	\$104.52	\$	93.96
18	Northern Indiana Public Service Co.	\$	109.29	\$	110.55	\$	114.37	\$114.17	\$87.29	\$	120.05
19	Northern Indiana Fuel and Light Co.	\$	109.21	\$	116.91	\$	117.79	\$114.59	\$97.17	\$	99.61
20	Citizens Gas and Coke Utility	\$	105.52	\$	110.30	\$	117.58	\$111.20	\$93.06	\$	95.46
21	Ohio Valley Gas Corp. (TXG) *	\$	104.89	\$	115.11	\$	113.81	\$111.49	\$91.83	\$	92.20
22	Community Nat. Gas Corp (Rate 2) *	\$	104.84	\$	104.97	\$	112.05	\$114.90	\$87.11	\$	105.16
23	Ohio Vally Gas Incorporated *	\$	101.83	\$	108.71	\$	107.85	\$113.13	\$84.71	\$	94.74
24	Kokomo Gas and Fuel Co.	\$	100.99	\$	117.18	\$	110.07	\$97.20	\$80.03	\$	100.45
25	Snow and Ogden Gas Co., Inc.	\$	100.20	\$	100.20	\$	100.20	\$100.20	\$100.20	\$	100.20
26	Chandler Natural Gas Corp.	\$	94.88	\$	91.92	\$	106.52	\$111.17	\$77.03	\$	87.76
27	Southern Ind. Gas & Ele. Co.	\$	90.71	\$	101.12	\$	103.02	\$106.42	\$66.31	\$	76.69
28	Grandview Municipal Gas Utility	\$	89.70	\$	76.23	\$	128.55	\$120.94	\$56.37	\$	66.41



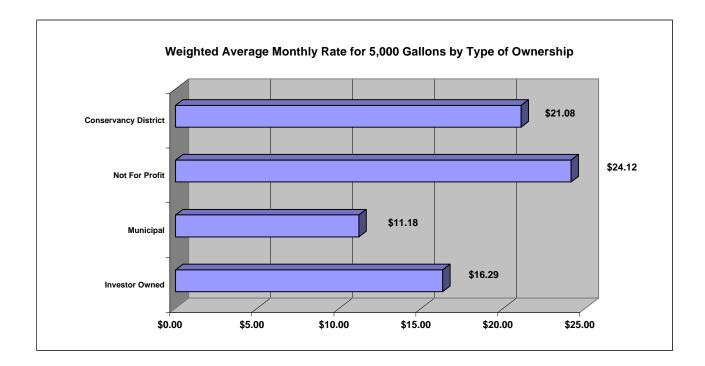
		RATE 5,0 GALL	00 .ONS	RATE FOR 7,500 GALLONS (3)	NUMBER OF RESIDENTIAL CUSTOMERS (4)	LAST RATE CASE (5)	DATE ORDER ISSUED IN LAST RATE CASE	OWNERSHIP
Α	Alexandria Municipal Water	\$	9.70	\$ 14.55	2,215	39466	03/10/93	Municipal
	Alfordsville Municipal Water	\$	30.80	\$ 45.90	173	(6)	(6)	Municipal
	American Suburban Utilities, Inc.	\$	51.78	\$ 51.78	55	38936	06/21/90	Investor Owned
	Anderson Municipal Water	\$	12.23	\$ 16.81	21,287	39793	02/09/94	Municipal
	Apple Valley Utilities, Inc.	\$	21.02	\$ 21.02	242	39889	03/08/95	Investor Owned
	Arlington Utilities	\$	17.40	\$ 17.40	63	38379-U	02/24/88	Investor Owned
	Auburn Municipal Water	\$	15.88	\$ 21.66	3,642	39522	06/25/93	Municipal
	Aurora Municipal Water:	-		-	-	40343	05/30/96	Municipal
	Inside City Limits	\$	12.25	\$ 18.00	1,800	-	-	-
	Outside City Limits	\$	14.75	\$ 21.63	288	-	-	-
В	B & B Water Project, Inc.	\$	22.99	\$ 32.69	1,621	39107	05/22/91	Not For Profit
	Bargersville Municipal Water	\$	17.00	\$ 23.88	5,783	40187	09/27/95	Municipal
	Battle Ground Conservancy District	\$	13.13	\$ 17.06	513	(6)	(6)	Conservancy District
	Bedford Municipal Water	\$	12.83	\$ 17.95	5,273	40517	03/22/99	Municipal
	Berne Municipal Water	\$	15.98	\$ 23.25	1,209	36309	03/05/81	Municipal
	Big Walnut Water Co.	\$	17.40	\$ 24.98	(7)	32000	03/28/69	Not For Profit
	Bloomington Municipal Water	\$	10.12	\$ 13.92	18,324	40075	03/22/95	Municipal
	Boone County Utilities	\$	35.00	\$ 35.00	81	40341	12/06/96	Investor Owned
	Boonville Municipal Water	\$	17.25	\$ 25.88	3,374	38821	12/28/89	Municipal
	Brown County Water:	-		-	-	39977	01/10/96	Not For Profit
	Northern Section	\$	34.77	\$ 51.43	(7)	-	-	-
	Southern Section	\$	38.09	\$ 56.19	(7)	-	-	-
	Brownsburg Municipal Water	\$	17.85	\$ 26.10	4,162	36435	07/22/81	Municipal
С	Carmel Municipal Water	\$	10.50	\$ 15.40	9,027	39536	07/30/93	Municipal
	Carthage Municipal Water	\$	7.95	\$ 11.93	349	39459-U	06/30/93	Municipal
	Cataract Lake Water Corporation	\$	24.98	\$ 34.90	1,182	38895	04/12/95	Not For Profit
	Centerville Municipal Water	\$	8.98	\$ 13.25	952	39833	08/24/94	Municipal
	Chandler Municipal Water	\$	19.60	\$ 26.43	5,228	41124	06/16/99	Municipal
	Charlestown Municipal Water	\$	8.80	\$ 13.20	(7)	38483	09/21/88	Municipal
_	Clinton Township Water Company, Inc.	\$	21.06	\$ 25.49	800	40945	08/12/98	Not For Profit
	Columbia City Municipal Water	\$	16.39	\$ 23.42	2,087	40466	09/11/96	Municipal
	Columbus Municipal Water	\$	11.43	\$ 15.46	12,962	39425	08/12/92	Municipal
	Corydon Municipal Water	\$	15.75	\$ 22.60	1,502	40591	04/09/97	Municipal
	Country Acres Property Owners	\$	6.00	\$ 6.00	(7)	36972	12/08/82	Not For Profit
	Covington Municipal Water	\$	14.75	\$ 20.92	1,111	41122	10/14/98	Municipal
	Crawford County Rural Water	\$	15.40	\$ 21.98	(7)	34005	05/14/75	Not For Profit
	Culver Municipal Water	\$	12.47	\$ 17.74	810	37191	08/18/83	Municipal
D	Darlington Water Works, Inc.	\$	23.35	\$ 38.03	312	39173	09/18/91	Investor Owned
	Decatur County Rural Water	\$	55.70	\$ 82.43	541	40387	09/19/96	Not For Profit
	Delphi Municipal Water	\$	14.60	21.35	1,420	40953	05/20/98	Municipal
	Dunkirk Municipal Water	\$	14.41	\$ 20.42	1,204	37147	08/18/83	Municipal
	Dyer Municipal Water	\$	20.26	\$ 29.94	4,346	40040	02/08/95	Municipal
Е	East Chicago Municipal Water	\$	6.27	\$ 7.82	7,595	39603	07/30/93	Municipal
	East Fork Water	\$	25.35	\$ 37.35	1,006	33888	06/11/75	Not For Profit

		RATE FOR 5,000 GALLONS (2)	RATE FOR 7,500 GALLONS (3)	NUMBER OF RESIDENTIAL CUSTOMERS (4)	LAST RATE CASE (5)	DATE ORDER ISSUED IN LAST RATE CASE	OWNERSHIP
Ε	East Lawrence Water Corporation	\$ 32.25	\$ 44.60	2,781	39797	03/04/94	Not For Profit
	Eastern Bartholomew Water Corporation	\$ 21.67	\$ 31.18	3,520	39293	08/05/92	Not For Profit
	Eastern Heights Utilities:	-	-	-	40191	07/29/99	Not For Profit
	Rural	\$ 18.89	\$ 23.84	3,577	-	-	-
	Bloomfield	\$ 12.75	\$ 18.20	1,278	-	-	-
	Worthington	\$ 13.95	\$ 19.72	565	-	-	-
	Eastern Morgan County Rural Water Company, Inc.(8)	\$ 39.75	\$ 56.75	1,157	39598	02/15/95	Not For Profit
	Eaton Municipal Water	\$ 14.56	\$ 20.36	585	36916	10/21/82	Municipal
	Edinburgh Municipal Water	\$ 12.01	\$ 17.24	1,506	40764	10/22/97	Municipal
	Edwardsville Water Corporation	\$ 25.33	\$ 36.33	2,996	41201	12/02/98	Not For Profit
	Elizabeth Municipal Water	\$ 29.74	\$ 43.74	1,233	38086	11/05/86	Municipal
	Elkhart Municipal Water	\$ 7.05	\$ 9.36	14,176	39780	12/15/93	Municipal
	Ellettsville Municipal Water:	-	-	-	40932	01/28/98	Municipal
	Inside City Limits	\$ 12.33	\$ 17.96	1,499	-	-	-
	Outside City Limits	\$ 16.71	\$ 24.51	2,102	-	-	-
	Elwood Municipal Water:	-	-	-	38172	06/10/87	Municipal
	Inside City Limits	\$ 9.49	\$ 13.94	3,725	-	-	-
	Outside City Limits	\$ 11.86	\$ 17.43	96	-	-	-
	English Municipal Water	\$ 34.15	\$ 49.18	247	36365	08/11/81	Municipal
	Estates Utilities, Inc.	\$ 21.00	\$ 31.50	162	36606	04/14/82	Investor Owned
	Evansville Municipal Water	\$ 8.89	\$ 12.34	52,961	40488	04/02/97	Municipal
	Everton Water Corporation	\$ 10.75	\$ 15.00	617	31545	09/01/67	Not For Profit
F	Fairview Park Municipal Water	\$ 13.11	\$ 17.39	615	39410	02/17/93	Municipal
	Fayette Township Water Association, Inc.	\$ 15.96	\$ 20.01	699	38463-U	10/26/88	Not For Profit
	Fillmore Municipal Water	\$ 38.10	\$ 55.23	247	41339	12/22/98	Municipal
	Flowing Wells, Inc.	\$ 17.07	\$ 17.07	1,257	38719-U	08/30/89	Investor Owned
	Floyds Knobs Water Company, Inc.	\$ 17.75	\$ 24.53	1,577	36297	04/01/81	Not For Profit
	Fort Wayne Municipal Water:	-	-	-	40024	12/29/1994	Municipal
	Inside City Limits	\$ 12.88	\$ 16.54	62,644	-	-	-
	Outside City Limits	\$ 14.12	\$ 18.39	3,254			
	Fortville Municipal Water:	-	-	-	40968-U	03/11/98	Municipal
	Inside City Limits	\$ 18.64	\$ 25.68	1,382	-	-	-
	Outside City Limits	\$ 27.91	\$ 38.46	16	-	_	
	Frankfort Municipal Water	\$ 8.56	\$ 12.83	5,255	39047	02/13/91	Municipal
	Franklin County Water Association, Inc.	\$ 22.30	\$ 33.34	2,200	35409	08/23/78	Not For Profit
	Frankton Municipal Water	\$ 11.70	• ••••	804	37610	10/24/84	Municipal
G	German Township Water District, Inc.	-	-	-	34088	03/02/76	Not For Profit
	Marrs Township	\$ 54.38	\$ 80.06	742			-
	All Other except Marrs	\$ 21.50	\$ 31.65	2,285	-	_	-
	Gibson Water, Inc.	\$ 30.78		1,075	37829	04/09/86	Not For Profit
	Goshen Municipal Water	\$ 8.99		7,779	38917	08/22/90	Municipal
	Grantsburg Rural Water, Inc.	\$ 33.05		95	31408	03/02/67	Not For Profit
	Greenfield Municipal Water	\$ 12.02		4,593	39472-U	11/12/92	Municipal
	Griffith Municipal Water	\$ 13.20	\$ 19.50	5,332	39773	01/12/94	Municipal
н	Hamilton Western Utilities, Inc.	\$ 13.05	\$ 18.50	3,645	36939	02/10/83	Investor Owned
	Hammond Municipal Water	\$ 5.20	\$ 6.27	25,144	37653	06/05/85	Municipal
	Harbour Water Corporation	\$ 12.43	\$ 17.68	3,253	37875	03/05/86	Investor Owned
	Havenwood Utilities, Inc.	\$ 15.00		97	38485	08/03/88	Investor Owned
	Hessen Utilities, Inc.	\$ 6.00		235	30805	07/30/65	Investor Owned

		:	TE FOR 5,000 ILLONS (2)	RATE FOR 7,500 GALLONS (3)	NUMBER OF RESIDENTIAL CUSTOMERS (4)	LAST RATE CASE (5)	DATE ORDER ISSUED IN LAST RATE CASE	OWNERSHIP
Η	Highland Municipal Water	\$	11.23	\$ 15.63	7,622	38915	11/07/90	Municipal
	Hillsdale Water Corporation	\$	26.65		240	34951	09/14/77	Not For Profit
	Hudson Municipal Water	\$	14.70	\$ 21.48	243	(6)	(6)	Municipal
		Ŷ	14.70	φ 21.40	243	37217/	(6)	Municipai
	Hymera Municipal Water	\$	15.84	\$ 21.67	(7)	37408	05/30/84	Municipal
I.	Indiana-American Water Company, Inc. (9)		-	-	-	40703	12/11/97	Investor Owned
	Crawfordsville	\$	17.39	\$ 22.30	4,846	-	-	-
	Johnson County: Franklin							
	Greenwood	\$	19.15	\$ 24.54	17,742			
	Kokomo	\$	23.78	\$ 30.48	16,452	-	-	-
	Muncie	\$	19.15	\$ 24.54	24,145	-	-	-
	Newburgh	\$	17.39		5,097	-	-	-
	Noblesville	\$	23.78	\$ 30.48	4,791	-	-	-
	Richmond	\$	19.15	\$ 24.54	12,666	_	_	_
	Seymour	\$	23.78	1	5,464		_	
	Shelbyville	\$	17.39		5,204		_	
	Somerset	\$	23.78		85		-	
	Southern Indiana: Clarksville Jeffersonville		23.70	φ <u>30.40</u>				
	New Albany	\$	14.99	\$ 19.21	26,275			
	Summitville	\$	23.78	\$ 30.48	391	-	-	-
	Wabash	\$	15.10	\$ 17.28	4,038	-	-	-
	Wabash Valley: Farmersburg Sullivan Terre Haute	\$	19.15	\$ 24.54	24,102			
		\$	14.76		229,080	41063	04/08/98	Investor Owned
	Indianapolis Water Company	\$	30.97		485	37207		
J	Ingalls Municipal Water J.B. Waterworks, Inc.	\$	18.26	\$ 44.46 \$ 26.56	465	39231-U	09/09/83	Municipal Investor Owned
U		Ŷ					1	
	Jackson County Water Utility Inc.(10):		-	-	-	40182	10/25/95	Not For Profit
	Rural Division	\$	30.23	\$ 44.81	3,182	-	-	-
	Brownstown Division	\$	24.55	\$ 36.05	975	-	-	-
	Jasper-Newton Utility Company, Inc.	\$	5.45		276	35043	01/13/78	Investor Owned
V	Jonesboro Municipal Water	\$	7.64		(7)	37110	06/29/83	Municipal
κ	Kendallville Municipal Water	\$	9.85	\$ 14.23	2,884	39260	02/19/92	Municipal
	Kingsbury Utility Corporation	\$	9.00	\$ 12.88	76	36640	01/20/82	Investor Owned
	Kingsford Heights Municipal Water	\$	23.46	\$ 28.17	515	39457	11/25/92	Municipal
	Knightstown Municipal Water	\$	18.12	\$ 25.14	903	39199	10/16/91	Municipal
	Knightsville Municipal Water	\$	30.46	\$ 37.07	560	36728	04/14/82	Municipal
	Knox County Water, Inc.	\$	21.89	\$ 32.57	1,041	38273	11/12/87	Not For Profit
L	L & S Community Water Company, Inc.	\$	26.24	\$ 33.72	109	39735-U	02/08/95	Not For Profit
	Lafayette Municipal Water	\$	8.80	\$ 12.88	(7)	41116	08/05/98	Municipal
	Lawrenceburg Municipal Water	\$	9.51	\$ 13.14	1,614	36036	06/12/80	Municipal
	Leavenworth Municipal Water	\$	10.25	\$ 14.53	145	37131	07/29/83	Municipal
	Liberty Water Corporation	\$	39.58		67	39720	03/09/94	Investor Owned
	Lincoln Utilities, Inc.	\$	14.89		1,694	40452	08/07/96	Investor Owned
	LMS Townships Conservancy District	\$	18.94	\$ 26.87	1,728	40991-U	02/25/98	Conservancy District
	Logansport Municipal Water	\$	12.45		5,620	41072	05/20/98	Municipal
Μ	Madison Municipal Water	\$	7.70		5,143	38025	11/26/86	Municipal
	Mapleturn Utilities, Inc.	\$	22.15		464	37039	09/21/83	Investor Owned
	inapiotalii Ounties, inc.	ą	22.13	ψ 24.03	404	01000	03/21/03	investor Owned

		RATE FOR 5,000 GALLONS (2)	RATE FOR 7,500 GALLONS (3)	NUMBER OF RESIDENTIAL CUSTOMERS (4)	LAST RATE CASE (5)	DATE ORDER ISSUED IN LAST RATE CASE	OWNERSHIP
Μ	Marion Heights Conservancy District	\$ 35.29	\$ 51.59	428	40717	06/25/97	Conservancy District
	Marshall Municipal Water	\$ 12.00	\$ 12.00	159	41236-U	07/15/99	Municipal
	Martinsville Municipal Water:	-	-	-	39860	07/06/94	Municipal
	Morgan-Monroe Forestry Area	\$ 13.65		339	-	-	-
	All Others except Morgan-Monroe	\$ 7.00	\$ 9.35	3,445			
	Marysville Otisco Nabb Water Corporation	\$ 15.70	\$ 21.85	1,892	31279	10/06/66	Not For Profit
	Michigan City Municipal Water	\$ 11.92		10,918	39994	02/08/95	Municipal
	Mishawaka Municipal Water (11)	\$ 5.01	•	12,198	38227	06/10/87	Municipal
	Mishawaka-Clay Municipal Water	\$ 11.00	•	1,247	38228	06/10/87	Municipal
	Morgan County Rural Water Corporation	\$ 25.73	\$ 38.33	2,032	40183	09/06/95	Not For Profit
	Morristown Municipal Water	\$ 11.66			40183 37544-W	11/01/84	Municipal
	· ·			(7)			
Ν	Munster Municipal Water New Castle Municipal Water	\$ 11.00 \$ 11.63		7,313 7,679	39919 39033	10/19/94 12/20/90	Municipal Municipal
	·						-
	New Whiteland Municipal Water	\$ 16.61	\$ 22.78	1,703	40926	11/05/97	Municipal
	North Dearborn Water Corporation	\$ 26.00	\$ 33.75	1,544	39973	11/22/94 01/05/95	Not For Profit
	North Lawrence Water Corporation	\$ 29.05	\$ 38.56	3,766	39975	05/01/96	Not For Profit
-	Northwest Indiana Water Company	\$ 15.51	\$ 22.49	56,820	41033	05/27/98	Investor Owned
0	Oak Park Conservancy District	\$ 19.88	\$ 28.11	431	39324	04/22/92	Conservancy District
	Ogden Dunes Municipal Water	\$ 15.00	\$ 22.50	615	37693	03/06/85	Municipal
	Otterbein Municipal Water	\$ 24.51	\$ 34.01	540	40936	12/16/97	Municipal
Ρ	Painted Hills Utility Corporation	\$ 27.75	\$ 37.00	420	37017	10/15/83	Investor Owned
	Palmyra Municipal Water	\$ 15.05	\$ 22.23	1,260	32721	9/10/1971	Municipal
	Paoli Municipal Water	\$ 25.18	\$ 37.43	1,443	39269	01/29/92	Municipal
	Paxton Water Corporation	\$ 20.90	\$ 30.90	568	33830	02/28/75	Not For Profit
	Pence Water Works	\$ 7.00	\$ 7.00	23	(6)	(6)	Not For Profit
	Perry Water System, Inc.	\$ 24.40	\$ 34.65	257	37907-W	02/12/86	Not For Profit
	Peru Municipal Water	\$ 16.20	\$ 23.55	4,448	39817	04/06/94	Municipal
	Petersburg Municipal Water	\$ 11.30	\$ 16.40	(7)	38896	05/30/90	Municipal
	Pike-Gibson Water Inc.	\$ 22.12	\$ 32.82	2,849	39991	03/15/95	Not For Profit
	Pioneer Water, LLC	\$ 35.00	\$ 40.00	151	41089	08/26/98	Investor Owned
	Pipe Creek Water Company	\$ 30.00	\$ 30.00	39	40056	04/12/95	Investor Owned
	Pleasant View Utilities, Inc.	\$ 10.00	\$ 15.00	200	(6)	(6)	Investor Owned
	Posey Township Water Corporation	\$ 25.60	\$ 34.93	1,068	39984	12/14/94	Not For Profit
	Prince's Lakes Municipal Water	\$ 19.55	\$ 28.43	(7)	40226	09/25/97	Municipal
	Princeton Municipal Water	\$ 16.30	\$ 23.83	3,836	36860	08/04/82	Municipal
R	Ramsey Water Company, Inc.	\$ 20.67		4,576	41202	12/22/98	Not For Profit
	Redkey Municipal Water	\$ 5.90	\$ 8.55	(7)	32465	10/23/70	Municipal
	Reelsville Water Company, Inc.:	-	-	-	40524-U	04/09/97	Not For Profit
	Reelsville Original System	\$ 23.10	\$ 32.78	628	-	-	-
	Reelsville 1984 Extension	\$ 36.80		123	-	-	-
	Rhorer Harrel & Schact Roads Water Corporation	\$ 15.10		218	(6)	(6)	Not For Profit
	Riverside Water Company, Inc.	\$ 18.13		796	40974-U	11/18/98	Investor Owned
	Rural Membership Water Corporation of Clark County	\$ 17.25		1,680	33702	08/27/74	Not For Profit
	Rushville Municipal Water	\$ 11.41		2,297	39995	12/14/94	Municipal
	Russell Road Water Corp	\$ 43.54		(7)	39982	03/08/95	Investor Owned
s	Salem Municipal Water	\$ 43.34 \$ 16.24		(7) 2,750	38428	03/22/89	Municipal
	Santee Utilities, Inc.	\$ 10.24 \$ 21.73		485	40171-U	11/29/95	Investor Owned
	Santee Utilities, Inc. Schererville Municipal Water	\$ 21.73 \$ 14.40			39729	12/29/93	
	Scheider Municipal Water	\$ 14.40 \$ 9.15		7,966	39729	12/29/93	Municipal Municipal

		RATE FOR 5,000 GALLONS (2)	RATE FOR 7,500 GALLONS (3)	NUMBER OF RESIDENTIAL CUSTOMERS (4)	LAST RATE CASE (5)	DATE ORDER ISSUED IN LAST RATE CASE	OWNERSHIP
S	Shady Side Drive Water Corporation	\$ 21.96	\$ 32.76	44	38869	07/18/90	Not For Profit
	Sharpsville Municipal Water:	-	-	(7)	38109-U	06/10/87	Municipal
	Inside Town Limits	\$ 6.55	\$ 6.55	284	-	-	-
	Outside Town Limits	\$ 8.94	\$ 8.94	50	-	-	-
	Shirley Municipal Water	\$ 15.64	\$ 20.76	413	37864	11/27/85	Municipal
	Silver Creek Water Corporation	\$ 17.45	\$ 26.18	3,916	37734	06/05/85	Not For Profit
	South 43 Water Association, Inc.	\$ 17.40	\$ 25.73	486	31465	06/23/67	Not For Profit
	South Bend Municipal Water	\$ 7.71	\$ 11.17	36,384	40885	11/19/97	Municipal
	South Harrison Water Corporation	\$ 36.23	\$ 53.28	2,632	36912	11/03/82	Not For Profit
	South Lawrence Utilities, Inc.	\$ 27.15	\$ 35.43	2,164	38330	12/16/87	Not For Profit
	Southern Monroe Water Corporation	\$ 21.18	\$ 30.20	3,200	36029	06/25/80	Not For Profit
	Southwestern Bartholomew Water Corporation	\$ 23.50	\$ 34.65	2,435	40850-U	09/10/97	Not For Profit
	St. Anthony Water Utilities, Inc.	\$ 36.20	\$ 52.63	478	39193	10/18/91	Not For Profit
	St. Henry Water Corporation	\$ 22.60	\$ 32.60	970	39143	07/31/91	Not For Profit
	St. Paul Municipal Water	\$ 7.44	\$ 9.52	401	38489	06/29/88	Municipal
	Stucker Fork Conservancy District	-			39108	07/31/91	Conservancy District
	Inside Austin	\$ 16.30	\$ 24.15	1,700	-	-	-
	Outside Austin	\$ 21.54	\$ 32.09	4,933	-	_	
	Suburban Utilities, Inc.	\$ 9.80	\$ 13.98	3,908	38957-U	01/16/91	Investor Owned
	Sugar Creek Utility Company, Inc.	\$ <u>3.00</u>	\$ 20.70	85	39891	04/10/96	Investor Owned
Т	Tipton Municipal Water	\$ 10.63	\$ <u>20.70</u> \$ 15.62	2,407	39204-U	09/25/91	Municipal
-	Tri-Township Water Corporation	\$ 19.85	\$ 27.61	2,504	40327	04/17/96	Not For Profit
	Troy Municipal Water:	\$ 15.05	\$ 27.01	2,304	38670	05/03/89	Municipal
		\$ 15.85	\$ 22.15	- 86	30070	03/03/89	Municipai
	Ridge Road	\$ 13.70	\$ 18.93	239		-	
	Non Ridge Road	\$ 37.79	\$ 46.74	193	- 39645-U	- 02/09/94	- Not For Profit
	Troy Township Water Association Turkey Creek Utility Corporation	\$ 12.23	\$ 40.74 \$ 17.03	986	37249	10/26/83	Investor Owned
	Twin Lakes Utilities, Inc.	\$ 16.40	\$ 21.60	2,777	39573	03/10/93	Investor Owned
U	United Water Indiana, Inc.:	\$ 10.40	\$ 21.00	-	41047	07/08/98	Investor Owned
•	Warsaw	\$ 22.36	\$ 32.51	2,920	41041	01100/00	investor o uneu
	Mooresville Winchester			2,962		-	
				1,708		-	-
	United Water West Lafayette Inc.			6,187	41046	07/08/98	Investor Owned
	Utilities, Inc.		\$ 36.94 \$ 20.90	256	39765-U		Investor Owned
V	Utility Center, Inc. Valley Rural Utility Company	\$ 15.00 \$ 24.16	\$ 20.90 \$ 34.02	12,091	37067 39008	04/27/83 07/10/91	Investor Owned Not For Profit
•							
	Valparaiso Lakes Conservancy District	\$ 36.72	\$ 47.38	(7)	37566	12/27/84	Conservancy District
	Van Bibber Lake Conservancy District	\$ 15.00	\$ 15.00	656	40736	09/10/97	Conservancy District
	Van Buren Water, Inc. (7)	\$ 15.85		2,139	31692	05/10/68	Not For Profit
w	Vincennes Municipal Water Washington Municipal Water	\$ 10.73 \$ 17.91	\$ 14.87 \$ 26.86	4,743 4,781	38361 40407	11/25/87 04/08/98	Municipal Municipal
••							-
	Washington Township Water Corporation of Monroe Cty	\$ 24.17	\$ 34.11	1,157	41441	06/16/99	Not For Profit
	Watson Rural Water Company, Inc.	\$ 18.55	\$ 25.93	2,799	41057	11/25/98	Not For Profit
	Wedgewood Park Water Company, Inc.	\$ 17.98	\$ 24.09	216	40910-U	08/12/98	Investor Owned
	Westport Municipal Water	\$ 29.75	\$ 41.85	632	38614	11/09/88	Municipal
	Westwood Home Owner's Association, Inc.	\$ 16.00	\$ 16.50	63	39489-U	02/03/93	Not For Profit
	Windfall Municipal Water	\$ 8.57	\$ 12.11	(7)	36654	01/20/82	Municipal
	Winslow Municipal Water	\$ 32.80		(7)	39836	08/03/94	Municipal
	Wolcottville Municipal Water	\$ 8.60	\$ 12.90	300	34721	12/12/76	Municipal



PIPELINE SAFETY DIVISION

SERVICE, DISTRIBUTION, AND TRANSMISSION LINES

		<u>1994</u>	<u>1995</u>	<u>1996</u>	<u>1997</u>	<u>1998</u>
Number of Service Lines	1	,580,040	1,625,093	1,659,572	1,693,711	1,734,338
Avg. Length of Service Line (feet)		89.0	92.0	91.0	91.0	91.0
Total Service Lines (feet)	140	,623,560	149,508,556	151,021,052	154,127,701	157,824,758
Total Service Lines (miles)		25,633	28,316	28,602	29,191	29,891
Total Distribution Lines (miles)	+	31,908	32,537	33,242	33,879	34,418
Total Transmission Lines (miles)	+	1,832	1,717	<u>1,731</u>	<u>1,765</u>	<u>1,761</u>
Total Lines (miles)		60,373	62,570	63,575	64,835	66,070

1998 ACCIDENTS AND INCIDENTS UNDER STATE JURISDICTION

Reported Cause	Reports	Injuries	Fatalities
Outside Construction	16	0	0
Misc. Gas Leaks	7	1	1
Outages	0	<u>0</u>	<u>0</u>
Total	23	1	1

1998 ACCIDENTS AND INCIDENTS NOT UNDER STATE JURISDICTION

Reported Cause	Reports	Injuries	Fatalities
Carbon Monoxide	3	8	0
Improper Lighting	0	0	0
Miscellaneous	<u>_11</u>	<u>2</u>	<u>1</u>
Total	14	10	1

PIPELINE SAFETY DIVISION

LEAKS REPORTED BY CAUSE

	<u>1994</u>	<u>1995</u>	<u>1996</u>	<u>1997</u>
Corrosion	2,924	3,445	3,255	2,801
Third Party	4,418	5,251	5,047	5,204
Damage by Outside Force	2,670	2,706	2,653	2,648
Construction Defect	5,346	4,563	4,011	3,434
Material Defect	2,494	2,437	2,112	2,142
Other	5,721	7,381	7,941	7,412
Total Leaks	23,573	25,783	25,019	23,641
Main Leaks Miles of Main Miles of Main per Leak	3,285 31,908 9.7	3,794 32,537 8.6	3,763 33,242 8.8	2,897 33,879 11.7
Service Leaks Service Lines Service Lines per Leak	20,288 1,580,040 77.9	21,989 1,625,093 73.9	21,256 1,659,572 78.1	20,744 1,693,711 81.6

PUBLIC UTILITY FEE BILLING FISCAL YEAR 1999-2000 BASED ON CALENDAR YEAR 1998 REVENUES REMC UTILITIES

		GROSS INTRA-STATE	GROSS	NET
ID	COMPANY NAME	OPERATING REVENUE	UTILITY FEE	UTILITY FEE
191	Bartholomew County REMC	\$ 14,331,120	\$ 21,497	\$ 14,435
229	Boone County REMC	10,546,481	15,820	10,623
333	Carroll County REMC	7,842,836	11,764	7,900
360	Central Indiana Power	9,674,379	14,512	9,745
424	Clark County REMC	18,444,631	27,667	18,579
585	Daviess-Martin County REMC	9,344,067	14,016	9,412
591	Decatur County REMC	11,754,411	17,632	11,840
639	Dubois REC	12,402,871	18,604	12,493
841	Fulton County R.E.M.C.	3,484,789	5,227	3,510
978	Harrison County R.E.M.C.	22,455,333	33,683	22,619
996	Hendricks County REMC	21,439,790	32,160	21,596
998	Henry County REMC	8,488,720	12,733	8,551
1141	Jackson County R.E.M.C.	24,492,164	36,738	24,671
1153	Jasper County REMC	8,068,729	12,103	8,127
1164	Jay County REMC	6,163,222	9,245	6,208
1171	Johnson County R.E.M.C.	16,759,557	25,139	16,882
1176	Kankakee Valley REMC	14,078,370	21,118	14,181
1217	Kosciusko County REMC	15,144,328	22,716	15,255
1237	LaGrange County REMC	6,368,329	9,552	6,415
1374	Marshall County REMC	6,102,010	9,153	6,146
1416	Miami-Cass County REMC	7,159,743	10,740	7,212
839	Midwest Energy Cooperative	205,544	308	207
1578	Newton County REMC	1,628,978	2,443	1,641
1586	Noble County REMC	10,951,051	16,427	11,031
1614	Northeastern REMC	25,143,082	37,715	25,326
1677	Orange County R.E.M.C.	7,976,436	E 11,965	8,035
1716	Parke County REMC	11,754,195	17,631	11,840
1726	Paulding-Putnam Electric Co-op, Inc.	3,358,354	E 5,038	3,383
1924	Rush County REMC	5,391,675	8,088	5,431
1985	Shelby County REMC	9,773,561	14,660	9,845
2025	South Central Indiana REMC	28,311,929	42,468	28,518
2040	Southeastern Indiana REMC	24,523,740	36,786	24,702
2048	Southern Indiana REC	11,350,089	17,025	11,433
2096	Steuben County REMC	6,791,806	10,188	6,841
2223	Tipmont REMC	18,452,855	27,679	18,587
2300	United REMC	19,368,007	29,052	19,509
2343	Utilities District of Western Indiana	16,835,879	25,254	16,958
2396	Wabash County REMC	7,748,535	11,623	7,805
2412	Warren County REMC	5,577,466	8,366	5,618
2474	White County REMC	7,423,690	11,136	7,478
2482	Whitewater Valley REMC	11,506,710	17,260	11,591
2660	WIN Energy	21,532,374	32,299	21,689
	Totals	\$ 510,151,836	\$ 765,228	\$ 513,867
		÷ 510,101,000	φ 100,220	\$ 010,007

PUBLIC UTILITY FEE BILLING FISCAL YEAR 1999-2000 BASED ON CALENDAR YEAR 1998 REVENUES SEWER UTILITIES

ID	COMPANY NAME	GROSS INTRA-STATE OPERATING REVENUE		GROSS UTILITY FEE	NET UTILITY FEE
80	American Suburban Utilities, Inc.	\$ 344,161		\$	\$ 347
131	Apple Valley Utilities, Inc.	171,274		257	173
139	Arlington Utilities, Inc.	14,425		22	15
2805	Boone County Utilities, Inc.	72,562		109	73
2798	Bowar Utility, L.L.C.	-		-	-
264	Brookview Utility Corp.	98,138	Е	147	99
398	Chimneywood Sewage Works, Inc.	10,416	Е	16	10
489	Community Utilities Gary, Inc.	181,204		272	183
528	Country Acres Property Owners Association	3,283		5	3
531	Country View Sewage Plant Inc.	41,339	Е	62	42
573	Dalecarlia Utility Corporation	37,350	Е	56	38
611	Devon Woods Utilities, Inc.	29,409		44	30
631	Doe Creek Sewer Utility	166,064		249	167
632	Driftwood Utilities, Inc.	335,218	Е	503	338
674	Eastern Hendricks County Utility, Inc.	113,055		170	114
678	Eastern Richland Sewer Corporation	685,433		1,028	690
733	Estates Utilities, Inc.	45,289		68	46
782	Flatfork Creek Utilities, Inc.	156,462		235	158
794	Forest Ridge Utilities, Inc.	12,720		19	13
812	Fox Chase Farms Utility Inc.	35,000		52	35
865	Gem Utilities, Inc.	-		-	-
901 000	Grandview Service Utility	34,758		52	35
909 959	Green Acres Utility, A Division of Mohr Construct			28	19
959 962	Hamilton Southeastern Utilities, Inc.	2,114,164		3,171	2,130 904
902 974	Hamilton Western Utilities, Inc.	897,279 4,806		1,346 7	904 5
974 977	Harbortown Sanitary Sewage Corporation Hardin Monroe, Inc.	12,895		19	13
977 984	Havenwood Utilities, Inc.	43,820		66	44
2045	Heir Industries, Inc.	25,154	F	38	25
1001	Henryville Sanitation	87,184	-	131	88
1004	Hessen Utilities, Inc.	5,722		9	6
1011	Highlander Village	71,344	Е	107	72
1019	Hillview Estates Subdivision Utilities, Inc.	22,507		34	23
1038	Hoosierland Vistas c/o Manufactured Homes Co		Е	78	52
1057	Hutuck Corporation	88,372		133	89
1070	Indian Springs Wastewater Management, Inc.	43,020		65	43
1130	Irishman's Run Farm Utility Company, Inc.	71,438	Е	107	72
1161	Jasper-Newton Utility Company, Inc.	77,396		116	78
1169	JLB Development, Inc.	36,107		54	36
1193	Kingsbury Utility Corporation	91,915		138	93
1246	Lakeland Lagoon Corp.	10,890	Е	16	11
1322	LMH Utilities Corporation	423,038		635	426
1358	M.E.K.A. Inc.	19,415		29	20
1364	Mapleturn Utilities, Inc.	281,227		422	283
2695	Mt. Pleasant Utilities, L.L.C.	-	_	-	-
1584	Nob Hill Utility Co., Inc.	77,955		117	79
1611	North Shore Public Utilities, Inc.	233,178		350	235
1619	Northern Richland Sewer Corporation	117,216	E	176	118
1654	Old State Utility Corporation	68,163	-	102	69
1850	Quiet Harbor Estates Homeowners Association,		E	5	3
1936	S & V Sewer, Inc.	69,836 16 245		105	70
1943	Salt Creek Services, Inc.	16,215		24	16
1947 1953	Sani Tech, Inc.	22,141		33	22 119
	Santee Utilities, Inc.	118,618	E	178 782	525
1996 2027	Shorewood Forest Utilities, Inc. South County Utilities, Inc.	521,306 126,696		782 190	525 128
2027	South Haven Sewer Works, Inc.	2,155,816		3,234	2,172
2032	South Paven Sewer Works, Inc.	2,155,816		3,234 86	57
2073	Southeastern Bartholomew Water Corporation	733,325		1,100	739
2103	Suburban Utilities, Inc.	102,229		153	103
2106	Sugar Creek Utility Company, Inc.	58,336		88	59
	· · · ·	52			

2137	Tamerix Lake Wastewater Treatment Plant	10,50	7	16	11
2218	Thralls Station, Inc.	80,83	6	121	81
2277	Twin Lakes Utilities, Inc.	935,49	6	1,403	942
2341	Utico, Inc.	-		-	-
2349	Utility Center, Inc.	3,136,94	2	4,705	3,160
2355	Valley Rural Utility Company	627,62	4	941	632
2455	Western Hancock Utilities	-		-	-
2476	White Lick Sewer, Inc.	544,38	4	817	548
1872	Wildwood Shores Utility Corp., Inc.	37,51	7 E	56	38
2694	Winfield Utilities, Inc.	71,48	7	107	72
2530	Wymberly Sanitary Works, Inc.	56,81	8 E	85	57
	Less: Bills smaller than \$50	(596,15	6)	(894)	(600)
	Totals	\$ 16,472,06	9 \$	24,708	\$ 16,593

PUBLIC UTILITY FEE BILLING FISCAL YEAR 1999-2000 BASED ON CALENDAR YEAR 1998 REVENUES TELECOMMUNICATION UTILITIES

		GROSS INTRA-STATE		GROSS	NET
ID	COMPANY NAME	OPERATING REVENUE		UTILITY FEE	UTILITY FEE
2728	1 Plus Savings, Inc.	\$ 57,526		\$ 86	\$ 58
2095	1-800-RECONEX, Inc.	-	E	-	-
2799	21st Century Telesis, Inc.	-	Е	-	-
2	360 Communications Company	-		-	-
3	360 Long Distance, Inc.	122,043		183	123
2678	A & A Communications, Inc.	10,549		16	11
8	A.R.C. Networks, Inc.	280		0	0
11 13	ACC National Long Distance Corp.	1,581		2 4,027	2
2783	Access Network Services, Inc. Access One, Inc.	2,684,828	Е	4,027	2,704
15	Access Point, Inc.	142,126	L	213	143
2549	Accutel Communications, Inc.			215	-
2772	ACI Corp.	_		_	_
2677	ACS Systems, Inc.	-	Е	-	-
2551	ACSI Local Switched Services, Inc.	_	E	_	-
19	ActiveTel L.D., Inc.	46,893		70	47
2793	Advanced Communications Group, Inc.	-	-	-	-
25	Advanced Management Services, Inc.	60,967	F	91	61
26	Advanced Telecommunication Network, Inc.	95,941		144	97
31	Affinity Corporation	104,110	-	156	105
34	Affinity Network, Incorporated	1,121	F	2	1
2825	Affordable Voice Communications	-	-	-	- '
35	Air Touch Paging of Kentucky, Inc.	850,596	F	1,276	857
2723	Airnex Communications, Inc.	-	-	-	-
37	AIS Telecommunications Services, Inc.	-	Е	-	-
48	All American Telephone, Inc.	34,453		52	35
2725	AllCom USA	-	-	-	-
2708	Alliance Group Services, Inc.	-		-	-
51	Allnet Communication Services, Inc.	4,690,175		7,035	4,724
52	Alpha Cellular	4,298,209		6,447	4,330
54	Alternate Communications Technology, Inc. (AC	25,763		39	26
55	Alternative Long Distance, Inc.	1,275,821	Е	1,914	1,285
58	Ambassador Communications	2,695		4	3
63	America One Communications, Inc.	562		1	1
73	American International Telephone, Inc.	2,526		4	3
75	American Long Lines, Inc.	181		0	0
77	American Network Exchange, Inc.	38,797		58	39
2726	American Nortel Communications, Inc.	-		-	-
79	American Paging Inc. of Indiana	805,147	Е	1,208	811
82	American Tel Group, Inc.	15,889	Е	24	16
84	American Telco, Inc.	5,249		8	5
2553	American Telcom Inc.	-	Е	-	-
2556	American Telecommunication Services, Inc.	17,882	Е	27	18
86	American Telecommunications Enterprise, Inc.	80,737	Е	121	81
88	American Telecommunications Systems, Inc.	7,628		11	8
90	American Telesource International, Inc.	-	Е	-	-
93	American Teletronics Long Distance, Inc.	-	Е	-	-
64	America's Tele-Network Corp.	151,353		227	152
2680	Americatel Corporation	514		1	1
96	Americom Communications, Inc.	-	Е	-	-
62	Amer-I-Net Services Corp.	42,706	Е	64	43
100	Ameritech Advanced Data Services of Indiana, In	12,645,241	Е	18,968	12,737
104	Ameritech Mobile Services, Inc.	12,942,288		19,413	13,037
106	Ameritel Pay Phones, Inc.	987,648	Е	1,481	995
107	AmeriVision Communications, Inc.	1,163,858		1,746	1,172
		54			

109	AMI Communications, Inc.	226,130	339	228
111	Amnex, Inc.		-	-
114	Anchor Communications Corporation	- E		-
127	Annox, Inc.	538,154	807	542
128	Answerphone & Radio Paging, Inc.	70,963	106	71
141	ASC Telecom, Inc.		-	-
144	Associated Network Partners, Inc.	- E		-
145	Association Administrators, Inc.	11,805	18	12
148	AT&T Communications of Indiana, Inc.	227,194,419	340,792	228,849
151	Atcall, Inc.	31,747	. 48	32
153	Athena International, L.L.C.	- E - E		-
2813 157	Atlantic Telephone Company	- ⊏ 25,989	- 39	-
2558	Atlas Communications, Ltd.	25,969 - E		26
2558 170	Atlas Equity, Inc.		- -	-
178	Ave-Info, Incorporated Axces, Inc.	- 44,837	- 67	- 45
199	BCI Corporation	44,037 - E		45
204	Bell Atlantic Communications, Inc.	5,266	- 8	- 5
2560	BellSouth BSE, Inc.	5,200	0	5
206	BellSouth Cellular Corp.	113,811,007	170,717	- 114,640
200	BellSouth Long Distance, Inc.	-	-	-
2745	Big Planet, Inc.	-		
2143	Bloomingdale Home Telephone Company, Inc.	162,857	- 244	164
222	Bloomington Cellular Telephone Co.	5,622,094	8,433	5,663
2562	BLT Technologies, Inc.	315,724	474	318
275	Budget Call Long Distance, Inc.	604,179	906	609
2563	Buehner-Fry, Inc.	96	0	009
288	Business Discount Plan, Inc.	2,034,171	3,051	2,049
289	Business Options, Inc.	36,897	55	37
203	Business Telecom, Inc.	88,065	132	89
2700	Buyers United International, Inc.	54,020	81	54
2752	Buy-Tel Communications, Inc.	-	-	-
297	C.D.M., Incorporated	22,322	33	22
298	C.M., Inc.	56,089	84	56
2729	Cable & Wireless Global Cards Services, Inc.	- E		-
301	Cable & Wireless USA, Inc.	2,946,862	4,420	2,968
305	Call Plus, Inc.	- E		-
308	Camden Telephone Company, Inc.	308,134	462	310
322	Capital Trade Group, Inc.	- E		-
323	CapRock Telecommunications Corp.	-		-
327	Caribbean Telephone and Telegraph, Inc.	-	-	-
2668	Catholic Telecom Inc.	- E	-	-
295	C-Call Corp.	- E		-
342	CDS Communications, Inc.	- E		-
344	Cellnet Telecommunications L.L.C. of Michigan	1,679	3	2
349	Cellular One/Greater South Bend	-	-	
350	Centennial Randolph Cellular Corp.	4,752,213	7,128	4,787
351	Centennial Tri-State Operating	6,523,711	9,786	6,571
362	Central Payphone Services, Inc.	- E		-
364	Century Indiana Cellular Corp.	-	-	-
365	Century Service Corp. V	- E	-	-
2807	CenturyTel Long Distance, Inc.	-	- -	-
366	Centurytel of Central Indiana, Inc.	887,939	1,332	894
371	CenturyTel of Odon, Inc.		-	-
368	CenturyTel Telecommunications, Inc.	178,055	267	179
1225	CEO Telecommunications	117,614	176	118
373	CFW Communications Services, Inc.	-	-	-
375	Chadwick Telecommunications Corp.	266	0	0
384	Charles S. Hayes	-	-	-
394	Chicago SMA Limited Partnership	40,306,611	60,460	40,600
2816	Ciera Network Systems, Inc.	-	-,	-
408	CIMCO Communications, Inc.	169,069	254	170
410	Cincinnati Bell Long Distance, Inc.	15,003,264	22,505	15,113
		55	•	,

412	Cincinnati Bell Telephone Co.	2,409,828	3,615	2,427
413	Cincinnati SMA Limited Partnership	27,614	41	28
418	Citizens Telecommunications Company	7,337	11	7
420	Citizens Telephone Corporation	1,067,791	1,602	1,076
423	Clarity Telecom LD Network Services, Inc.	13,435	20	14
432	Clay County Telephone	5,202,850	7,804	5,241
2765	Clear World Communications Corporation	1,509	2	2
444	Coast International, Inc.	12,545	19	13
445	Coast To Coast Telecommunications, Inc.		-	-
2571	Coastal Telecom Limited Liability Company	131,371	197	132
450	Coin Phones, Inc.	747,829	1,122	753
2572	Coleman Enterprises, Inc.	- E	-	-
454	Colorado River Communications Corp.	3,727 E	6	4
2705	Columbia Telecommunications, Inc.	- E	-	-
2691	Comcast Telecommunications, Inc.	10,518	16	11
463	Comdata Telecommunications Services, Inc.	45,050 E	68	45
464	ComLink, Incorporated		-	-
2733	Comm South Companies, Inc.	- E		_
468	Common Concerns, Inc.	E		
2809		-	-	-
	Communicate Technological System, L.L.C.	-	-	-
467	Communication Corporation of Indiana	6,233,434	9,350	6,279
466	Communication Corporation of Southern Indiana	1,223,528	1,835	1,232
474	Communication TeleSystems International, Inc.	476,537	715	480
2689	Communications Billing, Inc.	-	-	-
482	Communications Network, Inc. (Comnet)	- E	-	-
483	Communications Products, Inc.	-	-	-
2718	Communications Venture Corporation	- E	-	-
484	Communications Venture PCS Limited Partnersh	-	-	-
2720	Community Telephone Corporation	102,587	154	103
494	Comteck of Indiana, Inc.	- E	-	-
495	ComTel Computer Corporation	15,528	23	16
			25	10
2736	Comtex Corporation	- E	-	-
497	Comvest Corporation		-	-
499	Concord Network, Inc.	- E	-	-
500	Conetco Corporation	- E	-	-
502	Connect America Communications, Inc.	65,495	98	66
2575	ConnectAmerica, Inc.	6,709 E	10	7
506	Conquest Long Distance Corp.	-	-	-
509	Conquest Operator Services Corp.	1,215,808	1,824	1,225
2786	Consolidated Billing Provider, LLC	-	-	-
511	Consolidated Communications Public Services, I	- E	-	-
515	Contel of the South, Inc. d/b/a GTE Systems of Ir	3,114,621	4,672	3,137
2758	Convergent Commnications Services, Inc.	-	1,072	-
2814	CoreComm Indiana, Inc.	- E	_	_
			-	-
1640	CoreComm Newco, Inc.		60	40
2564	Corporate Calling Services, Inc.	- E	-	-
523	Corporate Services Telcom, Inc.	- E	-	-
537	Craigville Telephone Company	482,276	723	486
2577	CRG International, Inc.	25,524	38	26
553	Crystal Communications II	665 E	1	1
554	Crystal Communications, Inc.	- E	-	-
2579	CSI Corp.	13,559	20	14
2781	CTC Communications Corp.	2,910	4	3
561	CTN Telephone Network, Inc.	-	-	-
565	Custom Network Solutions, Inc.	1,041	2	1
2800	Cyberlight International, Inc.	-	_	
568	Cypress Telecommunications Corporation	_	_	_
		-	-	-
569	D.D.D. Calling, Inc.	44	0	0
2580	Dakota Services Limited	-	-	-
2760	DavelTel, Inc.	•	-	-
588	Dovisoo Martin County Bural Talanhana Carpara	4 500 004	0.000	1 505
0040	Daviess-Martin County Rural Telephone Corpora	1,523,884	2,286	1,535
2840	DBS Communications, Inc.	-	-	-
2840 603		1,523,884 - 16,456 56	2,286 - 25	1,535 - 17

		_	_	
605	Deltatel, Inc.			-
606	Delton Corporation		= -	-
612	DHC , Inc.	- 6		-
613	Dial & Save of Indiana, Inc.	- E	- 1	-
2808	DIECA Communications, Inc.	- 6	- 1	-
617	Digital Dial Communications, Inc.	- 6	E -	-
2787	Digital Teleport, Inc.	-	-	-
2581	Direct Connect, Inc.	11,151	17	11
623	Discount Call Rating, Inc.		≣ -	-
624	Discount Network Services, Inc.	7,260	- 11	7
2582	Discount Utilities, LLC		≣ -	'
626		3,166		- 2
	Discounted Long Distance, Incorporated		5	3
627	Diversified Communications, Inc.	60,064	90	61
2585	Diversified Communication Services, LLP	-		-
2819	DSLnet Communications, LLC		-	-
2739	Eagle Telecom, Inc.			-
680	Eastern International Telecom Corporation		≡ -	-
682	Eastern Telecommunications, Inc.	8,376	13	8
685	Easton Telecom Services, Inc.	28,076	42	28
1535	Eclipse Telecommunications, Inc.	278,063	417	280
688	Econophone, Inc.	1,308,650	1,963	1,318
688	Econophone Services, Inc.	249,960	375	252
2586	Efficy Group, Inc.	32,610	49	33
702	Eldridge Communications, Inc.		E -	-
704	Electric Lightwave, Inc.	-	-	-
706	Elenofono, Inc.	8,396	13	8
2724	Elias Ventures, Inc.		Ξ -	-
710	Elkhart Metronet, Inc.	4,455,214	- 6,683	4,488
2773	Enhanced Communications Network, Inc.	-	0,000	-,+00
2770		-	-	-
	Enhanced Communications Network, LLC	-	-	-
726	Epoch Networks, Incorporated	-	-	-
727	Equal Net Corporation	92,030	138	93
729	EQuality, Inc.	1,826	3	2
2823	erbia Network, Inc.	- 1		-
2769	Ernest Communications, Inc.	-	-	-
739	Evansville Cellular		-	-
2636	Evercom Systems, Inc.		≡ -	-
745	Excel Telecommunications, Inc.	12,897,666	19,346	12,992
2589	Facilicom International, L.L.C.			-
2741	FaxNet Corporation	34 E	Ξ 0	0
619	FaxSav	625	1	1
2761	FBN Indiana, Inc.	-	-	-
763	Federal Discount Communications, Inc.	- E		-
764	Federal TransTel, Inc.	-	-	-
774	Fibernet, Inc.			-
777	First American Network	- E	Ξ -	-
2750	FirstWorld Communications, Inc.	-	-	-
780	Five Star Telecom, Inc.	- 6		-
784	Fleet Call of Utah, Inc.	- 6	E -	-
2591	Focal Communications Corporation of Illinois	-	-	-
2782	Freedom Communications Corp.	-	-	-
834	Frontier Communications International, Inc.	-	-	-
835	Frontier Communications of Indiana, Inc.	1,039,501	1,559	1,047
837	Frontier Communications of the West, Inc.	2,586,613	3,880	2,605
838	Frontier Communications of Thorntown, Inc.	950,322	1,425	957
2592	Frontier Telemanagement Inc.	59,379	89	937 60
	-		_	
843	Future Telephone Communications, Inc.			-
851	Gary Cellular Telephone Co.	30,744,695	46,117	30,969
858	Gateway Technologies, Inc.	114,103	171	115
861	GE Capital Communication Services Corporation	613,887	921	618
862	Geetingsville Telephone Company, Inc.	249,312	374	251
880	Global Rate Processing, Inc.		-	-
881	Global Tel*Link Corporation	- E 57	= -	-
		01		

883	Global TeleMedia International, Inc.	514 E	1	1
885	Global Telephone Corporation	9,245	14	9
2785	Globalcom, Inc.	- E	-	-
2810	Glyphics Communications, Inc.	-	-	-
888	Golden Harbor of Indiana, Inc.	-	-	-
897	Grand River Communications, Inc.		-	-
906	Great Lakes Telecommunications Corp.	- E	-	-
920	Greene Electronics	10,404 E	16	10
933	Group Long Distance, Inc.	167,730	252	169
935	GST Net, Inc.	9,215	14	9
2818	GTC Telecom		-	-
2594	GTE Communications Corporation	7,101,521 E	10,652	7,153
938	GTE Mobilnet of Fort Wayne Ltd. Partnership	26,911,733	40,368	27,108
939	GTE Mobilnet of Indiana Ltd. Partnership	128,343,471	192,515	129,278
940	GTE Mobilnet of Indiana RSA #1 Limiter Partners	4,379,615	6,569	4,412
941	GTE Mobilnet of Indiana RSA #3 Limited Partner	6,958,615	10,438	7,009
942	GTE Mobilnet of Indiana RSA #6 Limited Partner	9,698,830	14,548	9,769
943	GTE Mobilnet of Indianapolis Limited Partnership	- E	-	-
945	GTE Mobilnet of Terre Haute Limited Partnership	8,259,039	12,389	8,319
513	GTE North - Indiana Operations (Contel)	66,725,934	100,089	67,212
947	GTE North Incorporated - Indiana Operations	327,352,038	491,028	329,736
949	GTE Telecom Incorporated	12,634,444	18,952	12,726
951	GTE Telecommunication Services Incorporated	-	-	-
2713	GTE Wireless of the Midwest Incorporated	15,236,783	22,855	15,348
2714	GTE Wireless of the South Incorporated	7,050,327	10,575	7,102
954	GTN Corp.		-	-
969	Hancock Rural Telephone	3,187,872	4,782	3,211
992	Heartline Communications, Inc.	- E	-	-
1002	Hertz Technologies, Inc.	48,115	72	48
1006	Hi-Rim Communications, Inc.	- E	-	-
2746	HJN Telecom, Inc.		-	-
1021	HLC - INTERNET, INCORPORATED	- E	-	-
1029	Home Owners Long Distance, Inc.	4,123	6	4
1030	Home Telephone Company of Pittsboro, Inc.	1,271,796	1,908	1,281
1031	Home Telephone Company, Inc.	1,389,834	2,085	1,400
1034	Homeowners Long Distance, Inc.	10,056 E	15	10
1043	Hospitality Communications Corporation	-	-	-
2792	Hyperion Communications of Indiana, L.P.	-	-	-
1062	ICG Telecom Group, Inc.	1	0	0
1065	IdealDial Corporation	-	-	-
1116	IDT America, Corp.	-	-	-
754	I-Link Communications, Inc.	44,100	66	44
1068	Inacom Communications, Inc.	20,935	31	21
1523	Incomnet Communications Corporation	136,024	204	137
1072	Indiana Bell Telephone Company, Incorporated	875,483,401	1,313,225	881,860
1073	Indiana Cellular Corp.	5,564,010	8,346	5,605
2788	Indiana Fones, Inc.	- E	-	-
1081 1082	Indiana Paging Network, Inc. Indiana RSA 1, Inc.	7,092,166 E - E	10,638	7,144
1082	Indiana RSA 1, Inc. Indiana RSA 2 Partnership		-	-
1083	Indiana RSA 2 Partitership		17,179	11,536
1085	Indiana RSA No. 4 Indiana RSA No. 5	9,974,854 E	14,962	10,048
1085		4,302,707 E	6,454	4,334
	Indiana RSA No. 7	- E - E	-	-
2789	Indiana Telephone Co., Inc.	- E	-	-
1100	Inmark, Inc.		-	-
1102	Innovative Telecom Corporation	16,274	24	16
2596 1103	Insurance Information Exchange, L.L.C.	21 - E	0	0
1103	Integrated Teletechnologies, Inc.	- E 12,647	- 19	- 10
1105	Intelicom International Corp. Intellicall Operator Services, Inc.	366,844	550	13 370
1108	Intellical Operator Services, Inc.	366,844 - E	550	370
2598	Intellicom Solutions, Inc. Intelnet International Corp.	- E 2,294	- 3	- 2
2596	InterAccess Telecommunications Co.	<u></u>	-	ک
2130		58	-	-

1111	Intercontinental Communications Group, Inc.	5,165	E	8	5
1113	Intermedia Communications, Inc.	991,219		1,487	998
1114	International Charity Network, Inc.	-		-	-
2804	International Exchange Communications, Inc.	-	E	-	-
1120	International Telcom, LTD.	304		0	0
1121	International Telecommunications Corp.	588,795		883	593
2599	International Tele-Services, Inc.	-	Е	-	-
2802	Inter-Tel NetSolutions, Inc.	11,695	-	18	12
2802	Inter-Tel NetSolutions, Inc.	-		10	12
1136	IXC Communications Services, Inc.	82,674		124	- 02
					83
1165	JD Services, Inc.	73,283	-	110	74
1175	Journey Telecom International, Inc.	-	E	-	-
1178	KCI Long Distance, Inc.			-	-
2716	Kentucky CGSA	2,579,207		3,869	2,598
1188	Key Communication Management Inc.	3,977	E	6	4
1201	KMC Telecom II, Inc.	31,173		47	31
2821	KMC Telecom III, Inc.	-		-	-
1214	Kokomo Celltelco	5,626,795		8,440	5,668
1233	Lafayette Radiotelephone Company	109,428	E	164	110
1271	LCI International Telecom Corp.	10,358,107		15,537	10,434
2710	LD Network Services, Inc.		E	-	-
1275	LDC Telecommunications, Inc.	258,428		388	260
1277	LDD, Inc.	200,420	-	-	200
1284		174 209		261	- 175
	LDM Systems, Inc.	174,208			
1286	Least Cost Routing d/b/a Long Distance Charges	542,297	-	813	546
1285	Least Cost Routing, Inc.	22,285	E	33	22
1295	Lecnet, Inc.	-		-	-
2815	Legends Communications, Inc.	-		-	-
2767	Level 3 Communications, LLC	-		-	-
1306	Ligonier Telephone Company, Inc.	1,351,391		2,027	1,361
1324	Local Line America, Inc.	2,170		3	2
2742	Logix Communications Corporation	-		-	-
2791	London Telecom Network, Corp.	1,316		2	1
2775	Long Distance America, Inc.	-		-	-
1331	Long Distance Direct Holdings, Inc.	23,105	Е	35	23
1333	Long Distance International, Inc.	150,624	_	226	152
1336	Long Distance of Michigan, Inc.	108,535		163	109
1337	Long Distance Services, Inc.	16,506		25	17
1339	Long Distance Wholesale Club	2,003,848		3,006	2,018
	Lyrihn Communications, Inc.	2,003,040	_	3,000	2,010
1356	•	-	E	-	-
2722	Main Street Telephone Company	-		-	-
1383	Matrix Telecom, Inc.	234,356	-	352	236
2822	Maxxis Communications, Inc.	-	E	-	-
1385	MCI Worldcom Telecommunications Corporation	82,030,512	_	123,046	82,628
1388	MCImetro Access Transmission Services, Inc.	-	E	-	-
1389	McLeod Telemanagement, Inc.	-	E	-	-
2607	McLeodUSA Telecommunications Services, Inc.	2,374,864		3,562	2,392
1397	Mega Communications, Inc.	3,574,271		5,361	3,600
2777	Megsinet-CLEC, Inc.	-		-	-
1402	Merchants & Farmers Telephone Company, Inc.	509,318		764	513
2796	Mercury Marketing Company, Ltd.	-		-	-
1403	Meridian Telecom Corporation	-		-	-
1408	META RCC, Inc.	-	Е	-	-
5	Metrocall	15,944	-	24	16
1409	MetroLink Communications, Inc.	-	E	-	-
1412	Metropolitan Fiber Systems of Indianapolis, Inc.	148,346		223	149
			L		
1418	Michiana Metronet - Fort Wayne	13,809,199		20,714	13,910
2608	MiComm Services, Inc.	-	-	-	-
1427	Midcom Communications, Inc.	-	E	-	-
1434	Midway Communications Co.	-	E	-	-
1437	Midwest Telecom of America, Inc.	666,280		999	671
2826	Miles Communications, Inc.	-		-	-
1443	Millennium Group Telemanagement, LLC	35,953		54	36
		59			

1450	Minimum Boto Driving Inc		F		
1452	Minimum Rate Pricing, Inc.	-	Е	-	-
1462	Mobile Phone System, Inc.	-		-	-
1463	Mobilecomm of the Northeast, Inc.	4,609,552		6,914	4,643
1464	Mobilemedia Paging, Inc.	-		-	-
1467	Monon Telephone Company, Inc.	929,080	-	1,394	936
1500	MTC Telemanagement Corporation	3,684	E	6	4
1502	Mulberry Co-op Telephone	862,042		1,293	868
1506	Muncie Cellular Telephone Co.	3,471,568	-	5,207	3,497
1509	Murdock, Remmers & Associates	1,122	E	2	1
1511	Mutual TelCom, Inc.	-		-	-
2675	MVX Communications, LLC	-		-	-
1521	National Accounts Inc.	109,147	_	164	110
2693	National Collegiate, Inc.	-	Е		-
2611	National Telecom, Inc.	3,476	_	5	4
2702	Nations Tel, Inc.	-	E	-	-
1525	Nationwide Communications, Inc.	-	Е	-	-
2703	Net2000 Communications Services, Inc.	-	_	-	-
1531	NeTel, Inc.	48,562	Е	73	49
1529	NET-tel Corporation	139,445	_	209	140
1533	Network America, Inc.	77,132		116	78
2778	Network Billing Systems, L.L.C.	-	E	-	-
2795	Network International, LC	-	Е	-	-
2612	Network Operator Services, Inc.	2,083		3	2
1537	Network Plus, Inc.	184,573		277	186
1539	Network Services, Inc.	-	Е	-	-
1542	New American Phone Co., Inc.	-	Е	-	-
1549	New Century Telecom, Inc.	1,340		2	1
2613	New Concept Communications, LLC	811	Е	1	1
1558	New Lisbon Telephone Co., Inc.	340,233		510	343
2615	New Media Telecommunications, Inc.	37,140		56	37
2751	New Millennium Communications Corp.	-		-	-
2806	New Millennium ConQuest Operator Service Cor	-	Е	-	-
1563	New Par	2,751,703		4,128	2,772
1564	New Paris Telephone, Inc.	1,103,181		1,655	1,111
2757	Nexstar Communications, Inc.	-	Е	-	-
2616	Nextel West Corp.	1,989,778	Е	2,985	2,004
2754	NEXTLINK Indiana, Inc.	-	Е	-	-
1581	NI Telecomm, Inc.	-	Е	-	-
2812	Nor Communications, Inc.	-		-	-
1590	NorLight, Inc.	121,698		183	123
1592	Norstan Network Services, Inc.	62,091		93	63
2618	North American Telecommunications Corporation	-	Е	-	-
1594	North American Telephone Network, L.L.C.	206,173		309	208
1621	Northwest Communications, Inc.	-	Е	-	-
1625	Northwestern Indiana Telephone Company, Inc.	7,156,848		10,735	7,209
1628	NOS Communications, Inc.	739,728		1,110	745
1631	NOSVA, Limited Partnership	280,687		421	283
2676	Nova Telecom, Inc.	-	Е	-	-
2712	NOW Communications, Inc.	-		-	-
2619	NTI Telecom, Inc.	-		-	-
2672	NXLD Company	1,711		3	2
1632	NYNEX Long Distance Company	10,024		15	10
2707	OmniCall, Inc.	-		-	-
2679	Omniplex Communications Group, LLC	-		-	-
1658	On Sonde Communications Corp.	-	Е	-	-
1660	One Call Communications, Inc.	-	_	-	-
1662	One Step Billing, Inc.	7,399	E	11	7
2621	One Stop Telecommunications, Inc.	-	_	-	-
1664	One To One Communications, Incorporated	-	E	-	-
1665	OneComm Corporation, N.A.	-	Е	-	-
1666	OneStar Long Distance, Inc.	46,458		70	47
1671	Operator Communications, Inc.	84,745		127	85
1672	Operator Service Company	6,634 60		10	7

4070	Ontinent				
1676	Opticom	-	E	-	-
1694 2779	Overlook Communications International Corp. Paetec Communications	6,380 19	E	10	6 0
1697		19	Е	0	0
2715	Page America Inc. %Metrocall, Inc.	- 15,783,742	E	- 23,676	- 15,899
1698	Pagenet Paging Network of Illinois	6,263,905	F	9,396	6,310
1705	Pantel Communications, Inc.	8,242	L	9,390	8
1712	Paradigm Communications Corporation	14,619		22	15
2685	Park N' View, Inc.	-		-	-
1740	Pennsylvania Alternative Communications, Inc.	-		-	-
2731	Perry-Spencer Communications, Inc.	-		-	-
1750	Perry-Spencer Rural Telephone Co-Op., Inc.	3,181,937		4,773	3,205
1766	Phoenix Network, Inc.	86,444		130	87
1768	Phone Calls, Inc.	-	Е	-	-
2762	Phone-Link, Inc.	-		-	-
1772	PhoneTel Technologies, Inc.	-		-	-
1774	Phonetime, Inc.	-		-	-
1798	PNG Telecommunications, Inc.	50,227	Е	75	51
1812	Preferred Carrier Services, Inc.	59,331		89	60
1814	Preferred Telecom, Inc.	-	Е	-	-
2730	PremierCom, Inc.	3,944		6	4
1818	Premiere Communications, Inc.	87,389	Е	131	88
2780	Premio, Inc.	214		0	0
2794	Prime Time Communications Inc.	-		-	-
2688	Primecall, Inc.	-		-	-
1821	Primus Telecommunications, Inc.	3,716		6	4
1828	Professional Communications Management Serv	-	E	-	-
2801	Promise-Net International, Ltd.	-	E	-	-
1829	Protel Advantage, Inc.	6,997		10	7
1830	Providian Group, LLC	-	E	-	-
1833	PSP Marketing Group, Inc.	-	E	-	-
1835	PTT Telekom, Inc.	4,924		7	5
1837	Pulaski White Telephone	992,404	_	1,489	1,000
1839	Q Media Company-Paging, Inc.	-	E	- ,	-
1840	QAI, Incorporated	645		1	1
1841	QCC, Inc.	42,866		64	43
1848	Quest Telecommunications, Inc.	299,004		449	301
2706	Quick-Tel Communications, Inc.	16,736	-	25	17
2624	Quintelco, Inc.	-	Е	-	-
1852	Qwest Communications Corporation	842,263		1,263	848
1853 471	Radio Communications, Inc.	-		-	-
	RCN-Long Distance Company	1,649	Е	2	2
2690 1877	Remo Enterprise, Inc. Richmond Communications	- 477,354	E	- 716	- 481
1900	Robert Cefail & Associates American Inmate Cor	477,304	Е	-	401
1900	Rochester Telephone Company, Inc.	2,957,652	L	4,436	2,979
1911	Ronald Phelps	2,007,002		-,+00	2,575
1919	RRV Enterprises, Inc.	272,440		409	274
2764	RSL COM Primecall, Inc.	57,761		87	58
1921	RSL COM U.S.A., Inc.	412		1	0
2759	RTC Communications Corp.	-		-	-
1939	S & W Telephone Co.	55,376		83	56
2674	Satellink Paging, LLC	-		-	-
2626	SBR, Inc.	-		-	-
1970	SeTeL, L.L.C.	5,898		9	6
1977	Shared Communications Services, Inc.	283		0	0
1979	Shared Technologies, Inc.	-	Е	-	-
2628	Shared Telcom Services, Inc.	2,236,486		3,355	2,253
2721	SIGECOM, LLC	-	Е	-	-
2003	Skytel Corp.	3,113,486		4,670	3,136
2735	Smart Call, Inc.	-	Е	-	-
2006	SmarTalk TeleServices, Inc.	402,732		604	406
2629	SmartStop, Inc.	- 61		-	-
		01			

2010	Smithville Telephone Company, Inc.	13,078,533	19,618	13,174
2012	SNET America, Inc.	1,861	3	2
2021	South Bend Metronet, Inc.	13,746,219	20,619	13,846
2023	South Bend-Mishawaka MSA Limited Partnership	35,230,030	52,845	35,487
2043	Southeastern Indiana Rural Telephone Cooperati	2,126,124	3,189	2,142
2050	Southern Indiana RSA Limited Partnership	25,220,571	37,831	25,404
2057	Southwestern Bell Communications Services, Inc	9,265	14	9
2058	Southwestern Bell Communications Services-Illin	-	E -	-
2059	Southwestern Bell Communications Services-Ind	-	E -	-
2060	Southwestern Bell Mobile Systems	-	E -	-
2756	Special Accounts Billing Group, Inc.	-	-	-
2063	Speer Virtual Media, Ltd.	2,255	3	2
2069	Sprint Communications Company, L.P.	33,637,518	50,456	33,883
2817	ST Long Distance, Inc.	-	-	-
2633	St. Vincent Hospital And Health Care Center, Inc.	212,909	E 319	214
2087	Starcomm America, Inc.	-	-	-
2089	Starlink Communications, LLC	2,790	4	3
2091	Startec Global Licensing Company	2,858	4	3
2711	State Communications, Inc.	_,000	E -	-
2543	Stormtel, Inc.	7,986	- 12	8
2113	Sunman Telecommunications Corporation	1,652,533	2,479	1,665
2112	Sunman Telecommunications Corporation Long	-	E -	-
2116	Suntel North America, Inc.	-	E -	_
2755	Supra Telecommunications and Information Syst	_		_
2122	Swayzee Telephone Company, Inc.	510,054	765	514
2122	Sweetser Rural Telphone Company, Inc.	1,152,474	1,729	1,161
2727	Taylored Networks, Inc.	57,526	86	58
2141	TCG Indianapolis	1,448,410		1,459
2683	Tel Tec, Inc.	1,440,410		1,400
2003	Telcam, Telecommunications Company of the Ar	- 10,963	E 16	- 11
		1,938,618		
2638 2152	Telco Holdings, Inc.		2,908	1,953
2748	Telco Partners, Inc.	1,011 343	2 1	1 0
2140	Telcorp, Ltd.		8	6
2161	Telec, Inc	5,657	0	0
	Telecare, Inc.	-	-	-
2162	TeleCentre of Indiana, Inc.	-	-	-
2164	Telecom One, Inc.	17,269	26	17
2686	Telecom Resources, Inc.	-	с -	-
2803	Telecommunications Cooperative Network, Inc.	-	E -	-
2166	Telecommunications Resources, Inc.	196,108	294	198
2171	Teleconnect Long Distance Services and System	4,700,007	7,050	4,734
2172	TeleDebit, L.P.	617	E 1	1
2692	Teleglobe USA Inc.	-		-
2175	Telegration, Inc.		E -	-
2176	Telegroup, Inc.	87,800	132	88
2178	TeleHub Network Services Corporation	9,291	14	9
2641	Telephone Company of Central Florida, Inc.	419	1	0
2684	Telephone Technologies, Inc.	-	-	-
2682	Teligent, Inc.	-	-	-
2637	Tel-Link, L.L.C.	-	-	-
2784	TelQuest Communications, Inc.	-	-	-
2146	Tel-Save, Inc.	1,518,128	2,277	1,529
2191	TelSave Corporation	671	1	1
2193	Telscape International, Inc.	-	-	-
2195	Teltrust Communications Services, Inc.	256,356	385	258
2199	Terre Haute Cellular Telephone Co.	6,157,821	9,237	6,203
2201	Tex-Com, Inc.	2,705,758	4,059	2,725
2207	The Concord Network, Inc.	-	E -	-
2208	The Dodson Group, Inc.	87,885	132	89
2824	The Free Network, L.L.C.	-	-	-
2824	The Free Network, L.L.C.	-		-
2210	The Furst Group, Inc.	502,907		507
2212	The Phonco, Inc.	- 62	E -	-
		~-		

2220	Thrifty Call, Inc.	158,288	237	159
2222	Time Warner Communications of Indiana, L.P.	324,536 E	487	327
2228	Tipton Telephone Company, Inc.	3,190,441	4,786	3,214
2231	TLX Communications, Inc.	-	1,100	0,211
		-	-	-
2133	T-Netix, Inc.		-	-
2237	Total Telecommunications, Inc.	- E	-	-
2239	TotalTel USA Communications, Inc.	5,766 E	9	6
2681	TotalTel, Inc.	10,590	16	11
2242	Touch 1 Communications, Inc.	142,335	214	143
2243	Touch 1 Long Distance	313,328	470	316
2245	Touchtone Network, Inc.	- E	-	-
2247	Trans National Communications, Inc.	278,047	417	280
2249	Transcommunications, Inc.	110,293	165	111
2776	Treasuretel, Inc.	- E	-	
2251	TresCom USA, Inc.	4,250	6	4
2258	Triax Telecom, Inc.	-	-	-
2643	Tri-County Long Distance Company	-	-	-
2253	Tri-County Telephone Co., Inc.	2,909,879	4,365	2,931
2644	Tri-County Telephone Company, Inc.	34,415	52	35
2768	TRI-M Communications, Inc.	28,879	43	29
2271		321,428	482	324
	TTI National, Inc.			324
2687	TVMAX Telecommunications, Inc.	- E	-	-
2274	TW Communications, Inc.	12,382 E	19	12
2278	U S West Interprise America, Inc.	- E	-	-
2280	U.S. Central	- E	-	-
2281	U.S. Digital Network Limited Partnership	- E	-	-
2747	U.S. Network Services, Inc.	-	-	-
2286	U.S. Osiris Corporation	1,696	3	2
2287				
	U.S. Republic Communications, Inc.	228,407	343	230
2288	U.S. South Communications, Inc.		-	-
2290	U.S. Telco, Inc.	- E	-	-
2293	U.S. Telecom, Inc.	6,281,039	9,422	6,327
2296	UniDial Communications, Inc.	1,522,118	2,283	1,533
2709	UniDial Telecommunications LLC	- E	-	-
2646	United Services Telephone, LLC	290,664	436	293
2302	United States Cellular Corporation	- E	-	
2304	United States Digital Network	- E	_	_
			-	-
2305	United States Digital Network, LP	- E	-	-
2744	United States Telecommunications, Inc.	- E	-	-
2306	United Telecom Of America, Inc.	-	-	-
2307	United Telephone Company of Indiana, Inc.	111,390,060	167,085	112,201
2701	Uni-Tel Communications Group, Inc.	- E	-	-
2319	Universal Network Services of Indiana, Inc.	44,153 E	66	44
2323	US ONE Communications Services Corp.	- E	-	-
2647	US Tel Corporation	61,571	92	62
2326	US WATS, Inc.	26,605	40	27
2279	US West Long Distance, Inc.	11,346	17	11
2327	US Xchange of Indiana, L.L.C.	1,403 E	2	1
2329	USA Calling, Inc.	- E	-	-
2330	USA Global Link, Inc.	- E	-	-
2332	USA Mobile Communications, Inc. II	19,466,317 E	29,199	19,608
2333	USA Tele Corp.	- E	-	· -
2650	USB, INC.	- E	-	-
2651	USBG, Inc.	3,362	5	3
2282	USLD Communications, Inc.	330,079	495	332
2334	USN Communications Long Distance, Inc.	175,505	263	177
2653	USN Communications Midwest, Inc.	260,338	391	262
2336	USN Communications, Inc.	- E	-	-
2766	USN Wireless, Inc.	-	-	-
2337	UStel, Inc.	- E	-	-
2339	USX Consultants, Inc.	54,676	82	55
2339	Utility Analysts, Inc.	0-7,070	- 52	
			-	-
2352	V.I.P. Telephone Network, Inc.	5,250 E 63	8	5
		~~		

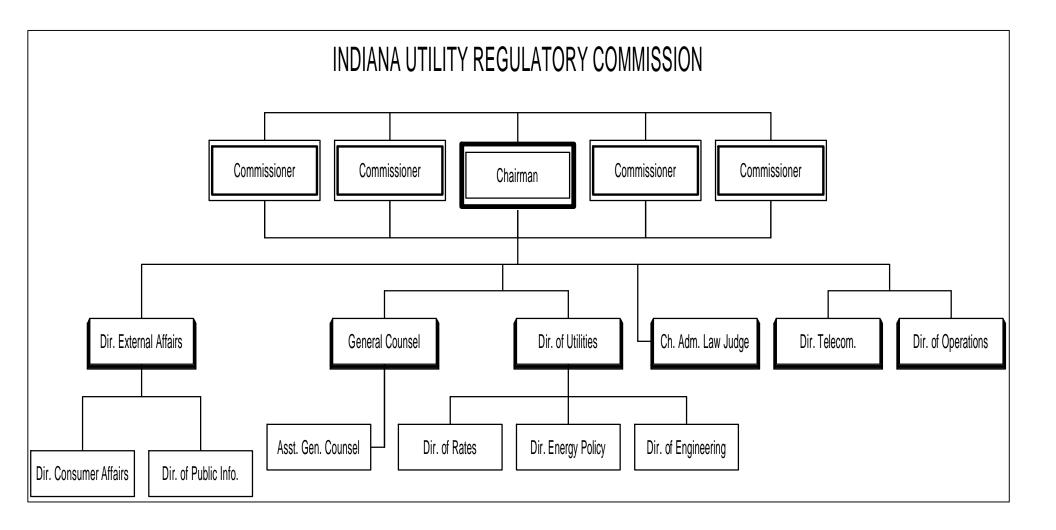
2362	Value-Added Communications, Inc.	-		-	-
2370	VarTec Telecom, Inc.	5,078,861		7,618	5,116
2763	Vast-Tel Communications, Inc.	-		-	-
2384	Vista Group International, Inc.	372,841		559	376
2386	Vista International Communications, Inc.	49,991		75	50
2656	VoCall Communications Corp.	83,885		126	84
2391	Voice Telephone Company	-	Е	-	-
2392	Voicecom Systems, Inc.	8,191	Е	12	8
2420	Washington Co. Telephone	1,168,873		1,753	1,177
2431	Wats International Corproration	-	Е	-	-
2433	WATS/800, Inc.	29,393	Е	44	30
2450	West Point Telephone Company, Inc.	327,550		491	330
2658	WESTEL	-		-	-
2717	Westel Milwaukee Company, Inc.	33,148,038		49,722	33,389
2454	WESTEL-INDIANAPOLIS COMPANY, INC.	-	Е	-	-
2659	Western Tele-Communications/Retail Sales Grou	-		-	-
2464	Westinghouse Electric Corporation	298,532		448	301
2820	Williams Communications, Inc.	-		-	-
2502	WinStar Gateway Network, Inc.	9,348		14	9
2504	WinStar Wireless of Indiana, Inc.	1,023,537		1,535	1,031
2507	WirelessCo, L.P.	12,278,805		18,418	12,368
2514	Working Assets Funding Service, Inc.	205,732		309	207
2516	World Link Communications, Inc.	-	Е	-	-
2520	World Telecom Group, Inc.	-	Е	-	-
2522	World Wide Communications, Inc.	9,005	Е	14	9
2525	WorldCom Network Services	16,276,616		24,415	16,395
2663	WorldCom Technologies, Inc.	16,532,896		24,799	16,653
2526	Worldcom, Inc.	-	Е	-	-
2665	WorldTouch Communications, Inc.	-	Е	-	-
2532	XIEX Communications, Inc.	-	Е	-	-
2790	Xila Communications, Inc.	-	Е	-	-
2534	Xtracom, Inc.	-		-	-
2540	Yeoman Telephone Company, Inc.	580,777		871	585
2546	Zenex Long Distance, Inc.	12,300		18	12
2737	Z-Tel Communications, Inc.	-		-	-
	Less: Bills smaller than \$50	(1,758,819)		(2,638)	(1,722)
	Totals	\$ 2,658,115,452	\$	3,987,173	\$ 2,677,525

PUBLIC UTILITY FEE BILLING FISCAL YEAR 1999-2000 BASED ON CALENDAR YEAR 1998 REVENUES WATER UTILITIES

		GROSS INTRA-STATE		GROSS	NET
ID	COMPANY NAME	OPERATING REVENUE		UTILITY FEE	UTILITY FEE
80	American Suburban Utilities, Inc.	\$ 34,217	\$	51	\$ 34
116	And-Tro, Inc.	391,062		587	394
131	Apple Valley Utilities, Inc.	57,601		86	58
139	Arlington Utilities, Inc.	14,515		22	15
180	B & B Water Project, Inc.	415,756		624	419
214	Big Walnut Water Company, Inc.	60,418	Е	91	61
2797	Boone County Utilities, LLC	74,590		112	75
267	Brown County Water Utility, Inc.	1,457,991		2,187	1,469
337	Cataract Lake Water Corporation	315,631		473	318
433	Clay Utilities, Inc.	622,203		933	627
437	Clinton Township Water Co., Inc.	226,307	_	339	228
528	Country Acres Property Owners Association	2,263		3	2
544	Crawford County Rural Water System Co. Inc.	306,440		460	309
573	Dalecarlia Utility Corporation	22,093	E	33	22
582	Darlington Water Works, Inc.	106,156		159	107
594	Decatur County Rural Water	282,585		424	285
660	East Fork Water, Inc.	394,367		592	397
664	East Lawrence Water Corporation	973,418		1,460	981
670	Eastern Bartholomew Water Corporation	1,160,167		1,740	1,169
673	Eastern Heights Utilities	1,273,091		1,910	1,282
677	Eastern Morgan County Rural Water Company, I		_	812	545
698	Edwardsville Water Corporation	1,053,747	F	1,581	1,061
733	Estates Utilities, Inc.	78,004		117	79
743	Everton Water Corporation	87,811	_	132	88
760	Fayette Township Water Association, Inc.	163,778	F	246	165
790	Flowing Wells, Inc.	284,308		426	286
792	Floyds Knobs Water Co., Inc.	416,986		625	420
821	Franklin County Water Association, Inc.	719,140		1,079	724
872	German Township Water District, Inc.	1,029,448		1,544	1,037
874	Gibson Water, Inc.	527,739	_	792	532
904	Grantsburg Rural Water, Inc.	20,822	Е	31	21
962	Hamilton Western Utilities, Inc.	1,178,938		1,768	1,188
975	Harbour Water Corporation	918,204		1,377	925
984	Havenwood Utilities, Inc.	18,780		28	19
1004	Hessen Utilities, Inc.	8,583		13	9
1008	High Tech Communications of Indiana Inc.	-		-	-
1017	Hillsdale Water Corporation	69,197		104	70
1090	Indiana-American Water Company, Inc.	66,313,758		99,471	66,797
1096	Indianapolis Water Company	80,490,745		120,736	81,077
1128	Ireland Utilities	-		-	-
1138	J.B. Waterworks, Inc.	36,674		55	37
1142	Jackson County Water Utility, Inc.	1,619,446		2,429	1,631
1161	Jasper-Newton Utility Company, Inc.	10,138	_	15	10
1167	Jennings Water Inc.	1,032,854	F	1,549	1,040
1193	Kingsbury Utility Corporation	118,584		178	119
1210	Knox County Water, Inc.	357,982		537	361
1222	L. & S. Community Water Company, Inc.	35,575		53	36
1302	Liberty Water Corporation	24,460		37	25
1312	Lincoln Utilities, Inc.	428,793		643	432
1364	Mapleturn Utilities, Inc.	158,043		237	159
1380	Marysville Otisco Nabb Water Corporation	365,779		549	368
1391	Mecca Water Works Inc.	112,303	E	168	113
1488	Morgan County Rural Water Corporation	691,582		1,037	697
1598	North Dearborn Water Corporation	528,813		793	533
1602	North Lawrence Water Corporation	1,155,612 65		1,733	1,164

1000			04.075.444		04.040		04.400
1623	Northwest Indiana Water Company		21,275,414		31,913		21,430
1691 1699	Otwell Water Corporation		- 173,304		-		- 175
	Painted Hills Utility Corporation		•		260		
1728 1733	Paxton Water Corporation Pence Water Works		168,207 7,324	_	252 11		169 7
1733	Peoples Water Company Incorporated		7,324				1
1740	Perry Water System, Inc.		- 85,148		- 128		- 86
1777	Pike-Gibson Water Inc.		727,404		1,091		733
1780	Pioneer Water, LLC		56,649		85		57
1781	Pipe Creek Water Company		22,033		33		22
1791	Pleasant View Utilities, Inc.		17,329		26		17
1804	Posey Township Water Corporation		279,601		419		282
1854	Ramsey Water Company, Inc.		913,643		1,370		920
1859	Reelsville Water Company, Inc.		225,607		338		227
1875	Rhorer Harrel & Schacht Roads Water Corporat	ti	47,162		71		48
1889	Riverside Water Co., Inc.		194,424		292		196
1922	Rural Membership Water Corporation of Clark C	20	389,309		584		392
1928	Russell Road Water Corporation		114,461	Е	172		115
1943	Salt Creek Services, Inc.		16,215		24		16
1971	Shaded Acres Water Company		1,784	Е	3		2
1973	Shady Hills Utility Co.		15,984	Е	24		16
1975	Shady Side Drive Water Corporation		7,192		11		7
1996	Shorewood Forest Utilities, Inc.		194,821	E	292		196
2000	Silver Creek Water Corporation		1,155,713		1,734		1,164
2018	South 43 Water Association, Inc.		124,322		186		125
2034	South Lawrence Utilities, Inc.		606,750		910		611
2051	Southern Monroe Water Corporation		660,497		991		665
2118	Southwestern Bartholomew Water Corporation		124,322		186		125
2072	St. Anthony Water Utilities, Inc.		245,131		368		247
2076	St. Henry Water Corporation		343,022		515		346
2103	Suburban Utilities, Inc.		106,225		159		107
2106	Sugar Creek Utility Company, Inc.		20,079		30		20
2256 2266	Tri-Township Water Corporation Troy Township Water Association		752,946 72,398		1,129 109		758 73
2200	Turkey Creek Utility Corporation		178,579		268		180
2277	Twin Lakes Utilities, Inc.		379,237		200 569		382
2311	United Water Indiana, Inc.		3,642,371	E	5,464		3,669
2313	United Water West Lafayette Inc.		2,597,886		3,897		2,617
2345	Utilities, Inc.		91,139	-	137		92
2349	Utility Center, Inc.		3,308,969		4,963		3,333
2355	Valley Rural Utility Company		394,047		591		397
2426	Washington Township Water Corporation of Me	C	253,696		381		256
2434	Watson Rural Water Co., Inc.		431,922		648		435
2443	Wedgewood Park Water Co., Inc.		43,077		65		43
2470	Westwood Home Owner's Association, Inc.		12,971		19		13
2537	Yankeetown Water Corporation		248,617	Е	373		250
	Less: Bills smaller than \$50		(439,269)		(659)		(442)
	Totals	\$	209,076,415	\$	313,615	\$	210,600
	Less: Bills smaller than \$50 Gas Utilities	\$	(9 510)	\$	(12)	\$	(0)
	Telecommunication Utilities	Ψ	(8,519) (1,758,819)	φ	(13) (2,638)	φ	(9) (1,772)
	Private Rural Sewage Utilities		(596,156)		(2,038) (894)		(600)
	Water Utilities		(439,269)		(659)		(442)
			(+00,209)		(000)		(+++)
	Totals	\$	(2,802,763)	\$	(4,204)	\$	(2,823)
							<u>`</u>

E = Estimated revenues. Utility did not return form.



DIRECTORY

As a governmental agency whose operations affect the public, the Indiana Utility Regulatory Commission welcomes requests for information on matters affecting the utility industry. Inquiries may be made by mail: Indiana Utility Regulatory Commission, 302 W. Washington St., Suite E-306, Indianapolis, Indiana, 46204. Or, by telephone: 317-232-2701;

by FAX: 317-232-6758;

by INTERNET Staff member's first initial and surname@urc.state.in.us;

or by calling any of the following numbers. All telephone numbers, except the toll-free line, are within the 317 Area Code.

Reception Desk	232-2701
Executive Director Copy Room	
Consumer Affairs Division	
Public Information Division	232-2715
Human Resources Division	232-2752
Reporting	232-2731
General Counsel	232-2709
Director of Utilities	232-2737
Accounting Division	232-2781
Economics and Finance Division	232-2758
Engineering Division	232-2733
Telecommunications Division	232-2733
Pipeline Safety Division	232-2717