


### IPL's Mission



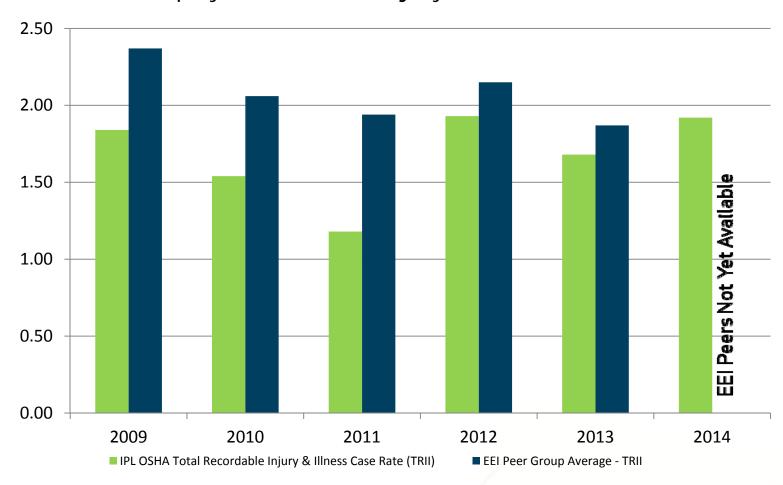
Improving lives by providing safe, reliable, and affordable energy solutions in the communities we serve.





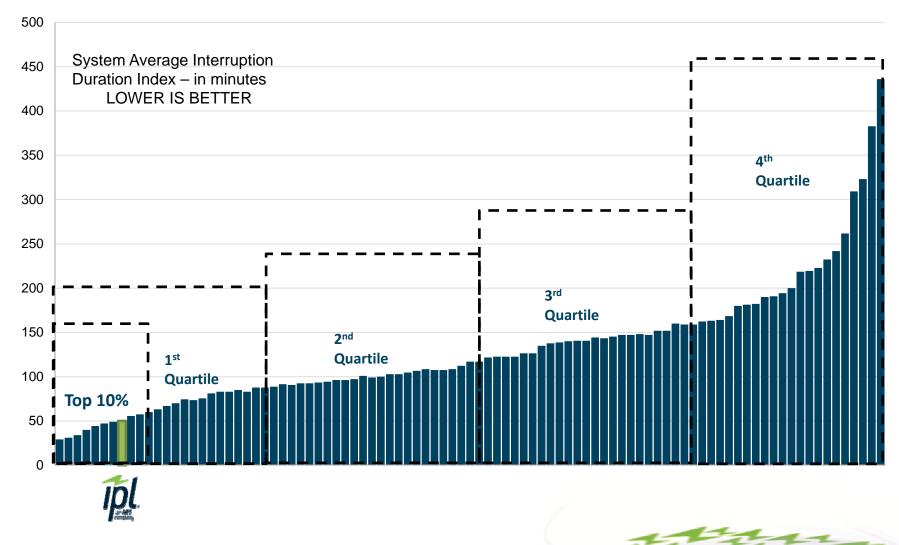
## We value safety

### Employee Recordable Injury and Illness Case Rate





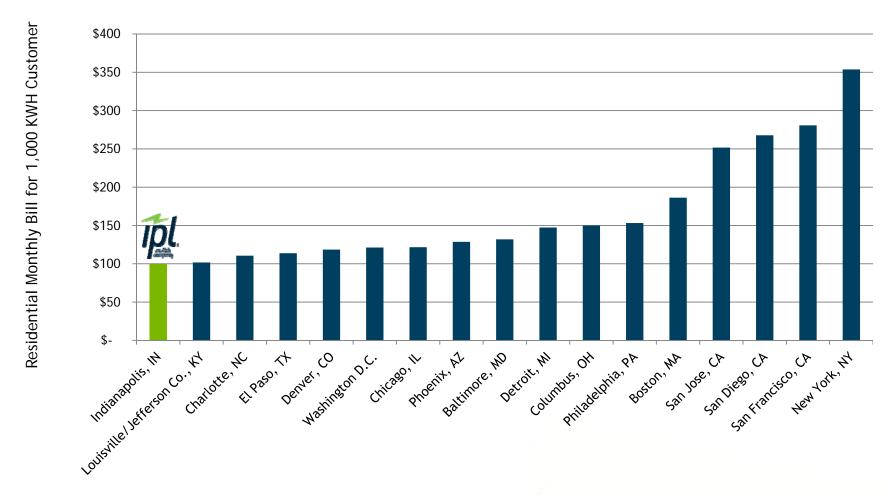
# Reliability remains in the top 10% nationally



Source: Results Based on SAIDI from 2013 (most recent) IEEE Benchmarking Data (Excluding MED)



### Residential rates continue to be the lowest among large cities



Source: 2014 Residential Bill Comparison of 20 Largest U.S. Cities With Investor-Owned Utilities | 2014 KB Parrish Report





## Our focus is on our customer experience







### IPL is committed to our communities











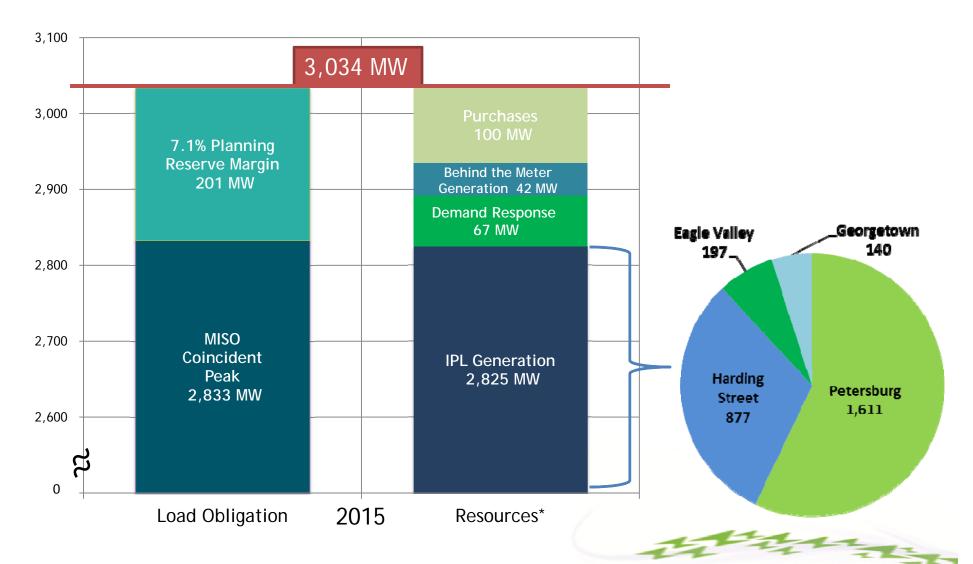








## IPL is prepared to meet the needs of our customers






# IPL is making investments in environmental improvements



- Petersburg
  - Additional significant investment through 2016
  - Baghouses, Electrostatic Precipitator
    Improvements, Scrubber (FGD) upgrades
  - Reduce Mercury emissions by approx. 80%



- Harding Street Station
  - Refueling Units 5&6 to natural gas approved
  - Plans to refuel Unit 7 to natural gas
  - Eliminate coal in 2016



#### Eagle Valley

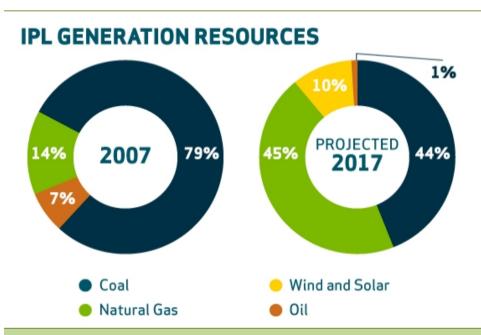
- Existing coal units retired 2016
- Combined Cycle Gas Turbine in 2017
- Emission rate reductions >98% compared to current units







# IPL is pursuing a balanced generation portfolio





2007: Resources based on maximum summer rated capacity. 2017: Resources based on maximum summer rated capacity. Includes long-term purchase agreements for wind as well as solar power under contract per Rate REP. Also reflects the proposed refuel of HSS Unit 7 from coal to natural gas (pending IURC approval).





## IPL embraces emerging technologies





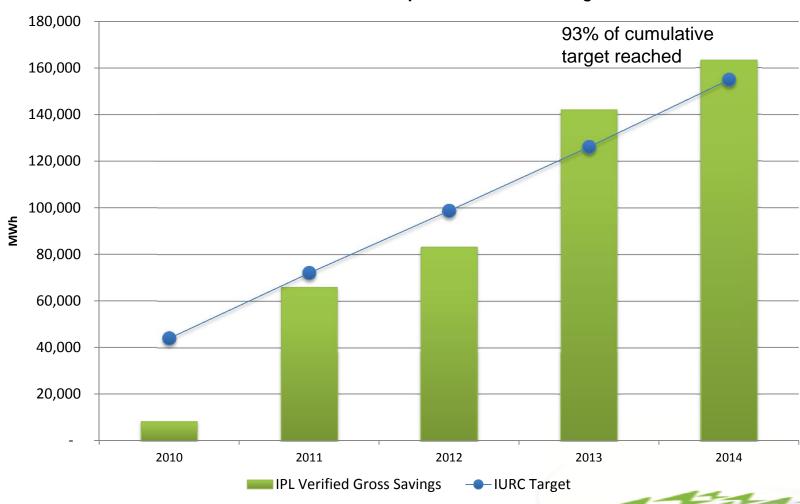






## IPL has increased its investment in energy efficiency since 2010

### 2010-2014 Compared to IURC Targets



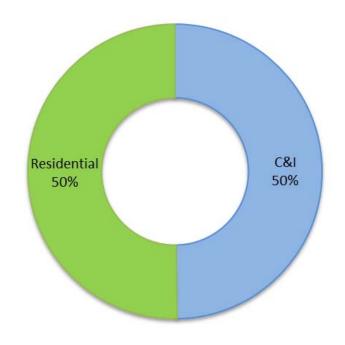


### IPL remains committed to DSM

### 2015-2016 DSM Plan

	2015	2016
Forecast spend*	\$23.6M	\$23.7M

<sup>\*</sup>Direct & Indirect program costs. Exclusive of performance incentives & lost margins.



#### **ACLM**

**Appliance Recycling** 

**Home Energy Assessment** 

Income Qualified Weatherization

Lighting

Multi-Family Direct Install

Online Assessment w/ Kit

**Peer Comparison Reports** 

**School Education** 

**ACLM** 

Prescriptive Rebates

**Custom Projects** 

**Small Business Direct Install** 



# 1

# IPL is engaged in IRP process improvement







Continue a robust risk assessment of key market drivers

Finetune the load forecasting, DSM and DG modeling

Enhance the stakeholder process



Indianapolis Power & Light Company is:

Committed to effectively serving our customers and communities.

Prepared with adequate resources to meet customer needs during Summer 2015.

Preparing to meet future needs with a balanced generation portfolio and innovative solutions.

