

2006

Indiana Gaming Commission Annual Report

to Governor Mitch Daniels

Ernest Yelton Executive Director



The Indiana Gaming Commission

Harold Calloway (Chair) of Evansville is an insurance agent with State Farm Insurance Company, and is on the Board of Directors of the Welborn Foundation. Mr. Calloway was appointed to the Commission in March 2005.

Bryan Robinson (Vice Chair) of Greenville serves as Executive Vice President of the Canaan Realty Group, Inc. Mr. Robinson was appointed to the Commission in March 2005.

Donald Raymond Vowels (Secretary) of Evansville is an attorney with Keating, Bumb, Vowels & LaPlante, PC. Mr. Vowels is an original Commission member, appointed in September 1993.

Marya M. Rose of Indianapolis is the Vice President, General Counsel, and Corporate Secretary of Cummins, Inc. in Columbus, Indiana. She served as an Executive Assistant to Governors Bayh and O'Bannon before taking her present position at Cummins. Ms. Rose was appointed to the Commission in June 2002.

Tim Fesko of Schererville works in real estate development and commercial insurance. He is currently serving on the Board of Advisors of Indiana University Northwest. Mr. Fesko was appointed to the Commission in March 2005.

Tim Murphy of Fishers is the Chief Financial Officer for Irwin Mortgage Corporation (formerly Inland Mortgage Corporation), a subsidiary of The Irwin Financial Corporation. Mr. Murphy was appointed to the Commission in December 2005.

William Barrett of Greenwood is an attorney and a partner in the law firm of Williams, Hewitt, Barrett & Wilkowski. He has served as clerk for the Indiana Court of Appeals, Judge John Baker and Tax Court Judge Tom Fisher. Commissioner Barrett also serves as litigation counsel for Johnson County. Mr. Barrett was appointed to the Commission in May 2006.

Contents

Executive Summary

Executive Director's Report	4
FY 2006 Tax Overview and Comparison	10
Organizational Chart	14

Key Actions and Divisions

Voluntary Exclusion Program	16
MBE/WBE Goals	18
Information Technology	19
Audit Division	20
Compliance Division	21
Legal Division	23
Division of Gaming Agents	26
Revenues and Expenditures	28

Indiana's Riverboats

Property Summaries	29
--------------------	----

Gambling in Other States

Riverboat Revenue Comparison	40
State-by-State Gambling Information	41

Appendix

Charts

EXECUTIVE DIRECTOR'S REPORT

This year, the Commission experienced extraordinary growth in staff and responsibilities, extreme challenges in preparation of the French Lick Springs Resort Casino opening, and the continued daily demands of regulatory oversight.



Ernest E. Yelton Executive Director

Gaming Agents

As a result of legislation passed in the 2005 legislative session allowing the IGC to create its own force of regulatory agents and investigators, the IGC hired its first agent, Superintendent Kevin Mahan, in July. In a very short period of time, a rigorous selection process was implemented, training curriculum was approved by the Indiana Law Enforcement Academy and a field training program was developed. At the close of FY 06, new IGC Gaming Agents replaced Indiana State Troopers serving at the two Majestic Star facilities in Gary, and the second and third classes of gaming agents were attending the Gaming Agent Academy. New Gaming Agents will fully staff Indiana's riverboats by the beginning of 2007.

Transfers

The IGC approved the transfer of Trump Casino to Majestic Star, its neighbor at Buffington Harbor in Gary, in November. During the 4th quarter of FY 2006, Columbia Sussex entered into a purchase agreement for the Aztar Corporation and subsequently submitted a transfer application for Commission approval. The investigation of the company is underway, with Commission action anticipated in the second quarter of FY 07.

Capital Improvements at the Riverboats

Several Indiana riverboats announced significant capital improvements in FY 06. Horseshoe announced a \$485 million project at its property in Hammond, and Argosy announced its plans for a \$300 million project in Lawrenceburg. Both projects include new, one-story gaming vessels.

Belterra moved forward with the construction of a new hotel tower in Switzerland County at an anticipated cost of \$45 million while Aztar, as part of its new development agreement with the City of Evansville, began construction of a \$20 million entertainment complex, including a new hotel, to complement both the riverboat and the downtown. Caesars Indiana in Harrison County announced that its property will be re-branded as a Horseshoe property, with upgraded restaurants and other improvements, at a cost of \$47 million.

Blue Chip New Vessel and Other Improvements

Blue Chip completed its \$175 million project in Michigan City, including a new gaming vessel, parking structure and improvements to the pavilion. With its opening in January, Blue Chip became the first riverboat in Indiana to offer a one-story gaming venue. In doing so, Blue Chip increased its square footage by 50% and increased slots to 2,170 and table games to 51. By the close of the fiscal year, Blue Chip had increased its win by \$28 million over FY 05 and its admissions by 283,000. As a result, in addition to the economic benefit to Indiana created by the construction-related employment and purchases, Blue Chip paid \$10.6 million more in wagering and admissions taxes in FY 06 than it did in FY 05.

Charity Gaming

Senate Enrolled Act 100 transferred the regulation of charity gaming from the Indiana Department of Revenue to the IGC. The IGC immediately began preparing for the transition, including drafting new administrative rules that went into effect on July 1, to ensure quality and uninterrupted services to charitable organizations.

Alternative Vessel Certifications

As a result of the decision of the United States Coast Guard to cease inspections of new gaming vessels in Indiana, the IGC contracted with the American Bureau of Shipping to develop and implement alternate standards to ensure the safety of riverboat patrons. The new standards will provide equivalent levels of safety, while acknowledging that vessels are no longer required to regularly cruise under Indiana law.

East Chicago and the East Chicago Second Century Foundation

Based on information gathered by the Attorney General upon the request of the IGC, the Commission passed a resolution in June that the operation of the local development agreement with East Chicago Second Century, a for-profit corporation, was not in compliance with the legislative intent of economic development as stated in the Riverboat Gambling Act and was adversely affecting the integrity of the gaming industry in Indiana.

Thereafter, Second Century instituted a petition for Judicial Review of an Administrative Action in the Marion Superior Court. Subsequently, Resorts announced its decision to escrow future payments of the .75% allotted to Second Century into a financial institution in East Chicago pending the result of litigation. The City has requested to intervene and asked that the entire agreement, including provisions that provide funding to two non-related, not-for-profit foundations, be cancelled.

Disparity Study

In order to comply with a statutory mandate to conduct a gaming-specific study of minority business enterprises (MBE) and women business enterprises (WBE), the IGC contracted with the Center for Urban Policy and the Environment (Center). The results of the study will determine what participation goals, if any, should be imposed by the IGC to ensure that MBE's and WBE's have adequate opportunity to conduct business with riverboat casinos.

In January, the IGC began working with the Center on a research plan and subsequently began collecting and organizing casino procurement data for the years 2003, 2004, and 2005 and, at the close of FY 06, the IGC had created a database of over 10,000 vendors. It is anticipated that the study will be completed by January 2007.

Social Impacts of Gaming Study

Pursuant to a directive of the Legislative Council, the IGC contracted with Policy Analytics LLC to complete a study entitled "A Benefit-Cost Analysis of Indiana's Riverboat Casinos for FY 2005." The study is available on the IGC Web site.

Orange County Project

The Operating Agents contract for the eleventh riverboat in Indiana was executed on November 9, 2005, in a ceremony on site at French Lick with Blue Sky Resorts LLC. The proposal has blossomed into a \$380 million project that showcases a state of the art casino flanked by the fully restored and renovated French Lick Springs and West Baden hotels. Two championship golf courses compliment a multi-functional events center. The Commission has worked continuously with Blue Sky in a coordinated effort to open operations as early as November. Regretfully, the relationship between the two principals of Blue Sky has evolved into a substantial disagreement as to control and direction of the project, but fortunately the parties have not allowed the dispute to interfere with the construction, operation and finances of the project. The Commission remains ever-vigilant to see the endless efforts of Orange County citizens to witness the fruits of their labors become reality in a most impressive destination resort that will provide the needed economic boon to the area.

Commissioners and Staff

In FY 05, the term of Commissioner Ann Bochnowski expired, and she was replaced by Scott Newman, former Marion County Prosecutor and owner of Stand Labs, a forensic testing laboratory. Commissioner Newman subsequently resigned due to increased business demands and was replaced by Johnson County attorney William Barrett. Timothy Murphy, a certified public accountant from Hamilton County, was appointed to fill the vacancy created by former Commissioner I. Maurice Ndukwu.

There were also many changes in the IGC administrative staff. Donna Roberts replaced Jill Wulf as Executive Administrator and Andrew Klinger was promoted from Staff Attorney to Deputy General Counsel upon the departure of Susan Brodnan. Also in the Legal Division, Lea Ellingwood was hired to replace Leanne Bailey and Adam Packer replaced Andrew as staff attorneys.

Chris Gray replaced Jennifer Chelf as Director of Compliance, and Larry Rhoades was promoted to Lead Field Auditor (North) to replace Chris. Field Auditor Glen Lloyd transferred to the Division of Gaming Agents and Promotions & Compliance Coordinator John Dickson was promoted to replace him. Martin Cordero, was hired to replace John Dickson, but was subsequently promoted to the position of Field Auditor to fill the vacancy created by the promotion of Larry.

In the Division of Gaming Agents, Sherry Green and Kileeta Holmes were hired to serve as Division Secretaries. The hiring of agents is detailed later in this report.

Confidentiality of Occupational License Applications

Due to concerns about the protection of our licensees' personal information, the IGC requested and saw the passage of House Enrolled Act 1101. This law exempts from public disclosure information concerning minor children of applicants, the Social Security numbers of applicants and spouses, applicants' home telephone numbers, birth certificates and driver's license numbers and the name or address of previous spouses. In addition, this law exempts from disclosure the date and place of birth of spouses and the personal financial records of spouses and minor children of applicants.

This language was included as part of a comprehensive effort to safeguard the personal information of various groups of individuals holding Indiana licenses and permits, and we believe that this law will protect licensees from identity theft, identity deception and fraud.

National Activities

The IGC benefited from several national affiliations in FY 05, including the National Association of Gaming Regulatory Attorneys, International Association of Gaming Regulators and the Internet Gambling Task Force. These affiliations have resulted in the sharing of important regulatory and investigatory information, as well as helped Indiana increase its profile as a strict and informed gaming regulatory agency.

Agency Metrics

As part of Governor Daniels's initiative to create greater accountability in state government, performance metrics were established for IGC activities. IGC staff members, particularly the Audit and Gaming Agent Divisions, are to be commended for their success in meeting and, in some cases, exceeding goals established for casino auditing and billable hours.

Most notably, in regard to time billed to applicants for investigations, the Background and Financial Investigators achieved 76.8% in billable time during the last quarter of FY 05, greatly exceeding their goal of 50% for their first year of investigations. This signifies a sharp increase in productivity and the IGC has and will continue to benefit from the diligence of these new agents.

The Indiana Gaming Commission has exploded into a dynamic executive branch agency charged with multiple responsibilities to the citizens of Indiana. We remain dedicated to the proposition that gaming in our state will be conducted in strict adherence with our laws and our regulations and that it is conducted with unquestionable integrity.

Laest afelto

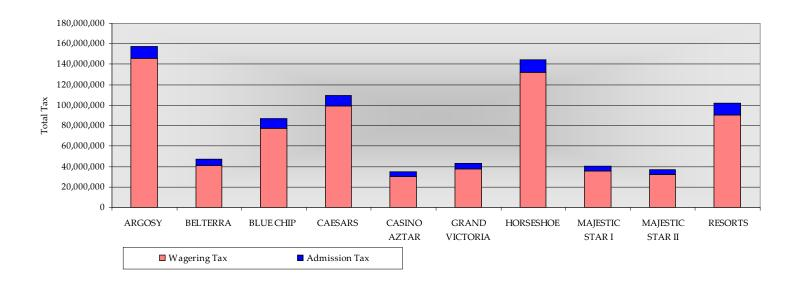
FY 2006 Tax Overview

In FY 2006, riverboat gaming operations in Indiana generated \$722,036,653 in wagering tax, and \$81,180,339 in admission tax, for a FY 2006 tax total of \$803,216,992.

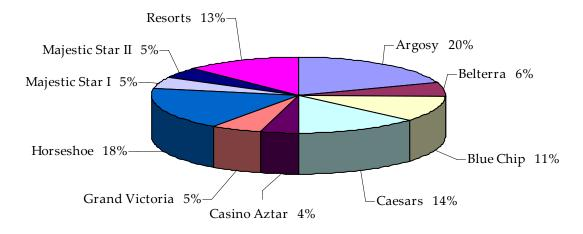
	Win	Wagering Tax	Admission Tax	Total
Argosy	\$460,219,254	\$146,084,421	\$11,635,728	\$157,720,149
Belterra	\$160,543,025	\$41,391,608	\$5,728,818	\$47,120,426
Blue Chip	\$263,932,650	\$77,480,939	\$9,348,024	\$86,828,963
Caesars	\$324,817,840	\$98,957,489	\$10,409,361	\$109,366,850
Casino Aztar	\$125,838,350	\$30,207,950	\$4,619,412	\$34,827,362
Grand Victoria	\$150,728,128	\$37,783,511	\$5,626,080	\$43,409,591
Horseshoe	\$419,695,506	\$131,938,502	\$12,595,248	\$144,533,750
Majestic Star I	\$143,434,832	\$35,536,035	\$5,066,670	\$40,602,705
Majestic Star II	\$131,516,691	\$31,988,168	\$5,066,670	\$37,054,838
Resorts	\$301,842,988	\$90,668,030	\$11,084,328	\$101,752,358
Totals	\$2,482,569,264	\$722,036,653	\$81,180,339	\$803,216,992

Admission and Wagering Tax Details

2006 Total Taxes Per Riverboat



Admission and Wagering Tax Contribution to Total



FY 2006 Tax Comparison

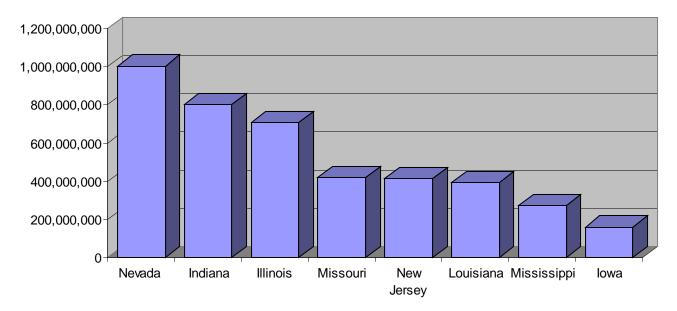
The following charts compare Indiana's gaming tax revenues to those of other states.

FY 2006	AGR	Total Tax	Effective Tax Rate
Nevada	\$12,193,784,441	\$1,002,146,015	8.2%
Indiana	\$2,483,527,457	\$803,216,992	32.3%
Illinois	\$1,870,115,000	\$705,752,000	37.7%
Missouri	\$1,570,244,346	\$421,847,900	20.0%
New Jersey	\$4,813,514,828	\$412,840,386	8.6%
Louisiana	\$1,835,928,931	\$394,478,764	21.5%
Mississippi	\$2,244,295,698	\$273,560,660	12.0%
Iowa	\$759,202,990	\$161,607,061	22.1%

Notes: (1) Nevada tax total includes roughly \$200M in fees including entertainment fees, lodging fees, slot fees, table fees, and others that are in addition to a percentage
Wagering Tax.

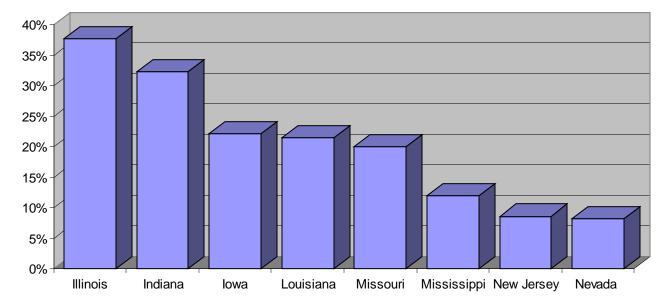
(2) Effective tax rate reflects IGC calculations derived from AGR figures and Total Tax numbers.

(3) The calculation of wagering tax is based upon adjusted gross receipts which includes adjustments such as chip and token float not included in win figures. All other figures are the best available, and are based upon IGC staff calculations drawn from Annual Reports and/or Monthly Revenue Reports when available.



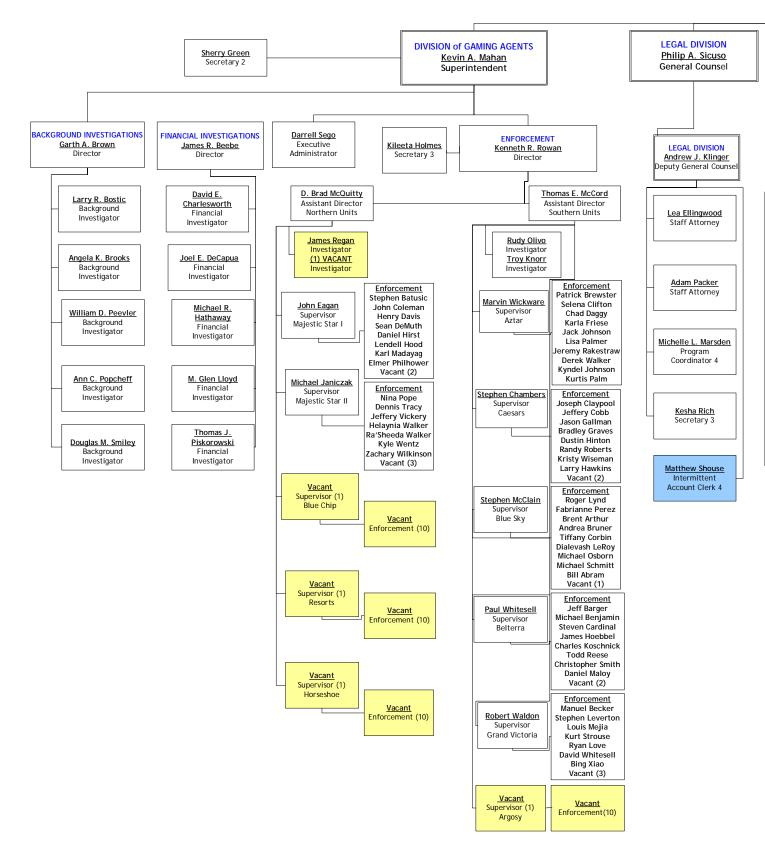
State Gaming Tax Revenue FY 2006



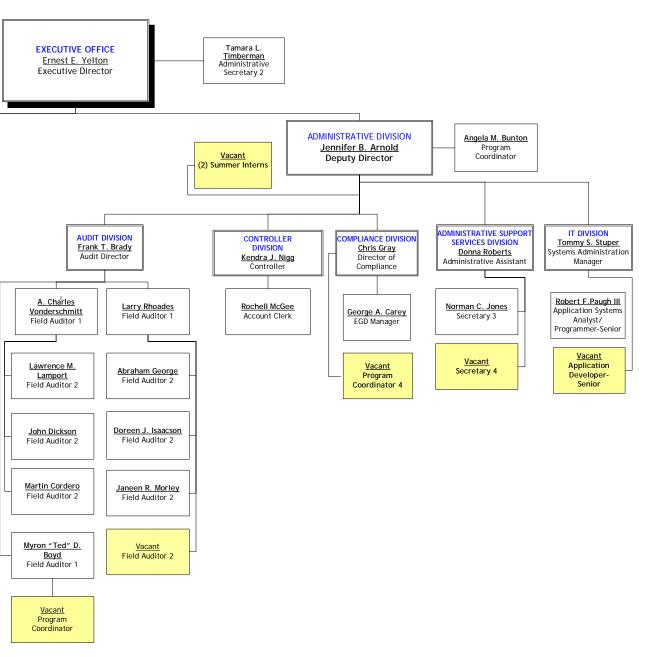


INDIANA G

Organizational Chart



AMING COMMISSION



Total Positions:	180
Vacant Positions:	65
As of: June 30,	2006

VOLUNTARY EXCLUSION PROGRAM

Through the Voluntary Exclusion Program (VEP), individuals may voluntarily exclude themselves from Indiana Riverboats by requesting to have their names placed on an exclusion list.



Angela Bunton VEP Coordinator

The primary goal of the Voluntary Exclusion Program is to address problem gambling in Indiana, allowing those with such a problem to self-exclude from riverboat casinos.

Purpose

The IGC has maintained control of the Voluntary Exclusion Program since the State Legislature voted in favor of its creation in 2003. As of July 1, 2004, individuals wishing to exclude themselves from Indiana's casinos have been able to do so by filling out a single form, available at the IGC headquarters in Indianapolis or at any of Indiana's casinos. Such individuals may elect to do so for one year, five years, or life. In order to qualify for the VEP, a person must fill out and sign a Request for Voluntary Exclusion form in the presence of a Gaming Agent or an IGC Staff member. The person must complete the form voluntarily while not under the influence of alcohol, controlled substances, or prescription medication. The form and the identity of the applicant remain confidential. It is the participant's responsibility to avoid gambling.

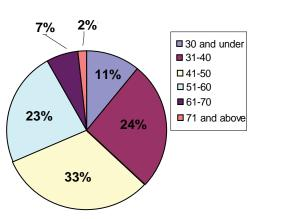
Removal

A person signed up for the one-year or five-year option may request to be removed from the program at the end of his or her exclusion period. Participants wishing to be removed must complete a removal form in the presence of a Gaming Agent or an IGC staff member. Upon IGC approval, the participant will be removed from the exclusion list. To date, 83 individuals have been removed from the voluntary exclusion list.

Statistics

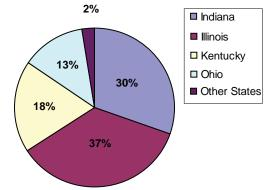
There were 1,293 active members from 14 different states in the Voluntary Exlusion Program as of June 30, 2006. The graphs below display the program participants, categorized by age, gender, home state, and length of exclusion.





Age Summary

State Summary



MBE/WBE UTILIZATION

	MBE %	WBE %
Argosy	19.44	9.53
Belterra	14.98	12.53
Blue Chip	4.69	4.00
Caesars	22.04	9.33
Casino Aztar	9.79	10.63
Grand Victoria	11.40	6.30
Horseshoe	24.57	18.30
Majestic Star I	11.30	5.40
Majestic Star II	8.93	9.06
Resorts	12.61	10.19
Total	13.01	8.95

Minority and Women Business Enterprise Issues

The Riverboat Gambling Act contains provisions regarding the use of minority business enterprises (MBE) and women's business enterprises (WBE) in the riverboat industry. Only purchases made from certified MBEs and WBEs may be counted toward credit for statutory compliance. The Department of Administration's Minority and Women's Business Enterprise Division is the agency responsible for certification of MBEs, WBEs, and disadvantaged business enterprises. The riverboats are required to file a report with the IGC in January of each year containing a summary of expenditures made in the previous calendar year. Within these reports, each riverboat details the amount of their overall expenditures which went toward certified MBEs and WBEs. They also file quarterly reports.



Jenny Arnold Deputy Director

The Center for Urban Policy and the Environment has recently undertaken a statistical study on behalf of the IGC which will determine if a disparity exists between the percentage of total purchases that are made from certified MBEs and WBEs and the capacity of those companies to provide goods and services to Indiana casinos. If such a disparity is found, state law requires the IGC to establish MBE and WBE utilization goals. The table at left displays the WBE and MBE utilization percentages per CY 2005.

The following is a list of advisors for the disparity study: Sen. Johnny Nugent of Lawrenceburg Sen. Earline Rogers of Gary Rep. Matt Whetstone of Brownsburg Rep. Greg Porter of Indianapolis Tony Kirkland, Office of the Governor Darrell Ragland, Sr., Evansville businessman Myra Selby, Former Indiana Supreme Court Justice Mike Smith, Executive Director, Casino Association of Indiana Darla Williams, Indianapolis attorney

INFORMATION TECHNOLOGY

In FY 2006, the duties of the Information Technology staff changed significantly to accomodate the newly formed, centralized Office of Technology.



Tom Stuper Information Technology Manager

Robert Paugh Applications System Analyst

Activities

In February 2006, the newly formed Indiana Office of Technology (IOT) assumed responsibility for the management and maintenance of the Indiana Gaming Commission's database and file servers, as well as all network related support. The IT department of the IGC, however, is still responsible for supporting and maintaining all in-house developed applications. These include the Electronic Gaming Device System (EGDS), the Occupational Licensing System (OCCLIC), the Voluntary Exclusion Program (VEP) and the Electronic Tax System (ETS). They also work as the liaison between IOT and the end users if any hardware or network related problems arise.

Over the past year there have been several changes at the IGC that have required the Information Technology staff's involvment. Recent accomplishments include the modification of the OCCLIC system to accomodate the new three-year identification badge period. The OCCLIC modifications will allow occupational licensees to use their identification badges for a period of three years before needing replacements. This will reduce the amount of time spent badging by Commission Agents at the boats and allow more time to be devoted to quality control of the day to day casino operations.

The Information Technology staff at the IGC also offers invaluable technical support on a daily basis. Currently, the IT department is in the process of creating file databases that will store information in a more efficient and organized format, reducing the flow of paper within the office of the Commission. One such database, the MBE/WBE database, has already been created and has enabled the Commission to make significant progress in creating utilization goals.

Audit **Division**

In FY 2006, the Audit Division worked to ensure that all ten of Indiana's operating riverboat casinos complied with the regulations and statutes governing this state's casino industry.



Larry C. Rhoades Lead Auditor



A. Charles Vonderschmitt *Lead Auditor*

The Audit Division is comprised of Audit Director Frank T. Brady and two audit teams, each comprised of a lead auditor and three field auditors. The team led by Larry C. Rhoades oversees the Northern casinos - those riverboats on Lake Michigan, and the team led by A. Charles Vonderschmitt oversees the Southern casinos - those riverboats on the Ohio River, as well as Blue Sky Casino. Both lead auditors also hold positions on the Compliance Committee.

Key Activities

Each of the ten operating riverboat casinos must file a daily tax return. IGC auditors coordinate with the Department of Revenue (DOR) to ensure that each casino's daily tax payment is accurate and timely. The casinos first send tax payments to the DOR, which then reports these amounts to the IGC. IGC auditors then audit each tax filing for completeness and accuracy. The riverboats also send to the IGC reports at the end of each month detailing all fiscal activity which occured during that month. The Audit Division reviews these reports, checking for discrepancies between the daily and monthly figures.

In FY 2006, the Audit Division performed unannounced program audits on each of the ten operating riverboat casinos. During an unannounced program audit, auditors travel to a riverboat casino and audit all departments within that casino for compliance. Program audits usually take a week to complete. If discrepancies are found, IGC auditors perform a follow-up audit within 90 days to ensure that the riverboat casino has made the necessary changes to guarantee compliance.

Another key component of the Audit Division's duties is to review the detailed working procedures of the casinos in order to ensure that their internal controls comply with the regulations and statutes guiding the riverboat casino industry.

COMPLIANCE DIVISION

The Compliance Division ensures that riverboat licensees comply with the statutes and regulations which maintain the integrity of Indiana's riverboat casino industry.



Chris Gray Director of Compliance

Composition

The Compliance Division, comprised of the Director of Compliance, the Compliance Coordinator, and the Electronic Gaming Devices (EGD) Compliance Manager, is responsible for the regulation of promotions and the direction of the Compliance Committee.

The Compliance Committee contains members of the Compliance Division, as well as select representatives from the Audit and Legal Divisions and the Division of Gaming Agents. The Committee meets regularly with the goal of optimizing the efficiency and effectiveness of the regulatory process.

This year, the Division also became responsible for the oversight of slot machines, or Electronic Gaming Devices. This entails the approval of machines and electronic systems, as well as the supervision of the movement of machines.

Committee Activities

During the 2006 fiscal year, the committee worked to make recommendations on all pending regulatory violations. During this time, the committee issued 177 recommendations covering issues such as rule waiver requests and rule changes, along with disciplinary actions against riverboat licensees and policy directives.

The Committee is also responsible for reviewing waiver requests concerning internal controls. If a riverboat seeks a waiver regarding a specific rule, the Committee reviews the request and makes a recommendation to the Commission. The Committee also reviews incident reports from the riverboats and makes recommendations concerning the appropriate disciplinary actions to be taken.



Martin Cordero Promotions and Compliance Coordinator

Committee Activities (continued)

Currently, the committee is continuing its review of administrative rules with the purpose of eliminating redundancies and conforming rules to changing industry technology. The committee will continue to streamline the regulation of riverboat gambling in the state by establishing consistent fine structures and regulatory procedures.

Promotions

In order to maintain the integrity of riverboat gaming in Indiana, all promotional activity conducted by riverboat licensees is subject to review by the IGC. Promotional activity includes, but is not limited to, slot and live gaming tournaments, contests, and special events held on riverboat property, such as parties.

All gaming related promotional activity, such as any tournament involving Electronic Gaming Devices or table games, must be stamped as approved by the Promotions Coordinator. Any non-gaming related promotional activity, such as concerts, giveaways, or parties, need only be stamped as reviewed by the Promotions Coordinator. For example, every year Caesars must seek approval from the Commission to hold the World Series of Poker Midwest Regional Tournament.

In FY 2006, the IGC recieved 1135 submissions. Of those, 1133 resulted in a favorable review by the IGC staff.

Non-Gaming Related (Reviewed)	923
Gaming Related (Approved)	210
Disapproved	2

LEGAL DIVISION

The Legal Division acts on behalf of the Commission on a number of legal matters, such as licensing casino employees and companies affiliated with riverboat casino operations; pursuing disciplinary actions and settlement agreements; drafting contracts for the Commission and Commission resolutions and orders; reviewing new game proposals; maintaining the exclusion list; and proposing new or revised rules that govern the riverboat casino industry in Indiana.



Phil Sicuso General Counsel



Andrew Klinger Deputy General Counsel

Legal Activities

In FY 2006, the Legal Division, in coordination with the Compliance Division, revised the regulations relating to security and surveillance systems at riverboat casinos. The revision of Article 12 of Title 68 of the Indiana Administrative Code is just one step in a continuing process of reviewing the Commission's regulations in an effort to update the rules to properly reflect new technologies and changing industry standards.

The Legal Division devised and prepared Resolution 2006-28, which amended the Commission's method for badging occupational licensees. This resolution separates the licensing process from the badging process, thereby eliminating the need for temporary badges during the temporary occupational license period. Gaming Agents now issue three-year identification badges at the time of licensing. This new single-badge system has created greater efficiency in the functioning of the newly implemented Division of Gaming Agents.

Owner Licensing

Each riverboat operator is subject to a complete reinvestigation following the first five years of operations and every three years thereafter. In September 2005, the Commission concluded a five-year investigation of Belterra and renewed its license. As of this year, all ten of Indiana's riverboat licensees have been in operation for more than five years and are now subject to reinvestigation every three years.

Owners Licensing (continued)

On November 9, 2005, the Commission entered into the first ever Operating Agent Contract with Blue Sky Casino, LLC. Signed by the Governor, this contract allows Blue Sky Casino, LLC to construct and operate the French Lick Springs Resort and Casino as the eleventh riverboat in Indiana. Through operation of the contract and state law, Blue Sky Casino, LLC will conduct gaming under the same standards and policies of the Commission as the ten riverboat licensees in Indiana.

Occupational Licensing

The IGC requires each individual who works on a riverboat casino or in a sensitive position with a riverboat licensee to hold an occupational gaming license. If an applicant appears to meet certain minimum standards for licensure, the IGC issues a temporary occupational license pending a background investigation. If the background investigation does not reveal any information that would prohibit licensing, the IGC will issue a permanent occupational license. Once permanently licensed, occupational licensees must continue to maintain suitability for licensure. The IGC may take formal disciplinary action against an occupational licensee by suspending or revoking the person's license, placing the licensee on probation, or seeking a civil penalty. Also, the Legal Division now more strictly enforces penalties for occupational licensees that fail to report criminal activity within ten days of arrest. Below is a break-down of occupational licenses issued and the actions taken against occupational licensees in FY 2006.

Temporary licenses issued	4,015
Permanent licenses issued	2,442
Renewal of permanent licenses issued	9,631
Denials of occupational licenses	6
Waivers granted	2
Waivers Denied	1
Disciplinary Action	3
Settlement in lieu of disciplinary action	1
Reinstatement of license	1



Adam Packer Attorney



Lea Ellingwood *Attorney*



Michelle Marsden Licensing Coordinator

Supplier Licensing

During FY 2006, the Commission granted a variety of requests for supplier's licenses, including permanent supplier's licenses, renewals of supplier's licenses, and transfers of ownership. Such actions are detailed below:

Permanent supplier's licenses granted	4
Renewal of supplier's licenses granted	22
Settlement in lieu of disciplinary action	1
Expired supplier's licenses	1
Transfer of ownership interest in a license granted	2

Exclusions

Pursuant to IC 4-33-4-7, the IGC may place an individual on an exclusion list if the individual violates the Riverboat Gambling Act. Additionally, an individual may be placed on the exclusion list if the IGC determines that their reputation or conduct may call into question or interfere with the honesty or integrity of the riverboat gaming operation. An individual placed on the exclusion list is forbidden from entering any portion of an Indiana riverboat gambling operation. Currently, the Legal Division is formulating a new regulation that will create a procedure by which people may seek removal from the list.

There are currently 101 individuals on the exclusion list.

DIVISION OF GAMING AGENTS

Early in 2005, the Indiana General Assembly passed Senate Bill 626, which outlined a comprehensive change to the investigation and enforcement sections of the Indiana Gaming Commission in regulating riverboat casinos.



Kevin Mahan Superintendent of Gaming Agents

The Commission is now required to employ its own gaming agents to perform certain statutory and regulatory enforcement duties. Furthermore, the Gaming Commission was divested of the authority to outsource these tasks, as it had previously done through the State Police. An innovative Gaming Agent training program was conducted in conjunction with the Indiana Law Enforcement Academy and professionals in the financial industry. The first employees of the Division of Gaming Agents began work on July 6th, 2005, and have since made significant progress in the transition of responsibilities.



James Beebe Director of Financial Investigations

Investigation

In FY 2006, the executive staff created a new structure for the investigative section within the Division of Gaming Agents with the goal of more efficiently conducting investigations into matters concerning riverboat casinos. Investigation Directors Garth Brown and James Beebe supervised the hiring and training of ten investigators to form this new investigative section, five of whom had significant financial training and five of whom had significant experience in background investigations. Since this transition, the investigative process has been redesigned, in turn increasing the level of scrutiny with which riverboat gaming is examined.

Investigation (Continued)

After completing a rigorous training program on October 25th, 2005, the ten new investigators divided into five teams, with one financial investigator and one background investigator per team. All investigations are now handled by one of these five teams. Nearly a year later, executive staff is very pleased with the outcome of this structural transition and is satisfied with the depth and accuracy with which investigations are now conducted.

Enforcement

Shortly after joining the Commission on July 6, 2005, Kevin Mahan and Ken Rowan developed a comprehensive training program for field agents, in coordination with the Indiana Law Enforcement Academy. The program that they created combines specialized casino-gaming training with traditional police training. During the eight-week training program, prospective agents learn how casino games are conducted and how to detect cheating theft, while also participating in traditional activities such as firearms training.

These highly trained agents have taken over the enforcement duties on two boats, Majestic Star I and II, thus far. Eventually, enforcement duties on all Indiana riverboats will be handled by Gaming Agents. The specialized training with which these agents are prepared will allow them to more scrupulously detect gaming crimes. They will serve as the on-site regulatory staff for the IGC, ensuring that riverboat gaming operations comply with Indiana law, Commission regulations, and boat specific internal controls.



Garth Brown Director of Background Investigations



Ken Rowan Director of Enforcement



Weapons Training

Gaming Agent Training



Casino Gaming Training



Defensive Training

Revenues & Expenditures

512,057

Fees Occupational Licensing Applications Permanent/Renewal

Permanent/Renewal	523,950
Other (replacement badges)	6,390
Subtotal	1,042,397

Riverboat Licensing

Applications - transfer	175,000
Permanent/Renewal	45,000
West Baden Springs Fund	1,000,000
Other - License Transfer	4,000,000
Subtotal	5,220,000

Supplier Licensing

Applications	10,000
Permanent/Renewal	130,000
Other - (transfer)	5,000
Subtotal	145,000

Total Fees \$6,407,397

Fines	
Riverboats	517,000
Suppliers	15,000
Voluntary Self Exclusion	43,664
Total Fines	\$576,500

Expenditures

IGC Administration

Salary & Wages	1,866,847
Other Operating & Encumbrances	584,141
Subtotal	2,450,988

Background Investigations Unit

Salary & Wages	724,954
Other Operating & Encumbrances	263,311
Less Reimbursements	(69,400)
Subtotal	918,865
Total Expenditures	\$3,439,253

Expenditures and Reimbursements for Gaming Agent Division

1,040,957
433,936
6,814,262
833,498

Total expenditures/encumbrances*	9,122,653
----------------------------------	-----------

*This account is fully reimbursed by riverboat licensees.



Indiana's Riverboats

Property Summaries

Argosy Casino

Larry Kinser, General Manager

777 Argosy Parkway Lawrenceburg, IN 47025 (812) 539-8101

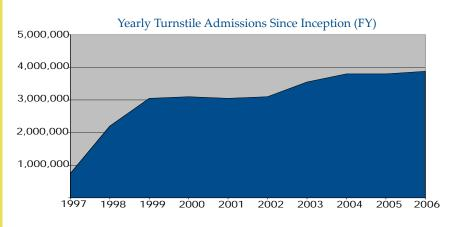
Date Opened: December 13, 1996 Gaming Space: 78,000 sq. ft. Electronic Gaming Devices: 2,417 Table Games: 89 5 Restaurants 300 room Hotel Banquet and Meeting Facilities

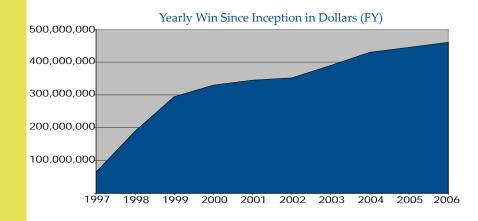
FY 2006 Admissions: 3,878,576 FY 2006 Gaming Taxes: \$157,720,149 FY 2006 LDA Payments: \$41,031,924

Total Employment: 2,016 Minority Employment: 7.5% County Employment: 41% Indiana Employment: 56%









Belterra Casino

Larry Buck, General Manager

777 Belterra DriveBelterra, IN 47020(812) 433-4001

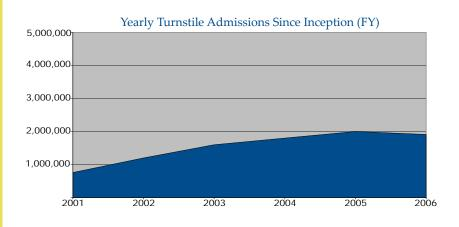
Date Opened: October 27, 2000 Gaming Space: 40,200 sq. ft. Electronic Gaming Devices: 1,641 Table Games: 56 7 Restaurants 608 room Hotel Convention Center Championship Golf Course

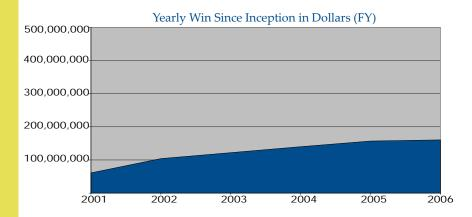
FY 2006 Admissions: 1,909,606 FY 2006 Gaming Taxes: \$47,120,426 FY 2006 LDA Payments: \$2,137,859

Total Employment: 1,131 Minority Employment: 7% County Employment: 45% Indiana Employment: 67%









Blue Chip Casino

Judy Campbell, General Manager

2 Easy Street Michigan City, IN 46360 (219) 879-7711

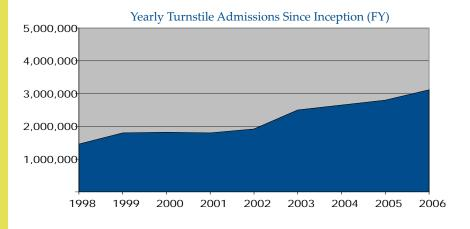
Date Opened: August 22, 1997 Gaming Space: 65,000 sq. ft. Electronic Gaming Devices: 2,171 Table Games: 54 3 Restaurants 184 room Hotel

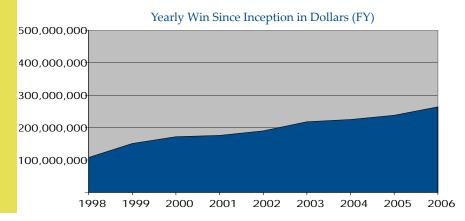
FY 2006 Admissions: 3,116,008 FY 2006 Gaming Taxes: \$86,828,963 FY 2006 LDA Payments: \$4,056,919

Total Employment: 1,339 Minority Employment: %24.8 County Employment: %57.7 Indiana Employment: %93.4









Caesar's Indiana Casino

Ed Garruto, General Manager

11999 Avenue of the Emperors Elizabeth, IN 47117 (812) 969-6726

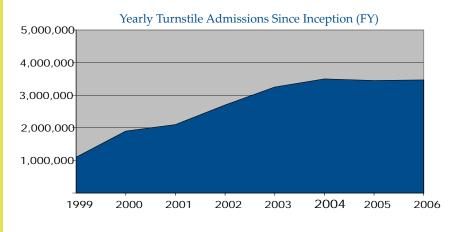
Date Opened: November 20, 1998 Gaming Space: 86,500 sq. ft. Electronic Gaming Devices: 2,200 Table Games: 135 8 Restaurants 503 room Hotel 18-hole Championship Golf Course

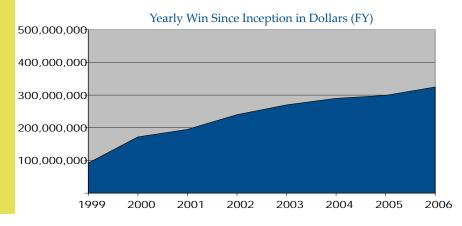
FY 2006 Admissions: 3,469,787 FY 2006 Gaming Taxes: \$109,366,850 FY 2006 LDA Payments: \$17,434,463

Total Employment: 2,148 Minority Employment: 14% County Employment: 25% Indiana Employment: 70%









Annual Report 2006 33

Casino Aztar

James Brown, General Manager

421 NW Riverside Drive Evansville, IN 47708 (812) 433-4001

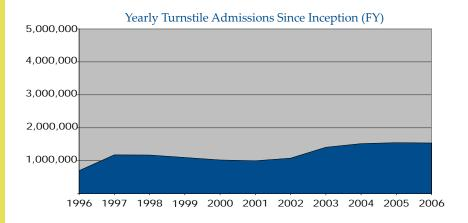
Date Opened: December 8, 1995 Gaming Space: 38,360 sq. ft. Electronic Gaming Devices: 1,378 Table Games: 52 5 Restaurants 250 room Hotel Conference Center

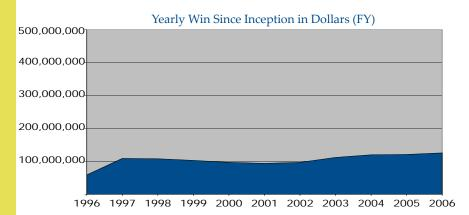
FY 2006 Admissions: 1,539,804 FY 2006 Gaming Taxes: \$34,409,591 FY 2006 LDA Payments: \$21,421,199

Total Employment: 1,174 Minority Employment: 17% County Employment: 73% Indiana Employment: 91%









Grand Victoria Casino

ND FICTO

Scott Cooper, General Manager

600 Grand Victoria Drive Rising Sun, IN 47040 (812) 438-5013

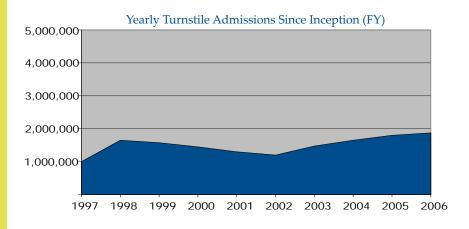
Date Opened: October 4, 1996 Gaming Space: 40,000 sq. ft. Electronic Gaming Devices: 1,489 Table Games: 47 5 Restaurants 201 room Hotel 18-hole Championship golf course

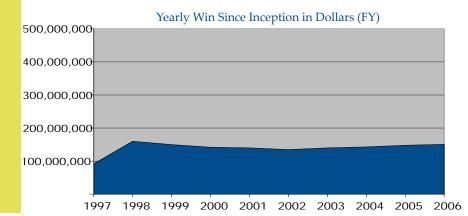
FY 2006 Admissions: 1,875,360 FY 2006 Gaming Taxes: \$43,409,591 FY 2005 LDA Payments: \$2,354,182

Total Employment: 1031 Minority Employment: 3% County Employment: 28% Indiana Employment: 84%









Annual Report 2006 35

Horseshoe Casino

Rick Mazer, General Manager


777 Casino Center Drive Hammond, IN 46320 (219) 473-6000

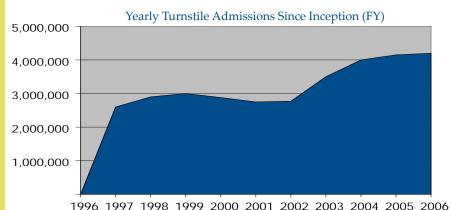
Date Opened: June 29, 1996 Gaming Space: 46,679 sq. ft. Electronic Gaming Devices: 2,000 Table Games: 55 5 Restaurants Banquet and meeting space

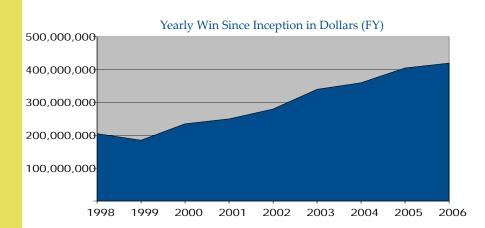
FY 2006 Admissions: 4,198,416 FY 2006 Gaming Taxes: \$144,533,750 FY 2006 LDA Payments: \$24,467,485

Total Employment: 2,261 Minority Employment: 58% County Employment: 66% Indiana Employment: 71%









Majestic Star I Casino

David Schugar, General Manager

One Buffington Harbor Drive Gary, IN 46406 (219) 977-7777

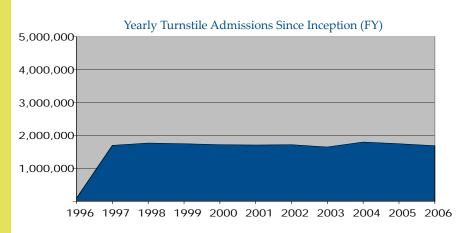
Date Opened: June 11, 1996 Gaming Space: 43,000 sq. ft. Electronic Gaming Devices: 1,615 Table Games: 44 3 Restaurants

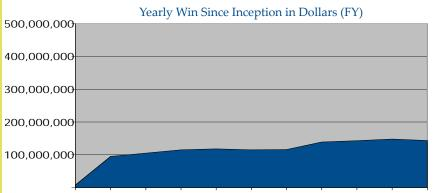
FY 2006 Admissions: 1,688,890 FY 2006 Gaming Taxes: \$40,602,705 FY 2006 LDA Payments: \$4,640,234

Total Employment: 654 Minority Employment: %75 County Employment: %85 Indiana Employment: %89









1996 1997 1998 1999 2000 2001 2002 2003 2004 2005 2006

Majestic Star II Casino

David Schugar, General Manager

One Buffington Harbor Drive Gary, IN 46406 (219) 977-7777

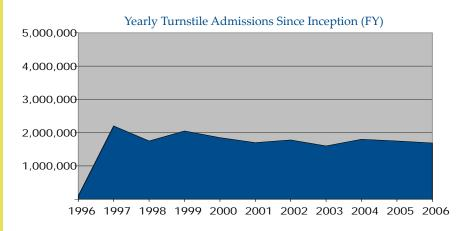
Date Opened: June 11, 1996 Gaming Space: 40,261 sq. ft. Electronic Gaming Devices: 1,349 Table Games: 37 2 Restaurants 300 hotel rooms

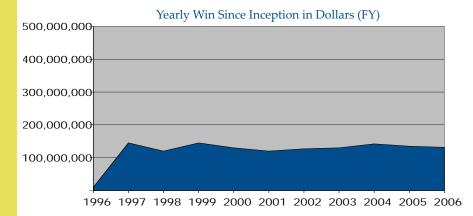
FY 2006 Admissions: 1,688,890 FY 2006 Gaming Taxes: \$37,054,838 FY 2006 LDA Payments: \$4,554,145

Total Employment: 626 Minority Employment: %72 County Employment: %80 Indiana Employment: %90









Resorts East Chicago Casino

Joe DeRosa, General Manager

777 Harrah's Blvd Hammond, IN 46320 (219) 378-3380

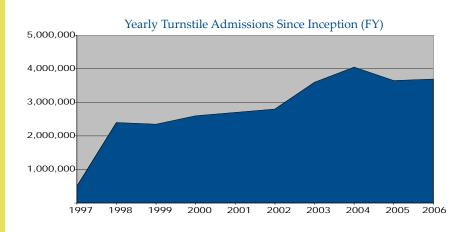
Date Opened: April 18, 1997 Gaming Space: 53,492 sq. ft. Electronic Gaming Devices: 1,910 Table Games: 72 5 Restaurants 293 room Hotel

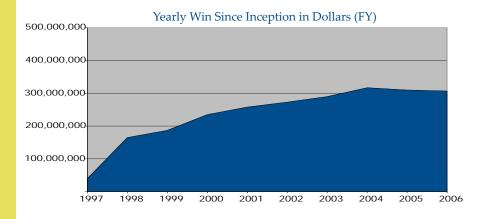
FY 2006 Admissions: 3,694,776 FY 2006 Gaming Taxes: \$101,752,358 FY 2006 LDA Payments: \$11,146,257

Total Employment: 1,740 Minority Employment: 63% County Employment: 76% Indiana Employment: 85%









Riverboat Revenue Comparison

This chart, along with the following pages, summarizes the state of riverboat gaming in select states with similar gaming operations.

	Boats	Gaming Space (Square Footage)	Admissions	AGR
Illinois	10	285,035	15,813,307	1,870,115,000
Indiana	10	531,492	27,060,113	2,483,527,457
Iowa	10	297,215	13,427,449	\$759,202,990
Louisiana	15	415,000*	26,905,470	\$1,835,928,931
Mississippi	29	1,075,327	8,241,121	2,244,295,698
Missouri	11	700,200	53,887,682	1,570,244,346

	Total Taxes	Admissions Tax	Wagering Tax	Highest Marginal Rate
Illinois	\$705,752,000	Graduated, \$3-\$5	Graduated	50%, AGR > \$200M
Indiana	803,216,992	\$3	Graduated	35% AGR > \$150M
Iowa	\$161,607,061	None	Graduated	22% AGR > \$3M
Louisiana	\$394,478,764	None	Graduated or Flat	21.5%
Mississippi	\$273,560,660	None	Flat	12%
Missouri	\$421,847,900	\$2	Flat	20%

*Figure is an estimation due to the fact that 3 of the 15 riverboats are inoperable as a result of Hurricanes Katrina and Rita.



Mark Ostrowski Administrator

The Illinois Gaming Board provides regulatory oversight to the riverboat casinos in the form of audit, legal, enforcement, investigative and financial analysis activities. They are assisted in their enforcement and investigative duties by a division of the Illinois State Police.

Overview of Illinois Riverboat Gaming

Number of Boats	9
Total Square Footage	285,035
Total Admissions (FY 2006)	15,813,307
Adjusted Gross Revenue (FY 2006)	\$1,870,115,000
per Admission	\$118
per Square Foot	\$6561
Taxes Collected (FY 2006)	\$705,752,000
State	\$596,421,000
Local	\$109,331,000

Tax Schedule

Graduated admissions tax based on previous calendar year admissions totals,

- \$3 for less than one million visitors;
- \$4 for between 1 and 2.3 million visitors;
- \$5 for above 2.3 million visitors.

A graduated wagering tax,

- 15% of AGR up to and including \$25 million;
- 22.5% of AGR in excess of \$25 million but not exceeding \$50 million;
- 27.5% of AGR in excess of \$50 million but not exceeding \$75 million;
- 32.5% of AGR in excess of \$75 million but not exceeding \$100 million;
- 37.5% of AGR in excess of \$100 million but not exceeding \$150 million;
- 45% of AGR in excess of \$150 million but not exceeding \$200 million;
- 50% of AGR in excess of \$200 million.

Of this, 5% of AGR and \$1 of admissions taxes goes to local government.

Iowa Racing and Gaming Commission



717 East Court, Suite B Des Moines, IA 50309 (515) 281-7352 Jack P. Ketterer Administrator

The Iowa Racing and Gaming Commission regulates Riverboat Gaming and Pari-Mutuel Track Gaming. The Commission contracts with State Troopers to provide enforcement duties, and is reimbursed by the Riverboats for enforcement costs.

Overview of Iowa Riverboat Gaming

Number of Boats	12
Total Square Footage	297,215
Total Admissions (FY 2006)	13,427,449
Adjusted Gross Revenue (FY 2006)	\$759,202,990
per Admission	\$56
per Square Foot	\$2,554
Taxes Collected (FY 2006)	\$161,607,061
State	\$146,423,005
Local	\$15,184,056

Tax Schedule

No admissions tax.

A graduated wagering tax,

- 5% of AGR up to \$1 million;
- 10% of AGR between \$1 million and \$3 million;
- 22% of AGR above \$3 million.

Of this, 1% of AGR is distributed to local government.

Louisiana Gaming Control Board



9100 Bluebonnet Centre Boulevard, Ste. 5H. Charles GaudinBaton Rouge, LA 70809Chairman(225) 295-8450

The Louisiana Gaming Control Board shares responsibility for Riverboat gaming with the Louisiana State Police Gaming Enforcement Division. It is also responsible for all other aspects of gaming in Louisiana, including video gaming machines, racetracks, and a single land-based casino.

Overview of Louisiana Riverboat Gaming*

Number of Boats	15
Total Square Footage	415,000**
Total Admissions (FY 2006)	26,905,470
Adjusted Gross Revenue (FY 2006)	\$1,835,928,931
per Admission	\$68
per Square Foot	\$4,424**
Taxes Collected (FY 2006)	\$394,478,764
State	Due to the complexity of Louisiana law, the
Local	exact distribution cannot be determined.

Tax Schedule

No admissions tax.

A graduated wagering tax for Bally's Casino ONLY,

- 18.5% of AGR up to \$6 million per month;
- 20.5% of AGR between \$6 million and \$8 million per month;
- 21.5% of AGR above \$8 million per month.

A flat wagering tax for all other licensees,

• 21.5% of AGR.

* FYTD numbers reflect revisions made in June 2006 to update August 2005 and September 2005 revenues due to Hurricanes Katrina and Rita. Additions include: 19,309 in Admissions, \$2,118,128 in AGR, and \$445,261 in State Fees.

**Figure is an estimation due to the fact that 3 of the 15 riverboats are inoperable as a result of Hurricanes Katrina and Rita.

Mississippi Gaming Commission

P.O. Box 23577 Jackson, MS 39225 (601) 576-3800 Larry Gregory Executive Director

The Mississippi Gaming Commission covers Riverboat Gaming as well as Charitable Gaming activities. The Commission is charged with both regulation and enforcement duties.

Overview of Mississippi Riverboat Gaming	
Number of Boats	29
Total Square Footage	1,075,327 *
Total Admissions (FY 2006)	8,241,121
Adjusted Gross Revenue (FY 2006)	\$2,244,295,698
per Admission	\$272
per Square Foot	\$2,087
Taxes Collected (FY 2006)	\$273,560,660
State	\$181,717,583
Local	\$91,843,077

Tax Schedule

No admissions tax.

A flat wagering tax,

- 8% of AGR to state government;
- 4% of AGR to local government.

*The total square footage represents data from the quarter beginning January 1, 2006 and ending March 31, 2006. Due to Hurricanes Katrina and Rita, some of the riverboats were not operational during this time.

Missouri Gaming Commission



3417 Knipp Drive, Box 1847 Jefferson City, MO 65109 (573) 526-4080 Gene McNary Executive Director

The Missouri Gaming Commission regulates Riverboat Gaming as well as Charitable Bingo. The Commission contracts with the Missouri Highway Patrol to provide enforcement and regulatory services, although the salaries of enforcement officers are paid from the Commission budget.

Overview of Missouri Riverboat Gaming

Number of Boats	11
Total Square Footage	700,200
Total Admissions (FY 2006)	53,887,682
Adjusted Gross Revenue (FY 2006)	\$1,570,294,346
per Admission	\$29
per Square Foot	\$2,243
Taxes Collected (FY 2006)	\$421,847,900
State	\$336,540,664
Local	\$85,307,235

Tax Schedule

An admissions tax of \$2,

- \$1 to state government;
- \$1 to local government.

In addition, a flat wagering tax,

• 20% of AGR.

10% of the wagering tax (2% of AGR) is transferred to local government.



Appendix

Note: Due to rounding, figures may differ slightly from those published elsewhere.

				RESORTS	
		[MAJESTIC STAR II	
				MAJESTIC STAR	
			1	GRAND HORSESHOE MAJESTIC MAJESTIC ACTORIA STAR STAR I	EGD WIN
				GRAND VICT ORIA	
				CASINO AZTAR	TABLE GAME WIN
				CAESARS	TAF
				BLUE CHIP	
				BELTERRA BLUE CHIP	
				ARGOSY	

TOTAL WIN PER RIVERBOAT - FY 2006

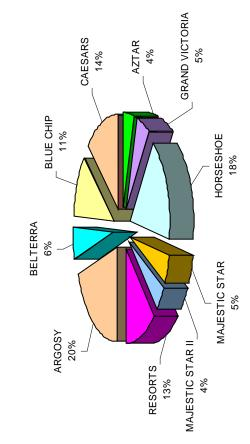
\$244,791,562 \$301,842,988 \$57,051,426 RESORTS CAESARS | CASINO AZTAR | GRAND VICTORIA | HORSESHOE | MAJESTIC STAR I | MAJESTIC STAR II \$107,774,895 \$131,516,691 \$23,741,796 \$143,434,832 \$119,629,761 \$23,805,071 \$327,474,091 \$419,695,506 \$92,221,415 \$133,781,583 \$150,728,128 \$16,946,545 \$106,723,723 \$125,838,350 \$19,114,627 \$324,817,840 \$261,302,433 \$63,515,407 **BLUE CHIP** \$233,205,548 \$263,932,650 \$30,727,102 BELTERRA \$136,790,128 \$160,543,025 \$23,752,897 \$390,632,986 \$460,219,254 \$69,586,268 ARGOSY TABLE GAME WIN TOTAL WIN EGD WIN

\$420,462,554 \$2,062,106,710 \$2,482,569,264

STATE-WIDE WIN - TABLE GAMES STATE-WIDE WIN - EGD TOTAL STATEWIDE WIN

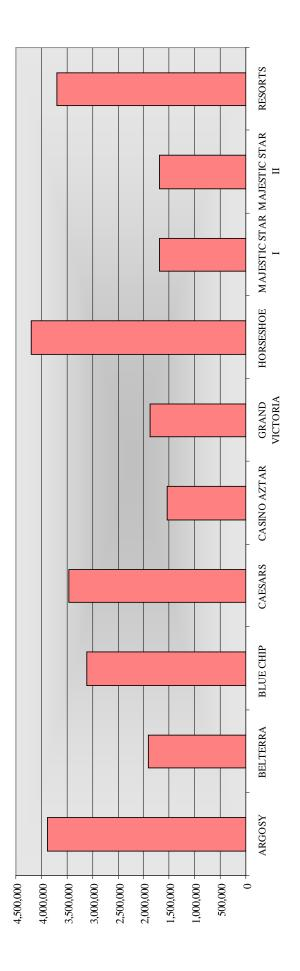
Annual Report 2006 47

FY 2006 WAGERING TAX REPORTED



TAX REPORTED ARGOSY	BELTERRA	BLUE CHIP	CAESARS	CASINO AZTAR	GRAND VICTORIA	HORSESHOE	MAJESTIC STAR I	MAJESTIC STAR II	RESORTS	GRAND TOTAL
7,059,390	2,389,423	3,351,124	4,267,796	1,726,593	2,111,501	6,429,590	2,120,693	1,938,021	3,796,116	35,190,246
9,311,854	2,266,002	3,879,920	5,290,750	1,545,729	1,871,864	7,891,391	1,815,392	1,826,574	4,156,770	39,856,246
10,601,096	2,513,242	4,625,700	6,692,787	1,826,362	2,310,006	9,750,535	2,355,007	2,366,998	5,354,831	48,396,563
11,290,666	3,157,660	5,312,343	8,130,713	2,049,514	2,590,490	10,368,012	2,411,489	2,430,106	6,030,455	53,771,448
12,451,042	3,196,002	5,374,735	7,480,897	2,065,459	3,013,253	11,752,911	3,101,097	2,739,131	6,349,712	57,524,241
12,111,588	3,287,418	5,494,938	8,361,121	2,544,192	2,792,548	10,083,877	3,048,574	2,749,665	7,331,478	57,805,401
13,670,130	3,702,999	5,600,060	9,772,689	2,715,561	4,020,985	12,380,319	3,613,468	3,444,896	9,439,986	68,361,094
13,773,677	3,814,820	8,907,463	9,633,016	3,057,670	3,780,456	13,721,948	3,557,303	3,518,684	9,805,456	73,570,492
14,929,731	4,004,962	9,629,248	10,243,441	3,629,245	3,941,995	13,915,344	3,746,150	3,269,550	10,129,200	77,438,866
13,979,532	4,236,398	8,957,512	9,816,669	2,947,734	3,690,297	11,884,701	3,386,762	2,732,821	9,347,435	70,979,860
13,200,645	4,285,416	8,426,157	9,643,896	3,084,070	3,674,236	12,395,653	3,203,617	2,398,033	9,875,253	70,186,975
13,705,070	4,537,266	7,921,740	9,623,713	3,015,821	3,985,881	11,364,221	3,176,482	2,573,688	9,051,339	68,955,220
\$146,084,421	\$41,391,608	\$77,480,939	\$98,957,489	\$30,207,950	\$37,783,511	\$131,938,502	\$35,536,035	\$31,988,168	\$90,668,030	\$722,036,653



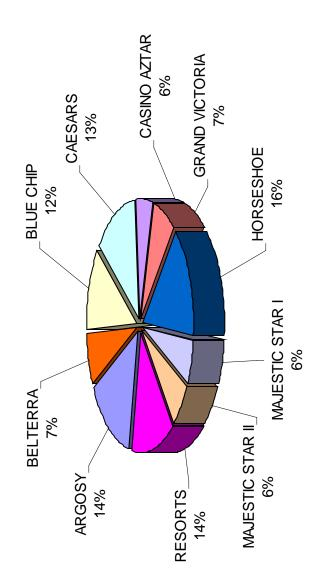


	ARGOSY	RGOSY BELTERRA BL	BLUE CHIP	CAESARS	CASINO AZTAR	GRAND VICTORIA	HORSESHOE	MAJESTIC STAR I	MAJESTIC MAJESTIC STARI STARII	RESORTS
SNOISSIMUR	3,878,576	1,909,606	3,116,008	3,469,787	1,539,804	1,875,360	4,198,416	1,688,890	1,688,890	3,694,776

27,060,113

TOTAL ADMISSIONS FOR ALL RIVERBOATS

FY 2006 ADMISSION TAX REPORTED



GRAND RFSORTS TOTAL	1,038,096 7,644,900	887,952 6,871,188	815,616 6,419,487	845,544 6,716,814	803,007 6,194,253	855,015 6,044,979	1,065,150 6,853,137	966,270 6,974,946				924,443 7,261,851 971,181 6,804,348 951,108 6,758,244
MAJESTIC STAR	531,195	450,909	446,178	444,117	415,662	402,879	428,913	402,423		408,666	408,666 383,445	408,666 383,445 373,329
MAJESTIC MI STAR	531,195	450,909	446,178	444,117	415,662	402,879	428,913	402,423		408,666	408,666 383,445	408,666 383,445 373,329
ORSESHOF	1,101,099	1,106,343	1,079,895	1,136,658	1,008,816	934,446	1,047,162	1,039,500		1,122,069	1,122,069 1,022,040	1,122,069 1,022,040 1,028,091
GRAND VICTORIA H	547,263	476,079	422,100	482,373	438,336	388,431	487,068	455,208		493,770	493,770 460,008	493,770 460,008 465,552
CASINO AZTAR	439,638	396,741	371,139	386,541	358,398	373,728	393,567	384,030		412,887	412,887 361,527	412,887 361,527 366,102
CAFSARS		886,395	832,665	879,582	800,052	829,380	893,256	857,544	107 070	910,437	910,437 834,897	910,437 834,897 874,530
RUIF CHIP	777,492	704,880	680,892	668,457	626,892	601,536	668,916	1,019,835	1,00,0	106,909	908,901 901,734	908,901 901,734 869,724
RFI TFRRA		520,701	452,232	498,516	450,819	412,683	456,978	462,051	440 7E 0	400,100	474,633	400,700 474,633 483,246
ARGOSY		990,279	872,592	930,909	876,609	844,002	983,214	985,662	1 001 104	1,001,174	1,001,194	1,001,174 1,011,438 973,233
TAX REPORTED	JULY	AUGUST	SEPTEMBER	OCTOBER	NOVEMBER	DECEMBER	JANUARY	FEBRUARY			APRIL	APRIL

GAMING OPERATIONS - FY 2006

EGD SUMMARY

EGD'S	UNITS*	COIN IN	WIN
1 CENT	2,356	2,021,625,962	234,342,058
2 CENT	926	998,290,283	120,102,081
5 CENT	3,623	4,192,658,787	452,313,541
10 CENT	171	281,889,451	28,138,667
25 CENT	4,860	6,325,845,804	498,862,033
50 CENT	1,023	1,445,714,972	119,366,715
\$1	4,009	8,019,453,553	497,642,164
\$2	30	44,623,394	2,009,476
\$5	548	1,911,773,842	86,396,693
\$10	83	235,010,299	9,597,833
\$20	12	30,538,820	720,765
\$25	64	294,461,875	9,380,868
\$100	31	124,086,275	3,130,336
Other **	0	0\$	103,480
TOTAL	17,736	\$25,925,973,317	\$2,062,106,710

** Tournament receipts * As of June 30, 2006

Totals may include minor variations due to rounding.

TABLE GAMES SUMMARY

TABLE GAMES	UNITS*	DROP	WIN
Baccarat	38	285,707,891	45,380,146
Big Six	3	2,497,232	1,196,843
Blackjack/21	291	1,155,349,077	164,785,928
Craps	44	379,163,313	68,534,915
Poker **	107	333,916,550	72,047,910
Poker Room ***	117	30,201,892	30,205,492
Roulette	41	147,764,632	37,918,184
Other ^{****}	0	0	393,136
TOTAL	641	\$2,334,600,587	\$420,462,554

- As of June 30, 2006 *
- **Traditional Poker** * *
- 3 Card, Boston 5 Stud, 3-5-7, Wild Hold Em Fold Includes Caribbean Stud, Let It Ride, Pai Gow, Em, Crazy 4, and 2-2-1 * * *
 - **** Tournament receipts

TAX COMPARISON OF FY 2006 TO FY 2005

WAGERING TAX	FY 2005	FY 2006	DIFFERENCE	%
July	34,713,645	35,190,246	476,602	1.37%
August	40,141,785	39,856,246	(285,539)	-0.71%
September	48,531,313	48,396,563	(134,750)	-0.28%
October	53,934,485	53,771,448	(163,037)	-0.30%
November	54,065,840	57,524,241	3,458,401	6.40%
December	58,136,221	57,805,401	(330,820)	-0.57%
January	58,230,044	68,361,094	10,131,050	17.40%
February	70,823,848	73,570,492	2,746,644	3.88%
March	72,279,919	77,438,866	5,158,947	7.14%
April	71,028,250	70,979,860	(48,390)	-0.07%
Мау	68,943,550	70,186,975	1,243,425	1.80%
June	63,954,145	68,955,220	5,001,075	7.82%
TOTAL	\$694,783,046	\$722,036,653	\$27,253,608	3.92%

ADMISSIONS TAX	FY 2005	FY 2006	DIFFERENCE	%
July	7,425,696	7,644,900	219,204	2.95%
August	6,859,818	6,871,188	11,370	0.17%
September	6,528,999	6,419,487	(109,512)	-1.68%
October	6,835,923	6,716,814	(119,109)	-1.74%
November	6,252,471	6,194,253	(58,218)	-0.93%
December	6,107,184	6,044,979	(62,205)	-1.02%
January	5,947,137	6,853,137	906,000	15.23%
February	6,743,352	6,974,946	231,594	3.43%
March	7,025,091	7,261,851	236,760	3.37%
April	6,849,216	6,804,348	(44,868)	-0.66%
Мау	6,917,454	6,758,244	(159,210)	-2.30%
June	6,598,794	6,636,192	37,398	0.57%
TOTAL	\$80,091,135	\$81,180,339	\$1,089,204	1.36%

FY 2006 SUMMARY OF TABLE GAME ACTIVITY

								OTT OT DETAIL		
UNITS*	ARGOSY	BELTERRA	BLUE CHIP	CAESARS	AZTAR	VICTORIA	HORSESHOE	STAR	STAR II	RESORTS
Baccarat	З	1	2	2	N/A	N/A	11	7	N/A	12
Big Six	-	N/A	N/A	-	-	N/A	N/A	N/A	N/A	N/A
Black Jack	36	27	31	62	23	25	25	23	6	30
Craps	9	4	4	6	4	ç	9	2	2	4
Poker***	21	თ	12	20	6	6	ω	10	ę	9
Poker Room**	15	12	N/A	33	12	8	N/A	N/A	21	16
Roulette	7	ო	Q	8	ę	2	5	2	2	4
TOTAL	89	56	54	135	52	47	55	44	37	72
DROP										
Baccarat	10,831,271	454,724	11,354,302	11,981,752	N/A	N/A	130,085,920	31,689,435	9,363,789	79,946,698
Big Six	1,399,790	N/A	N/A	826,502	270,940	N/A	N/A	N/A	N/A	N/A
Black Jack	185,631,886	68,568,078	95,932,006	169,091,027	41,494,345	43,674,308	262,487,823	63,280,747	53,176,365	172,012,492
Craps	61,097,979	25,619,452	22,688,055	59,727,347	17,412,202	20,058,122	103,712,505	14,621,983	12,098,646	42,127,022
Poker***	76,778,649	22,179,884	33,695,773	55,078,339	19,600,446	18,494,253	43,246,231	18,899,148	18,875,997	27,067,830
Poker Room**	690,556	2,831,829	N/A	7,318,202	2,681,286	2,099,571	N/A	N/A	6,522,434	8,058,014
Roulette	29,903,639	7,327,392	12,066,883	23,144,055	6,236,794	4,847,297	31,866,025	6,243,020	4,962,245	21,167,282
TOTAL	366,333,770	126,981,359	175,737,019	327,167,224	87,696,013	89,173,551	571,398,504	134,734,333	104,999,476	350,379,338
MIN										
Baccarat	1,994,149	84,806	1,766,576	1,300,393	N/A	N/A	24,361,785	5,514,487	1,398,341	8,959,609
Big Six	686,775	N/A	N/A	357,263	152,805	N/A	N/A	N/A	N/A	N/A
Black Jack	28,388,421	10,418,046	13,616,093	23,324,171	6,964,651	6,776,162	35,579,695	9,479,751	7,870,569	22,368,369
Craps	13,064,577	4,148,555	4,390,863	13,109,536	3,528,070	3,298,615	14,984,346	2,969,403	2,351,066	6,689,884
Poker***	16,760,744	4,420,904	7,778,684	12,519,401	3,973,771	3,688,281	9,137,672	4,239,302	3,868,491	5,660,660
Poker Room**	690,556	2,831,829	N/A	7,321,802	2,681,286	2,099,571	N/A	N/A	6,522,434	8,058,014
Roulette	7,991,646	1,848,749	3,174,886	5,569,349	1,814,044	1,074,231	8,157,917	1,602,128	1,477,969	5,207,265
Other	9,400	8	N/A	13,492	N/A	9,685	N/A	N/A	252,926	107,625
TOTAL	69,586,268	23,752,897	30,727,102	63,515,407	19,114,627	16,946,545	92,221,415	23,805,071	23,741,796	57,051,426

* As of 6/30/06
** Traditional Poker
*** Includes Caribbean Stud/Draw, Let It Ride, Pai Gow, 3 Card, Boston 5 Stud, 3-5-7, Wild Hold em Fold Em, Crazy 4, and 2-2-1

Totals may include minor variations due to rounding

F
TI
AC
EGD
Ы
ARY
MM
6 SU
200
F

*ULIN								CT/D	STAD II	RESORTS
CIND	ARGOSY	BELIEKKA	BLUE CHIP	CAESAKS	ALIAN	VICIORIA	IIONOLOI OL	NHIO		0
1 cent	238	420	249	343	98	276	N/A	455	75	202
2 cent	208	53	52	134	66	N/A	N/A	48	253	112
nickel	398	195	600	454	286	321	335	150	343	541
10 cent	156	N/A	N/A	N/A	N/A	N/A	4	N/A	с	8
25 cent	519	472	585	694	369	383	759	308	378	393
50 cent	269	118	24	91	78	75	216	31	26	95
\$1	502	323	578	390	363	302	600	266	232	453
\$2	N/A	N/A	N/A	N/A	N/A	N/A	9	-	18	5
\$5	95	46	63	50	72	50	64	12	17	79
\$10	16	7	8	24	17	N/A	N/A	N/A	N/A	11
\$20	N/A	N/A	N/A	12	N/A	N/A	N/A	N/A	N/A	N/A
\$25	13	y	10	N/A	9	7	5	9	4	7
\$100	. «	P P		¢		. +	- P		N/A	. v
\$500	N/A	V/N	2 N/A	NIA	2 N/A	N/A	A/M	N/A	N/A	N/A
other										
TOTAL	2.417	1.644	2.171	2.200	1.357	1.415	1.993	1.280	1.349	1.910
COININ				0.0161					2. 26.	
1 cent	295.519.901	353.385.752	164.775.724	227.032.492	79.570.174	259.063.669	N/A	351.041.515	102.030.528	189.206.207
2 cent	283.108.994	9.821.724	33.850.225	167.968.461	59.759.473	N/A	N/A	83.075.664	225.007.601	135.698.141
nickel	631,847,827	177.327.557	512.665.634	670,677,626	200.054.418	186.748.620	413.949.743	246.859.919	254,610,878	897,916,565
10 cent	268,448,138	N/A	N/A	N/A	N/A	N/A	2,831,974	N/A	3,999,672	6,609,667
25 cent	978,291,261	534,575,530	748,816,385	959,206,434	280,153,931	448,616,516	1,199,040,814	325,338,310	400,650,906	451,155,717
50 cent	536,820,973	96,538,081	33,777,967	141,522,934	64,180,305	63,558,157	325,583,957	68,895,315	18,804,533	96,032,750
\$1	1,654,481,576	419,577,792	1,123,359,442	872,454,069	368,881,115	542,339,978	1,670,807,672	351,708,968	278,617,905	737,225,036
\$2	N/A	N/A	N/A	N/A	N/A	N/A	19,821,906	1,958,092	15,002,786	7,840,610
\$5	693,921,998	124,149,425	182,745,580	248,130,172	129,714,540	107,779,130	225,737,771	18,658,638	36,681,715	144,254,873
\$10	106,214,360	20,448,080	14,609,370	37,298,250	29,185,309	N/A	10,037,220	N/A	N/A	17,217,710
\$20	N/A	N/A	N/A	30,538,820	N/A	N/A	N/A	N/A	N/A	//N
\$25	153,271,800	15,434,425	48,063,775	N/A	10,859,600	20,374,900	24,501,610	5,588,590	5,415,625	10,951,550
\$100	49,735,500	15,588,200	5,342,100	19,830,900	8,051,100	4,693,400	14,914,400	1,280,825	N/A	4,649,850
\$500	N/A	N/A	N/A	N/A	N/A	N/A	N/A	N/A	N/A	N/A
other	N/A	N/A	N/A	N/A	N/A	N/A	N/A	N/A	N/A	N/A
TOTAL	\$5,651,662,328	\$1,766,846,566	\$2,868,006,202	\$3,374,660,158	\$1,230,409,965	\$1,633,174,370	\$3,907,227,067	\$1,454,405,836	\$1,340,822,149	\$2,698,758,676
	24 044 606	10 202 624	321 011 00	76 607 270	0 DEE 07E	961 001 96	c	20 602 016	100 010 11	101 000 60
Ti celli	000,410,400	40,203,324	22,442,170	20,002,020 100,020,02	9,000,010	20,403,130		30,500,500	11,342,321	23,303,11
z cent	31,101,028 64 049 240	1,105,214	4,934,294	20,379,654 65 410.060	096,112,1	0	0	9,888,739	28,019,769	17,329,823
10 0004	04,910,319 26 606 166	10,000,000	010,140,200	00,413,000	500,110,02	24,000,132	00,100,000 250,000	1/1/1/17	44,000,002	29'090' 190
25 cent	70 732 332	34 653 396	0 60 299 105	0 64 657 170	0 25 879 471	0 35 377 666	339,203 121 555 478	0 23 547 296	403,300 24 617 568	37 542 551
50 cant	30 508 048	8 036 512	2 008 834	12 452 563	5 602 214	5 558 424	28 010 338	3 000 516	1 553 701	10.646.575
51 \$1	89.520.268	25.851.952	69 484 701	56 273 982	26 458 863	36 674 643	110 860 430	21 235 146	14 826 951	46.455.228
5	0	0	0	0	0	0	1,090,917	28,800	705,343	184,416
\$5	26,379,963	7,428,602	9,099,037	11,675,328	6,274,336	5,681,580	10,458,394	757,123	1,189,550	7,452,780
\$10	3,083,591	1,306,745	584,310	1,802,849	1,226,711	0	372,791	0	0	1,220,836
\$20	0	0	0	720,765	0	0	0	0	0	
\$25	3,488,325	1,030,412	741,062	0	847,360	1,311,501	672,266	288,898	384,244	616,800
\$100	219,980	273,911	370,650	1,237,833	194,264	332,501	84,679	166,256	0	250,262
\$500	0	0	0	0	0	0	0	0	0	
other	103,480	0	0	0	0	0	0	0	0	
TOTAL	\$390,632,986	\$136,790,128	\$233,205,548	\$261,302,433	\$106,723,723	\$133,781,583	\$327,474,091	\$119,629,761	\$107,774,895	\$244.791.562

* as of 6/30/06 Totals may include minor violations due to rounding

GRADUATED TAX STATUS - FY 2006

North Dooto	Dete	Date of
North Boats	Rate	Change
	15%	7/1/2005
	20%	8/5/2005
Blue Chip	25%	9/10/2005
	30%	10/22/2005
	35%	2/12/2006
	15%	7/1/2005
Horseshoe	20%	7/20/2005
	25%	8/11/2005
	30%	9/3/2005
	35%	11/9/2005
	15%	7/1/2005
	20%	8/29/2005
Majestic Star I	25%	11/1/2005
	30%	1/2/2006
	35%	
	15%	7/1/2005
	20%	8/31/2005
Majestic Star 2	25%	11/3/2005
	30%	1/11/2006
	35%	
	15%	7/1/2005
	20%	7/31/2005
Resorts	25%	9/5/2005
	30%	10/9/2005
	35%	1/16/2006

AGR	Rate
less than \$25 million	15%
\$25 - \$50 million	20%
\$50 - \$75 million	25%
\$75 - \$150 million	30%
over \$150 million	35%

South Boats	Dete	Date of
South Boats	Rate	Change
	15%	7/1/2005
	20%	7/19/2005
Argosy	25%	8/7/2005
	30%	8/27/2005
	35%	10/29/2005
	15%	7/1/2005
Caesars	20%	7/29/2005
	25%	8/27/2005
	30%	9/25/2005
	35%	12/25/2005
	15%	7/1/2005
	20%	8/20/2005
Belterra	25%	10/19/2005
	30%	12/21/2005
	35%	6/6/2006
	15%	7/1/2005
	20%	9/9/2005
Casino Aztar	25%	11/25/2005
	30%	2/5/2006
	35%	
	15%	7/1/2005
	20%	8/28/2005
Grand Victoria	25%	10/30/2005
	30%	1/2/2006
	35%	6/29/2006



The Indiana Gaming Commission would like to recognize the outstanding efforts of its Governor's Public Service Interns, Dan Becker, Joe Cooper and Mindy Westrick for their contributions toward the creation of this report.

The Indiana Gaming Commission

South Tower, Suite 950 115 W. Washington Street Indianapolis, IN 46204

Phone: (317) 233-0046 Fax: (317) 233-0047

http://www.in.gov/gaming