
# **Indiana Department of Correction** Division of Research & Technology





# Offender Population Statistical Report - July 2015 -

**Bruce Lemmon, Commissioner** 

Indiana Department of Correction Indiana Government Center South, Room E334 302 W. Washington Street Indianapolis, IN 46204

> Prepared by: Josh Spear, Research Analyst (317) 234-4417 jspear2@idoc.in.gov

This report and previous reports may be found at:

http://www.in.gov/idoc/2376.htm



# **Executive Summary**

Beginning May, 2014, the IDOC Offender Population Statistical Report includes the addition of *Table 20* which reports juvenile parole within the newly implemented *Reintegration Districts*. Below are details concerning this new initiative:

The Division of Youth Services implemented six (6) new positions in April 2014. The JDAI Liaison/Reintegration Specialist works in a specific region of the state (see attached map). They will maintain a caseload of youth released from IDOC onto community supervision (parole) to assist with the coordination of re-entry services aimed at successful transition back into the community. The JDAI Liaison/Reintegration Specialist is a critical position for the success of the Indiana JDAI Statewide Expansion initiative, specifically related to deep-end system reform. The JDAI Liaison/Reintegration Specialist is responsible for working directly with local juvenile justice agencies, court representatives, and community corrections agents to assist in diverting youth from commitment to the Indiana Department of Correction.

The Juvenile Detention Alternatives Initiative (JDAI) is a nationally recognized juvenile justice continuous improvement program, focused on effective case processing, use of data in decision-making, reducing the placement of youth in detention, increasing alternative to detention programs, improving conditions of confinement, and reduction of youth in out-of-home dispositional placement. Indiana has adopted the JDAI philosophy and has developed a statewide expansion initiative, in partnership with the Indiana Department of Correction, Division of Youth Services, the Indiana Supreme Court, and the Indiana Criminal Justice Institute.

#### Definitions

For the purpose of this report, the following definitions apply:

<u>Admission</u> – The means by which an offender enters the custody or jurisdiction of the Indiana Department of Correction. For this report, with the exception of the return of an escapee, this does not include a return from a temporary absence.

<u>Average Daily Population</u> – The sum of the daily beginning counts for a month, divided by that month's number of daily beginning counts.

**<u>Beginning Count</u>** – The number of offenders physically present at the beginning of the day (ie, 0000:01 hours). <u>**Class A Felony**</u> – An offense whereby a person convicted of this felony shall be imprisoned for a fixed term of thirty years, with not more than twenty years added for aggravating circumstances, or not more than ten years subtracted for mitigating circumstances.

<u>Class B Felony</u> – An offense whereby a person convicted of this felony shall be imprisoned for a fixed term of ten years, with not more than ten years added for aggravating circumstances, or not more than four years sub-tracted for mitigating circumstances.

<u>Class C Felony</u> – An offense whereby a person convicted of this felony shall be imprisoned for a fixed term of four years, with not more than four years added for aggravating circumstances, or not more than two years sub-tracted for mitigating circumstances.

<u>**Class D Felony**</u> – An offense whereby a person convicted of this felony shall be imprisoned for a fixed term of one and one-half years, with not more than one and one-half years added for aggravating circumstances, or not more than one year subtracted for mitigating circumstances.

<u>County Jail "Back-ups" (Jail Bed Count)</u> – Those offenders who have been committed to the Indiana Department of Correction, but are housed in a county jail until they can be transferred to a Department of Correction intake facility. The county receives \$35.00 per day, per offender, to house these offenders.

**Ending Count** – The number of offenders physically present at the end of the day (ie, 2400:00 hours).

<u>Felon</u> – A person convicted in any jurisdiction who might have been imprisoned for more than one year. <u>Level 1 Security Classification</u> – Minimum security level. Facilities which are designated as Level 1 have the least restrictive security measures in place.

**Level 2 Security Classification** – Medium security level. Facilities which are designated as Level 2 have a moderate degree of security measures in place.

**Level 3 Security Classification** – Maximum security level. Facilities which are designated as Level 3 have very restrictive security measures in place.

 $\underline{\text{Misdemeanant}}$  – A person convicted in any jurisdiction who might have been imprisoned for not more than one year.

<u>Murder</u> - An offense whereby a person convicted of this felony shall be imprisoned for a fixed term of fifty-five years, with not more than ten years added for aggravating circumstances, or not more than ten years subtracted for mitigating circumstances.

**<u>Operational Capacity</u>** – The total bed capacity of the facility. The capacity of a facility is the number of beds authorized for safe and efficient operation of the facility.

<u>**Pre-Dispositional**</u> – An individual ordered by the Court to the Indiana Department of Correction for evaluation prior to sentencing.

**<u>Recommitment</u>** – When an offender returns to IDOC after having served all or some of a sentence unrelated to the current sentence.

<u>**Release**</u> – The means by which an offender leaves the custody or jurisdiction of the Indiana Department of Correction. For this report, with the exception of an escape, this does not include a temporary absence.

<u>Safekeeper</u> – An individual whom the Court has determined to be in imminent danger of serious bodily injury or death, or who represents a substantial threat to the safety of others, and whom the Court has ordered to the Indiana Department of Correction for custody and security control.

<u>Secure Confinement Units</u> – Denotes maximum control with the most restrictive security measures in place. <u>Vacancy</u> – The number of beds available for assignment.

# Indiana Department of Correction Population Summary

- There were 25,053 adult male offenders (including 364 county jail "back-ups" and 182 in contracted beds) on August 1, 2015. This population is 4% below operational bed capacity for general population.
- There were 2,621 adult female offenders (including 92 county jail "back-ups" and 100 in contracted beds) on August 1, 2015. This population is 7% below the operational bed capacity.
- There were 397 juvenile male offenders in the Department's facilities on August 1, 2015. This population is 44% below the operational bed capacity.
- There were 52 juvenile female offenders in the Department's facilities on August 1, 2015. This population is 67% below the operational bed capacity.
- There were 8,432 adult males on parole in Indiana (7,884 Indiana parolees and 548 other jurisdiction parolees) on August 1, 2015.
- There were 1,045 adult females on parole in Indiana (969 Indiana parolees and 76 other jurisdiction parolees) on August 1, 2015.
- There were 1,293 adults admitted to IDOC (1,092 male and 201 female) and 1,373 adults released from IDOC (1,155 male and 218 female) in July 2015.
- There were 76 juveniles admitted to IDOC (66 male and 10 female) and 61 juveniles released from IDOC (46 male and 15 female) in July 2015.

#### Indiana Department of Correction Human Resource Report

#### July 31, 2015

#### ADULT FACILITIES

	Total	Custody	Non-	Vacanies	Hires -	Retired -	Inter-A	Agency	C	ontract/Ven	dor
Facility	Staff*	Staff	Custody	vacames	Rehires	Terminated	In	Out	Aramark	Health	Education
Branchville Correctional Facility	243	175	68	28	11	7	0	0	8	38	6
Chain O'Lakes Correctional Facility	27	20	7	5	0	0	0	0	5	2	0
Correctional Industrial Facility	315	251	64	54	10	3	0	0	15	31	9
Edinburgh Correctional Facility	64	50	14	4	2	1	0	0	4	3	2
Henryville Correctional Facility	35	29	6	5	2	1	0	0	4	2	0
Indiana State Prison/Lakeside	504	398	106	69	14	16	2	0	24	72	5
Indiana Women's Prison	166	116	50	25	4	3	0	0	6	27	8
Indianapolis Re-Entry Educational Fac.	107	70	37	18	1	1	0	0	5	7	5
Madison Correctional Facility	135	88	47	9	9	3	0	0	7	38	3
Miami Correctional Facility	499	395	104	58	13	13	1	0	34	47	11
New Castle Correctional Facility**	496	363	133	53	0	0	0	0	33	81	0
Pendleton Correctional Facility	425	319	106	102	5	10	1	1	21	45	4
Plainfield Correctional Facility	337	255	82	55	18	9	1	1	19	55	11
Putnamville Correctional Facility	470	352	118	56	14	22	0	0	20	50	10
Reception-Diagnostic Center	215	165	50	26	6	1	0	0	8	35	0
Rockville Correctional Facility	236	166	70	29	8	7	0	0	11	37	7
South Bend Comm. Re-Entry Center	35	26	9	4	2	4	1	0	4	2	0
Heritage Trail DOC Staff	17	0	17	1	0	0	0	0	0	0	0
Heirtage Trail GEO Staff**	149	96	53	20	0	0	0	0	7	11	0
Wabash Valley Correctional Facility	596	475	121	55	12	12	1	0	38	61	9
Westville Correctional Facility	683	520	163	92	21	17	2	0	43	71	12
Total	5,754	4,329	1,425	768	152	130	9	2	316	715	102

#### JUVENILE FACILITIES

		Total	Custody	Non-	Vacanies	Hires -	Retired -	Inter-Agency		Contract/Vendor		
Facility		Staff*	Staff	Custody	vacames	Rehires	Terminated	In	Out	Aramark	Health	Education
Camp Summit		49	32	17	12	0	0	0	0	5	2	3
Logansport Intake/North Centra	ıl	167	114	53	16	7	2	0	0	8	7	0
Madison Juvenile Correctional		75	59	16	24	9	8	1	0	0	0	12
Pendleton Juvenile Correctiona	1	243	169	74	51	11	7	0	0	10	22	4
	Total	534	374	160	103	27	17	1	0	23	31	19
							-					
Central Office***	Total	367	164	302	54	0	0	0	0	0	0	2
STATE EMPLOYEE TO	<b>FAL</b>	6,010	4,408	1,701	852	179	147	10	2	0	0	0
CONTRACT EMPLOYEE T	OTAL	1,853	459	1,394	73	0	0	0	0	339	746	123
GRAND TOTAL		7,863	4,867	3,095	925	179	147	10	2	339	746	123

\* Total Active Staff does not include those on disability, suspension, or leave with pay.

\*\* New Castle Correctional Facility and Heritage Trail are privately contracted institutions. Their hire/rehire and termination/reitre data is not provided to DOC.

\*\*\* Includes Technology Services Division, PEN Products, Staff Development and Training, and the Parole Division (counted as Custody Staff)

Note: Total staff, custody staff, non-custody staff, and vacancy data are as of the end of the month.

Hires and re-hires, retirements and terminations, intra-agency transfer in and transfer out are the total number of actions for the month.

Source: DOC Human Resource



# **Offender Statistics**



#### Indiana Department of Correction Table 1 Offender Population & Vacancy Numbers, by Facility Security Level August 1, 2015

		LEVEL	1				
Adult Male				_			
		July	General	8	Segregation &		
		Ending	Population	Treatment	Infirmary	Down	Held
		Count	Vacancies	Vacancies	Vacancies	Beds	Beds
Chain O'Lakes Correctional Facility		132	4	0	0	0	0
Edinburgh Correctional Facility		270	49	0	0	0	1
Henryville Correctional Facility		145	23	0	0	0	0
Miami Correctional Facility		194	9	0	0	0	1
New Castle Level One (Contracted Beds)		201	3	0	0	0	0
Pendleton Correctional Facility		199	20	0	0	1	0
Re-Entry Educational Facility		355	56	8	0	0	1
South Bend Community Re-Entry Facility		150	16	0	0	0	6
Wabash Valley Correctional Facility		144	53	0	0	0	1
Westville Correctional Facility		365	<u>9</u>	<u>0</u>	<u>0</u>	<u>2</u>	<u>3</u>
	Total	2,155	242	8	0	3	13
Adult Female							
Madison Correctional Facility		582	79	0	0	0	1
Jefferson Co. Re-Entry		39	18	<u>0</u>	<u>0</u>	<u>0</u>	<u>1</u>
	Total	621	97	0	Ō	0	2
		LEVEL	2				
Adult Male Branchville Correctional Facility		1,399	34	41	9	0	2
Indiana State Prison-Outside Facility		333	48	41	0	3	1
New Castle Correctional Facility (Contracted Beds)		2,400	40	1	11	6	12
Plainfield Correctional Facility		2,400 1,680	11	0	3	0	2
Putnamville Correctional Facility		2,384	11	5	5	0	0
Short Term Offender Program (Contracted Beds)		2,384 863	5	5	1	0	0
			-	0	0	Ŭ	-
Westville Correctional Facility	Tatal	<u>2,445</u>	<u>206</u>	<u>177</u>	<u>73</u> 97	<u>6</u> 15	<u>34</u> 51
	Total	11,504	419	224	97	15	51
Adult Female							

(1)

Table 1 (Cont.)

LEVEL 3

Correctional Industrial Facility Miami Correctional Facility New Castle Psychiatric Unit (Contracted Beds) Reception-Diagnostic Center <b>Total</b>	July Ending Count 1,392 2,877 122 <u>517</u> 4,908	General Population Vacancies 44 76 N/A <u>151</u> 271	Programs & Treatment Vacancies 0 11 6 <u>0</u> 17	Segregation & Infirmary Vacancies 5 2 0 0 <u>0</u> 7	<b>Down</b> <b>Beds</b> 0 0 0 <u>27</u> <b>27</b>	Held Beds 8 18 0 <u>0</u> 26
Adult Female Indiana Women's Prison	612 LEVEI	4	7	3	0	5

Adult	Male
-------	------

		July	General	Programs &	Segregation &		
		Ending	Population	Treatment	Infirmary	Down	Held
		Count	Vacancies	Vacancies	Vacancies	Beds	Beds
Indiana State Prison		1,974	1	38	38	1	15
New Castle Annex (Contracted Beds)		449	17	3	2	5	4
Pendleton Correctional Facility		1,578	3	78	17	29	15
Wabash Valley Correctional Facility		1,678	10	<u>64</u>	14	3	17
	Total	5,679	31	183	71	38	51

#### SECURE CONFINEMENT UNITS

Adult Male							
Wabash Valley Correctional Facility		159	N/A	0	15	39	3
Westville Control Unit		102	N/A	0	3	4	1
	Total	261	0	0	18	43	4

JAIL BED COUNT										
Adult Male		364	N/A	N/A	N/A	N/A	N/A			
Adult Female	Total	<u>92</u> 456	N/A	N/A	N/A	N/A	N/A			

	CO	NTRACTE	D BEDS				
Adult Male							
Bartholomew Co. Re-Entry		10	15	0	0	0	0
Cass Co. Re-Entry		0	0	0	0	0	0
Clark Co. Re-Entry		2	23	0	0	0	0
Duvall Center Marion Co. Re-Entry		7	43	0	0	0	0
Elkhart Co. Re-Entry		0	20	0	0	0	0
Hendricks Co. Re-Entry		0	0	0	0	0	0
Lake Co. Re-Entry		8	12	0	0	0	0
Liberty Hall Re-Entry Facility		121	14	0	0	0	0
Tippecanoe County Re-Entry		4	16	0	0	0	0
Vanderburgh Co. Re-Entry		0	0	0	0	0	0
Vigo Co. Re-Entry		1	0	0	0	9	0
Volunteers of America - Evansville		29	1	0	0	0	0
Whitley Co. Re-Entry		<u>0</u>	<u>0</u>	<u>0</u>	<u>0</u>	<u>0</u>	<u>0</u>
	Total	182	144	0	0	9	0
Adult Female							
Cass Co. Re-Entry		73	27	0	0	0	0
Craine House		20	0	0	0	0	0
Elkhart Co. Re-Entry		0	0	0	0	0	0
Liberty Hall Re-Entry Facility		0	0	0	0	0	0
Volunteers of America - Evansville		7	13	0	0	0	0
Whitley Co. Re-Entry		<u>0</u>	<u>0</u>	<u>0</u>	<u>0</u>	0	<u>0</u>
	Total	100	40	0	0	0	0

Table 1 (Cont.)

#### JUVENILE OFFENDERS

Juvenile Male		July	General	-	Segregation &		
		Ending	Population	Treatment	Infirmary	Down	Held
Come Summit		Count 67	Vacancies 28	Vacancies	Vacancies 0	Beds	Beds
Camp Summit Logansport Juvenile Intake/Diagnostic Facility		32	28 48	0 0	0 6	0 0	0 0
North Central Juvenile Correctional Facility		120	48 54	0	0	0	0
Pendleton Juvenile Correctional Facility		178	180	<u>0</u>	30	<u>0</u>	<u>3</u>
rendering suvenine concertonial racinty	Total	<u>178</u> 397	<u>310</u>	0	<u>36</u>	0	3
			010	Ū	00	Ū.	U
Juvenile Female							
Madison Juvenile Correctional Facility		52	107	0	13	0	0
		TOTAI	LS				
		July	General	Programs &	Segregation &		
		Ending	Population	Treatment	Infirmary	Down	Held
		Count	Vacancies	Vacancies	Vacancies	Beds	Beds
GRAND TOTAL FOR ALL ADULT MALES (Includes Jail Bed Count and Contracted Beds)		25,053	1,107	432	193	135	145
TOTAL FOR ADULT MALES IDOC FACILITIES ONLY		24,507	963	432	193	126	145
GRAND TOTAL FOR ALL ADULT FEMALES (Includes Jail Bed Count and Contracted Beds)		2,621	204	7	13	0	7
TOTAL FOR ADULT FEMALES IDOC FACILITIES ONLY		2,429	164	7	13	0	7
TOTAL FOR JUVENILE MALES		397	310	0	36	0	3
TOTAL FOR JUVENILE FEMALES		52	107	0	13	0	0
GRAND TOTAL FOR THE DEPARTMENT		28,123	1,728	439	255	135	155

GRAND TOTAL FOR THE DEPARTMENT (Includes Jail Bed Count and Contracted Beds)

GRAND TOTAL FOR THE DEPARTMENT (Excludes Jail Bed Count and Contracted Beds)

Sources: Planning Division Facility Body Count Report Planning Division Juvenile Daily Count Report OIS - Jail Bed Count Operational Support Services - Vacancy Report

(3)

27,385

1,544

439

255

126

155

#### Indiana Department of Correction Table 2 Operational Capacity Compared to Population, by Facility August 1, 2015

#### LEVEL 1

Adult Male					
	June Operational	July Operational	July Adjusted Operational	July Ending	Percent +/-
	Capacity	Capacity	Capacity*	Count	Capacity
Chain O'Lakes Correctional Facility	136	136	136	132	-3%
Edinburgh Correctional Facility	320	320	319	270	-15%
Henryville Correctional Facility	168	168	168	145	-14%
Miami Correctional Facility	204	204	203	194	-4%
New Castle Level One (Contracted Beds)	204	204	204	201	-1%
Pendleton Correctional Facility	220	220	219	199	-9%
Re-Entry Educational	420	420	411	355	-14%
South Bend Community Re-Entry Facility	172	172	166	150	-10%
Wabash Valley Correctional Facility	198	198	197	144	-27%
Westville Correctional Facility	379	379	374	365	-2%
Total	2,421	2,421	2,397	2,155	-10%
Adult Female					
Madison Correctional Facility	662	662	661	582	-12%
Jefferson Co. Re-Entry	<u>58</u>	58	<u>57</u>	<u>39</u>	-32%
Total	720	7 <u>20</u>	718	<u>621</u>	-14%
	LEVEL 2				
Adult Male					
Branchville Correctional Facility	1,485	1.485	1433	1,399	-2%
Indiana State Prison-Outside Facility	385	385	381	333	-13%
New Castle Correctional Facility (Contracted Beds)	2,431	2,431	2401	2,400	0%
Plainfield Correctional Facility	1,696	1,696	1691	1,680	-1%
Putnamville Correctional Facility	2,504	2,504	2498	2,384	-5%
Heritage Trail Cor. Fac.	868	868	868	863	-1%
Westville Correctional Facility	2,941	2,941	2651	2,445	-8%
Total	12,310	12,310	11,923	11,504	-4%
Adult Female					
Rockville Correctional Facility	1,269	1,269	1259	1,196	-5%

#### Adult Male

	June Operational Capacity	July Operational Capacity	July Adjusted Operational Capacity*	July Ending Count	Percent +/- Capacity
Correctional Industrial Facility	1,449	1,449	1436	1,392	-3%
Miami Correctional Facility	2,984	2,984	2953	2,877	-3%
New Castle Psychiatric Unit (Contracted Beds)	128	128	122	122	0%
Reception-Diagnostic Center	<u>695</u>	<u>695</u>	668	517	-23%
Total	5,256	5,256	5179	4,908	-5%
Adult Female					
Indiana Women's Prison	631	631	616	612	-1%
	LEVEL 4				

Adult Male

		June Operational Capacity	July Operational Capacity	July Adjusted Operational Capacity*	July Ending Count	Percent +/- Capacity
Indiana State Prison		2,067	2,067	1975	1,974	0%
New Castle Annex (Contracted Beds)		480	480	466	449	-4%
Pendleton Correctional Facility		1,720	1,720	1581	1,578	0%
Wabash Valley Correctional Facility		<u>1,786</u>	<u>1,786</u>	1688	1,678	<u>-1%</u>
	Total	6,053	6,053	5,710	5,679	-1%

SECURE CONFINEMENT UNITS										
Adult Male										
Wabash Valley Correctional Facility		216	216	159	159	0%				
Westville Control Unit		<u>110</u>	<u>110</u>	102	102	0%				
	Total	326	326	261	261	0%				

	0.1112	BED COUNT				
Adult Male		388	364	364	364	0%
Adult Female		<u>93</u>	<u>92</u>	<u>92</u>	<u>92</u>	0%
	Total	481	456	456	456	0%
	CONT	RACTED BE	DS			
Adult Male						
Bartholomew Co. Re-Entry		25	25	25	10	-60%
Cass Co. Re-Entry		0	0	0	0	0%
Clark Co. Re-Entry		25	25	25	2	-92%
Duvall Center Marion Co. Re-Entry		0	50	50	7	0%
Elkhart Co. Re-Entry		20	20	20	0	-100%
Hendricks Co. Re-Entry		0	0	0	0	0%
Lake Co. Re-Entry		20	20	20	8	-60%
Liberty Hall Re-Entry		135	135	135	121	-10%
Tippecanoe County Re-Entry		20	20	20	4	-80%
Vanderburgh Co. Re-Entry		0	0	0	0	0%
Vigo Co. Re-Entry		10	10	1	1	0%
Volunteers of America - Evansville		30	30	30	29	-3%
Whitley Co. Re-Entry		<u>0</u>	<u>0</u>	<u>0</u>	<u>0</u>	0%
	Total	285	335	326	182	-44%

Adult Female						
Cass Co. Re-Entry		0	0	100	73	0%
Craine House		20	20	20	20	0%
Elkhart Co. Re-Entry		0	0	0	0	0%
Liberty Hall Re-Entry		100	100	0	0	#DIV/0!
Volunteers of America - Evansville		20	20	20	7	-65%
Whitley Co. Re-Entry		<u>0</u>	<u>0</u>	<u>0</u>	<u>0</u>	0%
	Total	140	140	140	100	-29%

Table 2 (Cont.)

#### JUVENILE OFFENDERS

Juvenile Male

			July		
	June	July	Adjusted	July	
	Operational	Operational	Operational	Ending	Percent +/-
	Capacity	Capacity	Capacity*	Count	Capacity
Camp Summit	95	95	95	67	-29%
Logansport Juvenile Intake/Diagnostic Facility	92	92	86	32	-63%
North Central Juvenile Correctional Facility	174	174	174	120	-31%
Pendleton Juvenile Correctional Facility	<u>391</u>	<u>391</u>	354	178	-50%
Total	752	752	709	397	-44%
Juv	enile Female				
Madison Juvenile Correctional Facility	172	172	159	52	-67%

	TOTALS				
	June Operational Capacity	July Operational Capacity	July Adjusted Operational Capacity*	July Ending Count	Percent +/- Capacity
GRAND TOTAL FOR ALL ADULT MALES (Includes Jail Bed Count and Contracted Beds)	27,039	27,065	26,160	25,053	-4%
TOTAL FOR ADULT MALES IDOC FACILITIES ONLY	26,366	26,366	25,470	24,507	-4%
GRAND TOTAL FOR ALL ADULT FEMALES (Includes Jail Bed Count and Contracted Beds)	2,853	2,852	2,825	2,621	-7%
TOTAL FOR ADULT FEMALES IDOC FACILITIES ONLY	2,620	2,620	2,593	2,429	-6%
TOTAL FOR JUVENILE MALES	752	752	709	397	-44%
TOTAL FOR JUVENILE FEMALES	172	172	159	52	-67%
GRAND TOTAL FOR THE DEPARTMENT (Includes Jail Bed Count** and Contracted Beds)	30,816	30,841	29,853	28,123	-6%
GRAND TOTAL FOR THE DEPARTMENT (Excludes Jail Bed Count and Contracted Beds)	29,910	29,910	28,931	27,385	-5%

\*Adjusted Operational Capacity includes Intake Beds and excludes Down, Held, and Segregation/Infirmary Hold Beds.

\*\*Jail Bed Counts - IDOC offender Jail Bed holding is demand-based, therefore Jail Bed Percent Capacity is always 0%. Jail Bed Operational Capacity is determined by each county's availability and fluctuates from month to month.

Sources: Planning Division Facility Body Count Report Planning Division Juvenile Daily Count Report OIS - Jail Bed Count Operational Support Services - Vacancy Report

# Indiana Department of Correction Table 3 Facility Population on the First Day of Each Month (Excludes County Jail ''Back-ups'' & Contracted Beds)

	Adult	Adult	Juvenile	Juvenile	
<u>2014</u>	Male	<b>Female</b>	Male	<b>Female</b>	<u>Total</u>
January	25,303	2,455	377	36	28,171
February	25,208	2,418	396	41	28,063
March	25,249	2,460	415	45	28,169
April	25,138	2,461	371	40	28,010
May	25,375	2,524	370	44	28,313
June	25,254	2,551	372	43	28,220
July	25,185	2,538	374	44	28,141
August	25,264	2,522	365	44	28,195
September	25,169	2,538	365	46	28,118
October	25,061	2,527	384	49	28,021
November	25,003	2,524	394	47	27,968
December	24,774	2,520	409	46	27,749

	Adult	Adult	Juvenile	Juvenile	
<u>2015</u>	Male	<b>Female</b>	<u>Male</u>	<b>Female</b>	<u>Total</u>
January	24,666	2,502	393	46	27,607
February	24,744	2,481	397	44	27,666
March	24,870	2,495	380	42	27,787
April	24,863	2,489	365	35	27,752
May	24,759	2,473	371	42	27,645
June	24,633	2,440	379	55	27,507
July	24,550	2,422	375	56	27,403
August	24,507	2,429	397	52	27,385
September					
October					

November

December

Planning Division Juvenile Daily Count Report

## Indiana Department of Correction Table 4 Parole Caseload on August 1, 2015

		Indiana Parolees		Other Jurisdiction	]
	Adult	Adult	Adult	Adult	
Parole District	Male	<b>Female</b>	<u>Male</u>	<u>Female</u>	<u>Total</u>
Interstate Compact (PD0)*	561	85	548	76	1,270
			District S	upervision Breakdown as follows:	
Re-Entry Parole (PD1)	481	97	36	4	618
Fort Wayne (PD2)	897	102	47	5	1,051
Indianapolis (PD3)	2,052	187	88	9	2,336
Evansville (P4A)	559	52	42	5	658
Terre Haute (P4B)	528	63	25	2	618
Bloomington (PD5)	427	68	22	3	520
Gary (PD6)	744	47	83	10	884
New Castle (PD7)	799	161	50	6	1,016
South Bend (PD8)	1,025	123	98	18	1,264
Madison (PD9)	372	69	57	14	512
Total	8,445	1,054	548	76	10,123

#### **Total Parole Population on the First Day of Each Month**

		Indiana Parolees Oth		Other Jurisdiction	٦
	Adult	Adult	Adult	Adult	
<u>Calendar Year 2015</u>	Male	<u>Female</u>	Male	<b>Female</b>	
lanuary	8,443	1,038	578	71	
February	8,439	1,025	603	77	
March	8,360	1,031	596	78	
April	8,379	1,054	581	76	
May	8,425	1,055	575	81	
une	8,503	1,081	568	78	
uly	8,513	1,088	559	80	
August	8,445	1,054	548	76	
September					
October					
November					
December					

\* Includes Indiana parolees who are serving their parole in another state, as well as offenders from other States being supervised in Indiana (Interstate Compact)

Sources: Juvenile Services Parole Division



# Adult Offender Statistics



## Indiana Department of Correction Table 5 Monthly Admissions and Releases - Adult Offenders

(Includes County Jail "Back-ups" & Contracted Beds)

## July 2015

ADMISSIONS	Male	Female
New Commitments	516	89
Parole Violators - New Commits	33	3
Parole Violators - Technical	116	10
Unsentenced (Safekeepers)	3	0
Return from Escape - Secure Facility	0	0
Return from Escape - Non-Secure Facility	4	1
Return from Escape - CTP Absconds	0	0
Court Supervision Violators - New Commits	104	25
Court Supervision Violators - Technical	294	71
Return from CTP - New Commits	1	0
Return from CTP - Technical	21	2
Unknown (Missing Data)	0	0
TOTAL ADMISSIONS	1,092	201
RELEASES		
Parole	573	80
Probation	327	74
Escape - Secure Facility	0	0
Walk-Away - Non-Secure Facility	7	4
Discharged	112	35
Unsentenced Discharged	0	0
Other (i.e. Death)	8	0
Community Transition Program (CTP)	128	24
CTP Absconds	0	1
Unknown (Missing Data)	0	0
TOTAL RELEASES	1,155	218

*Of the 516 new commitments of male felons, 296 (57.3%) had a prior commitment. Of the 89 new commitments of female felons, 38 (42.7%) had a prior commitment.* 

Effective July 1, 1999, misdemeanants are to be committed to DOC only under special circumstances (IC 11-12-6)

#### Indiana Department of Correction Table 6 New Admissions by County of Commitment - Adult Offenders

#### July 2015

														July	2015													
				-			lony L								- ·						-	y Level						
County	Murder	FA	FB	FC	FD	F1	F2	F3	F4	F5	F6	Other*	Total		County	Murder	FA	FB	FC	FD	F1	F2	F3	F4	F5	F6	Other*	Total
Adams	Adams	0	0	0	0	3	0	0	0	0	1	2	0	6	Madison	0	0	7	6	14	1	0	0	1	4	6	0	39
Allen	Allen	1	1	4	11	12	2	1	4	4	17	18	0	75	Marion	3	6	49	38	39	2	7	11	10	10	28	0	203
Bartholomew	Bartholomev		0	3	0	4	0	0	0	0	0	3	0	10	Marshall	0	0	4	0	4	0	0	0	3	3	0	0	14
Benton	Benton	0	0	0	1	0	0	0	0	0	0	0	0	1	Martin	0	0	1	0	0	0	0	2	0	1	1	0	5
Blackford	Blackford	0	0	1	1	0	0	0	0	0	0	0	0	2	Miami	0	0	3	1	1	0	0	0	0	1	0	0	6
Boone	Boone	0	0	0	3	2	0	0	0	0	0	0	0	5	Monroe	0	0	4	3	4	0	0	0	0	0	3	0	14
Brown	Brown	0	0	0	0	0	0	0	0	0	0	0	0	0	Montgomery	0	0	1	0	4	0	0	1	0	0	3	0	9
Carroll	Carroll	0	0	0	1	2	0	0	1	0	3	2	0	9	Morgan	0	0	0	0	1	0	0	0	0	1	0	0	2
Cass	Cass	0	0	1	1	0	0	0	0	1	2	0	0	5	Newton	0	0	0	0	0	0	0	0	1	1	1	0	3
Clark	Clark	0	3	3	5	2	0	0	0	1	3	0	0	17	Noble	0	0	0	0	0	0	0	1	1	0	0	0	2
Clay	Clay	0	0	0	1	3	0	0	0	0	2	1	0	7	Ohio	0	0	1	0	0	0	0	0	0	0	0	0	1
Clinton	Clinton	0	0	3	0	2	0	0	0	1	3	0	0	9	Orange	0	0	0	0	0	0	0	0	0	0	0	0	0
Crawford	Crawford	0	0	2	0	1	0	0	0	1	0	0	0	4	Owen	0	0	0	0	0	0	0	0	0	0	0	0	0
Daviess	Daviess	0	0	0	0	1	0	0	0	0	0	1	0	2	Parke	0	0	1	0	1	0	0	0	0	1	0	0	3
Dearborn	Dearborn	0	0	7	3	16	0	0	2	0	7	5	0	40	Perry	0	0	0	1	1	0	0	0	0	2	2	0	6
Decatur	Decatur	0	0	3	3	0	0	0	0	0	0	2	0	8	Pike	0	0	3	2	0	0	0	0	0	0	0	0	5
DeKalb	DeKalb	0	0	1	2	0	0	0	0	0	0	0	0	3	Porter	0	0	2	0	4	1	0	0	0	1	0	0	8
Delaware	Delaware	0	0	5	9	3	0	0	1	2	2	0	0	22	Posey	0	0	0	0	0	0	0	0	0	0	2	0	2
Dubois	Dubois	0	0	4	0	0	0	0	0	2	0	0	0	6	Pulaski	0	0	1	1	0	1	0	0	0	0	0	0	3
Elkhart	Elkhart	1	6	10	2	13	2	1	0	2	2	7	0	46	Putnam	0	0	1	1	7	0	0	0	0	0	1	0	10
Fayette	Fayette	0	0	1	2	1	0	0	0	1	4	0	0	9	Randolph	0	0	1	0	0	0	0	0	0	1	0	0	2
Floyd	Floyd	0	0	0	1	1	0	0	0	0	0	0	0	2	Ripley	0	0	1	1	2	0	0	0	0	0	3	0	7
Fountain	Fountain	0	0	1	0	0	0	0	0	0	0	0	0	1	Rush	0	0	1	2	0	0	0	0	1	1	0	0	5
Franklin	Franklin	0	0	1	0	2	0	0	0	0	3	1	0	7	St. Joseph	0	3	3	4	5	1	0	1	2	5	4	0	28
Fulton	Fulton	0	0	0	0	7	0	0	0	0	0	0	0	7	Scott	0	0	5	1	6	0	0	0	1	0	2	0	15
Gibson	Gibson	0	0	0	0	1	0	0	0	0	1	0	0	2	Shelby	0	1	3	1	8	0	0	0	1	1	2	0	17
Grant	Grant	0	0	3	2	3	0	0	0	1	1	1	0	11	Spencer	0	0	0	0	0	0	0	0	0	0	1	0	1
Greene	Greene	0	0	2	1	1	0	0	0	0	1	0	0	5	Starke	0	0	1	1	1	0	0	0	0	2	0	0	5
Hamilton	Hamilton	0	1	7	5	18	0	0	1	2	2	9	0	45	Steuben	0	0	3	0	1	0	0	0	0	0	1	0	5
Hancock	Hancock	0	0	1	0	2	0	1	0	1	1	0	0	6	Sullivan	0	1	0	0	0	0	0	0	0	0	0	0	1
Harrison	Harrison	0	0	2	0	0	0	0	0	0	0	0	0	2	Switzerland	0	0	0	0	0	0	0	0	0	1	0	0	1
Hendricks	Hendricks	0	0	2	0	5	0	0	0	0	1	2	0	10	Tippecanoe	0	4	3	2	3	0	0	0	2	2	2	0	18
Henry	Henry	0	0	5	0	2	0	0	1	0	1	4	0	13	Tipton	0	0	0	0	1	0	0	0	0	0	0	0	1
Howard	Howard	1	0	4	4	14	0	1	1	3	3	2	0	33	Union	0	0	0	0	0	0	0	0	0	0	0	0	0
Huntington	Huntington	0	0	1	2	6	0	0	0	0	1	4	0	14	Vanderburgh	0	0	6	4	3	0	2	1	0	6	5	0	27
Jackson	Jackson	0	0	1	1	1	0	0	0	0	1	0	0	4	Vermillion	0	0	0	0	1	0	0	0	2	1	5	0	9
Jasper	Jasper	0	0	2	1	2	0	0	0	0	0	0	0	5	Vigo	0	2	11	3	2	0	0	0	1	1	1	0	21
Jay	Jay	0	1	4	1	0	0	0	0	1	4	0	0	11	Wabash	0	0	5	0	4	0	0	0	1	2	2	0	14
Jefferson	Jefferson	0	0	0	2	2	0	0	0	1	1	2	0	8	Warren	0	0	0	0	0	0	0	0	0	0	0	0	0
Jennings	Jennings	0	0	3	0	2	0	0	0	0	0	0	0	5	Warrick	0	0	1	0	0	0	0	0	1	0	0	0	2
Johnson	Johnson	0	0	3	2	8	0	0	0	0	2	1	0	16	Washington	0	0	1	0	2	0	0	0	1	2	1	0	7
Knox	Knox	0	0	0	0	5	0	0	0	1	0	1	0	7	Wayne	0	0	2	4	5	0	0	0	1	3	4	0	19
Kosciusko	Kosciusko	0	0	1	2	0	0	0	0	0	2	1	0	6	Wells	0	0	0	0	2	0	0	0	0	1	0	0	3
LaGrange	LaGrange	0	0	0	0	2	0	0	0	1	1	1	0	5	White	0	0	0	0	0	0	0	0	0	0	0	0	0
Lake	Lake	2	1	3	5	2	0	0	1	0	5	2	0	21	Whitley	0	0	0	1	0	0	0	0	0	0	0	0	1
LaPorte	LaPorte	0	2	3	1	0	0	0	2	0	1	0	0	9	Unknown	0	0	0	0	0	0	0	0	0	0	0	5	5
Lawrence	Lawrence	0	0	2	2	1	0	0	0	0	1	3	0	9	Totals	8	32	224	154	278	10	13	31	56	133	155	5	1099

Data based on Most Serious Offense and includes only New- and Recommitments.

Parole violators are not included.

\*"Other" may include missing, habitual offense, contempt of court, or misdemeanor.

\*\*"Unknown" represents offenders who were sentenced to DOC, but County of Commitment data was unavailable.

Source: Prsadm7.pgm

#### Indiana Department of Correction Table 7

#### Release Type by County of Commitment - Adult Offenders

#### July 2015

		Release	е Туре			5		Release	е Туре		
County	Parole	Probation	Discharged	СТР	Total	County	Parole	Probation	Discharged	СТР	Total
Adams	4	4	1	1	10	Madison	26	19	4	6	55
Allen	39	20	6	9	74	Marion	120	62	32	29	243
Bartholomew	7	2	4	7	20	Marshall	3	2	2	2	9
Benton	1	1	0	0	2	Martin	2	0	0	0	2
Blackford	3	1	1	1	6	Miami	4	2	0	0	6
Boone	2	1	1	0	4	Monroe	17	1	1	0	19
Brown	0	0	0	0	0	Montgomery	8	1	0	1	10
Carroll	2	1	0	0	3	Morgan	4	1	0	3	8
Cass	1	1	0	0	2	Newton	0	0	0	0	0
Clark	1	2	0	1	4	Noble	4	7	2	0	13
Clay	2	3	0	1	6	Ohio	0	0	0	0	0
Clinton	3	5	2	3	13	Orange	0	0	0	0	0
Crawford	2	0	0	0	2	Owen	5	5	0	1	11
Daviess	2	1	0	3	6	Parke	3	0	1	1	5
Dearborn	14	15	10	1	40	Perry	1	2	0	0	3
Decatur	3	2	1	1	7	Pike	1	0	0	0	1
DeKalb	9	0	1	0	10	Porter	7	0	1	0	8
Delaware	5	7	1	2	15	Posey	2	0	1	0	3
Dubois	2	0	0	2	4	Pulaski	0	0	0	0	0
Elkhart	25	34	2	4	65	Putnam	7	8	3	0	18
Fayette	7	5	3	2	17	Randolph	1	0	0	0	1
Floyd	6	2	1	2	11	Ripley	9	7	4	0	20
Fountain	2	0	1	0	3	Rush	2	1	0	0	3
Franklin	1	8	0	0	9	St. Joseph	24	4	3	3	34
Fulton	1	1	0	1	3	Scott	5	4	1	0	10
Gibson	1	2	0	1	4	Shelby	9	9	6	0	24
Grant	12	7	0	2	21	Spencer	1	1	0	1	3
Greene	5	2	0	3	10	Starke	1	2	2	1	6
Hamilton	14	14	9	1	38	Steuben	2	2	0	1	5
Hancock	3	1	1	0	5	Sullivan	1	0	0	0	1
Harrison	2	3	1	1	7	Switzerland	0	0	0	0	0
Hendricks	15	1	1	0	17	Tippecanoe	1	19	1	3	24
Henry	4	3	0	2	9	Tipton	0	0	0	0	0
Howard	4	9	2	9	24	Union	0	1	0	0	1
Huntington	10	5	1	0	16	Vanderburgh	21	9	6	7	43
Jackson	8	3	1	2	14	Vermillion	1	1	1	0	3
Jasper	1	0	0	0	1	Vigo	7	5	1	5	18
Jay	1	1	0	1	3	Wabash	5	4	2	2	13
Jefferson	6	5	0	0	11	Warren	1	1	0	0	2
Jennings	6	2	6	0	14	Warrick	4	0	0	1	5
Johnson	24	5	3	0	32	Washington	9	1	0	1	11
Knox	24	2	1	0	5	Wayne	17	4	8	2	31
Knox Kosciusko	2 5	2 4	1 0	0	5 9	Wells	4	4	8	2	6
	5	4 7	0	1	9	White		2	0	0	6 1
LaGrange			0				0	0 2	0	0	3
Lake	35	5	1	16	57	Whitley	0	2 0	1	0	5 0
LaPorte Lawrence	8 4	10 5	1	0 1	19 11	<u>Unknown*</u> Total	0 654	<b>401</b>	0 147	152	0 1354
Lawrence	4	3	1	1	11	10121	054	401	14/	154	1334

This data excludes Temporary Moves, Safekeepers, Predispositions, Escapes, Deaths, releases from CTP and releases from Out of State Parole.

\*"Unknown" represents offenders who were sentenced to DOC, but County of Commitment data was unavailable.

Source: prisrel7.pgm

# Indiana Department of Correction Table 8 The Number of Department of Correction Offenders Held in County Jails\*

County	Adult Male	Adult Female	County	Adult Male	Adult Female	County	Adult Male	Adult Female
Adams	0	0	Hendricks	9	5	Pike	2	0
Allen	12	7	Henry**	1	2	Porter	0	4
Bartholomew	4	0	Howard	22	6	Posey	3	0
Benton	2	0	Huntington	7	2	Pulaski**	1	0
Blackford**	1	0	Jackson	11	2	Putnam**	6	0
Boone	3	1	Jasper	1	1	Randolph	0	0
Brown	1	0	Jay	2	2	Ripley	8	0
Carroll	7	1	Jefferson	4	0	Rush	2	0
Cass	0	0	Jennings	4	1	St. Joseph	17	4
Clark	4	0	Johnson	3	2	Scott	3	0
Clay	1	2	Knox**	1	0	Shelby	3	0
Clinton	5	3	Kosciusko	1	0	Spencer**	0	0
Crawford**	9	0	LaGrange	0	0	Starke	2	1
Daviess	1	0	Lake	2	0	Steuben	2	0
Dearborn	7	5	LaPorte	11	0	Sullivan	1	0
Decatur	4	0	Lawrence	0	0	Switzerland	0	0
DeKalb	0	0	Madison	0	0	Tippecanoe	8	1
Delaware	3	4	Marion	18	6	Tipton	0	1
Dubois	1	0	Marshall	6	3	Union	0	0
Elkhart	12	2	Martin	1	0	Vanderburgh	43	8
Fayette	0	1	Miami	1	0	Vermillion	1	0
Floyd	0	1	Monroe	0	0	Vigo	1	1
Fountain	0	0	Montgomery	2	0	Wabash	5	0
Franklin	3	0	Morgan	5	2	Warren	0	0
Fulton	1	1	Newton	1	0	Warrick	1	0
Gibson	1	0	Noble	3	0	Washington	0	0
Grant	10	0	Ohio	0	0	Wayne	19	1
Greene	3	1	Orange**	1	0	Wells**	3	0
Hamilton	18	6	Owen	1	0	White	0	1
Hancock	0	0	Parke	0	0	<u>Whitley</u>	<u>0</u>	<u>0</u>
Harrison**	1	1	Perry	1	0	Total	364	92

### July 27, 2015

\* Data is based on known frequencies reported by the counties, some county data may be missing

\*\* County Jail Substance Abuse Programs

# Indiana Department of Correction Table 9 Community Transition Program Average Daily Populations

<u>Month</u> January	<u>2011</u> 544	<u>2012</u> 483	<u>2013</u> 493	<u>2014</u> 521	<u>2015</u> 457
February	530	474	475	511	442
March	495	483	511	492	468
April	506	586	510	470	529
May	520	514	509	496	549
June	523	506	522	504	539
July	534	520	533	494	539
August	509	511	495	475	
September	497	502	513	479	
October	454	501	527	484	
November	468	498	558	482	
December	<u>479</u>	<u>492</u>	<u>544</u>	<u>475</u>	
YEARLY AVERAGE	505	506	516	490	503

Source: CTP Database and OIS Warmbody

# Indiana Department Of Correction Table 10 Community Transition Program July 2015 Release Information (Felony Level A-D)

Total number of offenders eligible to b	e released during July 2015 $=$	608
Felony A and B total =	302	
Felony C total $=$	182	
Felony D total $=$	118	
Murder =	6	
Total number of offenders transitione		155
By default (lack of response fr	rom judge)	
Felony A or B $=$	1	
Felony C $=$	20	
Felony D $=$	13	
By approval by court order from	om judge	
Felony A or B $=$	77	
Felony C $=$	30	
Felony D $=$	13	
Murder =	1	
Total number of offenders transition refusal (court ordered de	ed to counties then returned to DOC de	ue to 0
Terubur (court or ucreu uc	mar upon receipt of orrender) =	U
Total number of court ordered denials		295
Total number of court ordered denials	; =	
<b>Total number of court ordered denials</b> Felony A or B =	s = 123	
<b>Total number of court ordered denials</b> Felony A or B = Felony C =	s = 123 108	
Total number of court ordered denials Felony A or B = Felony C = Felony D = Murder =	$s = 123 \\ 108 \\ 62$	295
Total number of court ordered denials Felony A or B = Felony C = Felony D = Murder = Total number of Felony A or B, or from judge) = Total number of offenders who becam to CTP commencement date Release Date, change in war	s = 123 108 62 2	295 se 80 but prior ssible parole,
Total number of court ordered denials Felony A or B = Felony C = Felony D = Murder = Total number of Felony A or B, or from judge) = Total number of offenders who becam to CTP commencement date Release Date, change in war other miscellaneous) =	a = 123 108 62 2 • Murder denials by default (no response e ineligible after eligibility determined (reasons include change in Earliest Po rant status, released to probation or to	295 se 80 but prior ssible
Total number of court ordered denials Felony A or B = Felony C = Felony D = Murder = Total number of Felony A or B, or from judge) = Total number of offenders who becam to CTP commencement date Release Date, change in war other miscellaneous) = Felony A or B =	a = 123 108 62 2 • Murder denials by default (no response e ineligible after eligibility determined (reasons include change in Earliest Por rant status, released to probation or to 21	295 se 80 but prior ssible parole,
Total number of court ordered denials Felony A or B = Felony C = Felony D = Murder = Total number of Felony A or B, or from judge) = Total number of offenders who becam to CTP commencement date Release Date, change in war other miscellaneous) = Felony A or B = Felony C =	a = 123 108 62 2 • Murder denials by default (no response e ineligible after eligibility determined (reasons include change in Earliest Por rant status, released to probation or to 21 54	295 se 80 but prior ssible parole,
Total number of court ordered denials Felony A or B = Felony C = Felony D = Murder = Total number of Felony A or B, or from judge) = Total number of offenders who becam to CTP commencement date Release Date, change in war other miscellaneous) = Felony A or B = Felony C = Felony D =	a = 123 108 62 2 • Murder denials by default (no response e ineligible after eligibility determined (reasons include change in Earliest Por rant status, released to probation or to 21	295 se 80 but prior ssible parole,
Total number of court ordered denials Felony A or B = Felony C = Felony D = Murder = Total number of Felony A or B, or from judge) = Total number of offenders who becam to CTP commencement date Release Date, change in war other miscellaneous) = Felony A or B = Felony C =	a = 123 108 62 2 • Murder denials by default (no response e ineligible after eligibility determined (reasons include change in Earliest Por rant status, released to probation or to 21 54	295 se 80 but prior ssible parole,

# Indiana Department Of Correction Table 10 Community Transition Program July 2015 Release Information (Felony Level 1-6)

Total number of offenders eligible to be rele	ased during July 2015 =	15
Felony 1 and 2 total =	0	
Felony 3 and 4 total $=$	0	
Felony 5 and 6 total $=$	15	
		_
Total number of offenders transitioned to co		2
By default (lack of response from ju	-	
Felony 1 and 2 total	0	
Felony 3 and 4 total	0	
Felony 5 and 6 total	1	
By approval by court order from jud	lge	
Felony 1 and 2 total	0	
Felony 3 and 4 total	0	
Felony 5 and 6 total	1	
Total number of offenders transitioned to	counties then returned to DOC due to	
refusal (court ordered denial u	pon receipt of offender) =	0
	pon receipt of offender) =	
Total number of court ordered denials =		0 10
<b>Total number of court ordered denials =</b> Felony 1 and 2 total =	0	
<b>Total number of court ordered denials =</b> Felony 1 and 2 total = Felony 3 and 4 total =	0 0	
<b>Total number of court ordered denials =</b> Felony 1 and 2 total =	0	
Total number of court ordered denials = Felony 1 and 2 total = Felony 3 and 4 total = Felony 5 and 6 total =	0 0 10	
Total number of court ordered denials = Felony 1 and 2 total = Felony 3 and 4 total = Felony 5 and 6 total = Total number of Felony 1 or 2, or Murc	0 0 10	10
Total number of court ordered denials = Felony 1 and 2 total = Felony 3 and 4 total = Felony 5 and 6 total =	0 0 10	
Total number of court ordered denials = Felony 1 and 2 total = Felony 3 and 4 total = Felony 5 and 6 total = Total number of Felony 1 or 2, or Murc	0 0 10 der denials by default (no response	10
Total number of court ordered denials = Felony 1 and 2 total = Felony 3 and 4 total = Felony 5 and 6 total = Total number of Felony 1 or 2, or Murc from judge) = Total number of offenders who became inelia	0 0 10 der denials by default (no response igible after eligibility determined but prior	10
Total number of court ordered denials = Felony 1 and 2 total = Felony 3 and 4 total = Felony 5 and 6 total = Total number of Felony 1 or 2, or Murc from judge) = Total number of offenders who became inelity to CTP commencement date (reasoned)	0 0 10 der denials by default (no response	10
Total number of court ordered denials = Felony 1 and 2 total = Felony 3 and 4 total = Felony 5 and 6 total = Total number of Felony 1 or 2, or Murc from judge) = Total number of offenders who became inelit to CTP commencement date (rease Release Date, change in warrant s	0 0 10 der denials by default (no response igible after eligibility determined but prior ons include change in Earliest Possible	<b>10</b>
Total number of court ordered denials = Felony 1 and 2 total = Felony 3 and 4 total = Felony 5 and 6 total = Total number of Felony 1 or 2, or Murc from judge) = Total number of offenders who became inelit to CTP commencement date (rease Release Date, change in warrant so other miscellaneous) =	0 0 10 der denials by default (no response igible after eligibility determined but prior ons include change in Earliest Possible tatus, released to probation or to parole,	10
Total number of court ordered denials = Felony 1 and 2 total = Felony 3 and 4 total = Felony 5 and 6 total = Total number of Felony 1 or 2, or Murc from judge) = Total number of offenders who became inelit to CTP commencement date (rease Release Date, change in warrant so other miscellaneous) = Felony 1 and 2 total =	0 0 10 der denials by default (no response igible after eligibility determined but prior ons include change in Earliest Possible tatus, released to probation or to parole, 0	<b>10</b>
Total number of court ordered denials = Felony 1 and 2 total = Felony 3 and 4 total = Felony 5 and 6 total = Total number of Felony 1 or 2, or Murc from judge) = Total number of offenders who became inelit to CTP commencement date (rease Release Date, change in warrant so other miscellaneous) =	0 0 10 der denials by default (no response igible after eligibility determined but prior ons include change in Earliest Possible tatus, released to probation or to parole,	<b>10</b>

# Indiana Department of Correction Table 11 Total Number of Felony Offenses mitted to the Indiana Department of Correction

July 2015

Con

				l-15 EX		Calei 7ear SEX
Felony Level	Primary Offense	Secondary Offense	F	м	F	
Murder	Murder (35-42-1-1)	Secondary one second		9	5	
Murder Total			-	9	5	
				1-15		<i>l</i> ear
			SI	EX	s	SEX
Felony Level	Primary Offense	Secondary Offense	F	М	F	
A Felony	Arson (35-43-1-1)		-	-	-	
	Battery (35-42-2-1)		-	-	-	
	Burglary (35-43-2-1)		-	2	1	
	Child Molesting (35-42-4-3)		-	10	2	
	Conspiracy (35-41-5-2)	Dealing Cocaine or Narcotic Drug (35-48-4-1)	-	-	-	
	Criminal Deviate Conduct (35-42-4-2)		-	-	-	
	Dealing Cocaine or Narcotic Drug (35-48-4-1)		-	12	14	
	Dealing Methamphetamine (35-48-4-1.1)		2	4	11	
	Dealing Sched I, II, or III Cntrld Sub (35-48-4-2)		-	2	4	
	Neglect of a Dependent/Death (35-46-1-4)		-	1	2	
	Possession of Methamphetamine (35-48-4-6.1)		-	-	-	
	Rape (35-42-4-1)		-	-	-	
	Robbery (35-42-5-1)		-	1	2	
	Voluntary Manslaughter (35-42-1-3)		-	1	-	
A Felony Total			2	33	36	

				d-15		ear
Felony Level	Primary Offense		F	EX	F	EX
B Felony	Aggravated Battery (35-42-2-1.5)	Secondary Offense	F	M 7	2	
B Felony		Burglary (35-43-2-1)	-	/		
	Aiding, Inducing or Causing an Offense (35-41-2-4) Arson (35-43-1-1)	Burgiary (35-43-2-1)	-	2	- 2	
	Attempt to Commit a Felony (35-41-5-1)	Rape (35-42-4-1)	-	2	- 2	
	Attempt to Commit a Felony (35-41-5-1)	Robbery (35-42-5-1)	-	-	-	
	Battery (35-42-2-1)	Robbery (35-42-5-1)	-	-	2	
	Battery by Bodily Waste (35-42-2-6)		-	1	-	
	Burglary (35-43-2-1)		- 4	-		
	Carjacking (35-43-2-1)		4	59 2	44	
	Child Molesting (35-42-5-2)		1	11	2	
		Robbery (35-42-5-1)	1	11	- 2	
	Conspiracy (35-41-5-2) Criminal Confinement (35-42-3-3)	Robbery (35-42-5-1)	1	5	-	
	Criminal Deviate Conduct (35-42-3-3)		1	5	-	
	Dealing Cocaine or Narcotic Drug (35-48-4-1)		- 8	37	- 54	
	Dealing Methamphetamine (35-48-4-1.1)		8	30	54 48	
	Dealing Sched I, II, or III Cntrld Sub (35-48-4-2)		5	30 14	48 70	
	Dealing Sched IV Cntrld Sub (35-48-4-3)		10	14	1	
	Escape/Failure to Return (35-44-3-5)		-	1	-	
	Fail to Stop Accident w/Injury (9-26-1-1)					
	Felon in Possession of a Firearm (35-47-4-5)		1	5	1	
	Incest (35-46-1-3)		1	1	-	
	Neglect of a Dependent (35-46-1-4)		2	1	- 10	
	Operating Vehicle Intoxicated/Death (9-30-5-5)		2	1	2	
	Possession Methamphetamine (35-48-4-6.1)			3	10	
	Possession of Cocaine or Narcotic Drug (35-48-4-6)		-	3	10	
	Rape (35-42-4-1)			5	-	
	Robbery (35-42-5-1)		2	27	12	
	Security Fraud (23-19-5-1)		2	21	- 12	
	Service Provider Misconduct (35-44-1-5)				2	
	Secure Provider Misconduct (35-44-1-3) Sexual Misconduct with a Minor (35-42-4-9)			10	2	
	Stalking (35-45-10-5)			1	-	
	Vicarious Sexual Gratification (35-42-4-5)		-	1	-	
	Voluntary Manslaughter (35-42-1-3)				-	
B Felony Total	(Juntary Mansiaugurer (J3-42-1-3)		- 34	231	275	1

(15.1)

				ıl-15 EV		'ear
ony Level	Primary Offense	Secondary Offense	S F	EX M	F	EX N
C Felony	Aiding, Inducing or Causing an Offense (35-41-2-4)	Forgery (35-43-5-2)	-	-	-	
		Robbery (35-42-5-1)		-	-	
	Assisting a Criminal (35-44-3-2)		-	1	1	
	Auto Theft, Receiving Stolen Parts (35-43-4-2.5)		-	5	-	
	Battery (35-42-2-1)		2	17	11	1
	Battery by Bodily Waste (35-42-2-6)		-	-	1	
	Burglary (35-43-2-1)		2	33	14	2
	Carrying Handgun w/o License (35-47-2-23)		-	2	-	2
	Child Exploitation (35-42-4-4)		-	3	1	1
	Child Molesting (35-42-4-3)		-	19	1	1
	Child Seduction (35-42-4-7)		-	-	-	
	Child Solicitation (35-42-4-6)		-	1	-	
	Controlled Substance Registration (35-48-4-14)		-	-	1	
	Corrupt Business Influence (35-45-6-2)		1	3	10	1
	Criminal Confinement (35-42-3-3)		-	2	1	2
	Criminal Gang Enhancement (35-50-2-15)		-	-	1	
	Criminal Mischief (35-43-1-2)		-	-	-	
	Criminal Recklessness (35-42-2-2)		-	4	1	1
	Dangerous Control of a Handgun (35-47-10-6)		-	-	-	
	Dealing Cocaine or Narcotic Drug (35-48-4-1)		-	-	1	
	Dealing Marijuana, Hash Oil, or Hashish (35-48-4-10)		-	1	-	
	Dealing Sched IV Controlled Substance (35-48-4-3)		-	-	5	1
	Dealing Sched V Controlled Substance (35-48-4-4)		-	-	-	
	Dealing/Poss. Look-Alike Subs (35-48-4-4.6)		-	-	2	
	Disarm/Attempt to Disarm an Officer (35-44.1-3-2)		-	1	-	
	Driving After Forfeiture (9-12-3-2)		-	-	-	
	Driving Suspended/Death (9-24-19-4)		-	-	-	
	Escape/Failure to Return (35-44-3-5)		-	6	4	2
	Failure to Register as a Sex Offender (11-8-8-17)		-	1	-	3
	Failure to Stop Accident/Death (9-26-1-8)		-	1	2	
	Falsifying Info on a Gun Purchase (35-47-2-17)		-	-	-	
	Felon in Possession of a Firearm (35-47-4-5)		-	-	-	
	Feticide (35-42-1-6) Firearm w/in One Mile of School (35-47-2-1)		1	- 9	1 3	3
	Forgery (35-43-5-2)					
	Fraud on Financial Institution (35-43-5-8)		16 2	28 1	85 9	1
	Handgun Violation (35-47-2-7)		2	1	9	
	Home Improvement Fraud (35-43-6-13)			-		
	Identity Deception (35-43-5-3.5)					
	Incest (35-46-1-3)			_	_	
	Interference w/ Medical Services (35-42-2-8)			_	1	
	Interference w/ Medical Scivices (55-42-2-6)			-	2	2
	Involuntary Manslaughter (35-42-1-4)			-	1	4
	Neglect of a Dependent (35-46-1-4)			1	15	1
	Non-Support of Dependent Child (35-46-1-5)			7	2	5
	Obliterating Handgun I.D. (35-47-2-18)			,	-	-
	Operating Vehicle Intox-Prior/Minor Passenger (9-30-5-3)			1	_	
	Operating Vehicle Intoxicated/Death (9-30-5-5)		-	1	2	
	Operating Vehicle Intoxicated/Joann (9-30-5-4)		-	-	-	
	Operating Vehicle w/Lifetime Suspension (9-30-10-17)		1	10	6	ç
	Operating Vehicle-Habitual Violation (9-30-10-17)		1	10	-	
	Possession Methamphetamine (35-48-4-6.1)			2	4	1
	Possession of Cocaine or Narcotic Drug (35-48-4-6)		-	5	6	5
	Possession of Controlled Substance (35-48-4-7)		2	4	11	2
	Possession of Marijuana (35-48-4-11)		-	-		-
	Possession of Precursors (35-48-4-14.5)		1	3	4	1
	Prisoner Poss. Dang Device/Material (35-44-3-9.5)			-		
	Promoting Prostitution (35-45-4-4)		1	_	2	
	Reckless Homicide (35-42-1-5)		1	1	2	
	Resisting Law Enforcement (35-44.1-3-1)		-	-	-	
	Robbery (35-42-5-1)		1	10	4	7
	Sexual Battery (35-42-4-8)		-	-	-	
	Sexual Misconduct with a Minor (35-42-4-9)		-	10	- 1	(
	Stalking (35-45-10-5)		-	10	1	
	Theft, Receiving Stolen Property (35-43-4-2)		-	- 1	5	
	Trafficking with an Inmate (35-44-3-9)			1	5	
	Vicarious Sexual Gratification (35-44-5)			-	o	
			-	-	-	
	Welfare Fraud (35-43-5-7)				6	

(15.2)

				I-15 EX	Y	'alendar ear EX
Felony Level	Primary Offense	Secondary Offense	F	M	F	M
D Felony	Aiding, Inducing or Causing an Offense (35-41-2-4)	Arson (35-43-1-1)	-	-	-	1
	Animal Fight Contest (35-46-3-9)	Theft, Receiving Stolen Property (35-43-4-2)		-		1 6
	Arson (35-43-1-1)		-	-	-	3
	Assisting a Criminal (35-44-3-2)		-	2	3	4
	Attempt to Commit a Felony (35-41-5-1)	Theft, Receiving Stolen Property (35-43-4-2)	-	-	-	1
	Auto Theft, Receiving Stolen Parts (35-43-4-2.5) Battery (35-42-2-1)		2	5 4	12 23	66 56
	Battery by Bodily Waste (35-42-2-6)			-	6	7
	Bigamy (35-46-1-2)		-	-	-	1
	Burglary (35-43-2-1)		1	1	1	1
	Check Fraud (35-43-5-12) Child Exploitation (35-42-4-4)		1	1	7	10 5
	Child Pornography (35-42-4-4)		-	-	-	2
	Child Seduction (35-42-4-7)		-	-	-	6
	Child Solicitation (35-42-4-6)		-	2	-	5
	Conspiracy (35-41-5-2)	Dealing Marijuana, Hash Oil, or Hashish (35-48-4-10) Dealing Subs. Represent as Cntrld Subs. (35-48-4-4.5)	-	-	-	1
	Controlled Substance Registration (35-48-4-14)	Dealing bubst hepresent as onitital bubst (op 10 1 hb)	1	-	8	10
	Criminal Confinement (35-42-3-3)		1	5	1	29
	Criminal Gang Activity (35-45-9-3)		-	2	1	7
	Criminal Mischief (35-43-1-2) Criminal Recklessness (35-42-2-2)		-	3 6	-7	10 49
	Criminal Trespass (35-42-2-2)		-	-	4	5
	Cultivation of Marijuana (35-48-4-1)		1	-	1	-
	Dealing Counterfeit Substance (35-48-4-5)		-	-	1	4
	Dealing Marijuana, Hash Oil, or Hashish (35-48-4-10)		-	5	4	25
	Dealing Subs. Represent as Cntrld Subs. (35-48-4-4.5) Dissemination of Matter Harmful to Minor (35-49-3-3)		-	2	1	17
	Domestic Battery (35-42-2-1.3)		- 1	15	4	91
	Driving While Intoxicated (9-11-2-3)		-	-	-	2
	Driving While Suspended/Oper Veh HTV (9-30-10-16)		2	16	15	89
	Dump Controlled Substance Waste (38-48-4-4.1) Exploit Endangered Adult (35-46-1-12)		-	-	-	2
	Exploit Endangered Adult (35-46-1-12) Failure to Appear (35-44-3-6)		-	-	2	- 3
	Failure to Register as a Sex Offender (11-8-8-17)		-	6	1	50
	Failure to Return to Lawful Detention (35-44-3-5)		2	12	13	68
	False Consent (35-47-2.5-12)		-	-	1	1
	Forgery, Counterfeit (35-43-5-2) Fraud (35-43-5-4)			1	8 19	10 30
	HIGHWAY WORK ZONE VIOLATION (9-21-8-56(F))		-	-	-	1
	Habitual Offender Substance Abuse (35-50-2-10)		-	-	-	1
	Handgun Violation (35-47-2-1)		-	-	-	1
	Home Improvement Fraud (35-43-6-12) Home Improvement Fraud/Enhanced (35-43-6-13)			1		7 1
	Identity Deception (35-43-5-3.5)		2	-	9	8
	Income Tax Evasion (6-3-6-11)		1	-	1	-
	Intimidation (35-45-2-1)		-	7	2	50
	Invasion of Privacy (35-46-1-15.1) Involuntary Manslaughter (35-42-1-4)		-	1	-	16
	Legend Drug Deception (35-43-10-3)		-		1	
	Maintaining a Common Nuisance (35-48-4-13)		5	4	25	63
	Money Laundering (35-45-15-5)		-	-	1	-
	Neglect of a Dependent (35-46-1-4) Non-Support of a Child (35-46-1-5)		6 1	3 9	36 3	21 77
	Obstruction of Justice (35-44-3-4)		-	1	2	5
	Official Misconduct (35-44-1-2)		-	-	2	-
	Operating Vehicle Intox-Prior (9-30-5-3)		5	20	47	206
	Operating Vehicle Intoxicated-Contrild Sub (9-30-5-1)		-	3	3	22
	Operating Vehicle Intoxicated-Endanger (9-30-5-2) Operating Vehicle Intoxicated-Serious Injury (9-30-5-4)		1	10 1	9 1	60 7
	PRACTICING DENTISTRY WITHOUT A LICENSE (25-14-1-25)		-	-	1	-
	Perjury (35-44-2-1)		-	1	-	2
	Pointing a Firearm (35-47-4-3)		-	2	1	8
	Poss. of Marijuana, Hash Oil, or Hashish (35-48-4-11) Possession - Syringe/Needle (16-42-19-18)		1 5	17 3	10 30	130 44
	Possession of Cocaine or Narcotic Drug (35-48-4-6)		3	18	50 41	44 124
	Possession of Controlled Substance (35-48-4-7)		7	19	85	196
	Possession of Methamp Subst Tax (6-7-3-11-B)		-	-	-	4
	Possession of Methamphetamine (35-48-4-6.1) Possession of Paraphernalia (35-48-4-8.3)		6	6	43 6	106 16
	Possession of Precursors (35-48-4-4.5)		- 5	- 4	6 14	16 50
	Possession of Presc/Aleg Drug (35-48-3-9)		-	-	-	1
	Possession/Use of Legend Drug (16-42-19-13)		2	1	12	14
	Prescription Fraud (35-43-5-1) Prostitution (35-45-4-2)		- 1	-	3 9	3
	Prostitution (35-45-4-2) Public Indecency (35-45-4-1)		-	2	-	2
	Residential Entry (35-43-2-1.5)		1	7	7	54
	Resisting Law Enforcement (35-44-3-3)		3	6	13	113
	Sex Offender Residency Restrictions (35-42-4-11) Sex Offender without Identification (11-8-8-15)		-	-	-	2
	Sex Offender without Identification (11-8-8-15) Sexual Battery (35-42-4-8)		-	-	-	1
	Sexual Conduct in Presence of a Minor (35-42-4-5c)		1	-	1	-
	Sexual Misconduct with a Minor (35-42-4-9)		-	1	-	8
	Stalking (35-45-10-5) Steenegalating (35-42-2-0)		-	-	-	2
	Strangulation (35-42-2-9) Synthetic ID Deception (35-43-5-3.8)		-	4	1	45 1
	Theft, Receiving Stolen Property (35-43-4-2)		49	123	305	890
	Trafficking with an Inmate (35-44-3-9)		-	-	1	-
	Vicarious Sexual Gratification (35-42-4-5)		-	-	-	1
	Violation of Custody Order (35-42-3-4) Violation-1935 Firearms (35-47-5-4.1)		-	-	1	- 1
	Violation-1955 Firearms (35-47-5-4.1) Voyeurism (35-45-4-5)		-	-	-	2
	Welfare Fraud (35-43-5-7)		-	-	1	1
D Felony Total			119	363	873	3064
	(1	5.3)				

				I-15 EX		ear EX
Felony Level	Primary Offense	Secondary Offense	F	м	F	M
evel 1 Felony	Aiding, Inducing or Causing an Offense (35-41-2-4)	Murder (35-42-1-1)	-	2	-	2
	Attempt to Commit a Felony (35-41-5-1)	Murder (35-42-1-1)	-	5	-	6
	Burglary (35-43-2-1)		-	-	1	2
	Child Molesting (35-42-4-3)		-	1	-	9
	Neglect of a Dependent/Death (35-46-1-4)		-	1	-	1
	Rape (35-42-4-1)			1	-	5
el 1 Felony Total			-	10	1	25

			Ju	1-15		'alendar 'ear	
				SEX		SEX	
Felony Level	Primary Offense	Secondary Offense	F	М	F	м	
evel 2 Felony	Burglary (35-43-2-1)		-	1	-	11	
	Conspiracy (35-41-5-2)	Dealing Cocaine or Narcotic Drug (35-48-4-1)	-	-	-	3	
		Dealing Methamphetamine (35-48-4-1.1)	-	1	-	3	
	Dealing Cocaine or Narcotic Drug (35-48-4-1)		-	8	1	28	
	Dealing Methamphetamine (35-48-4-1.1)		1	2	4	10	
	F215	Robbery (35-42-5-1)	-	3	-	3	
	Robbery (35-42-5-1)		-	-	2	2	
	Voluntary Manslaughter (35-42-1-3)		-	-	1	1	
el 2 Felony Total			1	15	8	61	

		Secondary Offense	Ju	ıl-15		alendar ear
			S	EX	SI	EX
Felony Level	Primary Offense		F	м	F	м
Level 3 Felony	Aggravated Battery (35-42-2-1.5)		-	7	1	21
	Aiding, Inducing or Causing an Offense (35-41-2-4)	Robbery (35-42-5-1)	-	-	-	1
	Attempt to Commit a Felony (35-41-5-1)	Rape (35-42-4-1)	-	-	-	1
		Robbery (35-42-5-1)	-	-	-	6
	Battery (35-42-2-1)		1	-	3	3
	Burglary (35-43-2-1)		-	-	-	2
	Child Molesting (35-42-4-3)		-	2	-	8
	Conspiracy (35-41-5-2)	Conspiracy (35-41-5-2)	1	-	1	1
		Robbery (35-42-5-1)	-	-	-	2
	Criminal Confinement (35-42-3-3)		-	1	3	12
	Dealing Cocaine or Narcotic Drug (35-48-4-1)		-	1	3	6
	Dealing Methamphetamine (35-48-4-1.1)		-	1	2	11
	Neglect of a Dependent/Death (35-46-1-4)		-	-	1	3
	Possession of Cocaine or Narcotic Drug (35-48-4-6)		-	-	-	3
	Possession of Methamphetamine (35-48-4-6.1)		-	1	1	2
	Rape (35-42-4-1)		-	1	-	5
	Robbery (35-42-5-1)		2	24	9	140
vel 3 Felony Total			4	38	24	227

				1-15	This Cale Year		
Felony Level	Delastro Officia	Corrections Officer		EX		EX	
	Primary Offense	Secondary Offense	F	M	F		
Level 4 Felony	Aiding, Inducing or Causing an Offense (35-41-2-4)	Child Molesting (35-42-4-3)	-	1	-		
		Dealing Cocaine or Narcotic Drug (35-48-4-1)	-	-	-		
	Arson (35-43-1-1)		-	1	-		
	Attempt to Commit a Felony (35-41-5-1)	BURGLARY (35-43-2-1)	-	-	-		
	BURGLARY (35-43-2-1)		2	30	17		
	Child Molesting (35-42-4-3)		-	2	-		
	Conspiracy (35-41-5-2)	BURGLARY (35-43-2-1)	-	-	1		
		Dealing Cocaine or Narcotic Drug (35-48-4-1)	-	-	3		
		F424	-	1	-		
	Dealing Cocaine or Narcotic Drug (35-48-4-1)		1	4	7		
	Dealing Methamphetamine (35-48-4-1.1)		6	6	19		
	F456		-	1	-		
	F4D4		-	1	-		
	Felon in Possession of a Firearm (35-47-4-5)		-	13	-		
	HUMAN SEXUAL TRAFFICKING (35-42-3.5-1)		-	-	-		
	Incest (35-46-1-3)		-	-	-		
	Operating Vehicle Intoxicated/Death (9-30-5-5)		-	1	1		
	POSSESSION OF DANGEROUS DEVICE (35-44.1-3-7)		-	1	-		
	Possession of Cocaine or Narcotic Drug (35-48-4-6)		-	-	-		
	Possession of Methamphetamine (35-48-4-6.1)		-	-	1		
	Sexual Misconduct with a Minor (35-42-4-9)		-	1	-		
evel 4 Felony Total			9	63	49		
		(15.4)	<i></i>	55	12		

			Ju	1-15		'alendar ear
				EX		EX
Felony Level Level 5 Felony	Primary Offense ASSISTING A CRIMINAL (35-44.1-2-5)	Secondary Offense	F	М	F	M 1
Level 5 Feloliy	Accident/Failure to Stop-Serious Inj/Death (9-26-1-8)					1
	Aiding, Inducing or Causing an Offense (35-41-2-4)	BATTERY (35-42-2-1)	-	-	2	
		DEALING IN METHAMPHETAMINE (35-48-4-1.1)	1	-	1	-
		Dealing Cocaine or Narcotic Drug (35-48-4-1)	-	-	-	1
		Dealing Methamphetamine (35-48-4-1.1)	-	-	-	1
		Obliterating Handgun I.D. (35-47-2-18)	-	-	1	-
		Robbery (35-42-5-1)	-	-	-	1
	Attempt to Commit a Felony (35-41-5-1)	BURGLARY (35-43-2-1)	-	2	-	9
		DEALING IN METHAMPHETAMINE (35-48-4-1.1)	-	2	-	2
		ESCAPE (35-44.1-3-4)	-	-	1	-
		Robbery (35-42-5-1)	1	1	1	4
	BATTERY (35-42-2-1)		-	15	7	95
	BURGLARY (35-43-2-1) CRIMINAL CONFINEMENT (35-42-3-3)		2	16 3	5	74 15
	Child Solicitation (35-42-4-6)		-	1	-	3
	Conspiracy (35-41-5-2)	BURGLARY (35-43-2-1)	-	-	-	1
	·····	DEALING IN METHAMPHETAMINE (35-48-4-1.1)	-	3	-	3
		Dealing Cocaine or Narcotic Drug (35-48-4-1)	-	-	-	1
		Fraud on Financial Institution (35-43-5-8)	1	3	1	10
		Robbery (35-42-5-1)	-	1	-	1
	Controlled Substance Registration (35-48-4-14)		-	1	-	2
	Corrupt Business Influence (35-45-6-2)		1	2	3	9
	Criminal Recklessness (35-42-2-2)		-	1	-	10
	DEALING IN METHAMPHETAMINE (35-48-4-1.1)		2	13	11	52
	Dangerous Control of a Handgun (35-47-10-6)		1	-	2	4
	Dealing Cocaine or Narcotic Drug (35-48-4-1)		4	12	8	33
	Dealing Marijuana, Hash Oil, or Hashish (35-48-4-10)		-	2	-	5
	Dealing Methamphetamine (35-48-4-1.1)		1	4	6	19
	Dealing Sched IV Cntrld Sub (35-48-4-3)		-	-	1	6
	Disarm/Attempt to Disarm an Officer (35-44.1-3-2)		-	1	-	4
	ESCAPE (35-44.1-3-4) F552		-	3	1	12
	F552 Failure to Register as a Sex Offender (11-8-8-17)		-	1	2	1 26
	Firearm w/in One Mile of School (35-47-2-1)		-	3 14	2	26 70
	Fraud on Financial Institution (35-43-5-8)		-	8	2	23
	Incest (35-46-1-3)			-		1
	Intimidation (35-45-2-1)		-	3	_	23
	Kidnapping (35-42-3-2)		-	-	-	1
	Neglect of a Dependent/Death (35-46-1-4)		2	2	2	8
	OP VEH AFT LIFE SUSP (9-30-10-17)		1	8	6	46
	Obliterating Handgun I.D. (35-47-2-18)		-	-	-	1
	Operating Vehicle Intoxicated/Death (9-30-5-5)		1	2	1	5
	Operating Vehicle Intoxicated/Injury (9-30-5-4)		-	-	-	1
	POSSESSION OF DANGEROUS DEVICE (35-44.1-3-7)		-	-	-	1
	POSSESSION OF SYRINGES OR NEEDLES 16-42-19-18		-	-	-	1
	Possession of Cocaine or Narcotic Drug 35-48-4-6		2	3	3	12
	Possession of Precursors (35-48-4-14.5)		1	-	1	2
	Reckless Homicide (35-42-1-5)		-	1	-	2
	Remove/Alter Original VIN # (9-18-8-12)		-	-	-	1
	Resisting Law Enforcement (35-44.1-3-1)		-	-	1	-
	Robbery (35-42-5-1)		1	17	8	46
	Sexual Misconduct with a Minor (35-42-4-9)		-	-	-	10
	Stalking (35-45-10-5) TDAEELCKING WITH AN INMATE (25-44-1-2-5)		-	-	-	4
	TRAFFICKING WITH AN INMATE (35-44.1-3-5) Theft, Receiving Stolen Property (35-43-4-2)		-	1	2	8
Lovel 5 Felony Total	r nen, keterning stolen rroperty (35-45-4-2)		-	-	-	
Level 5 Felony Total		(15.5)	22	149	79	675

(15.5)

				1-15 EX	Y	Calendar Tear EX
Felony Level	Primary Offense	Secondary Offense	F		F	
Level 6 Felony	AIDING IN MANUFACTURE OF SCH II CONT SUB (35-48-4-2)	Secondary Onense	r	<u>M</u> 2	1	<u>M</u> 6
Lever of relong	ASSISTING A CRIMINAL (35-44.1-2-5)		-	-	1	-
	Accident/Failure to Stop-Serious Inj/Death (9-26-1-8)		-	-	1	-
	Aiding, Inducing or Causing an Offense (35-41-2-4)	Insurance Fraud (35-43-5-4.5)	-	-	1	-
	········	Theft, Receiving Stolen Property (35-43-4-2)	-	-	1	-
	Arson (35-43-1-1)	,		-		3
	Attempt to Commit a Felony (35-41-5-1)	Controlled Substance Registration (35-48-4-14)	-	-	1	-
	······································	RESIDENTIAL ENTRY (35-43-2-1.5)	-	-	-	1
		Theft, Receiving Stolen Property (35-43-4-2)	-	1	-	2
	Auto Theft, Receiving Stolen Parts (35-43-4-2.5)	,	2	10	5	53
	BATTERY 35-42-2-1		1	7	7	52
	CRIMINAL CONFINEMENT (35-42-3-3)			11	-	49
	CRIMINAL RECKLESSNES (35-42-2-2)		-	5	1	30
	CRIMINAL TRESPASS (35-43-2-2)		-	1	1	2
	Conspiracy (35-41-5-2)	FORGERY, COUNTERFEITING, APPLICATION FRAUD (35-				1
		Possession of Cocaine or Narcotic Drug (35-48-4-6)		1	-	1
		Theft, Receiving Stolen Property (35-43-4-2)	_		1	-
	Controlled Substance Registration (35-48-4-14)	Then, Receiving Stoten Troperty (55-15-12)	1	_	2	2
	Conversion (35-43-4-3)			-	-	1
	Criminal Confinement (35-42-3-3)		-	2	2	7
	Criminal Mischief (35-43-1-2)			-	-	2
	DUMPING CONTROLLED SUBSTANCE WASTE (35-48-4-4.1)		-	-	-	2
	Dealing Counterfeit Substance (35-48-4-4-1) Dealing Counterfeit Substance (35-48-4-5)			-	-	2
	Dealing Marijuana, Hash Oil, or Hashish (35-48-4-10)			-	-	7
	Dealing Subs. Represent as Cntrld Subs. (35-48-4-10)			1	-	1
	Dissemination of Matter Harmful to Minor (35-49-4-3)			1	-	1
	ESCAPE 35-44.1-3-4		4	19	21	92
	FAIL TO REGR SEX OFF (11-8-8-17)		4	5	1	92 27
	FAILURE TO APPEAR (35-44.1-2-9)		-			
			-	1	1	5 2
	FAILURE TO RETURN TO ACC RESULT SER INJ (9-26-1-1(2))	2)	-	1		
	FORGERY, COUNTERFEITING, APPLICATION FRAUD (35-43-5-	-2)	1	16	14	39
	INTIMIDATION (35-45-2-1)		-	8	3	49
	INVASION OF PRIVACY (35-46-1-15.1)		-	-	-	16
	Identity Deception (35-43-5-3.5)		-	-	1	2
	Insurance Fraud (35-43-5-4.5)		-	-	7	8
	Kidnapping (35-42-3-2)		-	-	-	1
	Maintaining Common Nuisance (35-48-4-13)		3	9	7	28
	Neglect of a Dependent/Death (35-46-1-4)		1	5	3	9
	Non-Support of Dependent Child (35-46-1-5)		-	-	-	2
	OFFICIAL MISCONDUCT (35-44.1-1-1)		-	-	-	1
	OPER VEHICLE - INTOX - PREV CONVICTION (9-30-5-3)		1	10	10	50
	Obstruction of Justice (35-44.1-2-2)		-	1	1	2
	Operating Vehicle Intoxicated-Contrild Sub (9-30-5-1)		-	2	-	6
	Operating Vehicle Intoxicated-Endanger (9-30-5-2)		-	3	4	36
	Operating Vehicle Intoxicated/Injury (9-30-5-4)		-	2	1	3
	Operating Vehicle-Habitual Violation (9-30-10-16)		1	4	3	33
	POSS PARAPHERNALIA (35-48-4-8.3)		1	1	2	9
	POSSESS PRECURSORS (35-48-4-14.5)		-	5	8	24
	POSSESSION OF CHILD PORNOGRAPHY (35-42-4-4(C))		-	12	-	14
	POSSESSION OF METHAMPHETAMINE (35-48-4-6.1)		-	-	-	9
	POSSESSION OF SYRINGES OR NEEDLES (16-42-19-18)		1	2	7	16
	POSSESSION OR USE OF LEGEND DRUG (16-42-19-13)		1	1	8	5
	PROSTITUTION (35-45-4-2)		1	-	2	1
	Perjury (35-44-2-1)		-	-	-	1
	Pointing a Firearm (35-47-4-3)		-	1	-	7
	Possession Sched IV Contrid Sub w/in 1,000 ft (35-48-4-7)		-	2	2	5
	Possession of Cocaine or Narcotic Drug (35-48-4-6)		7	14	12	70
	Possession of Marijuana (35-48-4-11)		-	1	-	7
	Possession of Methamphetamine (35-48-4-6.1)		3	12	10	54
	RESIDENTIAL ENTRY (35-43-2-1.5)		2	4	3	29
	RESISTING LAW ENFORC (35-44.1-3-1)		-	18	2	98
	Sexual Battery (35-42-4-8)		-	2	-	9
	Strangulation (35-42-2-9)		-	6	-	20
	Synthetic ID Deception (35-43-5-3.8)		-	-	3	-
			8	34	52	228
	Theft, Receiving Stolen Property (35-43-4-2)		ð		52	220
	Theft, Receiving Stolen Property (35-43-4-2) UNLAWFUL POSSESS OF CARD SKIMMING DEVICE (35-43-5-	4.3)	-	1	-	1
		4.3)	- -			

Level 6 Felony Total

(15.6)

			Jul-15 SEX	This Caler Year SEX
Felony Level	Primary Offense	Secondary Offense	F M	F
	FIREARM ENHANCEMENT (35-50-2-13)		- 1	-
	Habitual Offender (35-50-2-8)			-
	Habitual Offender Controlled Substance (35-50-2-10)		1 -	4
	REPEAT SEXUAL OFFENDER ENHANCEMENT 35-50-2-14			-
Habitual Off			1 1	4
			May-15	This Caler Year
			SEX	SEX
Felony Level	Primary Offense	Secondary Offense	F M	F
Grand Total			261 135	0 1803 9

Note: Offense data may not be available for all offenders at the time this table was prepared.

Only new commitments and probation violations are reported on this table. Parole and Community Transition Program violators are excluded on this table. Source: SAS - all.citations\_mso.pgm

(15.7)

#### Indiana Department of Correction Table 12 Number of New Admissions by Most Serious Offense Committed to the Indiana Department of Correction

July 2015

				ıl-15 EX	This Cal Yea SE	
Felony Level	Primary Offense	Secondary Offense	F	M	F	
A Felony	Arson (35-43-1-1)		-	-	-	1
-	Burglary (35-43-2-1)			2	1	
	Child Molesting (35-42-4-3)			8	1	
	Criminal Deviate Conduct (35-42-4-2)		-	-	-	
	Dealing Cocaine or Narcotic Drug (35-48-4-1)		-	10	12	
	Dealing Methamphetamine (35-48-4-1.1)		2	4	11	
	Dealing Sched I, II, or III Cntrld Sub (35-48-4-2)		-	2	4	
	Neglect of a Dependent/Death (35-46-1-4)			1	2	
	Possession of Methamphetamine (35-48-4-6.1)			-	-	
	Rape (35-42-4-1)		-	-	-	
	Robbery (35-42-5-1)		-	1	2	
	Voluntary Manslaughter (35-42-1-3)		-	1	-	
A Felony Total			2	29	33	

				ıl-15 EX	This Cale Year SEX	
Felony Level	Primary Offense	Secondary Offense	F	м	F	
B Felony	Aggravated Battery (35-42-2-1.5)		-	7	2	
	Arson (35-43-1-1)		-	2	2	
	Battery (35-42-2-1)		-	1	2	
	Battery by Bodily Waste (35-42-2-6)		-	-	-	
	Burglary (35-43-2-1)		4	49	31	
	Carjacking (35-42-5-2)		-	2	-	
	Child Molesting (35-42-4-3)		1	10	2	
	Criminal Confinement (35-42-3-3)		1	3	1	
	Criminal Deviate Conduct (35-42-4-2)		-	1	-	
	Dealing Cocaine or Narcotic Drug (35-48-4-1)		7	33	51	
	Dealing Methamphetamine (35-48-4-1.1)		5	27	45	
	Dealing Sched I, II, or III Cntrld Sub (35-48-4-2)		9	13	57	
	Dealing Sched IV Cntrld Sub (35-48-4-3)		-	1	1	
	Escape/Failure to Return (35-44-3-5)		-	-	-	
	Fail to Stop Accident w/Injury (9-26-1-1)		-	-	-	
	Felon in Possession of a Firearm (35-47-4-5)		1	5	1	
	Incest (35-46-1-3)			1	-	
	Neglect of a Dependent (35-46-1-4)		2	1	9	
	Operating Vehicle Intoxicated/Death (9-30-5-5)		-	1	2	
	Possession Methamphetamine (35-48-4-6.1)		-	2	9	
	Possession of Cocaine or Narcotic Drug (35-48-4-6)		-	1	7	
	Rape (35-42-4-1)		-	2	-	
	Robbery (35-42-5-1)		1	22	8	
	Security Fraud (23-19-5-1)			-	-	
	Service Provider Misconduct (35-44-1-5)			-	1	
	Sexual Misconduct with a Minor (35-42-4-9)			8	2	
	Stalking (35-45-10-5)			1	-	
	Vicarious Sexual Gratification (35-42-4-5)			-	-	
	Voluntary Manslaughter (35-42-1-3)		-	-	-	
B Felony Total			31	193	233	

(16.1)

				ıl-15 EX	Y	Calenda 'ear EX
lony Level	Primary Offense	Secondary Offense	F	М	F	М
C Felony	Assisting a Criminal (35-44-3-2)		-	1	1	4
	Auto Theft, Receiving Stolen Parts (35-43-4-2.5)		-	3	-	12
	Battery (35-42-2-1)		1	12	9	123
	Battery by Bodily Waste (35-42-2-6)		-	-	1	1
	Burglary (35-43-2-1)		1	26	12	196
	Carrying Handgun w/o License (35-47-2-23)		-	1	-	16
	Child Exploitation (35-42-4-4)		-	1	-	4
	Child Molesting (35-42-4-3)		-	12	1	69
	Child Seduction (35-42-4-7)		-	-	-	1
	Child Solicitation (35-42-4-6)		-	1	-	5
	Controlled Substance Registration (35-48-4-14)		-	-	1	-
	Corrupt Business Influence (35-45-6-2)		1	2	8	14
	Criminal Confinement (35-42-3-3)		-	2	1	14
	Criminal Mischief (35-43-1-2)		-	-	-	1
	Criminal Recklessness (35-42-2-2)		-	2	1	9
	Dangerous Control of a Handgun (35-47-10-6)		-	-	-	1
	Dealing Cocaine or Narcotic Drug (35-48-4-1)		-	-	-	1
	Dealing Marijuana, Hash Oil, or Hashish (35-48-4-10)		-	1	-	6
	Dealing Sched IV Controlled Substance (35-48-4-3)		-	-	4	8
	Dealing/Poss. Look-Alike Subs (35-48-4-4.6)		-	-	1	4
	Disarm/Attempt to Disarm an Officer (35-44.1-3-2)		-	1	-	3
	Driving After Forfeiture (9-12-3-2)		-	-	-	1
	Driving Suspended/Death (9-24-19-4)		-	-	-	1
	Escape/Failure to Return (35-44-3-5)		-	3	4	12
	Failure to Register as a Sex Offender (11-8-8-17)		-	-	-	23
	Failure to Stop Accident/Death (9-26-1-8)		-	-	2	2
	Falsifying Info on a Gun Purchase (35-47-2-17)			-	-	1
	Felon in Possession of a Firearm (35-47-4-5)		-	-	-	1
	Firearm w/in One Mile of School (35-47-2-1)		-	7	2	27
	Forgery (35-43-5-2)		7	19	53	12
	Fraud on Financial Institution (35-43-5-8)		2	1	7	16
	Handgun Violation (35-47-2-7)			-	-	9
	Home Improvement Fraud (35-43-6-13)			-	-	1
	Identity Deception (35-43-5-3.5)					1
	Incest (35-46-1-3)					4
	Interference w/ Medical Services (35-42-2-8)				1	
	Intimidation (35-45-2-1)				1	21
	Involuntary Manslaughter (35-42-1-4)				1	1
	Neglect of a Dependent (35-46-1-4)			1	9	10
	Non-Support of Dependent Child (35-46-1-5)			4	2	50
	Obliterating Handgun I.D. (35-47-2-18)		-	-	2	4
	Operating Vehicle Intox-Prior/Minor Passenger (9-30-5-3)			1	-	2
	Operating Vehicle Intoxicated/Death (9-30-5-5)			1	1	7
	Operating Vehicle Intoxicated/Injury (9-30-5-4)			1	1	1
	Operating Vehicle w/Lifetime Suspension (9-30-10-17)		- 1	8	- 6	76
	Possession Methamphetamine (35-48-4-6.1)		1	2	-	
				-	3	8
	Possession of Cocaine or Narcotic Drug (35-48-4-6)		-	3		37
	Possession of Controlled Substance (35-48-4-7)		2	4	10	20
	Possession of Marijuana (35-48-4-11)		-	-	-	1
	Possession of Precursors (35-48-4-14.5)		1	3	3	
	Prisoner Poss. Dang Device/Material (35-44-3-9.5)		-	-	-	1
	Promoting Prostitution (35-45-4-4)		1	-	2	1
	Reckless Homicide (35-42-1-5)		-	1	1	3
	Resisting Law Enforcement (35-44.1-3-1)		-	-	-	1
	Robbery (35-42-5-1)		1	7	4	47
	Sexual Battery (35-42-4-8)		-	-	-	1
	Sexual Misconduct with a Minor (35-42-4-9)		-	6	1	42
	Stalking (35-45-10-5)		-	-	-	4
	Theft, Receiving Stolen Property (35-43-4-2)		-	-	4	4
	Trafficking with an Inmate (35-44-3-9)		-	-	4	6
	Welfare Fraud (35-43-5-7)				5	2

(16.2)

			ul-15 SEX	Y	Calend: Tear EX
ony Level	Primary Offense Secondary Offense	F	М	F	М
) Felony	Animal Fight Contest (35-46-3-9)		-	-	1
	Arson (35-43-1-1) Assisting a Criminal (35-44-3-2)	-	- 1	-	3
	Auto Theft, Receiving Stolen Parts (35-43-4-2.5)	-	4	10	40
	Battery (35-42-2-1)	-	4	14	30
	Battery by Bodily Waste (35-42-2-6)	-		4	4
	Burglary (35-43-2-1)	1	-	1	-
	Check Fraud (35-43-5-12)	1		4	8
	Child Exploitation (35-42-4-4)	-	-	-	2
	Child Pornography (35-42-4-4)	-	-	-	2
	Child Solicitation (35-42-4-6)	-	-	-	1
	Controlled Substance Registration (35-48-4-14)	-	-	5	7
	Criminal Confinement (35-42-3-3)	1	1	1	1
	Criminal Gang Activity (35-45-9-3)	-	1	1	2
	Criminal Mischief (35-43-1-2)	-	1	-	5
	Criminal Recklessness (35-42-2-2)	-	4	5	4
	Criminal Trespass (35-43-2-2)	-	-	2	4
	Cultivation of Marijuana (35-48-4-1)	1	-	1	-
	Dealing Counterfeit Substance (35-48-4-5)	-	-	1	-
	Dealing Marijuana, Hash Oil, or Hashish (35-48-4-10)	-	1	2	10
	Dealing Subs. Represent as Cntrld Subs. (35-48-4-4.5)	-	2	-	8
	Dissemination of Matter Harmful to Minor (35-49-3-3)	-	-	1	1
	Domestic Battery (35-42-2-1.3)	1	11	3	7
	Driving While Intoxicated (9-11-2-3)	-	-	-	1
	Driving While Suspended/Oper Veh HTV (9-30-10-16)	-	8	8	5
	Dump Controlled Substance Waste (38-48-4-4.1)	-	-	-	1
	Failure to Register as a Sex Offender (11-8-8-17)	-	4	1	3
	Failure to Return to Lawful Detention (35-44-3-5)	1	3	8	3
	False Consent (35-47-2.5-12)	-	-	1	1
	Forgery, Counterfeit (35-43-5-2)	-	1	5	9
	Fraud (35-43-5-4)	-	-	9	1
	HIGHWAY WORK ZONE VIOLATION (9-21-8-56(F))	-	-	-	1
	Handgun Violation (35-47-2-1)	-	-	-	1
	Home Improvement Fraud (35-43-6-12)	-	1	-	2
	Identity Deception (35-43-5-3.5)	2	-	8	2
	Intimidation (35-45-2-1)	-	5	-	2
	Invasion of Privacy (35-46-1-15.1)	-	1	-	1
	Involuntary Manslaughter (35-42-1-4)	-	-	1	
	Maintaining a Common Nuisance (35-48-4-13)	2	-	17	2
	Neglect of a Dependent (35-46-1-4)	-	2	15	1
	Non-Support of a Child (35-46-1-5)	1	6	3	5
	Obstruction of Justice (35-44-3-4)	-	-	-	3
	Official Misconduct (35-44-1-2)	-	-	1	
	Operating Vehicle Intox-Prior (9-30-5-3)	3	13	35	14
	Operating Vehicle Intoxicated-Contrild Sub (9-30-5-1)	-	3	2	1
	Operating Vehicle Intoxicated-Endanger (9-30-5-2)	1	10	6	4
	Operating Vehicle Intoxicated-Serious Injury (9-30-5-4)	-	-	-	3
	Pointing a Firearm (35-47-4-3)	-	-	1	2
	Poss. of Marijuana, Hash Oil, or Hashish (35-48-4-11)	1	12	5	9
	Possession - Syringe/Needle (16-42-19-18)	1	1	17	2
	Possession of Cocaine or Narcotic Drug (35-48-4-6)	2	11	28	7
	Possession of Controlled Substance (35-48-4-7)	5	14	53	13
	Possession of Methamp Subst Tax (6-7-3-11-B)	-	-	-	1
	Possession of Methamphetamine (35-48-4-6.1)	5	3	32	6
	Possession of Paraphernalia (35-48-4-8.3)	-	-	4	1
	Possession of Precursors (35-48-4-14.5)	4	3	11	2
	Possession/Use of Legend Drug (16-42-19-13)	1	1	4	2
	Prescription Fraud (35-43-5-1)		-	2	1
	Prostitution (35-45-4-2)	1	-	8	
	Public Indecency (35-45-4-1)	-	1	_	1
	Residential Entry (35-43-2-1.5)	1	4	1	3
	Resisting Law Enforcement (35-44-3-3)	1	4	6	5
	Sex Offender Residency Restrictions (35-42-4-11)		-	-	1
	Sex Offender without Identification (11-8-8-15)				1
	Sexual Battery (35-42-4-8)	-		-	1
	Sexual Conduct in Presence of a Minor (35-42-4-5c)	1		1	
	Sexual Misconduct with a Minor (35-42-4-9)	-	1	-	8
	Stalking (35-45-10-5)	-	-	-	1
	Stangulation (35-42-2-9)	-	4	1	2
	Strangulation (35-42-2-9) Synthetic ID Deception (35-43-5-3.8)	-	4	-	2
	Theft, Receiving Stolen Property (35-43-4-2)	- 31	- 63	208	54
	Trafficking with an Inmate (35-44-3-9)	31	03	208	54
		-	-	1	-
	Vicarious Sexual Gratification (35-42-4-5) Violation of Crystedy Order (35-42-3-4)	-	-	-	1
	Violation of Custody Order (35-42-3-4)	-	-	1	-
	Voyeurism (35-45-4-5) Welfare Fraud (35-43-5-7)	-	-	-	2
				1	1

(16.3)

			s	EX	s	EX
Felony Level	Primary Offense	Secondary Offense	F	м	F	м
Level 1 Felony	Aiding, Inducing or Causing an Offense (35-41-2-4)	Murder (35-42-1-1)	-	2	-	2
	Attempt to Commit a Felony (35-41-5-1)	Murder (35-42-1-1)	-	5	-	6
	Burglary (35-43-2-1)		-	-	1	2
	Child Molesting (35-42-4-3)			1	-	6
	Neglect of a Dependent/Death (35-46-1-4)			1	-	1
	Rape (35-42-4-1)			1	-	4
evel 1 Felony Total			-	10	1	21

			Ju	1-15	This Calendar Year	
			S	EX	S	EX
Felony Level	Primary Offense	Secondary Offense	F	м	F	м
Level 2 Felony	Burglary (35-43-2-1)		-	1	-	10
	Conspiracy (35-41-5-2)	Dealing Cocaine or Narcotic Drug (35-48-4-1)	-	-	-	1
		Dealing Methamphetamine (35-48-4-1.1)	-	1	-	2
	Dealing Cocaine or Narcotic Drug (35-48-4-1)		-	8	1	25
	Dealing Methamphetamine (35-48-4-1.1)		1	2	4	10
	Robbery (35-42-5-1)		-	-	1	1
	Voluntary Manslaughter (35-42-1-3)		-	-	1	1
vel 2 Felony Total			1	12	7	50

				ıl-15		Year	
Felony Level			s	EX	SEX		
	Primary Offense	Secondary Offense	F	М	F		
Level 3 Felony	Aggravated Battery (35-42-2-1.5)		-	3	1		
	Aiding, Inducing or Causing an Offense (35-41-2-4)	Robbery (35-42-5-1)	-	-	-		
	Attempt to Commit a Felony (35-41-5-1)	Rape (35-42-4-1)	-	-	-		
		Robbery (35-42-5-1)		-	-		
	Battery (35-42-2-1)		1	-	2		
	Burglary (35-43-2-1)		-	-	-		
	Child Molesting (35-42-4-3)			2	-		
	Conspiracy (35-41-5-2)	Conspiracy (35-41-5-2)	1	-	1		
		Robbery (35-42-5-1)	-	-	-		
	Criminal Confinement (35-42-3-3)			1	1		
	Dealing Cocaine or Narcotic Drug (35-48-4-1)			1	3		
	Dealing Methamphetamine (35-48-4-1.1)			1	2		
	Neglect of a Dependent/Death (35-46-1-4)			-	-		
	Possession of Cocaine or Narcotic Drug (35-48-4-6)			-	-		
	Possession of Methamphetamine (35-48-4-6.1)		-	1	1		
	Rape (35-42-4-1)		-	1	-		
	Robbery (35-42-5-1)		1	18	6		
evel 3 Felony Total			3	28	17	-	

Felony Level	Primary Offense	Secondary Offense	Jul-15 SEX		This Calend Year SEX	
			F	M	F	<b>L</b> A
Level 4 Felony	Aiding, Inducing or Causing an Offense (35-41-2-4)	Child Molesting (35-42-4-3)	-	1	-	
	5, 5 5	Dealing Cocaine or Narcotic Drug (35-48-4-1)	-	-	-	
	Arson (35-43-1-1)		-	-	-	
	Attempt to Commit a Felony (35-41-5-1)	BURGLARY (35-43-2-1)	-	-	-	
	BURGLARY (35-43-2-1)		2	22	10	
	Child Molesting (35-42-4-3)		-	1	-	
	Conspiracy (35-41-5-2)	BURGLARY (35-43-2-1)	-	-	1	
		Dealing Cocaine or Narcotic Drug (35-48-4-1)	-	-	3	
		F424	-	1	-	
	Dealing Cocaine or Narcotic Drug (35-48-4-1)		1	2	7	
	Dealing Methamphetamine (35-48-4-1.1)		6	5	17	
	F456		-	1	-	
	F4D4		-	1	-	
	Felon in Possession of a Firearm (35-47-4-5)		-	10	-	
	HUMAN SEXUAL TRAFFICKING (35-42-3.5-1)		-	-	-	
	Incest (35-46-1-3)		-	-	-	
	Operating Vehicle Intoxicated/Death (9-30-5-5)		-	1	1	
	POSSESSION OF DANGEROUS DEVICE (35-44.1-3-7)		-	1	-	
	Possession of Cocaine or Narcotic Drug (35-48-4-6)		-	-	-	
	Possession of Methamphetamine (35-48-4-6.1)		-	-	1	
	Sexual Misconduct with a Minor (35-42-4-9)		-	1	-	
vel 4 Felony Total			9	47	40	

(16.4)

			Jul-15		This Calendar Year	
				EX		EX
Felony Level	Primary Offense ASSISTING A CRIMINAL (35-44.1-2-5)	Secondary Offense	F	М	F	M
Level 5 Felony	ASSISTING A CRIMINAL (35-44.1-2-5) Accident/Failure to Stop-Serious Inj/Death (9-26-1-8)		-	-	-	1
	Actional Failure to Stop-Serious Inf/Death (5-20-1-8) Aiding, Inducing or Causing an Offense (35-41-2-4)	BATTERY (35-42-2-1)	-	-	-	1
	Alding, inducing of Causing an Onense (35-41-2-4)	DEALING IN METHAMPHETAMINE (35-48-4-1.1)	-	-	1	-
		Dealing Cocaine or Narcotic Drug (35-48-4-1)	1	-	1	-
		Dealing Methamphetamine (35-48-4-1.1)	-	-	-	1
		Robbery (35-42-5-1)	-	-	-	1
	Attempt to Commit a Felony (35-41-5-1)	BURGLARY (35-42-5-1)	-	2	-	4
	Attempt to Commit a Perony (55-41-5-1)	ESCAPE (35-44.1-3-4)		2	1	4
			-	-	1	- 4
	BATTERY (35-42-2-1)	Robbery (35-42-5-1)	1	13	6	83
	BATTERT (35-42-2-1) BURGLARY (35-43-2-1)		2	13	5	83 62
			2	3	5	62 14
	CRIMINAL CONFINEMENT (35-42-3-3)		-	3	-	3
	Child Solicitation (35-42-4-6)	DE ALING IN METHAMBUETAMINE (25.49.4.1.1)	-	3		3
	Conspiracy (35-41-5-2)	DEALING IN METHAMPHETAMINE (35-48-4-1.1)	-		-	
		Fraud on Financial Institution (35-43-5-8)	1	-	1	3
	Controlled Colored Devictor (25, 49, 4, 14)	Robbery (35-42-5-1)	-	1	-	1 2
	Controlled Substance Registration (35-48-4-14)		-	1	- 3	2
	Corrupt Business Influence (35-45-6-2)		-	1	3	8
	Criminal Recklessness (35-42-2-2)		-	13		
	DEALING IN METHAMPHETAMINE (35-48-4-1.1)		2	15	11	50
	Dangerous Control of a Handgun (35-47-10-6)		1	-	2	2
	Dealing Cocaine or Narcotic Drug (35-48-4-1)		4	8	8	25
	Dealing Marijuana, Hash Oil, or Hashish (35-48-4-10)		-	1	-	4
	Dealing Methamphetamine (35-48-4-1.1)		1	4	6	17
	Dealing Sched IV Cntrld Sub (35-48-4-3)		-	-	1	3
	Disarm/Attempt to Disarm an Officer (35-44.1-3-2)		-	1	-	2
	ESCAPE (35-44.1-3-4)		-	2	1	11
	F552		-	1	-	1
	Failure to Register as a Sex Offender (11-8-8-17)		-	3	1	25
	Firearm w/in One Mile of School (35-47-2-1)		-	10	1	56
	Fraud on Financial Institution (35-43-5-8)		-	4	-	17
	Incest (35-46-1-3)		-	-	-	1
	Intimidation (35-45-2-1)		-	1	-	11
	Kidnapping (35-42-3-2)		-	-	-	1
	Neglect of a Dependent/Death (35-46-1-4)		1	1	1	3
	OP VEH AFT LIFE SUSP (9-30-10-17)		1	8	5	45
	Operating Vehicle Intoxicated/Death (9-30-5-5)		1	2	1	4
	Operating Vehicle Intoxicated/Injury (9-30-5-4)		-	-	-	1
	POSSESSION OF SYRINGES OR NEEDLES 16-42-19-18		-	-	-	1
	Possession of Cocaine or Narcotic Drug 35-48-4-6		2	2	3	6
	Possession of Precursors (35-48-4-14.5)		-	-	-	2
	Reckless Homicide (35-42-1-5)		-	1	-	2
	Remove/Alter Original VIN # (9-18-8-12)		-	-	-	1
	Resisting Law Enforcement (35-44.1-3-1)		-	-	1	-
	Robbery (35-42-5-1)		1	10	7	34
	Sexual Misconduct with a Minor (35-42-4-9)		-	-	-	8
	Stalking (35-45-10-5)		-	-	-	3
	TRAFFICKING WITH AN INMATE (35-44.1-3-5)		-	1	2	5
	Theft, Receiving Stolen Property (35-43-4-2)		-	-	-	2
Level 5 Felony Total			20	113	70	542

(16.5)

	Primary Offense Secondary Offense		Jul-15		This Calendar Year SEX	
Felony Level		Secondary Offense	F	EX M	F	SX M
evel 6 Felony	AIDING IN MANUFACTURE OF SCH II CONT SUB (35-48-4-2)	Secondary Onense	- -	1	1	2
,	ASSISTING A CRIMINAL (35-44.1-2-5)		-		1	-
	Accident/Failure to Stop-Serious Inj/Death (9-26-1-8)		-	-	1	-
	Aiding, Inducing or Causing an Offense (35-41-2-4)	Theft, Receiving Stolen Property (35-43-4-2)	-	-	1	-
	Arson (35-43-1-1)		-	-	-	1
	Attempt to Commit a Felony (35-41-5-1)	Theft, Receiving Stolen Property (35-43-4-2)	-	1	-	1
	Auto Theft, Receiving Stolen Parts (35-43-4-2.5)		2	7	5	38
	BATTERY 35-42-2-1		1	4	7	36
	CRIMINAL CONFINEMENT (35-42-3-3)		-	4	-	34
	CRIMINAL RECKLESSNES (35-42-2-2)		-	3	-	16
	CRIMINAL TRESPASS (35-43-2-2)	FOR CERVICOUNTERPETITING A DRIVEL THON FRANK (AF	-	1	1	2
	Conspiracy (35-41-5-2)	FORGERY, COUNTERFEITING, APPLICATION FRAUD (35-	-	-	-	1
		Possession of Cocaine or Narcotic Drug (35-48-4-6)	-	1	-	1
		Theft, Receiving Stolen Property (35-43-4-2)	-	-	1	-
	Controlled Substance Registration (35-48-4-14)		1	-	2	-
	Criminal Confinement (35-42-3-3)		-	1	2	3
	Criminal Mischief (35-43-1-2)		-	-	-	1
	DUMPING CONTROLLED SUBSTANCE WASTE (35-48-4-4.1)		-	-	-	1
	Dealing Counterfeit Substance (35-48-4-5)		-	-	-	1
	Dealing Marijuana, Hash Oil, or Hashish (35-48-4-10)		-	-	1	4
	Dealing Subs. Represent as Cntrld Subs. (35-48-4-4.5)		-	11	- 14	50
	ESCAPE 35-44.1-3-4		4		14	
	FAIL TO REGR SEX OFF (11-8-8-17) FAILURE TO APPEAR (35-44.1-2-9)		-	3	-	17
			-	1	-	2
	FAILURE TO RETURN TO ACC RESULT SER INJ (9-26-1-1(2))	N	-	-	-	2
	FORGERY, COUNTERFEITING, APPLICATION FRAUD (35-43-5-2	2)	1	7	6	20
	INTIMIDATION (35-45-2-1) INVASION OF PRIVACY (35-46-1-15.1)		-	2	2	6
	Invasion of PRIVACY (35-40-1-15.1) Insurance Fraud (35-43-5-4.5)		-	-	5	8
			-	-	5	8
	Kidnapping (35-42-3-2) Maintaining Common Nuisance (35-48-4-13)		- 3	5	- 4	13
	Neglect of a Dependent/Death (35-46-1-4)		1	3	4	15
	OFFICIAL MISCONDUCT (35-44.1-1-1)		1		1	1
	OPER VEHICLE - INTOX - PREV CONVICTION (9-30-5-3)		1	8	9	34
	Obstruction of Justice (35-44.1-2-2)		1	0	í	54
	Operating Vehicle Intoxicated-Contrild Sub (9-30-5-1)		-	1	1	4
	Operating Vehicle Intoxicated-Endanger (9-30-5-2)		-	1	1	19
	Operating Vehicle Intoxicated/Injury (9-30-5-4)		-		-	1
	Operating Vehicle-Habitual Violation (9-30-10-16)			3	2	26
	POSS PARAPHERNALIA (35-48-4-8.3)		1	1	2	20
	POSSESS PRECURSORS (35-48-4-14.5)		-	-	4	5
	POSSESSION OF CHILD PORNOGRAPHY (35-42-4-4(C))		-	3		4
	POSSESSION OF METHAMPHETAMINE (35-48-4-6.1)		-	-	-	6
	POSSESSION OF SYRINGES OR NEEDLES (16-42-19-18)		1	1	4	10
	POSSESSION OR USE OF LEGEND DRUG (16-42-19-13)		1	1	8	3
	PROSTITUTION (35-45-4-2)		-	-	1	1
	Pointing a Firearm (35-47-4-3)		-	1	-	1
	Possession Sched IV Contrld Sub w/in 1,000 ft (35-48-4-7)		-	2	1	3
	Possession of Cocaine or Narcotic Drug (35-48-4-6)		6	9	10	43
	Possession of Marijuana (35-48-4-11)		-	-	-	2
	Possession of Methamphetamine (35-48-4-6.1)		2	6	6	31
	RESIDENTIAL ENTRY (35-43-2-1.5)		2	1	2	17
	RESISTING LAW ENFORC (35-44.1-3-1)		-	6	1	39
	Sexual Battery (35-42-4-8)		-	2	-	5
	Strangulation (35-42-2-9)		-	4	-	14
	Synthetic ID Deception (35-43-5-3.8)		-	-	1	-
	Theft, Receiving Stolen Property (35-43-4-2)		5	19	37	142
el 6 Felony Total			32	123	145	703

(16.6)

			Jul-15	This Calendar Year
			SEX	SEX
Felony Level	Primary Offense	Secondary Offense	F M	F M
Habitual Off	Habitual Offender Controlled Substance (35-50-2-10)			- 2
Habitual Off Total				- 2
			Jul-15	This Calenda Year
			SEX	SEX
Felony Level	Primary Offense	Secondary Offense	F M	F M
Murder (35-42-1-1)	Murder (35-42-1-1)		- 9	5 59
Murder Total			- 9	5 59
			Jul-15	This Calenda Year
			SEX	SEX
Felony Level	Primary Offense	Secondary Offense	F M	F M
Grand Total			186 909	1282 6179

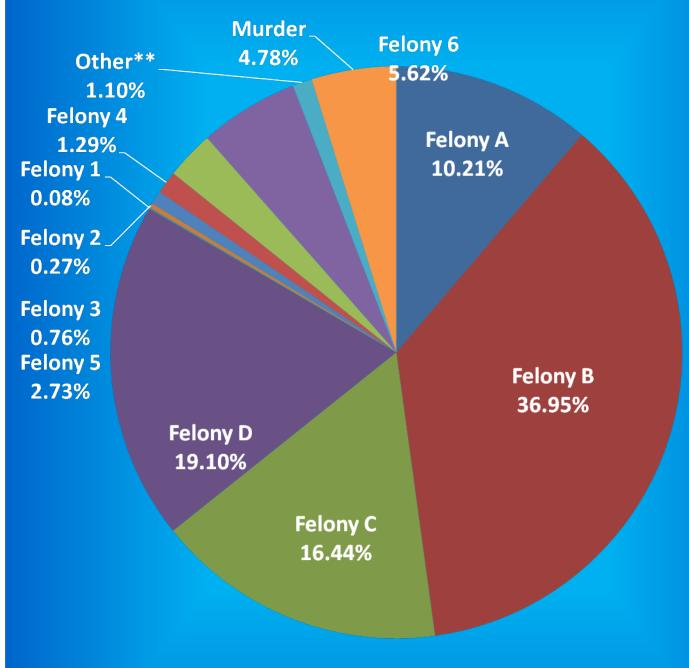
Note: Offense data may not be available for all offenders at the time this table was prepared. Only new commitments and probation violations are reported on this table. Parole and Community Transition Program violators are excluded on this table. Source: SAS - all.citations\_mso.pgm

(16.7)

# **Indiana Department of Correction**

Graph A Female Population by Most Serious Offense Felony Level\*

> August 01, 2015 N = 2,621

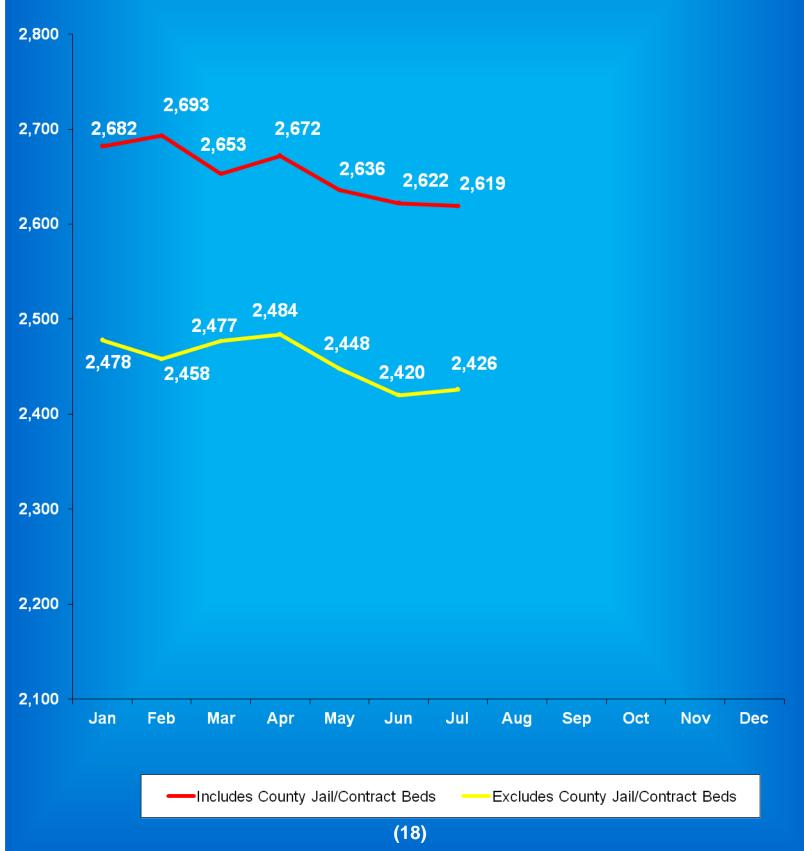


Includes Offenders Held in County Jails and Contracted Beds

\*\* Other includes Safekeepers, Predispositions, Habitual Offenders, Misdemeanants, and Unknowns

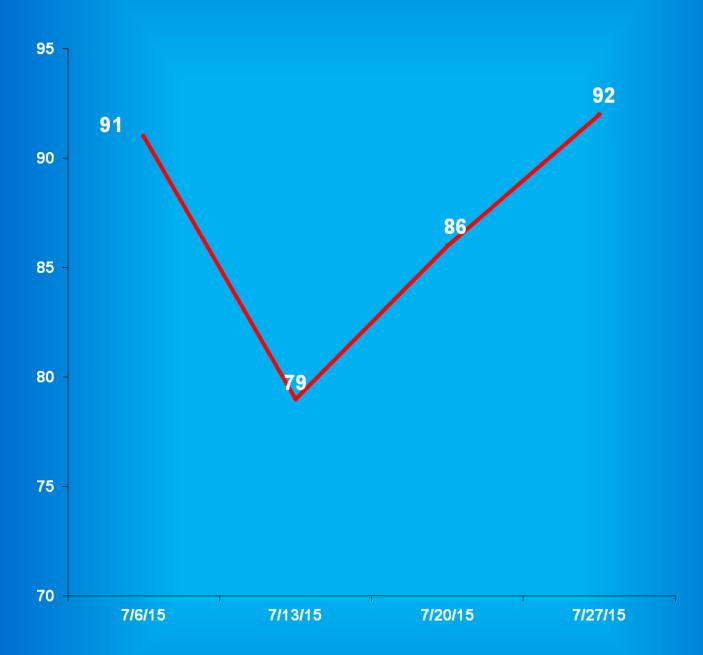
# Indiana Department of Correction Graph B

Average Daily Adult Female Offender Populations Calendar Year 2015



# Indiana Department of Correction Graph C

Adult Females Held in County Jails July 2015



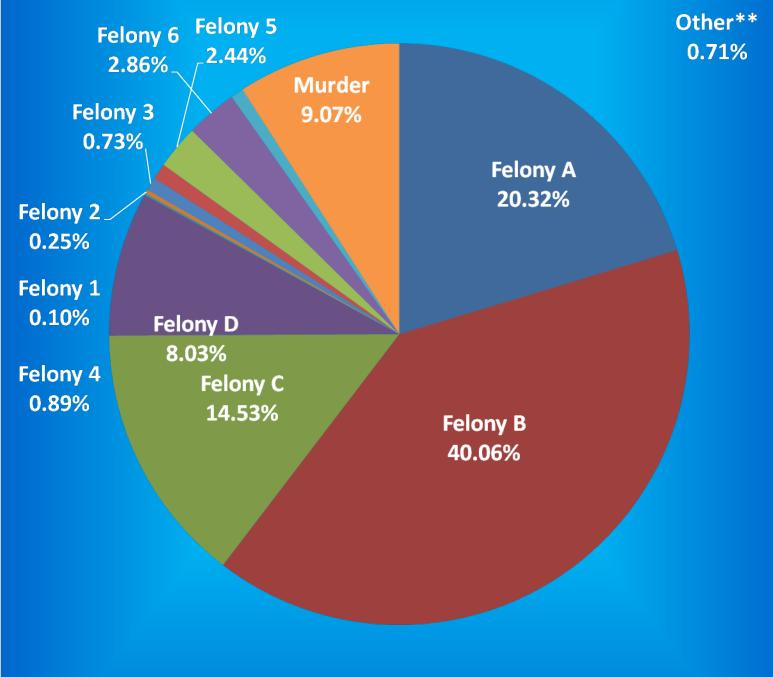
- Offenders held in county jails are newly sentenced offenders with completed court documents who are awaiting transfer to a DOC facility.

- Jail counts are a dynamic number that are affected by a variety of factors, including; sentencing trends, available DOC beds, and intake process completion.

# **Indiana Department of Correction**

Graph D Male Population by Most Serious Offense Felony Level\*

> August 01, 2015 N = 25,053



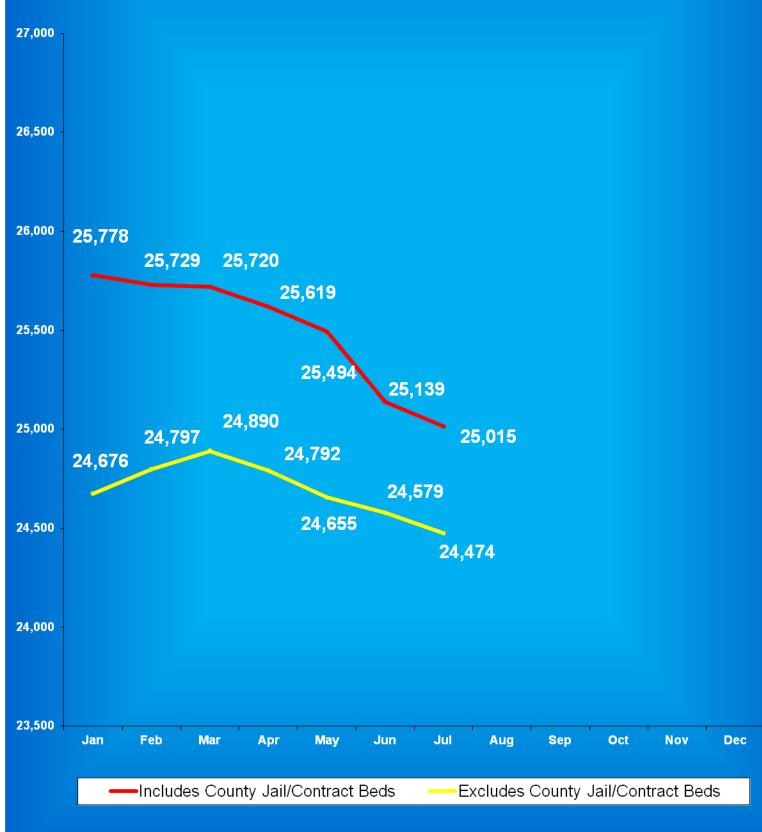
• Includes Offenders Held in County Jails and Contracted Beds

\*\* Other includes Safekeepers, Predispositions, Habitual Offenders, Misdemeanants, and Unknowns

(20)

# Indiana Department of Correction Graph E

Average Daily Adult Male Offender Populations Calendar Year 2015



(21)

## Indiana Department of Correction Graph F

Adult Males Held in County Jails July 2015



- Offenders held in county jails are newly sentenced offenders with completed court documents who are awaiting transfer to a DOC facility.

- Jail counts are a dynamic number that are affected by a variety of factors, including; sentencing trends, available DOC beds, and intake process completion.

(22)

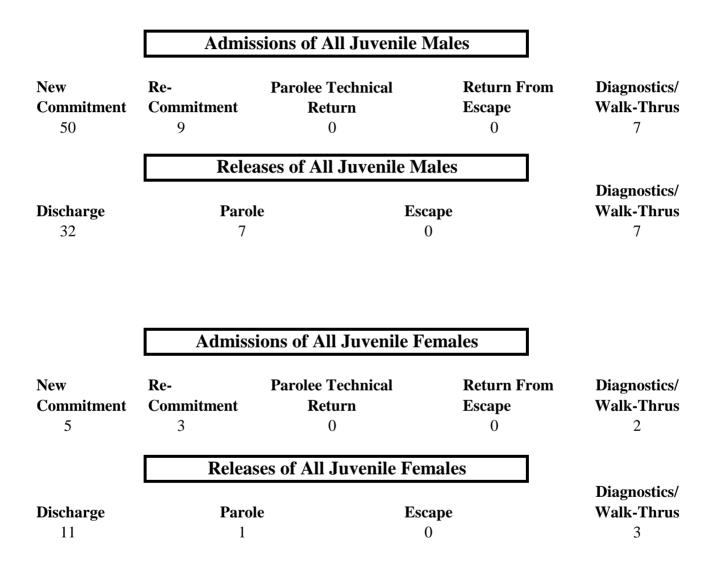


# Juvenile Offender Statistics



### Indiana Department Of Correction Table 13 Monthly Facility Admissions and Releases

### Juvenile Offenders July 2015



#### Indiana Department of Correction

#### Table 14

#### New Admissions by County of Commitment - Juveniles

#### July2015

Admission Type			Admission Type				
County	New Commits	Re Commits	Total	County	New Commits	Re Commits	Total
Adams	0	0	0	Madison	0	0	0
Allen	4	1	5	Marion	5	1	6
Bartholomew	1	0	1	Marshall	0	0	0
Benton	0	0	0	Martin	0	0	0
Blackford	0	0	0	Miami	0	0	0
Boone	0	0	0	Monroe	0	0	0
Brown	0	0	0	Montgomery	0	1	1
Carroll	2	0	2	Morgan	0	0	0
Cass	0	0	0	Newton	0	0	0
Clark	1	0	1	Noble	0	0	0
Clay	0	0	0	Ohio	0	0	0
Clinton	3	0	3	Orange	0	0	0
Crawford	1	0	1	Owen	1	0	1
Daviess	0	0	0	Parke	0	0	0
Dearborn	1	0	1	Perry	0	0	0
Decatur	0	0	0	Pike	0	0	0
DeKalb	0	0	0	Porter	0	0	0
Delaware	2	0	2	Posey	0	0	0
Dubois	3	0	3	Pulaski	0	0	0
Elkhart	4	0	4	Putnam	0	0	0
Fayette	0	0	0	Randolph	0	0	0
Floyd	0	0	0	Ripley	1	0	1
Fountain	0	0	0	Rush	0	0	0
Franklin	0	0	0	St. Joseph	4	1	5
Fulton	1	0	1	Scott	1	0	1
Gibson	0	0	0	Shelby	0	1	1
Grant	0	0	0	Spencer	0	0	0
Greene	0	0	0	Starke	0	0	0
Hamilton	0	0	0	Steuben	0	0	0
Hancock	1	0	1	Sullivan	0	0	0
Harrison	0	1	1	Switzerland	0	0	0
Hendricks	3	2	5	Tippecanoe	1	0	1
Henry	0	0	0	Tipton	0	0	0
Howard	1	0	1	Union	0	0	0
Huntington	0	0	0	Vanderburgh	3	2	5
Jackson	0	0	0	Vermillion	0	0	0
Jasper	0	0	0	Vigo	0	0	0
Jay	0	0	0	Wabash	0	0	0
Jefferson	0	0	0	Warren	0	0	0
Jennings	0	0	0	Warrick	1	0	1
Johnson	2	0	2	Washington	0	0	0
Knox	1	0	1	Wayne	0	0	0
Kosciusko	1	0	1	Wells	0	0	0
LaGrange	0	0	0	White	0	0	0
Lake	4	1	5	Whitley	0	0	0
LaPorte	0	0	0	Unknown	0	1	1
Lawrence	2	0	2		55	12	67

This data is based on most serious offense and excludes parole violations.

Source: Mnthadm4\_pgm\_tbl14.pgm

#### Indiana Department of Correction

#### Table 15

#### Monthly Releases by County of Commitment - Juveniles

#### July 2015

	Relaese Type			Relaese Type Relaese Type				
County	Discharge	Parole	Total	County	Discharge	Parole	Total	
Adams	0	0	0	Madison	1	0	1	
Allen	2	0	2	Marion	6	0	6	
Bartholomew	0	0	0	Marshall	0	1	1	
Benton	0	0	0	Martin	0	0	0	
Blackford	0	0	0	Miami	0	0	0	
Boone	0	0	0	Monroe	0	0	0	
Brown	0	0	0	Montgomery	1	0	1	
Carroll	1	0	1	Morgan	0	0	0	
Cass	0	0	0	Newton	0	0	0	
Clark	1	0	1	Noble	0	0	0	
Clay	1	0	1	Ohio	0	0	0	
Clinton	1	0	1	Orange	0	0	0	
Crawford	0	0	0	Owen	0	0	0	
Daviess	0	0	0	Parke	0	0	0	
Dearborn	1	0	1	Perry	0	0	0	
Decatur	2	0	2	Pike	0	0	0	
DeKalb	0	0	0	Porter	0	0	0	
Delaware	1	2	3	Posey	1	0	1	
Dubois	0	0	0	Pulaski	0	0	0	
Elkhart	3	0	3	Putnam	0	0	0	
Fayette	0	0	0	Randolph	0	0	0	
Floyd	0	0	0	Ripley	0	0	0	
Fountain	0	0	0	Rush	0	0	0	
Franklin	0	0	0	St. Joseph	5	0	5	
Fulton	0	1	1	Scott	0	0	0	
Gibson	0	0	0	Shelby	1	0	1	
Grant	0	0	0	Spencer	0	0	0	
Greene	0	0	0	Starke	0	0	0	
Hamilton	0	0	0	Steuben	1	0	1	
Hancock	2	0	2	Sullivan	0	0	0	
Harrison	0	0	0	Switzerland	0	0	0	
Hendricks	3	0	3	Tippecanoe	1	0	1	
Henry	0	1	1	Tipton	0	0	0	
Howard	1	0	1	Union	0	0	0	
Huntington	2	0	2	Vanderburgh	1	0	1	
Jackson	0	1	1	Vermillion	0	0	0	
Jasper	0	0	0	Vigo	0	0	0	
Jay	0	0	0	Wabash	0	0	0	
Jefferson	0	0	0	Warren	0	0	0	
Jennings	0	0	0	Warrick	1	1	2	
Johnson	0	0	0	Washington	1	0	1	
Knox	0	1	1	Wayne	0	0	0	
Kosciusko	1	0	1	Wells	0	0	0	
LaGrange	0	0	0	White	0	0	0	
Lake	1	0	1	Whitley	0	0	0	
LaRe	0	0	0	Unknown	0	0	0	
Lawrence	0	0	0	UIKIIOWII	43	8	51	
Lawience	0	0	0		43	ð	51	

Some discharges may be releases to County Probation - data is unable to be separated.

#### Diagnostics and Escapes are excluded.

Source: Mnthext4\_pgm\_tbl15.pgm

### Indiana Department of Correction Table 16 Total Number of Committing Offenses for Juveniles Committed to the Indiana Department of Correction

### July 2015

OFFENSE (Citation Code)	THE NUMBER OF OFFENSES				
	This Month		This Calence		
LEVEL I	Female	Male	Female	Male	
Aggravated Battery (35-42-2-1.5)	0	0	0	1	
Arson (35-43-1-1)	0	0	1	7	
Battery (35-42-2-1)	1	0	7	9	
Battery by Bodily Waste (35-42-2-6)	0	0	0	0	
Burglary (35-43-2-1)	1	11	1	45	
Carjacking (35-42-5-2)	0	0	0	0	
Carrying Handgun w/o License (35-47-2-1)	0	5	0	16	
Changing, Altering, Removing, Obliterating ID	0	1	0	2	
of Handgun (35-47-2-18)		_			
Child Exploitation (35-42-4-4)	0	0	0	0	
Child in Possession of Handgun (35-47-10-5)	0	3	0	13	
Child Molesting (35-42-4-3)	0	3	0	14	
Child Seduction (35-42-4-7)	0	0	0	0	
Child Selling (35-46-1-4)	0	0	0	0	
Child Solicitation (35-42-4-6)	0	0	0	0	
Consumer Product Tampering (35-45-8-3)	0	0	0	0	
Criminal Confinement (35-42-3-3)	0	0	0	1	
Criminal Gang Intimidation (35-45-9-4)	0	0	0	0	
Criminal Deviate Conduct (35-42-4-2)	0	0	0	0	
Criminal Recklessness (35-42-2-2)	0	0	0	2	
Dealing in a Sawed-Off Shotgun (35-47-5-4.1)	0	0	0	0	
Distribution of a Destructive Device (IC 35-47.5-5-5)	0	0	0	0	
Domestic Battery (35-42-2-1.3)	0	0	0	0	
Driving While Intoxicated Resulting in Death (9-30-5-5)	0	0	0	0	
False, Altering Handgun License (35-47-2-22)	0	0	0	0	
False Application for Handgun (35-47-2-8)	0	0	0	0	
Feticide (35-42-1-6)	0	0	0	0	
Handgun, False ID (35-47-2-17)	0	1	0	1	
Incest (35-46-1-3)	0	0	0	0	
Interference with Custody (35-42-3-4)	0	0	0	0	
Intimidation (35-45-2-1)	0	0	0	1	
Involuntary Manslaughter (35-42-1-4)	0	0	0	0	
Kidnapping (35-42-3-2)	0	0	0	0	
Murder (35-42-1-1)	0	0	0	0	
Neglect of a Dependent (35-46-1-4)	0	0	0	0	
Operation of a Machine Gun/Hurling a Bomb (35-47-5-9)	0	0	0	0	
Overpass Mischief (35-42-2-5)	0	0	0	0	
Pointing a Firearm (35-47-4-3)	0	0	0	1	
Possession of Firearm on School Property (35-47-9-2)	0	0	0	0	
Possession of a Machine Gun or Bomb (35-47-5-9)	0	0	0	0	
Rape (35-42-4-1)	0	0	0	0	
Reckless Homicide (35-42-1-5)	0	0	0	0	
Resisting Law Enforcement (35-44-3-3)	0	0	0	0	
Robbery (35-42-5-1)	0	8	0	33	

LEVEL I (Cont.)	THE NUMBER OF OFFENSES			
	This M	onth	This Calend	lar Year
	Female	Male	Female	Male
Sell, Manufacture, Possess, Purchase Explosive (35-47-5-1)	0	0	0	0
Sell, Transfer, HIV Blood (35-42-1-7)	0	0	0	0
Selling, Transferring, Giving Handgun to Under 18 (35-47-2-7)	0	0	0	0
Sexual Battery (35-42-4-8)	0	1	0	5
Sexual Misconduct (35-44-1-5)	0	0	0	0
Sexual Misconduct with a Minor (35-42-4-9)	0	0	0	0
Stalking (35-45-10-5)	0	0	0	0
Strangulation (35-42-2-9)	0	0	0	0
Unlawful Delivery of Confiscated Firearm (35-47-3-4)	0	0	0	0
Unlawful Use of Body Armor (35-47-5-13)	0	0	0	0
Unlawful Use of Stun Gun (35-47-8-5)	0	0	0	0
Vicarious Sexual Gratification (35-42-4-5)	0	0	0	0
Voluntary Manslaughter (35-42-1-3)	0	0	0	0
Sub-Total	2	33	9	151
LEVEL II				
Assisting a Criminal (35-44-3-2)	0	0	0	0
Chinese Throwing Star (35-47-5-12)	0	0	0	0
Criminal Gang Activity (35-45-9-3)	0	0	0	0
Criminal Recklessness (35-42-2-2)	0	0	0	0
Dealing Anabolic Steroid (16-42-19-27)	0	0	0	0
Dealing in a Schedule I, II, or III Controlled	0	2	0	2
Substance (35-48-4-2)				
Dealing in a Schedule IV Controlled Substance (35-48-4-3)	0	0	0	0
Dealing in a Schedule V Controlled Substance (35-48-4-4)	0	0	0	1
Dealing in a Substance Represented to be a	0	0	0	0
Controlled Substance (35-48-4-4.5)				
Dealing in Cocaine or Narcotic Drug (35-48-4-1)	0	1	0	1
Dealing in Marijuana, Hash Oil, or Hashish (35-48-4-10)	0	0	0	0
Dealing Methamphetamine (35-48-4-1.1)	0	0	0	0
Delivery of Weapon to Intoxicated Person (35-47-4-1)	0	0	0	0
Escape/Failure to Return to Lawful Detention (35-44-3-5)	0	0	3	4
Interference with Custody (35-42-3-4)	0	0	0	1
Intimidation (35-45-2-1)	1	4	9	19
Knife with Automatic Blade (35-47-5-2)	0	0	0	0
Loan Sharking (35-45-7-2)	0	0	0	0
Maintaining a Common Nuisance (35-48-4-13)	0	0	0	1
Manufacture, Distribution, Possession of a Substance	0	0	0	0
Represented to be a Controlled Substance (35-48-4-4.6)				
Neglect of a Dependent (35-46-1-4)	0	0	0	0
Possession of a Controlled Substance (35-48-4-7)	0	1	1	2
Possession of a Knife on School Property (35-47-5-2.5)	0	0	0	3
Poss precursors w/intent to manufacture etc. (35-48-4-14.5)	0	0	0	0
Promoting Prostitution (35-45-4-4)	0	0	0	0
Purchase, Possession or Sale of Stun Gun (35-47-8-5)	0	0	0	0
Resisting Law Enforcement (35-44-3-3)	0	0	1	8
Rioting with a Deadly Weapon (35-45-1-2)	0	0	0	0
Sale, Possession, Use of Legend Drug (16-42-19-27)	0	0	0	0
Sexual Misconduct with a Minor (35-42-4-9)	0	0	0	0
Stalking (35-45-10-5)	0	0	0	0
Trafficking with an Inmate (35-44-3-9)	0	0	0	0
Use of Stun Gun in Commission of a Crime (35-47-8-5)	0	0	0	0
Sub-Total	1	8	14	42
	-	-		

	This M		This Calend	lar Year
LEVEL III	Female	Male	Female	Male
Accident/Failure to Stop (9-26-1-8)	0	0	0	0
Accident, Property Damage with Injury (9-26-1-8)	0	0	0	0
Altering or Damaging Computer (35-43-1-4)	0	0	0	0
Auto Theft, Receiving Stolen Parts (35-43-4-2.5)	1	2	3	18
Battery (35-42-2-1)	2	14	31	68
Beastiality	0	0	0	0
Bribery (35-44-1-1)	0	0	0	0
Burglary (35-43-2-1)	0	0	1	12
Check Deception (35-43-5-5)	0	0	0	0
Check Fraud (35-43-5-12)	0	0	0	0
Child Exploitation (35-42-4-4)	0	0	0	0
Controlled Substance Registration (35-48-4-14)	0	0	0	0
Conversion (35-43-4-3)	0	3	5	24
Criminal Mischief (35-43-1-2)	0	5	3	50
Criminal Recklessness (35-42-2-2)	0	0	0	1
Criminal Trespass (35-43-2-2)	0	0	1	9
Dealing in Altered Property (35-43-4-2.3)	0	0	3	0
Dealing in Marijuana, Hash Oil, or Hashish (35-48-4-10)	0	2	0	4
Dealing in Paraphernalia (35-48-4-8.5)	0	0	0	0
Dealing in a Schedule IV Controlled Substance (35-48-4-3)	0	0	0	1
Distribution of Material Harmful to Minor (35-49-3-3)	0	0	0	0
Escape/Failure to Return to Lawful Detention (35-44-3-5)	0	7	4	31
Failure to Appear (35-44-3-6)	0	0	0	0
False Reporting (35-44-2-2)	0	0	0	1
Forgery (35-43-5-2)	0	0	0	0
Fraud (35-43-5-4)	0	1	0	3
Fraud on Financial Institution (35-45-5-8)	0	0	0	0
Home Improvement Fraud (35-43-6-13)	0	0	0	0
Identity Deception (35-43-5-3.5)	0	1	0	1
Interference with Custody (35-42-3-4)	0	0	0	0
Interference with Reporting Crime (35-42-2-5)	0	0	0	2
Invasion of Privacy (35-46-1-15.1)	0	0	0	0
Manufacture of Paraphernalia (35-48-4-8.1)	0	0	0	0
Nonsupport of Child (35-46-1-5)	0	0	0	0
Nonsupport of Spouse (35-46-1-6)	0	0	0	0
Obscene Performance (35-49-3-1)	0	0	0	0
Obstructing Fireman (35-44-3-8)	0	0	0	0
Obstructing Traffic (35-42-2-4)	0	0	0	0
Obstruction of Justice (35-44-3-4)	0	0	0	1
Operating Vehicle After Lifetime Forfeiture (9-30-10-17)	0	0	0	0
Operating Vehicle While Intoxicated (9-30-5-4)	0	0	0	0
Operating Vehicle While Intoxicated with Prior (9-30-5-3)		~		

#### THE NUMBER OF OFFENSES

	This Month		This Calendar Year	
	Female	Male	Female	Male
Patronizing a Prostitute (35-45-4-3)	0	0	0	0
Perjury (35-44-2-1)	0	0	0	0
Possession of Cocaine or Narcotic Drug (35-48-4-6)	0	2	0	3
Possession of a Controlled Substance (35-48-4-7)	0	1	0	3
Possession/Use of Legend Drug (16-42-19-13)	0	1	0	1
Possession of Marijuana, Hash Oil, or Hashish (35-48-4-11)	0	0	0	0
Possession of Methamphetamines (35-48-4-6.1)	0	0	0	0
Possession of Paraphernalia (35-48-4-8.3)	0	1	0	1
Possession of a Syringe (16-42-19-18)	0	0	0	0
Professional Gambling (35-45-5-3)	0	0	0	0
Profiting from Adoption (35-46-1-9)	0	0	0	0
Promoting Professional Gambling (35-45-5-4)	0	0	0	0
Promoting Prostitution (35-45-4-4)	0	0	0	0
Prostitution (35-45-4-2)	0	0	0	0
Public Indecency (35-45-4-1)	0	0	0	0
Public Nudity (35-45-4-1.5)	0	0	0	0
Railroad Mischief (35-42-2-5.5)	0	0	0	0
Receiving Stolen Auto Parts (35-43-4-2.5)	0	0	0	2
Receiving Stolen Property (35-43-4-2)	0	0	2	4
Residential Entry (35-43-2-1.5)	0	0	0	9
Resisting Law Enforcement (35-44-3-3)	2	3	5	32
Rioting (35-45-1-2)	0	0	0	0
Sale, Possession, Use of Legend Drug (16-42-19-27)	0	0	0	0
Selling, Distributing, Exhibiting Obscene Material (35-49-3-1)	0	0	0	0
Stalking (35-45-10-5)	0	0	0	0
Theft (35-43-4-2)	4	14	8	89
Torture or Mutilation of Animal (35-46-3-12)	0	0	0	1
Trafficking with an Inmate (35-44-3-9)	0	0	0	0
Unauthorized Possession of Prescription Form (35-48-4-14)	0	0	1	0
Unauth Entry/Vehicle (35-43-4-2.7)	0	0	0	0
Voyeurism (35-45-4-5)	0	0	0	0
Welfare Fraud (35-43-5-7)	0	0	0	0
Sub-Total	9	57	67	371
		07	07	0/1
LEVEL IV				
Absence From Home Detention (35-38-2.5-10)	0	1	0	1
Accident/Failure to Stop (9-26-1-8)	0	0	0	1
Animal Cruelty (35-46-3-12)	0	0	0	0
Assisting a Criminal (35-44-3-2)	0	0	0	0
BEATS VERTEBR ANIMAL (35-46-3-12)	0	0	0	1
Check Deception (35-43-5-5)	0	0	0	0
Common Nuisance (35-48-4-13)	0	1	0	2
Computer Trespassing (35-43-2-3)	0	0	0	0
Counterfeiting a Driver's License (9-24-18-7)	0	0	0	0
Counterfeiting Auto Registration (9-18-2-42)	0	0	0	0
Curfew Violation (31-37-2-5)	0	1	0	6
Deception (35-43-5-3)	0	0	0	0
Deer w/ Illegal Device (14-22-6-1)	0	0	0	0
Deer Outside Hours (14-22-6-1)	0	0	0	0
Disorderly Conduct (35-45-1-3)	0	2	16	14
Dissemination of Material Harmful to Minor (35-49-3-3)	0	0	0	0
Driving While Intoxicated (9-11-2-3)	0	0	0	1
Driving with Suspended License (9-24-19-2)	0	0	0	0
Exploitation of Dependent/Endangered Adult (35-46-1-12)	0	0	0	0
Failure to Appear (35-44-3-6)	0	0	0	0
Failure to Disclose Recruitment (35-46-4-4)	0	0	0	0
Failure to Respond to Summons (35-44-3-6.5)	0	0	0	0
ranure to Respond to Summons (55-44-5-0.5)	U	U	0	0

False Auto Registration (9-18-2-44)	0	0	0	0
False Informing (35-44-2-2)	0	0	3	5
Flag Desecration (35-45-1-4)	0	0	0	0

(26.4)

Glue Sniffing (35-46-6-2)Habitual Disobedience of Parent, Guardian, or Custodian (Incorrigible) (31-37-2-4)Harassment (35-45-2-2)Home Improvement Fraud (35-43-6-12)Illegal Consumption of Alcohol (7.1-5-7-7)Illegal Possession of Alcohol (7.1-5-7-7)Impairment of ID Number (35-43-7-4)Interference with Custody (35-42-3-4)Interfering with Law Enforcement Animal (35-46-3-11)	This Mo           0           0           0           0           1           0           0	nth Male 0 2 0 0 1 0 0 0 0 0 0 0 0 0 0 0 0 0	This Calenda           Female           0           1           2           0           2           0           2	Male 1 11 0
Glue Sniffing (35-46-6-2)Habitual Disobedience of Parent, Guardian, or Custodian (Incorrigible) (31-37-2-4)Harassment (35-45-2-2)Home Improvement Fraud (35-43-6-12)Illegal Consumption of Alcohol (7.1-5-7-7)Illegal Possession of Alcohol (7.1-5-7-7)Impairment of ID Number (35-43-7-4)Interference with Custody (35-42-3-4)Interfering with Law Enforcement Animal (35-46-3-11)	0 0 0 1 1 0 0	0 2 0 0 1 0	0 1 2 0 2	1 11 0
Habitual Disobedience of Parent, Guardian, or Custodian (Incorrigible) (31-37-2-4)Harassment (35-45-2-2)Home Improvement Fraud (35-43-6-12)Illegal Consumption of Alcohol (7.1-5-7-7)Illegal Possession of Alcohol (7.1-5-7-7)Impairment of ID Number (35-43-7-4)Interference with Custody (35-42-3-4)Interfering with Law Enforcement Animal (35-46-3-11)	0 0 1 1 0 0	2 0 0 1 0	1 2 0 2	0
Custodian (Incorrigible) (31-37-2-4)Harassment (35-45-2-2)Home Improvement Fraud (35-43-6-12)Illegal Consumption of Alcohol (7.1-5-7-7)Illegal Possession of Alcohol (7.1-5-7-7)Impairment of ID Number (35-43-7-4)Interference with Custody (35-42-3-4)Interfering with Law Enforcement Animal (35-46-3-11)	0 0 1 1 0 0	0 0 1 0	2 0 2	0
Harassment (35-45-2-2)Home Improvement Fraud (35-43-6-12)Illegal Consumption of Alcohol (7.1-5-7-7)Illegal Possession of Alcohol (7.1-5-7-7)Impairment of ID Number (35-43-7-4)Interference with Custody (35-42-3-4)Interfering with Law Enforcement Animal (35-46-3-11)	0 1 1 0 0	0 1 0	0 2	
Harassment (35-45-2-2)Home Improvement Fraud (35-43-6-12)Illegal Consumption of Alcohol (7.1-5-7-7)Illegal Possession of Alcohol (7.1-5-7-7)Impairment of ID Number (35-43-7-4)Interference with Custody (35-42-3-4)Interfering with Law Enforcement Animal (35-46-3-11)	0 1 1 0 0	0 1 0	0 2	
Illegal Consumption of Alcohol (7.1-5-7-7)Illegal Possession of Alcohol (7.1-5-7-7)Impairment of ID Number (35-43-7-4)Interference with Custody (35-42-3-4)Interfering with Law Enforcement Animal (35-46-3-11)	1 1 0 0	1 0	2	
Illegal Consumption of Alcohol (7.1-5-7-7)Illegal Possession of Alcohol (7.1-5-7-7)Impairment of ID Number (35-43-7-4)Interference with Custody (35-42-3-4)Interfering with Law Enforcement Animal (35-46-3-11)	1 0 0	0		0
Illegal Possession of Alcohol (7.1-5-7-7)Impairment of ID Number (35-43-7-4)Interference with Custody (35-42-3-4)Interfering with Law Enforcement Animal (35-46-3-11)	0 0	-		19
Impairment of ID Number (35-43-7-4)Interference with Custody (35-42-3-4)Interfering with Law Enforcement Animal (35-46-3-11)	0	0	2	2
Interference with Custody (35-42-3-4) Interfering with Law Enforcement Animal (35-46-3-11)	-	0	0	0
Interfering with Law Enforcement Animal (35-46-3-11)		0	0	0
	0	0	0	0
Invasion of Privacy (35-46-1-15.1)	0	0	0	0
Leaving Home w/o Permission of Parent, Guardian or	1	0	3	19
Custodian (Runaway) (31-37-2-2)	-	0	6	
Nitrous Oxide Distribution (35-46-6-3)	0	0	0	0
Obscene Performance (35-49-3-1)	0	0	0	0
Obstructing Medical Emergency (35-44-3-8.5)	0	0	0	0
Obstructing Traffic (35-42-2-4)	0	0	0	0
Official Misconduct (35-44.1-1-1)	0	0	0	0
Operating Vehicle While Intoxicated (9-30-5-2)	0	0	0	0
Operating Vehicle While Intoxicated (9-30-3-2) Operating Vehicle While Intoxicated/Cntrld Sub (9-30-5-1)	0	1	0	1
Operating Vehicle w/o License (9-24-18-1)	0	2	0	7
Operating Vehicle w/o Elective (7-24-16-1) Operating Vehicle w/o Proof of Financial (9-25-8-2)	0	0	0	0
Operating Vehicle w/o Registration/Plates (9-18-2-43)	0	0	0	0
Possession of Marijuana, Hash Oil, or Hashish (35-48-4-11)	1	2	5	27
Possession of Paraphernalia (35-48-4-8.3)	1	2	2	13
	0	0	0	0
Possession of Substance Represented to be a	0	0	0	0
Controlled Substance (35-48-4-4.6)	0	0	0	0
Possession, Purchase, Accepting Tobacco (35-46-1-10.5)	-	0 30		0
Probation Violation	0		29	209
Public Intoxication (7.1-5-1-3)		0	0	2
Receiving Unidentified Property (35-43-7-5)	0	0	0	0
Reckless Driving (9-21-8-52)	0	0	0	1
Refusal to Aid Officer (35-44-3-7)	0	0	0	0
Refusal to Identify Self (34-28-5-3.5)	0	0	0	0
Selling, Distributing, Exhibiting Obscene Material (35-49-3-1)	0	0	0	0
Synthetic Drug	0	1	0	1
Taking Deer/Turkey (14-22-6-1)	0	0	0	0
Tattooing a Minor (35-42-2-7)	0	0	0	0
Torture, Kill, Mutilate an Animal (35-46-3-12)	0	0	0	0
Unauthorized Possession of Prescription (35-48-4-14)	0	0	0	0
Unlawful Entry of Motor Vehicle (35-43-4-2.7)	0	0	1	6
Unlawful Gambling (35-45-5-2)	0	0	0	0
Unlawful Use of Railroad Right of Way (8-3-15-3)	0	0	0	0
Vending Machine Vandalism (35-43-4-7)	0	0	0	0
Violation of Compulsory School	0	1	1	4
Attendence Law (Truancy) (31-37-2-3)				
Violation Home Detention	0	0	1	0
Violation Suspended Commitment to DOC	0	1	2	6
Voyeurism (35-45-4-5)	0	0	0	0
Welfare Fraud (35-45-5-7)	0	0	0	0
Sub-Total	5	48	70	360

#### GRAND TOTAL NUMBER OF OFFENSES

146

Source: SAS - mnthadm4\_by\_offense.pgm

160

924

### Indiana Department of Correction Table 17 Number of Juvenile Offenders by Most Serious Offense Committed to the Indiana Department of Correction

### July 2015

MOST SERIOUS OFFENSE (Citation Code)	THE NUMBER OF JUVENILES				
	This Month		This Calendar Year		
LEVEL I	Female	Male	Female	Male	
Aggravated Battery (35-42-2-1.5)	0	0	0	1	
Arson (35-43-1-1)	0	0	1	3	
Battery (35-42-2-1)	1	1	7	10	
Battery by Bodily Waste (35-42-2-6)	0	0	0	0	
Burglary (35-43-2-1)	1	9	1	35	
Carjacking (35-42-5-2)	0	0	0	0	
Carrying Handgun w/o License (35-47-2-1)	0	3	0	12	
Changing, Altering, Removing, Obliterating ID	0	0	0	1	
of Handgun (35-47-2-18)		-			
Child Exploitation (35-42-4-4)	0	0	0	0	
Child in Possession of Handgun (35-47-10-5)	0	2	0	10	
Child Molesting (35-42-4-3)	0	3	0	13	
Child Seduction (35-42-4-7)	0	0	0	0	
Child Selling (35-46-1-4)	0	0	0	0	
Child Solicitation (35-42-4-6)	0	0	0	0	
Consumer Product Tampering (35-45-8-3)	0	0	0	0	
Criminal Confinement (35-42-3-3)	0	0	0	1	
Criminal Gang Intimidation (35-45-9-4)	0	0	0	0	
Criminal Deviate Conduct (35-42-4-2)	0	0	0	0	
Criminal Recklessness (35-42-2-2)	0	0	0	1	
Dealing in a Sawed-Off Shotgun (35-47-5-4.1)	0	0	0	0	
Distribution of a Destructive Device (IC 35-47.5-5-5)	0	0	0	0	
Domestic Battery (35-42-2-1.3)	0	0	0	0	
Driving While Intoxicated Resulting in Death (9-30-5-5) False, Altering Handgun License (35-47-2-22)	0	0 0	0	0	
False Application for Handgun (35-47-2-22)	0	0	0	0	
Feticide (35-42-1-6)	0	0	0	0	
Handgun, False Information (35-47-2-17)	0	1	0	1	
Incest (35-46-1-3)	0	0	0	0	
Interference with Custody (35-42-3-4)	0	0	0	0	
Interference with Custody (35-42-5-4)	0	0	0	0	
Involuntary Manslaughter (35-42-1-4)	0	0	0	0	
Kidnapping (35-42-3-2)	0	0	0	0	
Murder (35-42-1-1)	0	0	0	0	
Neglect of a Dependent (35-46-1-4)	0	0	0	0	
Operation of a Machine Gun/Hurling a Bomb (35-47-5-9)	0	0	0	0	
Overpass Mischief (35-42-2-5)	0	0	0	0	
Pointing a Firearm (35-47-4-3)	0	0	0	1	
Possession of Firearm on School Property (35-47-9-2)	0	0	0	0	
Possession of a Machine Gun or Bomb (35-47-5-9)	0	1	0	1	
Rape (35-42-4-1)	0	0	0	0	
Reckless Homicide (35-42-1-5)	0	0	0	0	
Resisting Law Enforcement (35-44-3-3)	0	0	0	0	
Robbery (35-42-5-1)	0	7	0	29	
	0			=-	

LEVEL I (Cont.)		THE NUMBER OF JUVENILES			
	This M	lonth	This Calend	lar Year	
	Female	Male	Female	Male	
Sell, Manufacture, Possess, Purchase Explosive (35-47-5-1)	0	0	0	0	
Sell, Transfer, HIV Blood (35-42-1-7)	0	0	0	0	
Selling, Transferring, Giving Handgun to Under 18 (35-47-2-7)	0	0	0	0	
Sexual Battery (35-42-4-8)	0	0	0	2	
Sexual Misconduct (35-44-1-5)	0	0	0	0	
Sexual Misconduct with a Minor (35-42-4-9)	0	0	0	0	
Stalking (35-45-10-5)	0	0	0	0	
Strangulation (35-42-2-9)	0	0	0	0	
Unlawful Delivery of Confiscated Firearm (35-47-3-4)	0	0	0	0	
Unlawful Use of Body Armor (35-47-5-13)	0	0	0	0	
Unlawful Use of Stun Gun (35-47-8-5)	0	0	0	0	
Vicarious Sexual Gratification (35-42-4-5)	0	0	0	0	
Voluntary Manslaughter (35-42-1-3)	0	0	0	0	
Sub-Tota	1 2	27	9	121	
LEVEL II	0		<u>^</u>		
Assisting a Criminal (35-44-3-2)	0	0	0	0	
Chinese Throwing Star (35-47-5-12)	0	0	0	0	
Criminal Gang Activity (35-45-9-3)	0	0	0	0	
Criminal Recklessness (35-42-2-2)	0	0	0	0	
Dealing Anabolic Steroid (16-42-19-27)	0	0	0	0	
Dealing in a Schedule I, II, or III Controlled	0	2	0	2	
Substance (35-48-4-2)	0	0	0		
Dealing in a Schedule IV Controlled Substance (35-48-4-3)	0	0	0	0	
Dealing in a Schedule V Controlled Substance (35-48-4-4)	0	0	0	0	
Dealing in a Substance Represented to be a	0	0	0	0	
Controlled Substance (35-48-4-4.5)	0	0	0		
Dealing in Cocaine or Narcotic Drug (35-48-4-1)	0	0	0	0	
Dealing in Marijuana, Hash Oil, or Hashish (35-48-4-10)	0	0	0	0	
Dealing Methamphetamine (35-48-4-1.1)	0	0	0	0	
Delivery of Weapon to Intoxicated Person (35-47-4-1)	0	0	0	0	
Escape/Failure to Return to Lawful Detention (35-44-3-5)	0	0	3	3	
Interference with Custody (35-42-3-4)	0	0	0	0	
Intimidation (35-45-2-1)	1	2	8	10	
Knife with Automatic Blade (35-47-5-2)	0	0	0	0	
Loan Sharking (35-45-7-2)	0	0	0	0	
Maintaining a Common Nuisance (35-48-4-13)	0	0	0	0	
Manufacture, Distribution, Possession of a Substance	0	0	0	0	
Represented to be a Controlled Substance (35-48-4-4.6)	0	0	0		
Neglect of a Dependent (35-46-1-4)	0	0	0	0	
Possession of a Controlled Substance (35-48-4-7)	0	1	1	2	
Possession of a Knife on School Property (35-47-5-2.5)	0	0	0		
Poss precursors w/intent to manufacture etc. (35-48-4-14.5)	0	0	0	0	
Promoting Prostitution (35-45-4-4)		-	0	0	
Purchase, Possession or Sale of Stun Gun (35-47-8-5)	0	0	0	0	
Resisting Law Enforcement (35-44-3-3)	0	0	<u> </u>	7	
Rioting with a Deadly Weapon (35-45-1-2)		-	-		
Sale, Possession, Use of Legend Drug (16-42-19-27)	0	0	0	0	
Sexual Misconduct with a Minor (35-42-4-9)	0	0	0	0	
Stalking (35-45-10-5)	0	0	0	0	
Trafficking with an Inmate (35-44-3-9)	0	0	0	$\frac{0}{0}$	
Use of Stun Gun in Commission of a Crime (35-47-8-5)	-	-		Ű	
Sub-Tota	l 1	5	13	26	

	THE NUMBER OF JUVENILES					
	This M	onth	This Calendar Year			
LEVEL III	Female	Male	Female	Male		
Accident/Failure to Stop (9-26-1-8)	0	0	0	0		
Accident, Property Damage with Injury (9-26-1-8)	0	0	0	0		
Altering or Damaging Computer (35-43-1-4)	0	0	0	0		
Auto Theft, Receiving Stolen Parts (35-43-4-2.5)	0	1	1	11		
Battery (35-42-2-1)	1	10	21	31		
Beastiality	0	0	0	0		
Bribery (35-44-1-1)	0	0	0	0		
Burglary (35-43-2-1)	0	0	0	9		
Check Deception (35-43-5-5)	0	0	0	0		
Check Fraud (35-43-5-12)	0	0	0	0		
Child Exploitation (35-42-4-4)	0	0	0	0		
Controlled Substance Registration (35-48-4-14)	0	0	0	0		
Conversion (35-43-4-3)	0	0	2	12		
Criminal Mischief (35-43-1-2)	0	0	0	10		
Criminal Recklessness (35-42-2-2)	0	0	0	0		
Criminal Trespass (35-43-2-2)	0	0	1	5		
Dealing in Altered Property (35-43-4-2.3)	0	0	2	0		
Dealing in Marijuana, Hash Oil, or Hashish (35-48-4-10)	0	1	0	2		
Dealing in Paraphernalia (35-48-4-8.5)	0	0	0	0		
Distribution of Material Harmful to Minor (35-49-3-3)	0	0	0	0		
Escape/Failure to Return to Lawful Detention (35-44-3-5)	0	3	3	14		
Failure to Appear (35-44-3-6)	0	0	0	0		
False Reporting (35-44-2-2)	0	0	0	1		
Forgery (35-43-5-2)	0	0	0	0		
Fraud (35-43-5-4)	0	1	0	3		
Fraud on Financial Institution (35-45-5-8)	0	0	0	0		
Home Improvement Fraud (35-43-6-13)	0	0	0	0		
Identity Deception (35-43-5-3.5)	0	1	0	1		
Interference with Custody (35-42-3-4)	0	0	0	0		
Interference with Reporting Crime (35-45-2-5)	0	0	0	0		
Invasion of Privacy (35-46-1-15.1)	0	0	0	0		
Manufacture of Paraphernalia (35-48-4-8.1)	0	0	0	0		
Nonsupport of Child (35-46-1-5)	0	0	0	0		
Nonsupport of Spouse (35-46-1-6)	0	0	0	0		
Obscene Performance (35-49-3-1)	0	0	0	0		
Obstructing Fireman (35-44-3-8)	0	0	0	0		
Obstructing Traffic (35-42-2-4)	0	0	0	0		
Obstruction of Justice (35-44-3-4)	0	0	0	0		
Operating Vehicle After Lifetime Forfeiture (9-30-10-17)	0	0	0	0		
Operating Vehicle While Intoxicated (9-30-5-4)	0	0	0	0		
Operating Vehicle While Intoxicated with Prior (9-30-5-3)	0	0	0	0		
	-					

#### THE NUMBER OF JUVENILES

LEVEL III (Cont.)	ТН	THE NUMBER OF JUVENILES				
	This M	onth	This Calendar Year			
	Female	Male	Female	Male		
Patronizing a Prostitute (35-45-4-3)	0	0	0	0		
Perjury (35-44-2-1)	0	0	0	0		
Possession of Cocaine or Narcotic Drug (35-48-4-6)	0	0	0	0		
Possession of Marijuana, Hash Oil, or Hashish (35-48-4-11)	0	0	0	0		
Possession of Methamphetamine (35-48-4-6.1)	0	0	0	0		
Possession of Paraphernalia (35-48-4-8.3)	0	0	0	0		
Possession/Use of Legend Drug (16-42-19-13)	0	0	0	0		
Possession of a Syringe (16-42-19-18)	0	0	0	0		
Professional Gambling (35-45-5-3)	0	0	0	0		
Profiting from Adoption (35-46-1-9)	0	0	0	0		
Promoting Professional Gambling (35-45-5-4)	0	0	0	0		
Promoting Prostitution (35-45-4-4)	0	0	0	0		
Prostitution (35-45-4-2)	0	0	0	0		
Public Indecency (35-45-4-1)	0	0	0	0		
Public Nudity (35-45-4-1.5)	0	0	0	0		
Railroad Mischief (35-42-2-5.5)	0	0	0	0		
Receiving Stolen Property (35-43-4-2)	0	0	1	2		
Residential Entry (35-43-2-1.5)	0	0	0	5		
Resisting Law Enforcement (35-44-3-3)	2	1	3	13		
Rioting (35-45-1-2)	0	0	0	0		
Sale, Possession, Use of Legend Drug (16-42-19-27)	0	0	0	0		
Selling, Distributing, Exhibiting Obscene Material (35-49-3-1)	0	0	0	0		
Stalking (35-45-10-5)	0	0	0	0		
Theft (35-43-4-2)	2	4	4	35		
Torture or Mutilation of Animal (35-46-3-12)	0	0	0			
Trafficking with an Inmate (35-44-3-9)	0	0	0	0		
Unauth Entry/Vehicle (35-43-4-2.7)	0	0	0	0		
	-					
Unauthorized Possession of Prescription Form (35-48-4-14)	0	0	0	0		
Voyeurism (35-45-4-5)	0	0 0	0	0		
Welfare Fraud (35-43-5-7)	-	-	-	Ű		
Sub-Tot	al 5	22	38	155		
LEVEL IV						
Absence From Home Detention (35-38-2.5-10)	0	0	0	0		
Accident/Failure to Stop (9-26-1-8)	0	0	0	0		
Assisting a Criminal (35-44-3-2)	0	0	0	0		
BEATS VERTEBR ANIMAL (35-46-3-12)	0	0	0	1		
Check Deception (35-43-5-5)	0	0	0	0		
Common Nuisance (35-48-4-13)	0	0	0	0		
Computer Trespassing (35-43-2-3)	0	0	0	0		
Counterfeiting a Driver's License (9-24-18-7)	0	0	0	0		
Counterfeiting Auto Registration (9-18-2-42)	0	0	0	0		
Curfew Violation (31-37-2-5)	0	0	0	0		
Deception (35-43-5-3)	0	0	0	0		
Disorderly Conduct (35-45-1-3)	0	1	4	4		
Dissemination of Material Harmful to Minor (35-49-3-3)	0	0	0	<u>4</u> 0		
Dissemination of Material Hammun to Minor (33-49-3-3) Driving with Suspended License (9-24-19-2)	0	0	0	0		
Exploitation of Dependent/Endangered Adult (35-46-1-12)	0	0	0	0		
Failure to Appear (35-44-3-6)	0	0	0	0		
Failure to Disclose Recruitment (35-46-4-4)	0	0	0	0		

False Informing (35-44-2-2)

Flag Desecration (35-45-1-4)

False Auto Registration (9-18-2-44)

Failure to Disclose Recruitment (35-46-4-4)

Failure to Respond to Summons (35-44-3-6.5)

(27.4) LEVEL IV (Cont.)	(27.4) THE NUMBER OF JUVENILES			
	This M		This Calendar Year	
	Female	Male	Female	Male
Glue Sniffing (35-46-6-2)	0	0	0	0
Habitual Disobedience of Parent, Guardian, or	0	0	0	0
Custodian (Incorrigible) (31-37-2-4)	0	0	0	0
Harassment (35-45-2-2)	0	0	0	0
Home Improvement Fraud (35-43-6-12)	0	0	0	0
Illegal Consumption of Alcohol (7.1-5-7-7)	0	0	0	0
Illegal Possession of Alcohol (7.1-5-7-7)	0	0	0	0
Impairment of ID Number (35-43-7-4)	0	0	0	0
Interference with Custody (35-42-3-4)	0	0	0	0
Interfering with Law Enforcement Animal (35-46-3-11)	0	0	0	0
	_	-		
Invasion of Privacy (35-46-1-15.1)	0	0	0	0
Leaving Home w/o Permission of Parent, Guardian or $C_{1}$ (21, 27, 2, 2)	0	0	0	0
Custodian (Runaway) (31-37-2-2)	0	0	0	
Nitrous Oxide Distribution (35-46-6-3)	0	0	0	0
Obscene Performance (35-49-3-1)	0	0	0	0
Obstructing Medical Emergency (35-44-3-8.5)	0	0	0	0
Obstructing Traffic (35-42-2-4)	0	0	0	0
Operating Vehicle While Intoxicated (9-30-5-2)	0	0	0	0
Operating Vehicle While Intoxicated/Cntrld Sub (9-30-5-1)	0	0	0	0
Operating Vehicle w/o License (9-24-18-1)	0	0	0	0
Operating Vehicle w/o Proof of Financial (9-25-8-2)	0	0	0	0
Operating Vehicle w/o Registration/Plates (9-18-2-43)	0	0	0	0
Possession of Marijuana, Hash Oil, or Hashish (35-48-4-11)	0	0	4	8
Possession of Paraphernalia (35-48-4-8.3)	0	2	0	3
Possession of Substance Represented to be a	0	0	0	0
Controlled Substance (35-48-4-4.6)				
Possession, Purchase, Accepting Tobacco (35-46-1-10.5)	0	0	0	0
Probation Violation	0	0	1	0
Public Intoxication (7.1-5-1-3)	0	0	0	0
Receiving Unidentified Property (35-43-7-5)	0	0	0	0
Reckless Driving (9-21-8-52)	0	0	0	0
Refusal to Aid Officer (35-44-3-7)	0	0	0	0
Refusal to Identify Self (34-28-5-3.5)	0	0	0	0
Selling, Distributing, Exhibiting Obscene Material (35-49-3-1)	0	0	0	0
Synthetic Drug	0	1	0	1
Torture, Kill, Mutilate an Animal (35-46-3-12)	0	0	0	0
Unauthorized Possession of Prescription (35-48-4-14)	0	0	0	0
Unlawful Entry of Motor Vehicle (35-43-4-2.7)	0	0	0	1
Unlawful Gambling (35-45-5-2)	0	0	0	0
Unlawful Use of Railroad Right of Way (8-3-15-3)	0	0	0	0
Vending Machine Vandalism (35-43-4-7)	0	0	0	0
Violation of Compulsory School	0	0	0	1
Attendance Law (Truancy) (31-37-2-3)				
Violation Home Detention	0	0	0	0
Violation Suspended Commitment to DOC	0	0	0	0
Voyeurism (35-45-4-5)	0	0	0	0
Welfare Fraud (35-45-5-7)	0	0	0	0
		-	0	0
NO SENTENCE DATA	0	0	U	0

(27.4)

#### GRAND TOTAL NUMBER OF JUVENILES

8

58

Source: SAS - mnthadm4.mso

323

69

### Indiana Department of Correction Table 18 Juvenile Female New Commitments

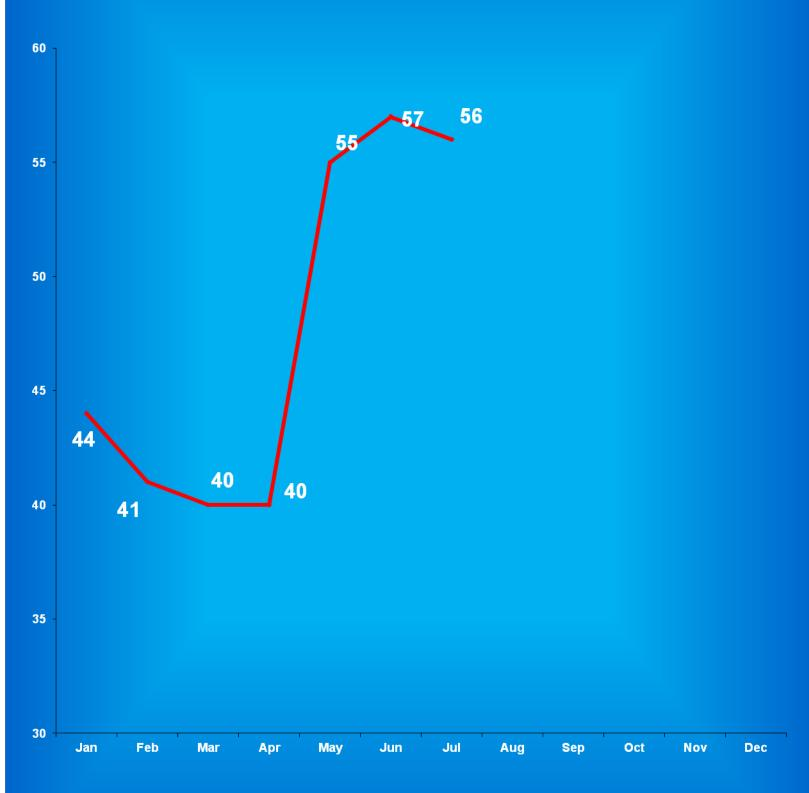
<u>Month</u> January	<u>2011</u> 15	<u>2012</u> 10	<u>2013</u> 18	<u><b>2014</b></u> 10	<u>2015</u> 3
February	15	13	13	9	8
March	18	15	11	7	4
April	10	12	13	15	10
May	9	14	13	11	12
June	23	9	13	8	6
July	10	12	20	14	5
August	11	16	23	10	
September	5	8	6	5	
October	12	18	10	8	
November	14	7	5	5	
December	<u>9</u>	<u>7</u>	<u>12</u>	<u>13</u>	
TOTALS	151	141	157	115	48

Source:

SAS - mnthadm4.pgm

# Indiana Department of Correction Graph G

Average Daily Juvenile Female Offender Populations Calendar Year 2015



### Indiana Department of Correction Table 19 Juvenile Male New Commitments

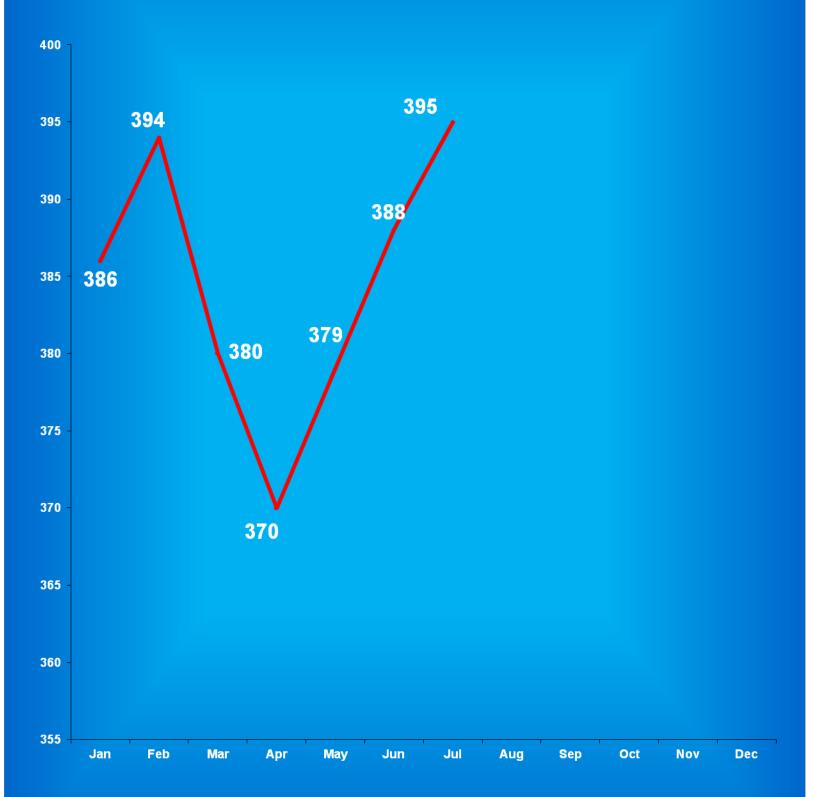
<u>Month</u> January	<u>2011</u> 69	<u>2012</u> 63	<u>2013</u> 76	<u>2014</u> 58	<u>2015</u> 35
February	62	71	45	46	26
March	90	75	82	30	32
April	72	56	47	53	43
May	64	69	74	47	37
June	64	77	45	55	41
July	71	48	68	46	50
August	94	90	44	42	
September	58	66	31	43	
October	65	85	74	48	
November	81	47	59	40	
December	<u>52</u>	<u>44</u>	<u>40</u>	<u>40</u>	
TOTALS	842	791	685	548	264

Source:

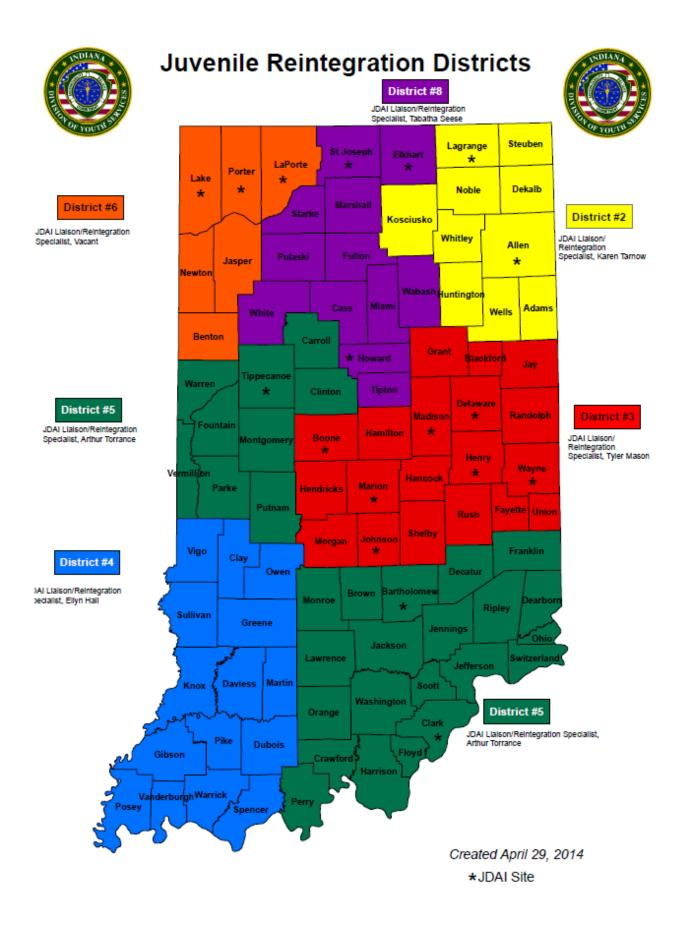
SAS - mnthadm4.pgm

# Indiana Department of Correction Graph H

Average Daily Juvenile Male Offender Populations Calendar Year 2015



(31)



### Indiana Department of Correction Table 20 Juvenile Parole Caseload on August 01, 2015

	Indiana Parolees		Other Jurisdiction
	Juvenile	Juvenile	Juvenile Juvenile
<b>Juvenile Reintergration Districts</b>	<u>Male</u>	<b>Female</b>	<u>Male Female Total</u>
Interstate Compact (RD0)*	1	0	8 0 9
			District Supervision Breakdown as
			<u>follows:</u>
Juv Reintergration District 2	14	0	0 0 14
Juv Reintergration District 3	13	1	2 0 16
Juv Reintergration District 4	10	1	2 0 <i>13</i>
Juv Reintergration District 5	2	0	2 0 4
Juv Reintergration District 6	1	0	2 0 <b>3</b>
Juv Reintergration District 8	9	2	0 0 11
Total	50	4	8 0 62

#### Total Juvenile Parole Population on the First Day of Each Month

	Indian	Indiana Parolees		)ther Ju	risdiction	
	Juvenile	Juvenile	J	uvenile	Juvenile	
<u>Calendar Year 2015</u>	Male	<b>Female</b>		<u>Male</u>	<b>Female</b>	<u>Total</u>
January	39	3		4	1	47
February	42	5		2	0	50
March	39	5		6	0	50
April	49	8		4	0	61
May	56	8		4	0	68
June	54	6		4	0	64
July	47	6		4	0	57
August	50	4		8	0	62

\* Includes Indiana parolees who are serving their parole in another state, as well as offenders from other States being supervised in Indiana (Interstate Compact)

Sources: Juvenile Services Parole Division SAS - juvparl2.pgm Indiana Department of Correction Indiana Government Center South, Room E334 302 W. Washington Street Indianapolis, IN 46204

> Prepared by: Josh Spear, Research Analyst (317) 234-4417 jspear2@idoc.IN.gov

This report and previous reports may be found at:

http://www.in.gov/idoc/2376.htm





The Indiana Department of Correction advances public safety and successful re-entry through dynamic supervision, programming, and partnerships.