Indiana Department of Correction

Division of Research & Technology





Offender Population Statistical Report
- March 2016 -

Bruce Lemmon, Commissioner

Indiana Department of Correction Indiana Government Center South, Room E334 302 W. Washington Street Indianapolis, IN 46204

Prepared by:
Josh Spear, Research Analyst
(317) 234-4417
jspear2@idoc.in.gov

This report and previous reports may be found at:

http://www.in.gov/idoc/2376.htm



Definitions

For the purpose of this report, the following definitions apply:

<u>Admission</u> – The means by which an offender enters the custody or jurisdiction of the Indiana Department of Correction. For this report, with the exception of the return of an escapee, this does not include a return from a temporary absence.

<u>Average Daily Population</u> – The sum of the daily beginning counts for a month, divided by that month's number of daily beginning counts.

<u>Beginning Count</u> – The number of offenders physically present at the beginning of the day (ie, 0000:01 hours). <u>Class A Felony</u> – An offense whereby a person convicted of this felony shall be imprisoned for a fixed term of thirty years, with not more than twenty years added for aggravating circumstances, or not more than ten years subtracted for mitigating circumstances.

<u>Class B Felony</u> – An offense whereby a person convicted of this felony shall be imprisoned for a fixed term of ten years, with not more than ten years added for aggravating circumstances, or not more than four years subtracted for mitigating circumstances.

<u>Class C Felony</u> – An offense whereby a person convicted of this felony shall be imprisoned for a fixed term of four years, with not more than four years added for aggravating circumstances, or not more than two years subtracted for mitigating circumstances.

<u>Class D Felony</u> – An offense whereby a person convicted of this felony shall be imprisoned for a fixed term of one and one-half years, with not more than one and one-half years added for aggravating circumstances, or not more than one year subtracted for mitigating circumstances.

<u>Class 1 Felony</u> – An offense whereby a person convicted of this felony shall be imprisoned with a sentence range of 20-40 years, with not more than twenty years added as a habitual offender enhancement.

<u>Class 2 Felony</u> – An offense whereby a person convicted of this felony shall be imprisoned with a sentence range of 10-30 years, with not more than twenty years added as a habitual offender enhancement.

<u>Class 3 Felony</u> – An offense whereby a person convicted of this felony shall be imprisoned with a sentence range of 3-16 years, with not more than twenty years added as a habitual offender enhancement.

<u>Class 4 Felony</u> – An offense whereby a person convicted of this felony shall be imprisoned with a sentence range of 2-12 years, with not more than twenty years added as a habitual offender enhancement.

<u>Class 5 Felony</u> – An offense whereby a person convicted of this felony shall be imprisoned with a sentence range of 1-6 years, with not more than six years added as a habitual offender enhancement.

<u>Class 6 Felony</u> – An offense whereby a person convicted of this felony shall be imprisoned with a sentence range of 0.5-2.5 years, with not more than six years added as a habitual offender enhancement.

<u>Contracted Beds</u> - Those offenders who have been committed to the Indiana Department of Correction, but are housed in a local work release facility under contract of a 3rd party provider.

<u>County Jail "Back-ups" (Jail Bed Count)</u> – Those offenders who have been committed to the Indiana Department of Correction, but are housed in a county jail until they can be transferred to a Department of Correction intake facility. The county receives \$35.00 per day, per offender, to house these offenders.

Ending Count – The number of offenders physically present at the end of the day (ie, 2400:00 hours).

Felon – A person convicted in any jurisdiction who might have been imprisoned for more than one year.

<u>Murder</u> - An offense whereby a person convicted of this felony shall be imprisoned for a fixed term of fifty-five years, with not more than ten years added for aggravating circumstances, or not more than ten years subtracted for mitigating circumstances.

Definitions Continued

<u>Operational Capacity</u> – The total bed capacity of the facility. The capacity of a facility is the number of beds authorized for safe and efficient operation of the facility.

<u>Pre-Dispositional</u> – An individual ordered by the Court to the Indiana Department of Correction for evaluation prior to sentencing.

<u>Release</u> – The means by which an offender leaves the custody or jurisdiction of the Indiana Department of Correction. For this report, with the exception of an escape, this does not include a temporary absence.

<u>Safekeeper</u> – An individual whom the Court has determined to be in imminent danger of serious bodily injury or death, or who represents a substantial threat to the safety of others, and whom the Court has ordered to the Indiana Department of Correction for custody and security control.

<u>Maximum Level Facilities</u> – Maximum security facilities have very restrictive security measures and housing is celled space.

<u>Medium Level Facilities</u> – Medium security facilities have moderate degree of security measures and housing consists of dormitories and celled space.

<u>Minimum Level Facilities</u> – Minimum Security Facilities have the least restrictive security measures and housing is dormitory style. Also included as minimum security are work release program offenders who leave the facility for outside employment but return nightly.

<u>Intake Facilities</u> – Intake facilities are designated to receive newly committed adult offenders. During the intake process each offender is evaluated through interviews, reports and diagnostic tests. This evaluation forms the basis of the offenders' facility and program assignment.

<u>Secure Housing Units</u> – Denotes maximum control with the most restrictive security measures in place. **Vacancy** – The number of beds available for assignment.

<u>Juvenile Diagnostic/Walkthrough</u> – A Juvenile court can order a youth to the Department of Correction to be temporarily committed for not more than 14 days (excluding Saturdays, Sundays and Legal holidays) for the purpose of an evaluation. The youth must be adjudicated delinquent and the order has to be prior to disposition. The department will send a report to the court of the written findings.

Indiana Department of Correction Population Summary

- There were 24,320 adult male offenders (including 461 county jail "back-ups" and 105 in contracted beds) on April 1, 2016.

 This population is 6% below operational bed capacity for general population.
- ➤ There were 2,562 adult female offenders (including 73 county jail "back-ups" and 54 in contracted beds) on April 1, 2016.

 This population is 10% below the operational bed capacity.
- ➤ There were 408 juvenile male offenders in the Department's facilities on April 1, 2016. This population is 43% below the operational bed capacity.
- ➤ There were 44 juvenile female offenders in the Department's facilities on April 1, 2016. This population is 73% below the operational bed capacity.
- ➤ There were 8,121 adult males on parole in Indiana (7,599 Indiana parolees and 522 other jurisdiction parolees) on April 1, 2016.
- ➤ There were 976 adult females on parole in Indiana (906 Indiana parolees and 70 other jurisdiction parolees) on April 1, 2016.
- ➤ There were 1,122 adults admitted to IDOC (963 male and 159 female) and 1,267 adults released from IDOC (1,060 male and 207 female) in March 2016.
- ➤ There were 87 juveniles admitted to IDOC (74 male and 13 female) and 71 juveniles released from IDOC (54 male and 17 female) in March 2016.

Indiana Department of Correction Human Resource Report

March 31, 2016

ADULT FACILITIES

| | Total | Custody | Non- | Vacanies | Hires - | Retired - | Inter-A | Agency | Co | ontract/Ven | dor |
|--|--------|---------|---------|----------|---------|------------|---------|--------|---------|-------------|-----------|
| Facility | Staff* | Staff | Custody | vacames | Rehires | Terminated | In | Out | Aramark | Health | Education |
| Branchville Correctional Facility | 259 | 187 | 72 | 13 | 1 | 4 | 0 | 0 | 10 | 38 | 6 |
| Chain O'Lakes Correctional Facility | 27 | 18 | 9 | 5 | 0 | 0 | 1 | 1 | 5 | 2 | 0 |
| Correctional Industrial Facility | 311 | 249 | 62 | 58 | 12 | 9 | 3 | 0 | 15 | 31 | 9 |
| Edinburgh Correctional Facility | 66 | 52 | 14 | 2 | 4 | 2 | 0 | 0 | 4 | 3 | 0 |
| Henryville Correctional Facility | 37 | 31 | 6 | 3 | 0 | 0 | 0 | 0 | 4 | 2 | 0 |
| Indiana State Prison/Lakeside | 485 | 381 | 104 | 88 | 0 | 12 | 1 | 0 | 24 | 72 | 4 |
| Indiana Women's Prison | 163 | 115 | 48 | 28 | 9 | 8 | 1 | 0 | 6 | 27 | 3 |
| Indianapolis Re-Entry Educational Fac. | 100 | 69 | 31 | 26 | 1 | 2 | 0 | 0 | 5 | 8 | 4 |
| Madison Correctional Facility | 147 | 102 | 45 | 9 | 4 | 2 | 0 | 0 | 8 | 38 | 5 |
| Miami Correctional Facility | 468 | 365 | 103 | 89 | 0 | 16 | 1 | 0 | 34 | 48 | 15 |
| New Castle Correctional Facility** | 485 | 350 | 192 | 64 | 0 | 0 | 0 | 0 | 32 | 85 | 0 |
| Pendleton Correctional Facility | 456 | 345 | 111 | 71 | 5 | 8 | 0 | 0 | 22 | 54 | 3 |
| Plainfield Correctional Facility | 337 | 256 | 81 | 55 | 15 | 10 | 0 | 0 | 25 | 58 | 11 |
| Putnamville Correctional Facility | 489 | 368 | 121 | 37 | 12 | 11 | 1 | 0 | 22 | 53 | 11 |
| Reception-Diagnostic Center | 211 | 163 | 48 | 30 | 0 | 1 | 0 | 0 | 8 | 37 | 0 |
| Rockville Correctional Facility | 239 | 169 | 70 | 29 | 0 | 4 | 0 | 0 | 11 | 39 | 7 |
| South Bend Comm. Re-Entry Center | 35 | 26 | 9 | 4 | 5 | 5 | 4 | 4 | 4 | 2 | 0 |
| Heritage Trail DOC Staff | 15 | 0 | 0 | 3 | 0 | 0 | 0 | 0 | 0 | 0 | 0 |
| Heirtage Trail GEO Staff** | 144 | 96 | 42 | 26 | 0 | 0 | 0 | 0 | 7 | 11 | 0 |
| Wabash Valley Correctional Facility | 598 | 476 | 122 | 53 | 0 | 6 | 1 | 0 | 40 | 68 | 9 |
| Westville Correctional Facility | 651 | 492 | 159 | 121 | 16 | 15 | 0 | 0 | 44 | 78 | 13 |
| Total | 5,723 | 4,310 | 1,449 | 814 | 84 | 115 | 13 | 5 | 330 | 754 | 100 |

JUVENILE FACILITIES

| | | Total | Custody | Non- | Vacanies | Hires - | Retired - | Inter- | Agency | Co | ontract/Ven | dor |
|--------------------------------|-------|--------|---------|---------|----------|---------|------------|--------|--------|---------|-------------|-----------|
| Facility | | Staff* | Staff | Custody | vacames | Rehires | Terminated | In | Out | Aramark | Health | Education |
| Camp Summit | | 47 | 29 | 18 | 14 | 1 | 0 | 0 | 0 | 3 | 2 | 3 |
| Logansport Intake/North Centra | al | 160 | 87 | 73 | 23 | 1 | 2 | 0 | 0 | 8 | 7 | 0 |
| Madison Juvenile Correctional | | 76 | 59 | 17 | 23 | 4 | 2 | 0 | 0 | 4 | 0 | 12 |
| Pendleton Juvenile Correctiona | 1 | 254 | 183 | 71 | 40 | 10 | 11 | 2 | 0 | 11 | 24 | 4 |
| | Total | 537 | 358 | 179 | 100 | 16 | 15 | 2 | 0 | 26 | 33 | 19 |
| | | | | | | | | | | | | |
| Central Office*** | Total | 485 | 166 | 319 | 73 | 0 | 0 | 0 | 0 | 0 | 0 | 2 |
| | | | | | | | | | | | | |
| STATE EMPLOYEE TO | ΓAL | 6,116 | 4,388 | 1,713 | 897 | 100 | 130 | 15 | 5 | 0 | 0 | 0 |
| CONTRACT EMPLOYEE T | OTAL | 1,893 | 446 | 1,498 | 90 | 0 | 0 | 0 | 0 | 356 | 787 | 121 |
| GRAND TOTAL | | 8,009 | 4,834 | 3,211 | 987 | 100 | 130 | 15 | 5 | 356 | 787 | 121 |

^{*} Total Active Staff does not include those on disability, suspension, or leave with pay.

 $Note: Total\ staff,\ custody\ staff,\ non-custody\ staff,\ and\ vacancy\ data\ are\ as\ of\ the\ end\ of\ the\ month.$

Hires and re-hires, retirements and terminations, intra-agency transfer in and transfer out are the total number of actions for the month.

Source: DOC Human Resource

^{**} New Castle Correctional Facility and Heritage Trail are privately contracted institutions. Their hire/rehire and termination/reitre data is not provided to DOC.

^{***} Includes Technology Services Division, PEN Products, Staff Development and Training, and the Parole Division (counted as Custody Staff)



Offender Statistics



Indiana Department of Correction Table 1 Offender Population & Vacancy Numbers, by Facility Security Level April 1, 2016

| | Minimu | m Security . | - Adult MAI | LE | | | |
|----------------------------|------------|-----------------|-----------------------|----------------------|-------------------------|------|------|
| | | March Ending | General Population | Programs & Treatment | Segregation & Infirmary | Down | Held |
| | | Count | Vacancies | Vacancies | Vacancies | Beds | Beds |
| Chain O'Lakes | | 122 | 11 | 0 | 0 | 0 | 0 |
| Edinburgh | | 267 | 53 | 0 | 0 | 0 | 0 |
| Henryville | | 149 | 18 | 0 | 0 | 0 | 1 |
| Miami - MCA | | 180 | 24 | 0 | 0 | 0 | 0 |
| New Castle - NCA | | 199 | 3 | 0 | 0 | 0 | 2 |
| Pendleton - IRO | | 206 | 11 | 0 | 0 | 1 | 2 |
| Westville - WCA | | 363 | 10 | 0 | 0 | 2 | 4 |
| Wabash Valley - WVA | | 123 | 73 | 0 | 0 | 0 | 2 |
| Indianapolis Re-Entry | | 299 | 97 | 20 | 0 | 4 | 0 |
| | Total | 1,908 | 300 | 20 | 0 | 7 | 11 |
| | Re-Entry & | Work Rele | ase - Adult I | MALE | | | |
| Bartholomew Co. Re-Entry | | 11 | 14 | 0 | 0 | 0 | 0 |
| Chain O'Lakes Re-Entry | | 3 | 0 | 0 | 0 | 0 | 0 |
| Clark Co. Re-Entry | | 9 | 16 | 0 | 0 | 0 | 0 |
| Duvall Center Re-Entry | | 40 | 10 | 0 | 0 | 0 | 0 |
| Elkhart Co. Re-Entry | | 0 | 20 | 0 | 0 | 0 | 0 |
| Lake Co. Re-Entry | | 2 | 18 | 0 | 0 | 0 | 0 |
| South Bend Re-Entry | | 157 | 10 | 4 | 0 | 0 | 1 |
| Tippecanoe County Re-Entry | | 4 | 16 | 0 | 0 | 0 | 0 |
| VOA/Hope Hall Re-Entry | | 17 | 13 | 0 | 0 | 0 | 0 |
| Starke Co. PI - TC | | 22 | N/A | 26 | 0 | 0 | 0 |
| | Total | 265 | 117 | 30 | 0 | 0 | 1 |

| Table 1 (Cont.) | | a | | | | | |
|--------------------------------|---------------|----------------------------------|---|--------------------------------------|---|----------------------|-------------------|
| | Mediun | n Security - | Adult MAL | E | | | |
| Branchville | | March Ending Count 1211 | General Population Vacancies 206 | Programs & Treatment Vacancies | Segregation & Infirmary Vacancies | Down Beds | Held Beds |
| Correctional Industrial | | 1408 | 25 | 5 | 2 | 0 | 9 |
| Indiana State Prison ISO | | 258 | 124 | 0 | 0 | 3 | 0 |
| Plainfield | | 1655 | 29 | 0 | 12 | 0 | 0 |
| Putnamville | | 2177 | 165 | 3 | 3 | 156 | 0 |
| Heritage Trail | | 860 | 6 | 0 | 0 | 0 | 2 |
| Westville | | 2483 | 92 | 41 | 60 | 214 | 51 |
| New Castle | | 2400 | 1 | 0 | 18 | 0 | 12 |
| | Total | 12,452 | 648 | 111 | 100 | 373 | 75 |
| | Maximu | m Security | - Adult MAl | LE | | | |
| | | March | General | Programs & | Segregation & | | |
| | | | | _ | | D | 11.13 |
| | | Ending | Population | Treatment | Infirmary Vacancies | Down | Held |
| Minmi | | Count | Vacancies | Vacancies | Vacancies | Beds | Beds |
| Miami Ladiona State Paige a | | 2874 | 87 | 5 17 | 5 | 2 | 11 16 |
| Indiana State Prison | | 1940 | 41 | 17 | 47 | 6 | 16 |
| Pendleton | | 1276 | 0 | 1 | 56 | 7 | 13 |
| Pendleton Treatment Unit | | 199 | N/A | 70 | 0 | 26 | 3 |
| ISR Secure Housing Unit | | 52 | N/A | 0 | 17 | 0 | 0 |
| Reception Diag. Center | | 418 | 224 | 0 | 0 | 51 | 2 |
| New Castle Annex | | 455 | 6 | 12 | 9 | 4 | 0 |
| New Castle Mental Health | | 119 | N/A | 8 | 0 | 0 | 1 |
| WCU Secure Housing Unit | | 108 1646 | N/A 46 | 0 64 | 1 9 | 1 4 | 0 15 |
| Wabash Valley | | 1646 | N/A | 0 | 9 65 | 4 | 0 |
| WVS Secure Housing Unit | Total | 9,234 | 404 | 177 | 209 | 105 | 61 |
| | Minumum Secur | rity & Re-E | ntry - Adult | FEMALE | | | |
| | | March | General | Programs & | Segregation & | | |
| | | Ending | Population | Treatment | Infirmary | Down | Held |
| | | Count | Vacancies | Vacancies | Vacancies | Beds | Beds |
| Madison | | 532 | 130 | 0 | 0 | 0 | 0 |
| Brandon Hall Re-Entry | | 17 | 10 | 0 | 0 | 0 | 0 |
| Crane House | | 23 | 2 | 0 | 0 | 0 | 0 |
| Elkhart Co. Re-Entry | | 0 | 0 | 0 | 0 | 0 | 0 |
| Jefferson Co. Re-Entry | | 38 | 20 | 0 | 0 | 0 | 0 |
| Theodora House | | 6 | 2 | 0 | 0 | 0 | 0 |
| VOA/Evansville/Female | | 8 | 12 | 0 | 0 | 0 | 0 |
| | Total | 624 | 176 | 0 | 0 | 0 | 0 |
| | Medium | Security - A | dult FEMA | LE | | | |
| Rockville | | <u>946</u> | <u>16</u> | <u>8</u> | <u>11</u> | <u>0</u> | <u>0</u> |
| | Total | 946 | 16 | 8 | 11 | 0 | 0 |
| | Maximum | Security - | Adult FEMA | ALE | | | |
| Women's Prison | | 631 | 1 | 13 | 3 | 0 | 1 |
| Rockville Intake | Total | 288 919 | 100 101 | $\frac{0}{13}$ | $\frac{0}{3}$ | <u>0</u> 0 | $\frac{0}{1}$ |
| | J | AIL BED C | OUNT | | | | |
| Allows | | | | NI/A | 37/4 | NT/4 | NT/4 |
| Adult Male Adult Female | | 461 <u>73</u> | N/A <u>N/A</u> | N/A <u>N/A</u> | N/A <u>N/A</u> | N/A <u>N/A</u> | N/A <u>N/A</u> |
| . Iddit I cilimic | Total | 534 | 11/13 | 17/13 | 17/11 | 11/13 | <u> </u> |
| | 1 Otal | JJ4 | | | | | |

JUVENILE OFFENDERS

| Juvenile Male | | | | | | |
|--|--------|------------|------------|---------------|------|-----------|
| | March | General | Programs & | Segregation & | | |
| | Ending | Population | Treatment | Infirmary | Down | Held |
| | Count | Vacancies | Vacancies | Vacancies | Beds | Beds |
| Camp Summit | 71 | 19 | 0 | 1 | 0 | 0 |
| Logansport Juvenile Intake/Diagnostic Facility | 28 | 56 | 0 | 8 | 0 | 0 |
| North Central Juvenile Correctional Facility | 124 | 68 | 0 | 0 | 0 | 0 |
| Pendleton Juvenile Correctional Facility | 185 | <u>169</u> | <u>0</u> | <u>16</u> | 0 | <u>14</u> |
| Total | 408 | 312 | 0 | 25 | 0 | 14 |
| Juvenile Female | | | | | | |
| Madison Juvenile Correctional Facility | 44 | 118 | 0 | 10 | 0 | 0 |
| | TOTAL | LS | | | | |

| | March Ending Count | General Population Vacancies | Programs & Treatment Vacancies | Segregation & Infirmary Vacancies | Down Beds | Held Beds |
|--|--------------------------|------------------------------------|--------------------------------------|---|--------------|--------------|
| GRAND TOTAL FOR ALL ADULT MALES (Includes Jail Bed Count and Contracted Beds) | 24,320 | 1,469 | 338 | 309 | 485 | 148 |
| TOTAL FOR ADULT MALES IDOC FACILITIES ONLY | 23,594 | 1,352 | 308 | 309 | 485 | 147 |
| GRAND TOTAL FOR ALL ADULT FEMALES (Includes Jail Bed Count and Contracted Beds) | 2,562 | 293 | 21 | 14 | 0 | 1 |
| TOTAL FOR ADULT FEMALES IDOC FACILITIES ONLY | 2,435 | 247 | 21 | 14 | 0 | 1 |
| TOTAL FOR JUVENILE MALES | 408 | 312 | 0 | 25 | 0 | 14 |
| TOTAL FOR JUVENILE FEMALES | 44 | 118 | 0 | 10 | 0 | 0 |
| GRAND TOTAL FOR THE DEPARTMENT (Includes Jail Bed Count and Contracted Beds) | 27,334 | 2,192 | 359 | 358 | 485 | 163 |
| GRAND TOTAL FOR THE DEPARTMENT (Excludes Jail Bed Count and Contracted Beds) | 26,481 | 2,029 | 329 | 358 | 485 | 162 |

Sources: Planning Division Facility Body Count Report

Planning Division Juvenile Daily Count Report

OIS - Jail Bed Count

Operational Support Services - Vacancy Report

Indiana Department of Correction Table 2 Operational Capacity Compared to Population, by Facility April 1, 2016

| | Minimum | Security - Adu | lt MALE | | • | |
|--------------------------|--------------|------------------|-------------|-------------------|--------|-------------|
| | | February | March | March Adjusted | March | |
| | | Operational | Operational | Operational | Ending | Percent +/- |
| | | Capacity | Capacity | Capacity* | Count | Capacity |
| Chain O'Lakes | | 133 | 133 | 133 | 122 | -8% |
| Edinburgh | | 320 | 320 | 320 | 267 | -17% |
| Henryville | | 168 | 168 | 167 | 149 | -11% |
| Miami - MCA | | 204 | 204 | 204 | 180 | -12% |
| New Castle - NCA | | 204 | 204 | 202 | 199 | -1% |
| Pendleton - IRO | | 220 | 220 | 217 | 206 | -5% |
| Westville - WCA | | 379 | 379 | 373 | 363 | -3% |
| Wabash Valley - WVA | | 198 | 198 | 196 | 123 | -37% |
| Indianapolis Re-Entry | | 420 | 420 | 396 | 299 | -24% |
| | Total | 2,246 | 2,246 | 2,208 | 1,908 | -14% |
| | Re-Entry & V | Vork Release - A | Adult MALI | Ε | | |
| Bartholomew Co. Re-Entry | | 25 | 25 | 25 | 11 | -56% |
| Chain O'Lakes Re-Entry | | 3 | 3 | 3 | 3 | 0% |
| Clark Co. Re-Entry | | 25 | 25 | 25 | 9 | -64% |
| Duvall Center Re-Entry | | 50 | 50 | 50 | 40 | -20% |

| | Re-Entry & Work Release - Adult MALE | | | | | | | | | | |
|----------------------------|--------------------------------------|-----------|-----------|-----|-----|-------|--|--|--|--|--|
| Bartholomew Co. Re-Entry | | 25 | 25 | 25 | 11 | -56% | | | | | |
| Chain O'Lakes Re-Entry | | 3 | 3 | 3 | 3 | 0% | | | | | |
| Clark Co. Re-Entry | | 25 | 25 | 25 | 9 | -64% | | | | | |
| Duvall Center Re-Entry | | 50 | 50 | 50 | 40 | -20% | | | | | |
| Elkhart Co. Re-Entry | | 20 | 20 | 20 | 0 | -100% | | | | | |
| Lake Co. Re-Entry | | 20 | 20 | 20 | 2 | -90% | | | | | |
| South Bend Re-Entry | | 172 | 172 | 167 | 157 | -6% | | | | | |
| Tippecanoe County Re-Entry | | 20 | 20 | 20 | 4 | -80% | | | | | |
| VOA/Hope Hall Re-Entry | | 30 | 30 | 30 | 17 | -43% | | | | | |
| Starke Co. PI - TC | | <u>48</u> | <u>48</u> | 22 | 22 | 0% | | | | | |
| | Total | 413 | 413 | 382 | 265 | -31% | | | | | |

| Table | . 2. (| Con | f. |
|-------|--------|-----|----|

Adult Male

Adult Female

| | Medium S | Security - Adult | t MALE | | | |
|---------------------------------------|------------------|----------------------|----------------------|---------------------|--------------------------|-------------------------|
| | | | | March | | |
| | | February | March | Adjusted | March | |
| | | Operational | Operational | Operational | Ending | Percent +/ |
| | | Capacity | Capacity | Capacity* | Count | Capacity |
| Branchville | | 1,485 | 1,485 | 1417 | 1211 | -15% |
| Correctional Industrial | | 1,449 | 1,449 | 1433 | 1408 | -2% |
| Indiana State Prison ISO | | 385 | 385 | 382 | 258 | -32% |
| Plainfield | | 1,696 | 1,696 | 1684 | 1655 | -2% |
| Putnamville | | 2,504 | 2,504 | 2342 | 2177 | -2 <i>%</i> -7% |
| | | | | | | |
| Heritage Trail | | 868 | 868 | 866 | 860 | -1% |
| Westville | | 2,941 | 2,941 | 2575 | 2483 | -4% |
| New Castle | | 2,431 | 2,431 | 2401 | 2400 | 0% |
| | Total | 13,759 | 13,759 | 13,100 | 12,452 | -5% |
| | Maximum | Security - Adu | lt MALE | | | |
| | | · | | March | | |
| | | February | March | Adjusted | March | |
| | | - | Operational | Operational | | Percent +/ |
| | | Operational | • | | Ending | |
| | | Capacity | Capacity | Capacity* | Count | Capacity |
| Miami | | 2,984 | 2,984 | 2961 | 2874 | -3% |
| Indiana State Prison | | 2,067 | 2,067 | 1981 | 1940 | -2% |
| Pendleton | | 1,353 | 1,353 | 1276 | 1276 | 0% |
| Pendleton Treatment Unit | | 298 | 298 | 199 | 199 | 0% |
| ISR Secure Housing Unit | | 69 | 69 | 52 | 52 | 0% |
| Reception Diag. Center | | 695 | 695 | 642 | 418 | -35% |
| New Castle Annex | | 480 | 486 | 461 | 455 | -1% |
| New Castle Mental Health | | 128 | 128 | 119 | 119 | 0% |
| | | | | | | |
| WCU Secure Housing Unit | | 110 | 110 | 108 | 108 | 0% |
| Wabash Valley | | 1,786 | 1,784 | 1692 | 1646 | -3% |
| WVS Secure Housing Unit | Total | 216 10,186 | 216 10,190 | 147 9,638 | 147 9,234 | 0% -4% |
| | Minumum Security | v & Re-Entry - | Adult FEM | ALE | | |
| | <u>`</u> | • | | March | | |
| | | February | March | Adjusted | March | |
| | | • | | - | | T 4 . / |
| | | = | Operational | Operational | Ending | Percent +/ |
| | | Capacity | Capacity | Capacity* | Count | Capacity |
| Madison | | 662 | 662 | 662 | 532 | -20% |
| Brandon Hall Re-Entry | | 27 | 27 | 27 | 17 | -37% |
| Crane House | | 25 | 25 | 25 | 23 | -8% |
| Elkhart Co. Re-Entry | | 0 | 0 | 0 | 0 | 0% |
| Jefferson Co. Re-Entry | | 58 | 58 | 58 | 38 | -34% |
| Theodora House | | 8 | 8 | 8 | 6 | -25% |
| VOA/Evansville/Female | | <u>20</u> | <u>20</u> | 20 | 8 | -60% |
| · · · · · · · · · · · · · · · · · · · | Total | 800 | 800 | 800 | 624 | -22% |
| | Medium Se | curity - Adult 1 | FEMALE | | | |
| Rockville | | <u>981</u> | <u>981</u> | <u>962</u> | 946 | -2% |
| ROCKVIIIC | Total | 981 | 981 | 962 962 | 946 | -2% -2% |
| | | oounity Adult | FEMALE | | | |
| | Maximum S | ecurity - Adult | TENTALLE | | | |
| Women's Prison | Maximum S | v | | 632 | 631 | 0% |
| | Maximum S | 631 | 631 | 632 388 | 631 288 | |
| Women's Prison Rockville Intake | Maximum S Total | v | | 632 388 1020 | 631 288 919 | 0% <u>0%</u> -10% |

Total

477

<u>62</u>

539

461

73 **534** 461

73 **534** 461

73 **534** 0%

0%

0%

JUVENILE OFFENDERS

Juvenile Male

| | | March | | | | | | | | |
|--|-------------|-------------|-------------|------------|-------------|--|--|--|--|--|
| | February | March | Adjusted | March | | | | | | |
| | Operational | Operational | Operational | Ending | Percent +/- | | | | | |
| | Capacity | Capacity | Capacity* | Count | Capacity | | | | | |
| Camp Summit | 95 | 95 | 90 | 71 | -21% | | | | | |
| Logansport Juvenile Intake/Diagnostic Facility | 92 | 92 | 84 | 28 | -67% | | | | | |
| North Central Juvenile Correctional Facility | 174 | 174 | 192 | 124 | -35% | | | | | |
| Pendleton Juvenile Correctional Facility | <u>391</u> | <u>391</u> | 354 | <u>185</u> | <u>-48%</u> | | | | | |
| Total | 752 | 752 | 720 | 408 | -43% | | | | | |
| Juvenile Female | | | | | | | | | | |
| Madison Juvenile Correctional Facility | 172 | 172 | 162 | 44 | -73% | | | | | |

| | TOTALS | | | | |
|---|-------------------------------------|----------------------------------|---|--------------------------|----------------------|
| | February Operational Capacity | March Operational Capacity | March Adjusted Operational Capacity* | March Ending Count | Percent +/- Capacity |
| GRAND TOTAL FOR ALL ADULT MALES (Includes Jail Bed Count and Contracted Beds) | 27,081 | 27,069 | 25,789 | 24,320 | -6% |
| TOTAL FOR ADULT MALES IDOC FACILITIES ONLY | 26,191 | 26,195 | 24,946 | 23,594 | -5% |
| GRAND TOTAL FOR ALL ADULT FEMALES (Includes Jail Bed Count and Contracted Beds) | 2,762 | 2,773 | 2,855 | 2,562 | -10% |
| TOTAL FOR ADULT FEMALES IDOC FACILITIES ONLY | 2,620 | 2,620 | 2,702 | 2,435 | -10% |
| TOTAL FOR JUVENILE MALES | 752 | 752 | 720 | 408 | -43% |
| TOTAL FOR JUVENILE FEMALES | 172 | 172 | 162 | 44 | -73% |
| GRAND TOTAL FOR THE DEPARTMENT (Includes Jail Bed Count** and Contracted Beds) | 30,767 | 30,766 | 29,526 | 27,334 | -7% |
| GRAND TOTAL FOR THE DEPARTMENT (Excludes Jail Bed Count and Contracted Beds) | 29,735 | 29,739 | 28,530 | 26,481 | -7% |

^{*}Adjusted Operational Capacity includes Intake Beds and excludes Down, Held, and Segregation/Infirmary, and Program/Treatment Hold Beds

Planning Division Facility Body Count Report Sources:

Planning Division Juvenile Daily Count Report OIS - Jail Bed Count

Operational Support Services - Vacancy Report

^{**}Jail Bed Counts - IDOC offender Jail Bed holding is demand-based, therefore Jail Bed Percent Capacity is always 0%. Jail Bed Operational Capacity is determined by each county's availability and fluctuates from month to month.

Indiana Department of Correction

Table 3

Facility Population on the First Day of Each Month
(Excludes County Jail "Back-ups" & Contracted Beds)

| | Adult | Adult | Juvenile | Juvenile | |
|-------------|-------------|---------------|-------------|---------------|--------------|
| <u>2015</u> | Male | Female | Male | Female | Total |
| January | 24,666 | 2,502 | 393 | 46 | 27,607 |
| February | 24,744 | 2,481 | 397 | 44 | 27,666 |
| March | 24,870 | 2,495 | 380 | 42 | 27,787 |
| April | 24,863 | 2,489 | 365 | 35 | 27,752 |
| May | 24,759 | 2,473 | 371 | 42 | 27,645 |
| June | 24,633 | 2,440 | 379 | 55 | 27,507 |
| July | 24,550 | 2,422 | 375 | 56 | 27,403 |
| August | 24,507 | 2,429 | 374 | 44 | 27,354 |
| September | 24,376 | 2,369 | 384 | 51 | 27,180 |
| October | 24,325 | 2,362 | 402 | 61 | 27,150 |
| November | 24,330 | 2,339 | 432 | 51 | 27,152 |
| December | 24,170 | 2,329 | 419 | 52 | 26,970 |
| | A 1 14 | A 1 14 | т и | T '1 | |
| | Adult | Adult | Juvenile | Juvenile | |
| <u>2016</u> | <u>Male</u> | <u>Female</u> | <u>Male</u> | Female | <u>Total</u> |
| January | 24,222 | 2,364 | 399 | 57 | 27,042 |
| February | 23,855 | 2,375 | 403 | 50 | 26,683 |
| March | 23,650 | 2,364 | 389 | 48 | 26,451 |
| April | 23,594 | 2,435 | 408 | 44 | 26,481 |

Indiana Department of Correction Table 4 Parole Caseload on April 1, 2016

| | | Indiana Parolees | (| Other Jurisdiction |] |
|---------------------------|-------|-------------------------|-------------|---|--------------|
| | Adult | Adult | Adult | Adult | = |
| Parole District | Male | <u>Female</u> | Male | <u>Female</u> | <u>Total</u> |
| Interstate Compact (PD0)* | 545 | 72 | 522 | 70 | 1,209 |
| | | | District S | <u>upervision Breakdown as follows:</u> | |
| Re-Entry Parole (PD1) | 475 | 84 | 34 | 4 | 597 |
| Fort Wayne (PD2) | 833 | 85 | 34 | 4 | 956 |
| Indianapolis (PD3) | 1973 | 170 | 99 | 10 | 2,252 |
| Evansville (P4A) | 535 | 51 | 33 | 7 | 626 |
| Terre Haute (P4B) | 535 | 76 | 33 | 3 | 647 |
| Bloomington (PD5) | 432 | 59 | 25 | 2 | 518 |
| Gary (PD6) | 671 | 48 | 80 | 8 | 807 |
| New Castle (PD7) | 798 | 150 | 44 | 4 | 996 |
| South Bend (PD8) | 953 | 114 | 84 | 14 | 1,165 |
| Madison (PD9) | 394 | 69 | 56 | 14 | 533 |
| Total | 8,144 | 978 | 522 | 70 | 9,714 |

Total Parole Population on the First Day of Each Month

| | | Indiana Parolees | | Other Jurisdiction | |
|--------------------|-------------|------------------|-------------|--------------------|--------------|
| | Adult | Adult | Adult | Adult | |
| Calendar Year 2016 | Male | Female | Male | Female | Total |
| January | 8,400 | 1,046 | 549 | 71 | 10,066 |
| February | 8,380 | 1,020 | 559 | 72 | 10,031 |
| March | 8,323 | 990 | 539 | 72 | 9,924 |
| April | 8,144 | 978 | 522 | 70 | 9,714 |

Sources: Juvenile Services

Parole Division

^{*} Includes Indiana parolees who are serving their parole in another state, as well as offenders from other States being supervised in Indiana (Interstate Compact)



Adult Offender Statistics



Indiana Department of Correction Table 5

Monthly Admissions and Releases - Adult Offenders

(Includes County Jail "Back-ups" & Contracted Beds)

March 2016

| ADMISSIONS | Male | Female |
|---|-------|--------|
| New Commitments | 390 | 56 |
| Parole Violators - New Commits | 34 | 0 |
| Parole Violators - Technical | 174 | 21 |
| Unsentenced (Safekeepers) | 2 | 0 |
| Return from Escape - Secure Facility | 0 | 0 |
| Return from Escape - Non-Secure Facility | 2 | 0 |
| Return from Escape - CTP Absconds | 0 | 0 |
| Court Supervision Violators - New Commits | 111 | 16 |
| Court Supervision Violators - Technical | 235 | 64 |
| Return from CTP - New Commits | 0 | 0 |
| Return from CTP - Technical | 15 | 2 |
| Unknown (Missing Data) | 0 | 0 |
| TOTAL ADMISSIONS | 963 | 159 |
| RELEASES | | |
| Parole | 519 | 84 |
| Probation | 314 | 56 |
| Escape - Secure Facility | 0 | 0 |
| Walk-Away - Non-Secure Facility | 1 | 1 |
| Discharged | 94 | 41 |
| Unsentenced Discharged | 0 | 0 |
| Other (i.e. Death) | 4 | 0 |
| Community Transition Program (CTP) | 123 | 25 |
| CTP Absconds | 5 | 0 |
| Unknown (Missing Data) | 0 | 0 |
| TOTAL RELEASES | 1,060 | 207 |

Of the 390 new commitments of male felons, 207 (53.1%) had a prior commitment. Of the 56 new commitments of female felons, 22 (39.3%) had a prior commitment.

Effective July 1, 1999, misdemeanants are to be committed to DOC only under special circumstances (IC 11-12-6)

${\bf Indiana\ Department\ of\ Correction}$ ${\bf Table\ 6}$ New Admissions by County of Commitment - Adult Offenders

March 2016

| | | | | | | | | | | | | | | March 2016 | | | | | | | | | | | | | |
|-------------|--------|--------|----|----|----|----|--------|------|----|----|----|--------|-------|-------------|--------|----|-----|-----|-----|------|--------|----|----|-----|----|--------|-------|
| | | | | | | Fe | lony L | evel | | | | | | | | | | | | Felo | ny Lev | el | | | | | |
| County | Murder | FA | FB | FC | FD | F1 | F2 | F3 | F4 | F5 | F6 | Other* | Total | County | Murder | FA | FB | FC | FD | F1 | F2 | F3 | F4 | F5 | F6 | Other* | Total |
| Adams | 0 | 0 | 1 | 0 | 0 | 0 | 0 | 2 | 0 | 2 | 0 | 0 | 5 | Madison | 0 | 0 | 5 | 6 | 3 | 0 | 0 | 0 | 0 | 10 | 1 | 0 | 25 |
| Allen | 1 | 1 | 6 | 8 | 15 | 1 | 1 | 5 | 6 | 12 | 3 | 0 | 59 | Marion | 5 | 7 | 27 | 22 | 11 | 1 | 10 | 13 | 8 | 39 | 5 | 0 | 148 |
| Bartholomew | 0 | 1 | 3 | 0 | 0 | 0 | 0 | 0 | 4 | 3 | 1 | 0 | 12 | Marshall | 0 | 1 | 1 | 0 | 4 | 0 | 1 | 0 | 2 | 2 | 0 | 0 | 11 |
| Benton | 0 | 0 | 0 | 0 | 0 | 0 | 0 | 0 | 1 | 0 | 0 | 0 | 1 | Martin | 0 | 0 | 0 | 0 | 1 | 0 | 0 | 0 | 0 | 2 | 0 | 0 | 3 |
| Blackford | 0 | 0 | 0 | 0 | 2 | 0 | 0 | 0 | 0 | 1 | 1 | 0 | 4 | Miami | 0 | 1 | 2 | 1 | 2 | 0 | 0 | 0 | 0 | 0 | 0 | 0 | 6 |
| Boone | 0 | 1 | 0 | 0 | 3 | 0 | 0 | 0 | 0 | 0 | 0 | 0 | 4 | Monroe | 0 | 0 | 2 | 1 | 3 | 0 | 0 | 0 | 0 | 3 | 0 | 0 | 9 |
| Brown | 0 | 0 | 0 | 0 | 0 | 0 | 0 | 0 | 0 | 0 | 0 | 0 | 0 | Montgomery | 0 | 0 | 1 | 1 | 0 | 0 | 0 | 2 | 0 | 1 | 2 | 0 | 7 |
| Carroll | 0 | 0 | 0 | 0 | 0 | 0 | 0 | 0 | 0 | 0 | 0 | 0 | 0 | Morgan | 0 | 0 | 1 | 1 | 0 | 0 | 0 | 0 | 0 | 1 | 0 | 0 | 3 |
| Cass | 0 | 0 | 1 | 0 | 0 | 0 | 0 | 0 | 0 | 1 | 0 | 0 | 2 | Newton | 0 | 0 | 0 | 0 | 0 | 0 | 0 | 0 | 0 | 0 | 0 | 0 | 0 |
| Clark | 0 | 1 | 2 | 2 | 0 | 0 | 0 | 0 | 0 | 2 | 0 | 0 | 7 | Noble | 0 | 0 | 3 | 1 | 0 | 0 | 0 | 0 | 1 | 1 | 0 | 0 | 6 |
| Clay | 0 | 0 | 0 | 0 | 1 | 0 | 0 | 1 | 0 | 0 | 0 | 0 | 2 | Ohio | 0 | 0 | 1 | 0 | 1 | 0 | 0 | 0 | 1 | 1 | 0 | 0 | 4 |
| Clinton | 0 | 0 | 1 | 1 | 1 | 0 | 0 | 0 | 0 | 2 | 0 | 0 | 5 | Orange | 0 | 0 | 2 | 1 | 0 | 0 | 0 | 0 | 0 | 1 | 0 | 0 | 4 |
| Crawford | 0 | 1 | 0 | 0 | 0 | 0 | 0 | 0 | 0 | 0 | 0 | 0 | 1 | Owen | 0 | 0 | 2 | 0 | 0 | 0 | 0 | 0 | 1 | 2 | 0 | 0 | 5 |
| Daviess | 0 | 0 | 0 | 0 | 0 | 0 | 0 | 0 | 0 | 1 | 0 | 0 | 1 | Parke | 0 | 0 | 0 | 0 | 2 | 0 | 0 | 0 | 0 | 0 | 1 | 0 | 3 |
| Dearborn | 0 | 0 | 4 | 9 | 4 | 0 | 1 | 1 | 4 | 4 | 1 | 0 | 28 | Perry | 0 | 0 | 0 | 0 | 3 | 0 | 0 | 0 | 0 | 0 | 0 | 0 | 3 |
| Decatur | 0 | 0 | 1 | 0 | 1 | 0 | 0 | 0 | 1 | 3 | 0 | 0 | 6 | Pike | 0 | 0 | 1 | 0 | 0 | 0 | 0 | 1 | 0 | 0 | 0 | 0 | 2 |
| DeKalb | 0 | 0 | 0 | 0 | 0 | 0 | 0 | 0 | 0 | 0 | 0 | 0 | 0 | Porter | 0 | 1 | 4 | 2 | 0 | 0 | 0 | 0 | 0 | 1 | 1 | 0 | 9 |
| Delaware | 0 | 4 | 3 | 1 | 1 | 0 | 1 | 2 | 1 | 2 | 0 | 0 | 15 | Posey | 0 | 0 | 1 | 2 | 1 | 0 | 0 | 0 | 0 | 3 | 1 | 0 | 8 |
| Dubois | 0 | 0 | 1 | 1 | 0 | 0 | 0 | 0 | 0 | 0 | 0 | 0 | 2 | Pulaski | 0 | 0 | 1 | 1 | 0 | 0 | 0 | 0 | 0 | 3 | 0 | 0 | 5 |
| | 0 | | 4 | 7 | 1 | 1 | 1 | 2 | 3 | - | 3 | 0 | 32 | | | 0 | 1 | 0 | 4 | 0 | 0 | 0 | 1 | 1 | 0 | 0 | 7 |
| Elkhart | 0 | 5 0 | 0 | 0 | 0 | 0 | 0 | 0 | 1 | 5 | 1 | 0 | 5 | Putnam | 0 | - | 0 | | 0 | 0 | 0 | 0 | 0 | 1 | 0 | 0 | 1 |
| Fayette | | | | | | - | | | - | | - | - | | Randolph | 0 | 0 | | 0 | | | | | - | - | - | | |
| Floyd | 0 | 0 | 5 | 1 | 1 | 0 | 1 | 0 | 1 | 2 | 0 | 0 | 11 | Ripley | 0 | 0 | 0 | 2 | 2 | 0 | 0 | 0 | 0 | 0 | 0 | 0 | 4 |
| Fountain | 0 | 0 | 0 | 0 | 0 | 0 | 0 | 0 | 0 | 0 | 0 | 0 | 0 | Rush | 0 | 0 | 0 | 0 | 0 | 0 | 0 | 0 | 0 | 1 | 0 | 0 | 1 |
| Franklin | 0 | 0 | 0 | 0 | 2 | 0 | 0 | 0 | 0 | 0 | 0 | 0 | 2 | St. Joseph | 2 | 1 | 6 | 2 | 3 | 1 | 0 | 6 | 3 | 11 | 8 | 0 | 43 |
| Fulton | 0 | 0 | 0 | 1 | 3 | 0 | 0 | 0 | 0 | 0 | 0 | 0 | 4 | Scott | 0 | 0 | 0 | 0 | 1 | 0 | 0 | 0 | 0 | 1 | 1 | 0 | 3 |
| Gibson | 0 | 0 | 0 | 0 | 1 | 0 | 0 | 0 | 0 | 1 | 0 | 0 | 2 | Shelby | 0 | 1 | 1 | 3 | 1 | 1 | 0 | 1 | 1 | 4 | 0 | 0 | 13 |
| Grant | 0 | 1 | 3 | 1 | 2 | 0 | 0 | 0 | 3 | 2 | 2 | 0 | 14 | Spencer | 0 | 0 | 1 | 0 | 0 | 0 | 0 | 0 | 1 | 0 | 1 | 0 | 3 |
| Greene | 0 | 0 | 2 | 0 | 0 | 0 | 0 | 0 | 0 | 2 | 0 | 0 | 4 | Starke | 0 | 0 | 2 | 1 | 1 | 0 | 0 | 0 | 0 | 1 | 0 | 0 | 5 |
| Hamilton | 0 | 0 | 1 | 3 | 12 | 0 | 0 | 1 | 0 | 3 | 1 | 0 | 21 | Steuben | 0 | 0 | 0 | 0 | 2 | 0 | 0 | 1 | 0 | 1 | 2 | 0 | 6 |
| Hancock | 0 | 0 | 1 | 0 | 0 | 0 | 0 | 1 | 0 | 0 | 0 | 0 | 2 | Sullivan | 0 | 0 | 0 | 0 | 0 | 0 | 0 | 0 | 0 | 0 | 0 | 0 | 0 |
| Harrison | 1 | 1 | 1 | 0 | 1 | 1 | 0 | 0 | 0 | 2 | 0 | 0 | 7 | Switzerland | 0 | 0 | 0 | 1 | 0 | 0 | 1 | 0 | 0 | 0 | 0 | 0 | 2 |
| Hendricks | 0 | 0 | 1 | 0 | 0 | 0 | 2 | 1 | 1 | 2 | 1 | 0 | 8 | Tippecanoe | 1 | 2 | 2 | 11 | 4 | 0 | 1 | 2 | 2 | 6 | 3 | 0 | 34 |
| Henry | 0 | 0 | 1 | 0 | 1 | 0 | 0 | 0 | 2 | 1 | 0 | 0 | 5 | Tipton | 0 | 0 | 0 | 0 | 0 | 0 | 0 | 0 | 0 | 0 | 0 | 0 | 0 |
| Howard | 0 | 0 | 4 | 2 | 10 | 0 | 0 | 1 | 1 | 0 | 0 | 0 | 18 | Union | 0 | 0 | 0 | 0 | 0 | 0 | 0 | 0 | 0 | 0 | 0 | 0 | 0 |
| Huntington | 0 | 0 | 1 | 2 | 7 | 0 | 0 | 0 | 0 | 5 | 1 | 0 | 16 | Vanderburgh | 0 | 1 | 3 | 5 | 3 | 0 | 2 | 2 | 2 | 7 | 2 | 0 | 27 |
| Jackson | 0 | 1 | 0 | 0 | 1 | 0 | 0 | 0 | 0 | 1 | 0 | 0 | 3 | Vermillion | 0 | 0 | 2 | 0 | 0 | 0 | 0 | 0 | 1 | 0 | 2 | 0 | 5 |
| Jasper | 0 | 0 | 1 | 0 | 1 | 0 | 0 | 0 | 0 | 0 | 0 | 0 | 2 | Vigo | 1 | 1 | 4 | 2 | 3 | 0 | 0 | 2 | 2 | 0 | 2 | 0 | 17 |
| Jay | 0 | 0 | 3 | 0 | 0 | 0 | 0 | 1 | 0 | 1 | 0 | 0 | 5 | Wabash | 0 | 0 | 1 | 0 | 4 | 0 | 0 | 0 | 0 | 2 | 0 | 0 | 7 |
| Jefferson | 0 | 1 | 1 | 0 | 1 | 0 | 0 | 0 | 0 | 1 | 0 | 0 | 4 | Warren | 0 | 0 | 0 | 0 | 1 | 0 | 0 | 0 | 0 | 0 | 0 | 0 | 1 |
| Jennings | 0 | 0 | 1 | 2 | 3 | 0 | 0 | 0 | 0 | 1 | 0 | 0 | 7 | Warrick | 0 | 0 | 0 | 0 | 1 | 0 | 0 | 0 | 0 | 1 | 0 | 0 | 2 |
| Johnson | 0 | 1 | 0 | 2 | 6 | 0 | 0 | 0 | 0 | 0 | 3 | 0 | 12 | Washington | 0 | 0 | 1 | 0 | 1 | 0 | 0 | 0 | 0 | 0 | 0 | 0 | 2 |
| Knox | 0 | 0 | 1 | 0 | 0 | 0 | 0 | 0 | 0 | 0 | 1 | 0 | 2 | Wayne | 0 | 0 | 1 | 1 | 2 | 0 | 0 | 0 | 1 | 6 | 0 | 0 | 11 |
| Kosciusko | 0 | 1 | 1 | 1 | 1 | 0 | 0 | 1 | 4 | 5 | 1 | 0 | 15 | Wells | 0 | 0 | 2 | 1 | 1 | 0 | 0 | 0 | 2 | 2 | 0 | 0 | 8 |
| LaGrange | 0 | 0 | 2 | 1 | 2 | 0 | 0 | 0 | 0 | 1 | 0 | 0 | 6 | White | 0 | 0 | 0 | 0 | 0 | 0 | 0 | 0 | 0 | 0 | 0 | 0 | 0 |
| Lake | 1 | 0 | 3 | 2 | 4 | 0 | 0 | 0 | 2 | 5 | 3 | 0 | 20 | Whitley | 0 | 1 | 1 | 1 | 0 | 0 | 0 | 0 | 1 | 1 | 0 | 0 | 5 |
| LaPorte | 0 | 0 | 2 | 3 | 0 | 0 | 0 | 1 | 1 | 8 | 0 | 0 | 15 | Unknown | 0 | 0 | 0 | 0 | 0 | 0 | 0 | 0 | 0 | 0 | 0 | 7 | 7 |
| Lawrence | 0 | 0 | 1 | 0 | 0 | 0 | 0 | 0 | 0 | 0 | 0 | 0 | 1 | Totals | 12 | 37 | 145 | 119 | 153 | 6 | 22 | 50 | 66 | 200 | 55 | 7 | 872 |

Data based on Most Serious Offense and includes only New- and Recommitments.

Parole violators are not included.

^{*&}quot;Other" may include missing, habitual offense, contempt of court, or misdemeanor.

^{**&}quot;Unknown" represents offenders who were sentenced to DOC, but County of Commitment data was unavailable.

Source: Prsadm7.pgm

Indiana Department of Correction Table 7

Release Type by County of Commitment - Adult Offenders

March 2016

| | | Release | е Туре | | | | | Releas | е Туре | | |
|-------------|--------|-----------|------------|-----|-------|-------------|--------|-----------|------------|-----|-------|
| County | Parole | Probation | Discharged | CTP | Total | County | Parole | Probation | Discharged | CTP | Total |
| Adams | 8 | 0 | 1 | 0 | 9 | Madison | 18 | 12 | 2 | 3 | 35 |
| Allen | 22 | 15 | 7 | 17 | 61 | Marion | 118 | 61 | 32 | 35 | 246 |
| Bartholomew | 11 | 2 | 4 | 3 | 20 | Marshall | 4 | 3 | 0 | 3 | 10 |
| Benton | 1 | 0 | 0 | 0 | 1 | Martin | 4 | 1 | 0 | 1 | 6 |
| Blackford | 5 | 0 | 2 | 0 | 7 | Miami | 1 | 1 | 0 | 0 | 2 |
| Boone | 4 | 3 | 2 | 0 | 9 | Monroe | 11 | 5 | 2 | 4 | 22 |
| Brown | 1 | 0 | 1 | 0 | 2 | Montgomery | 7 | 2 | 1 | 2 | 12 |
| Carroll | 2 | 0 | 0 | 0 | 2 | Morgan | 6 | 2 | 0 | 0 | 8 |
| Cass | 2 | 3 | 0 | 1 | 6 | Newton | 1 | 1 | 0 | 0 | 2 |
| Clark | 4 | 6 | 1 | 0 | 11 | Noble | 4 | 4 | 1 | 1 | 10 |
| Clay | 0 | 1 | 0 | 0 | 1 | Ohio | 0 | 1 | 1 | 0 | 2 |
| Clinton | 7 | 5 | 0 | 3 | 15 | Orange | 1 | 0 | 0 | 1 | 2 |
| Crawford | 2 | 1 | 0 | 0 | 3 | Owen | 1 | 2 | 0 | 0 | 3 |
| Daviess | 3 | 2 | 0 | 0 | 5 | Parke | 1 | 1 | 1 | 0 | 3 |
| Dearborn | 14 | 12 | 1 | 0 | 27 | Perry | 2 | 1 | 1 | 0 | 4 |
| Decatur | 4 | 4 | 1 | 1 | 10 | Pike | 1 | 0 | 0 | 0 | 1 |
| DeKalb | 1 | 3 | 0 | 0 | 4 | Porter | 12 | 1 | 2 | 1 | 16 |
| Delaware | 3 | 4 | 1 | 2 | 10 | Posey | 4 | 0 | 1 | 0 | 5 |
| Dubois | 1 | 0 | 0 | 0 | 1 | Pulaski | 0 | 2 | 0 | 0 | 2 |
| Elkhart | 21 | 20 | 4 | 5 | 50 | Putnam | 2 | 0 | 2 | 0 | 4 |
| Fayette | 7 | 5 | 0 | 6 | 18 | Randolph | 0 | 0 | 0 | 1 | 1 |
| Floyd | 4 | 2 | 2 | 0 | 8 | Ripley | 0 | 2 | 3 | 1 | 6 |
| Fountain | 2 | 1 | 0 | 0 | 3 | Rush | 5 | 1 | 2 | 0 | 8 |
| Franklin | 0 | 4 | 1 | 0 | 5 | St. Joseph | 15 | 13 | 3 | 4 | 35 |
| Fulton | 5 | 2 | 1 | 1 | 9 | Scott | 5 | 3 | 1 | 0 | 9 |
| Gibson | 4 | 1 | 1 | 3 | 9 | Shelby | 9 | 4 | 7 | 3 | 23 |
| Grant | 5 | 8 | 3 | 2 | 18 | Spencer | 1 | 1 | 1 | 0 | 3 |
| Greene | 6 | 2 | 1 | 2 | 11 | Starke | 1 | 1 | 0 | 2 | 4 |
| Hamilton | 16 | 8 | 6 | 0 | 30 | Steuben | 2 | 4 | 1 | 0 | 7 |
| Hancock | 8 | 0 | 0 | 1 | 9 | Sullivan | 4 | 3 | 0 | 0 | 7 |
| Harrison | 2 | 4 | 0 | 0 | 6 | Switzerland | 0 | 1 | 0 | 0 | 1 |
| Hendricks | 9 | 3 | 1 | 0 | 13 | Tippecanoe | 10 | 18 | 4 | 1 | 33 |
| Henry | 5 | 5 | 0 | 2 | 12 | Tipton | 0 | 1 | 0 | 1 | 2 |
| Howard | 2 | 11 | 2 | 4 | 19 | Union | 0 | 0 | 0 | 1 | 1 |
| Huntington | 6 | 7 | 3 | 0 | 16 | Vanderburgh | 22 | 5 | 4 | 4 | 35 |
| Jackson | 6 | 2 | 2 | 0 | 10 | Vermillion | 3 | 2 | 0 | 0 | 5 |
| Jasper | 4 | 3 | 0 | 1 | 8 | Vigo | 7 | 7 | 1 | 7 | 22 |
| Jay | 4 | 1 | 1 | 0 | 6 | Wabash | 5 | 7 | 2 | 1 | 15 |
| Jefferson | 6 | 0 | 0 | 1 | 7 | Warren | 0 | 1 | 0 | 0 | 1 |
| Jennings | 7 | 3 | 0 | 0 | 10 | Warrick | 3 | 1 | 1 | 0 | 5 |
| Johnson | 18 | 9 | 1 | 1 | 29 | Washington | 1 | 1 | 0 | 0 | 2 |
| Knox | 5 | 1 | 1 | 0 | 7 | Wayne | 15 | 4 | 4 | 1 | 24 |
| Kosciusko | 6 | 3 | 0 | 2 | 11 | Wells | 4 | 4 | 0 | 0 | 8 |
| LaGrange | 1 | 4 | 1 | 0 | 6 | White | 1 | 0 | 0 | 0 | 1 |
| Lake | 25 | 3 | 3 | 8 | 39 | Whitley | 1 | 3 | 0 | 0 | 4 |
| LaPorte | 7 | 6 | 0 | 0 | 13 | Unknown | 0 | 1 | 0 | 0 | 1 |
| Lawrence | 5 | 3 | 0 | 4 | 12 | Totals | 603 | 370 | 135 | 148 | 1256 |
| | - | - | - | • | | | | | | | |

This data excludes Temporary Moves, Safekeepers, Predispositions, Escapes, Deaths, releases from CTP and releases from Out of State Parole.

Source: prisrel7.pgm

^{*}"Unknown" represents offenders who were sentenced to DOC, but County of Commitment data was unavailable.

Indiana Department of Correction Table 8

The Number of Department of Correction Offenders Held in County Jails*

March 28, 2016

| | Adult | Adult | | Adult | Adult | | Adult | Adult |
|---------------|-------------|---------------|------------|-------------|---------------|----------------|-------------|---------------|
| County | <u>Male</u> | Female | County | <u>Male</u> | Female | County | <u>Male</u> | Female |
| Adams | 0 | 0 | Hendricks | 9 | 2 | Pike | 1 | 0 |
| Allen | 31 | 1 | Henry** | 4 | 0 | Porter | 4 | 0 |
| Bartholomew | 4 | 2 | Howard | 14 | 8 | Posey | 6 | 2 |
| Benton | 2 | 0 | Huntington | 9 | 0 | Pulaski** | 2 | 0 |
| Blackford** | 3 | 0 | Jackson | 7 | 2 | Putnam** | 17 | 1 |
| Boone | 1 | 1 | Jasper | 1 | 0 | Randolph | 1 | 0 |
| Brown | 0 | 0 | Jay | 0 | 0 | Ripley | 14 | 2 |
| Carroll | 11 | 1 | Jefferson | 3 | 1 | Rush | 0 | 0 |
| Cass | 0 | 0 | Jennings | 8 | 1 | St. Joseph | 32 | 7 |
| Clark | 3 | 0 | Johnson | 3 | 1 | Scott | 4 | 2 |
| Clay | 13 | 1 | Knox** | 0 | 0 | Shelby | 4 | 1 |
| Clinton | 3 | 0 | Kosciusko | 10 | 4 | Spencer** | 3 | 0 |
| Crawford** | 0 | 0 | LaGrange | 8 | 1 | Starke | 6 | 0 |
| Daviess | 2 | 0 | Lake | 13 | 2 | Steuben | 1 | 0 |
| Dearborn | 9 | 3 | LaPorte | 3 | 1 | Sullivan | 0 | 0 |
| Decatur | 1 | 0 | Lawrence | 1 | 0 | Switzerland | 2 | 0 |
| DeKalb | 0 | 0 | Madison | 5 | 1 | Tippecanoe | 13 | 1 |
| Delaware | 2 | 2 | Marion | 3 | 0 | Tipton | 0 | 0 |
| Dubois | 0 | 0 | Marshall | 0 | 0 | Union | 0 | 0 |
| Elkhart | 21 | 0 | Martin | 1 | 0 | Vanderburgh | 15 | 4 |
| Fayette | 6 | 3 | Miami | 4 | 0 | Vermillion | 5 | 0 |
| Floyd | 11 | 1 | Monroe | 8 | 4 | Vigo | 21 | 0 |
| Fountain | 0 | 0 | Montgomery | 3 | 0 | Wabash | 0 | 0 |
| Franklin | 0 | 0 | Morgan | 5 | 0 | Warren | 14 | 2 |
| Fulton | 4 | 0 | Newton | 1 | 0 | Warrick | 0 | 0 |
| Gibson | 2 | 0 | Noble | 3 | 0 | Washington | 0 | 0 |
| Grant | 6 | 2 | Ohio | 0 | 0 | Wayne | 13 | 4 |
| Greene | 0 | 0 | Orange** | 0 | 0 | Wells** | 1 | 0 |
| Hamilton | 7 | 2 | Owen | 0 | 0 | White | 5 | 0 |
| Hancock | 1 | 0 | Parke | 2 | 0 | <u>Whitley</u> | 2 | 0 |
| Harrison** | 2 | 0 | Perry | 2 | 0 | Total | 461 | 73 |

Source: Offender Movement

^{*} Data is based on known frequencies reported by the counties, some county data may be missing

^{**} County Jail Substance Abuse Programs

Indiana Department of Correction
Table 9
Community Transition Program
Average Daily Populations

| <u>Month</u> January | 2012 483 | 2013 493 | 2014 521 | 2015 457 | 2016 518 |
|-------------------------|-----------------|-----------------|-----------------|--------------------|-----------------|
| February | 474 | 475 | 511 | 442 | 480 |
| March | 483 | 511 | 492 | 468 | 492 |
| April | 586 | 510 | 470 | 529 | |
| May | 514 | 509 | 496 | 549 | |
| June | 506 | 522 | 504 | 539 | |
| July | 520 | 533 | 494 | 539 | |
| August | 511 | 495 | 475 | 559 | |
| September | 502 | 513 | 479 | 538 | |
| October | 501 | 527 | 484 | 564 | |
| November | 498 | 558 | 482 | 528 | |
| December | <u>492</u> | <u>544</u> | <u>475</u> | <u>522</u> | |
| YEARLY AVERAGE | 506 | 516 | 490 | 519 | 497 |

Source: CTP Database and OIS Warmbody

Indiana Department Of Correction Table 10

Community Transition Program March 2016 Release Information (Felony Level A-D)

| Total number of offenders of | eligible to be released during March 2016 = | 470 |
|-----------------------------------|--|------|
| Felony A and B to | tal = 255 | |
| Felony C total = | 139 | |
| Felony D total = | 72 | |
| Murder = | 4 | |
| Total number of offenders t | transitioned to counties for CTP = | 106 |
| By default (lack of | response from judge) | |
| • | A or B = 1 | |
| Felony (| C = 12 | |
| Felony I | O = 7 | |
| • | urt order from judge | |
| Felony A | A or B = 54 | |
| Felony C | C = 17 | |
| Felony I | O = 13 | |
| Murder | = 2 | |
| Total number of offenders | transitioned to counties then returned to DOC due to | |
| | ordered denial upon receipt of offender) = | 0 |
| | The state of the s | |
| Total number of court orde | red denials = | 252 |
| Felony A or $B =$ | 105 | |
| Felony $C =$ | 99 | |
| Felony D $=$ | 47 | |
| Murder = | 1 | |
| Total number of Felony | A or B, or Murder denials by default (no response | |
| from judge) = | , | 63 |
| Total number of offenders v | who became ineligible after eligibility determined but p | rior |
| | ement date (reasons include change in Earliest Possible | |
| | nge in warrant status, released to probation or to paro | |
| other miscellaneo | | 48 |
| Felony A or B = | 32 | 40 |
| Felony C = | 11 | |
| Felony D = | 5 | |
| Murder = | 0 | |
| muluci – | V | |
| | | |

Source: SAS - CTP2 Adms

Indiana Department Of Correction Table 10

Community Transition Program March 2016 Release Information (Felony Level 1-6)

| | sed during March 2016 = | 68 |
|--|--|----|
| Felony 1 and 2 total = | 4 | |
| Felony 3 and 4 total = | 11 | |
| Felony 5 and 6 total = | 53 | |
| | | |
| Total number of offenders transitioned to co | unties for CTD - | 29 |
| By default (lack of response from jud | | 29 |
| Felony 1 and 2 total | 0 | |
| Felony 3 and 4 total | 0 | |
| Felony 5 and 6 total | 5 | |
| By approval by court order from judg | | |
| Felony 1 and 2 total | 1 | |
| Felony 3 and 4 total | 8 | |
| Felony 5 and 6 total | 15 | |
| 1 Grony & units & total | | |
| | | |
| Total number of offenders transitioned to c | ounties then returned to DOC due to | |
| refusal (court ordered denial up | oon receipt of offender) = | 0 |
| Total number of court ordered denials = | | |
| | | |
| | 2 | 31 |
| Felony 1 and 2 total = | 2 | 31 |
| Felony 1 and 2 total = Felony 3 and 4 total = | 1 | 31 |
| Felony 1 and 2 total = | | 31 |
| Felony 1 and 2 total = Felony 3 and 4 total = | 1 | 31 |
| Felony 1 and 2 total = Felony 3 and 4 total = | 1 28 | 31 |
| Felony 1 and 2 total = Felony 3 and 4 total = Felony 5 and 6 total = | 1 28 | 0 |
| Felony 1 and 2 total = Felony 3 and 4 total = Felony 5 and 6 total = Total number of Felony 1 or 2, or Murde from judge) = | 1 28 er denials by default (no response | |
| Felony 1 and 2 total = Felony 3 and 4 total = Felony 5 and 6 total = Total number of Felony 1 or 2, or Murdefrom judge) = Total number of offenders who became ineligent | 1 28 er denials by default (no response gible after eligibility determined but prior | |
| Felony 1 and 2 total = Felony 3 and 4 total = Felony 5 and 6 total = Total number of Felony 1 or 2, or Murde from judge) = Total number of offenders who became inelige to CTP commencement date (reason | 1 28 er denials by default (no response gible after eligibility determined but prior ons include change in Earliest Possible | |
| Felony 1 and 2 total = Felony 3 and 4 total = Felony 5 and 6 total = Total number of Felony 1 or 2, or Murde from judge) = Total number of offenders who became inelige to CTP commencement date (reason Release Date, change in warrant states) | 1 28 er denials by default (no response gible after eligibility determined but prior | 0 |
| Felony 1 and 2 total = Felony 3 and 4 total = Felony 5 and 6 total = Total number of Felony 1 or 2, or Murde from judge) = Total number of offenders who became inelige to CTP commencement date (reason Release Date, change in warrant state other miscellaneous) = | 1 28 er denials by default (no response gible after eligibility determined but prior ons include change in Earliest Possible atus, released to probation or to parole, | |
| Felony 1 and 2 total = Felony 3 and 4 total = Felony 5 and 6 total = Total number of Felony 1 or 2, or Murde from judge) = Total number of offenders who became inelige to CTP commencement date (reason Release Date, change in warrant state other miscellaneous) = Felony 1 and 2 total = | 1 28 er denials by default (no response gible after eligibility determined but prior ons include change in Earliest Possible atus, released to probation or to parole, | 0 |
| Felony 1 and 2 total = Felony 3 and 4 total = Felony 5 and 6 total = Total number of Felony 1 or 2, or Murde from judge) = Total number of offenders who became inelige to CTP commencement date (reason Release Date, change in warrant state other miscellaneous) = | 1 28 er denials by default (no response gible after eligibility determined but prior ons include change in Earliest Possible atus, released to probation or to parole, | 0 |

Source: SAS - CTP2 Adms

Indiana Department of Correction

Table 11

Total Number of Felony Offenses

Committed to the Indiana Department of Correction

March 2016

| Felony Level | | | Ma | ır-16 | This Cale | endar Year |
|----------------|---|--|--------------|-----------------|-----------|------------|
| | | | | EX | | EX |
| - | Primary Offense | Secondary Offense | F | M | F | M |
| Murder | Murder (35-42-1-1) | | - | 17 17 | 2 | 33 |
| Murder Total | | | - | 17 | 2 | 33 |
| | | | Ma | ır-16 | This Cale | endar Year |
| | | | S | EX | S | EX |
| Felony Level | Primary Offense | Secondary Offense | F | M | F | M |
| A Felony | Arson (35-43-1-1) | | - | 4 | - | 4 |
| | Burglary (35-43-2-1) | | - | 1 | - | 1 |
| | Child Molesting (35-42-4-3) | | - | 15 | - | 25 |
| | Dealing Cocaine or Narcotic Drug (35-48-4-1) | | 3 | 12 | 7 | 25 |
| | Dealing Methamphetamine (35-48-4-1.1) | | 2 | 4 | 3 | 9 |
| | Dealing Sched I, II, or III Cntrld Sub (35-48-4-2) | | - | - | 1 | 1 |
| | Possession of Cocaine or Narcotic Drug (35-48-4-6) | | _ | _ | 1 | - |
| | Rape (35-42-4-1) | | - | 2 | - | 2 |
| | Robbery (35-42-5-1) | | _ | 1 | _ | 5 |
| A Felony Total | | | 5 | 39 | 12 | 72 |
| | | | | | | |
| | | | Ma | ır-16 | This Cale | endar Year |
| | | | \mathbf{S} | EX | S | EX |
| Felony Level | Primary Offense | Secondary Offense | F | M | F | M |
| B Felony | Aggravated Battery (35-42-2-1.5) | | - | - | 1 | 8 |
| | Arson (35-43-1-1) | | - | - | 2 | 4 |
| | Battery (35-42-2-1) | | _ | 3 | - | 4 |
| | Battery by Bodily Waste (35-42-2-6) | | _ | _ | - | 1 |
| | Burglary (35-43-2-1) | | 3 | 46 | 14 | 133 |
| | | Theft, Receiving Stolen Property (35-43-4-2) | _ | _ | - | 1 |
| | Carjacking (35-42-5-2) | | - | _ | - | 3 |
| | Child Molesting (35-42-4-3) | | - | 9 | 3 | 26 |
| | Criminal Confinement (35-42-3-3) | | _ | 1 | _ | 4 |
| | Criminal Deviate Conduct (35-42-4-2) | | _ | 2 | _ | 2 |
| | Dealing Cocaine or Narcotic Drug (35-48-4-1) | | 6 | 19 | 18 | 63 |
| | Dealing Methamphetamine (35-48-4-1.1) | | 3 | 19 | 13 | 43 |
| | Dealing Sched I, II, or III Cntrld Sub (35-48-4-2) | | 10 | 13 | 21 | 41 |
| | Dealing Sched IV Cntrld Sub (35-48-4-3) | | 1 | - | 2 | - |
| | Escape/Failure to Return (35-44-3-5) | | | _ | - | 1 |
| | Fail to Stop Accident w/Injury (9-26-1-1) | | _ | _ | _ | 2 |
| | Felon in Possession of a Firearm (35-47-4-5) | | _ | 5 | _ | 11 |
| | Neglect of a Dependent (35-46-1-4) | | | _ | _ | 2 |
| | Operating Vehicle Intoxicated/Death (9-30-5-5) | | _ | _ | _ | 5 |
| | Possession Methamphetamine (35-48-4-6.1) | | | 3 | 1 | 4 |
| | Possession Sched IV Contrld Sub w/in 1,000 ft (35-48-4-7) | | | - | 1 | - |
| | Possession of Cocaine or Narcotic Drug (35-48-4-6) | | - | 5 | 1 | 12 |
| | Rape (35-42-4-1) | | - | 3 | - | 8 |
| | | | - | | | 6 54 |
| | Robbery (35-42-5-1) | | - | 16 | 4 | |
| | Security Fraud (23-19-5-1) | | - | 1 | - | 1 |
| | Sexual Misconduct with a Minor (35-42-4-9) | | - | 6 | - | 10 |
| | | | - | _ | _ | 2 |
| | Vicarious Sexual Gratification (35-42-4-5) Voluntary Manslaughter (35-42-1-3) | | | 1 | | 1 |

B Felony Total

Mar-16 This Calendar Year

| | | | Sl | EX | S | EX |
|----------------|--|----------------------|-----|-----|----|--------|
| Felony Level | Primary Offense | Secondary Offense | F | M | F | M |
| C Felony | Assisting Suicide (35-42-1-2.5) | | - | 1 | - | 1 |
| | Assisting a Criminal (35-44-3-2) | | - | 1 | - | 2 |
| | Attempt to Commit a Felony (35-41-5-1) | Burglary (35-43-2-1) | - | - | - | 1 |
| | Auto Theft, Receiving Stolen Parts (35-43-4-2.5) | | - | 1 | - | 3 |
| | Battery (35-42-2-1) | | - | 9 | 5 | 24 |
| | Burglary (35-43-2-1) | | 1 | 24 | 6 | 69 |
| | Carrying Handgun w/o License (35-47-2-23) | | - | 1 | - | 2 |
| | Child Exploitation (35-42-4-4) | | - | 1 | - | 3 |
| | Child Molesting (35-42-4-3) | | - | 19 | 1 | 38 |
| | Child Seduction (35-42-4-7) | | - | - | - | 1 |
| | Child Solicitation (35-42-4-6) | | - | 1 | - | 3 |
| | Corrupt Business Influence (35-45-6-2) | | 2 | 2 | 3 | 4 |
| | Criminal Confinement (35-42-3-3) | | - | 3 | - | 4 |
| | Criminal Recklessness (35-42-2-2) | | _ | 1 | - | 1 |
| | Dealing Cocaine or Narcotic Drug (35-48-4-1) | | _ | 1 | - | 1 |
| | Dealing Marijuana, Hash Oil, or Hashish (35-48-4-10) | | _ | 1 | 1 | 11 |
| | Dealing Sched IV Controlled Substance (35-48-4-3) | | _ | _ | 2 | 6 |
| | Dealing/Poss. Look-Alike Subs (35-48-4-4.6) | | _ | _ | _ | 2 |
| | Driving Suspended/Death (9-24-19-4) | | _ | _ | _ | 1 |
| | Escape/Failure to Return (35-44-3-5) | | 1 | _ | 1 | 1 |
| | Failure to Register as a Sex Offender (11-8-8-17) | | 1 | 4 | 1 | 12 |
| | Felon in Possession of a Firearm (35-47-4-5) | | - | - | - | 2 |
| | Firearm w/in One Mile of School (35-47-2-1) | | 1 | 4 | 1 | 8 |
| | Forgery (35-43-5-2) | | 8 | 18 | 31 | 50 |
| | Fraud on Financial Institution (35-43-5-8) | | - | 1 | 5 | 1 |
| | Handgun Violation (35-47-2-7) | | _ | - | - | 3 |
| | Incest (35-46-1-3) | | _ | 1 | _ | 1 |
| | Insurance Fraud (35-43-5-4.5) | | | - | 1 | _ |
| | Intimidation (35-45-2-1) | | | 4 | - | 10 |
| | Neglect of a Dependent (35-46-1-4) | | 1 | - | 2 | 1 |
| | Non-Support of Dependent Child (35-46-1-5) | | 1 | 11 | 1 | 25 |
| | Obliterating Handgun I.D. (35-47-2-18) | | 1 | 1 | - | 23 |
| | | | - | 8 | 2 | 34 |
| | Operating Vehicle w/Lifetime Suspension (9-30-10-17) | | - | 0 | 2 | |
| | Operating Vehicle-Habitual Violation (9-30-10-16) | | - | 1 | - | 1 1 |
| | Possession - Syringe/Needle (16-42-19-18) | | 1 | 1 | 2 | |
| | Possession Methamphetamine (35-48-4-6.1) | | 1 | | | 8 |
| | Possession of Cocaine or Narcotic Drug (35-48-4-6) | | - | 5 | 1 | 17 |
| | Possession of Controlled Substance (35-48-4-7) | | - 1 | 1 | 2 | 7 |
| | Possession of Precursors (35-48-4-14.5) | | 1 | 1 | 1 | 4 |
| | Reckless Homicide (35-42-1-5) | | - | - | - | 1 |
| | Robbery (35-42-5-1) | | - | 11 | 1 | 21 |
| | Security Sale Fraud (23-2-6-3) | | - | 1 | - | 1 |
| | Sexual Misconduct with a Minor (35-42-4-9) | | - | 5 | - | 14 |
| | Stalking (35-45-10-5) | | - | 1 | - | 2 |
| | Trafficking with an Inmate (35-44-3-9) | | - | - | 2 | - |
| | Welfare Fraud (35-43-5-7) | | - | - | 3 | - |
| C Felony Total | | | 18 | 145 | 75 | 404 |

| Felony Level Primary Offense Secondary Offense D Felony Assisting a Criminal (35-44-3-2) Attempt to Commit a Felony (35-41-5-1) Auto Theft, Receiving Stolen Parts (35-43-4-2.5) Battery (35-42-2-1) Battery by Bodily Waste (35-42-2-6) Check Deception (35-43-5-5) Check Fraud (35-43-5-12) | F | | vI | SEX F 2 | M 1 |
|--|---------------------------|---|-----------|----------------|-----|
| D Felony Assisting a Criminal (35-44-3-2) Attempt to Commit a Felony (35-41-5-1) Auto Theft, Receiving Stolen Parts (35-43-4-2.5) Battery (35-42-2-1) Battery by Bodily Waste (35-42-2-6) Check Deception (35-43-5-5) | - | | | | |
| Attempt to Commit a Felony (35-41-5-1) Auto Theft, Receiving Stolen Parts (35-43-4-2.5) Battery (35-42-2-1) Battery by Bodily Waste (35-42-2-6) Check Deception (35-43-5-5) | len Parts (35-43-4-2.5) | | 1 | 2 | 1 |
| Auto Theft, Receiving Stolen Parts (35-43-4-2.5) Battery (35-42-2-1) Battery by Bodily Waste (35-42-2-6) Check Deception (35-43-5-5) | len Parts (35-43-4-2.5) - | | | _ | |
| Battery (35-42-2-1) Battery by Bodily Waste (35-42-2-6) Check Deception (35-43-5-5) | - | | - | - | 1 |
| Battery by Bodily Waste (35-42-2-6) Check Deception (35-43-5-5) | | | 2 | 5 | 7 |
| Check Deception (35-43-5-5) | - | | 5 | 1 | 10 |
| | - | | - | 1 | - |
| Check Frond (25.42.5.12) | - | | - | 1 | - |
| Check F1 aud (35-45-5-12) | - | | - | - | 1 |
| Child Exploitation (35-42-4-4) | - | | 2 | - | 8 |
| Child Solicitation (35-42-4-6) | - | | - | - | 2 |
| Controlled Substance Registration (35-48-4-14) | 2 | | 1 | 3 | 1 |
| Criminal Confinement (35-42-3-3) | - | | 1 | - | 3 |
| Criminal Mischief (35-43-1-2) | - | | 1 | - | 3 |
| Criminal Recklessness (35-42-2-2) | - | | 5 | - | 10 |
| Dealing Marijuana, Hash Oil, or Hashish (35-48-4-10) | - | | 1 | - | 4 |
| Dealing Subs. Represent as Cntrld Subs. (35-48-4-4.5) | - | | 1 | _ | 2 |
| Dissemination of Matter Harmful to Minor (35-49-3-3) | - | | _ | 1 | _ |
| Domestic Battery (35-42-2-1.3) | _ | | 3 | _ | 15 |
| Driving While Intoxicated (9-11-2-3) | _ | | _ | _ | 1 |
| Driving While Suspended/Oper Veh HTV (9-30-10-16) | 1 | | 6 | 1 | 16 |
| Dump Controlled Substance Waste (38-48-4-4.1) | | | _ | - | 1 |
| Fail to Stop Accident w/Injury (9-26-1-1) | | | _ | 2 | 1 |
| | - | | 4 | 1 | 9 |
| Failure to Register as a Sex Offender (11-8-8-17) | - | | 2 | 1 | 7 |
| Failure to Return to Lawful Detention (35-44-3-5) | - | | 2 1 | | 2 |
| Forgery, Counterfeit (35-43-5-2) | - | | | 1 | |
| Fraud (35-43-5-4) | 1 | | 1 | 3 | 5 |
| Habitual Offender Substance Abuse (35-50-2-10) | - | | 1 | - | 1 |
| Home Improvement Fraud (35-43-6-12) | - | | - | - | 2 |
| Identity Deception (35-43-5-3.5) | - | | 1 | - | 3 |
| Intimidation (35-45-2-1) | - | | 1 | - | 14 |
| Maintaining a Common Nuisance (35-48-4-13) | - | | 8 | 3 | 14 |
| Neglect of a Dependent (35-46-1-4) | 4 | | - | 6 | 7 |
| Non-Support of a Child (35-46-1-5) | - | | 6 | 5 | 22 |
| Obstruction of Justice (35-44-3-4) | - | | 1 | - | 3 |
| Operating Vehicle Intox-Prior (9-30-5-3) | 7 | 1 | 4 | 12 | 40 |
| Operating Vehicle Intoxicated-Contrlld Sub (9-30-5-1) | - | | 1 | 1 | 2 |
| Operating Vehicle Intoxicated-Endanger (9-30-5-2) | 1 | | 2 | 1 | 7 |
| Operating Vehicle Intoxicated-Serious Injury (9-30-5-4) | 1 | | - | 1 | 4 |
| Perjury (35-44-2-1) | - | | - | 1 | - |
| Pointing a Firearm (35-47-4-3) | - | | 1 | - | 2 |
| Poss. of Marijuana, Hash Oil, or Hashish (35-48-4-11) | 1 | , | 7 | 2 | 25 |
| Possession - Syringe/Needle (16-42-19-18) | 1 | | 6 | 5 | 12 |
| Possession of Cocaine or Narcotic Drug (35-48-4-6) | 3 | | 3 | 8 | 12 |
| Possession of Controlled Substance (35-48-4-7) | 9 | | 1 | 18 | 33 |
| Possession of Methamphetamine (35-48-4-6.1) | 5 | | 8 | 12 | 28 |
| Possession of Paraphernalia (35-48-4-8.3) | - | | _ | 1 | 3 |
| Possession of Precursors (35-48-4-14.5) | 3 | | 4 | 8 | 14 |
| Possession/Use of Legend Drug (16-42-19-13) | 1 | | 2 | 2 | 2 |
| Prescription Fraud (35-43-5-1) | 1 | | _ | 1 | 2 |
| | - | | - | 1 | - |
| Prostitution (35-45-4-2) | - | | 8 | 2 | 15 |
| Residential Entry (35-43-2-1.5) | 2 | | | | |
| Resisting Law Enforcement (35-44-3-3) | 1 | | 4 | 3 | 19 |
| Sexual Battery (35-42-4-8) | - | | 3 | - | 5 |
| Sexual Misconduct with a Minor (35-42-4-9) | 2 | | - | 2 | 2 |
| Stalking (35-45-10-5) | - | | - | - | 2 |
| Strangulation (35-42-2-9) | - | | 3 | - | 5 |
| Theft, Receiving Stolen Property (35-43-4-2) | 21 | 4 | 18 | 59 | 168 |
| Uttering Forged Prescription (16-42-19-26) | - | | - | - | 1 |
| Vicarious Sexual Gratification (35-42-4-5) | - | | 1 | - | 1 |
| Violation-1935 Firearms (35-47-5-4.1) | - | | - | - | 2 |
| Voyeurism (35-45-4-5) | - | | 1 | - | 2 |
| D Felony Total | 66 | 1 | 82 | 177 | 581 |

Mar-16 This Calendar Year

| | | | SI | EX | S | EX |
|-------------------|--|--------------------|----|----|---|----|
| Felony Level | Primary Offense | Secondary Offense | F | M | F | M |
| Level 1 Felony | Aggravated Battery (35-42-2-1.5) | | - | - | - | 1 |
| | Attempt to Commit a Felony (35-41-5-1) | Murder (35-42-1-1) | - | 3 | - | 7 |
| Bur | Burglary (35-43-2-1) | | - | - | - | 1 |
| Child I Neglec | Child Molesting (35-42-4-3) | | - | 5 | - | 11 |
| | Neglect of a Dependent/Death (35-46-1-4) | | - | - | 1 | 1 |
| | Rape (35-42-4-1) | | - | 1 | - | 4 |
| vel 1 Felony Tota | 1 | | | 9 | 1 | 25 |

Mar-16 This Calendar Year

| | | | | SEX | | EX |
|--------------------|--|---------------------------------------|---|-----|---|----|
| Felony Level | Primary Offense | Secondary Offense | F | M | F | M |
| Level 2 Felony | Aiding, Inducing or Causing an Offense (35-41-2-4) | Burglary (35-43-2-1) | - | 1 | - | 1 |
| | | Dealing Methamphetamine (35-48-4-1.1) | - | - | - | 1 |
| | Attempt to Commit a Felony (35-41-5-1) | Robbery (35-42-5-1) | - | - | - | 1 |
| | Battery (35-42-2-1) | | - | - | - | 1 |
| | Burglary (35-43-2-1) | | - | 2 | - | 6 |
| | Conspiracy (35-41-5-2) | Burglary (35-43-2-1) | - | - | - | 1 |
| | Dealing Cocaine or Narcotic Drug (35-48-4-1) | | - | 10 | 1 | 19 |
| | Dealing Methamphetamine (35-48-4-1.1) | | - | 7 | 2 | 16 |
| | Dealing Sched I, II, or III Cntrld Sub (35-48-4-2) | | - | - | - | 2 |
| | Kidnapping (35-42-3-2) | | - | - | - | 1 |
| | Robbery (35-42-5-1) | | - | 1 | - | 6 |
| | Voluntary Manslaughter (35-42-1-3) | | - | 3 | - | 8 |
| evel 2 Felony Tota | l | | - | 24 | 3 | 63 |

Mar-16 This Calendar Year

| | | | SEX | | SEX | |
|-------------------|---|--|-----|----|-----|----|
| Felony Level | Primary Offense | Secondary Offense | F | M | F | M |
| Level 3 Felony | Accident/Failure to Stop-Serious Inj/Death (9-26-1-1.1) | | - | - | - | 2 |
| | Aggravated Battery (35-42-2-1.5) | | 2 | 7 | 2 | 20 |
| | Aiding, Inducing or Causing an Offense (35-41-2-4) | Dealing Methamphetamine (35-48-4-1.1) | - | - | - | 1 |
| | | Robbery (35-42-5-1) | - | 2 | - | 2 |
| | Attempt to Commit a Felony (35-41-5-1) | Aggravated Battery (35-42-2-1.5) | - | 2 | - | 4 |
| | | Kidnapping (35-42-3-2) | - | - | - | 1 |
| | Battery (35-42-2-1) | | - | 1 | 1 | 3 |
| | Burglary (35-43-2-1) | | - | 1 | - | 2 |
| | Child Molesting (35-42-4-3) | | - | 4 | - | 9 |
| | Conspiracy (35-41-5-2) | Criminal Confinement (35-42-3-3) | - | - | - | 1 |
| | | Dealing Cocaine or Narcotic Drug (35-48-4-1) | 1 | - | 2 | - |
| | | Dealing Methamphetamine (35-48-4-1.1) | - | - | - | 2 |
| | Criminal Confinement (35-42-3-3) | | - | 2 | - | 10 |
| | Dealing Cocaine or Narcotic Drug (35-48-4-1) | | 2 | 5 | 4 | 1 |
| | Dealing Methamphetamine (35-48-4-1.1) | | 2 | 3 | 3 | 1 |
| | Dealing Sched IV Cntrld Sub (35-48-4-3) | | - | 1 | - | 1 |
| | Kidnapping (35-42-3-2) | | - | - | 1 | - |
| | Neglect of a Dependent/Death (35-46-1-4) | | 2 | 2 | 3 | 4 |
| | Possession of Cocaine or Narcotic Drug (35-48-4-6) | | - | 1 | 2 | 5 |
| | Possession of Methamphetamine (35-48-4-6.1) | | - | - | 2 | 3 |
| | Rape (35-42-4-1) | | - | 1 | - | 3 |
| | Resisting Law Enforcement (35-44.1-3-1) | | - | - | - | 1 |
| | Robbery (35-42-5-1) | | 1 | 20 | 12 | 61 |
| vel 3 Felony Tota | 1 | | 10 | 52 | 32 | 15 |

Mar-16 This Calendar Year

| | | | | SEX | | SEX | |
|---------------------|--|--|----|-----|----|-----|--|
| Felony Level | Primary Offense | Secondary Offense | F | M | F | M | |
| Level 4 Felony | Aiding, Inducing or Causing an Offense (35-41-2-4) | BURGLARY (35-43-2-1) | - | - | - | 2 | |
| | | Dealing Cocaine or Narcotic Drug (35-48-4-1) | - | - | - | 1 | |
| | | Dealing Methamphetamine (35-48-4-1.1) | - | 1 | - | 1 | |
| | | Felon in Possession of a Firearm (35-47-4-5) | - | - | - | 1 | |
| | Arson (35-43-1-1) | | 1 | 3 | 1 | 5 | |
| | Attempt to Commit a Felony (35-41-5-1) | BURGLARY (35-43-2-1) | - | - | - | 1 | |
| | BURGLARY (35-43-2-1) | | 3 | 23 | 6 | 94 | |
| | Child Molesting (35-42-4-3) | | - | 7 | 1 | 15 | |
| | Child Solicitation (35-42-4-6) | | - | 2 | - | 2 | |
| | Conspiracy (35-41-5-2) | BURGLARY (35-43-2-1) | - | - | - | 2 | |
| | | Dealing Cocaine or Narcotic Drug (35-48-4-1) | 1 | - | 1 | 1 | |
| | | Dealing Methamphetamine (35-48-4-1.1) | - | 1 | - | 1 | |
| | Dealing Cocaine or Narcotic Drug (35-48-4-1) | | 6 | 7 | 9 | 31 | |
| | Dealing Methamphetamine (35-48-4-1.1) | | 1 | 11 | 7 | 31 | |
| | Dealing Sched I, II, or III Cntrld Sub (35-48-4-2) | | 1 | - | 1 | - | |
| | Felon in Possession of a Firearm (35-47-4-5) | | - | 13 | - | 35 | |
| | Operating Vehicle Intoxicated/Death (9-30-5-5) | | - | 1 | - | 1 | |
| | POSSESSION OF DANGEROUS DEVICE (35-44.1-3-7) | | - | - | - | 2 | |
| | Possession of Cocaine or Narcotic Drug (35-48-4-6) | | - | 3 | - | 7 | |
| | Possession of Methamphetamine (35-48-4-6.1) | | - | 2 | - | 6 | |
| | Sexual Misconduct with a Minor (35-42-4-9) | | - | 4 | - | 14 | |
| evel 4 Felony Total | l | _ | 13 | 78 | 26 | 253 | |

| | | | Ma | r-16 | This Cale | ndar Year |
|----------------|---|--|----|------|-----------|-----------|
| | | | SI | EX | S | EX |
| Felony Level | Primary Offense | Secondary Offense | F | M | F | M |
| Level 5 Felony | ASSISTING A CRIMINAL (35-44.1-2-5) | | - | - | - | 1 |
| | Accident/Failure to Stop-Serious Inj/Death (9-26-1-8) | | - | 2 | - | 3 |
| | Aiding, Inducing or Causing an Offense (35-41-2-4) | BURGLARY (35-43-2-1) | - | - | - | 1 |
| | | DEALING IN METHAMPHETAMINE (35-48-4-1.1) | - | - | - | 3 |
| | | Dealing Cocaine or Narcotic Drug (35-48-4-1) | - | 1 | - | 1 |
| | | Robbery (35-42-5-1) | - | 1 | - | 1 |
| | Attempt to Commit a Felony (35-41-5-1) | BATTERY (35-42-2-1) | - | - | - | 1 |
| | | BURGLARY (35-43-2-1) | - | - | - | 1 |
| | | Child Exploitation (35-42-4-4) | - | - | - | 1 |
| | | Robbery (35-42-5-1) | - | 1 | - | 3 |
| | | TRAFFICKING WITH AN INMATE (35-44.1-3-5) | - | - | - | 3 |
| | BATTERY (35-42-2-1) | | 6 | 26 | 14 | 64 |
| | BURGLARY (35-43-2-1) | | 1 | 22 | 2 | 71 |
| | CRIMINAL CONFINEMENT (35-42-3-3) | | 1 | 5 | 1 | 11 |
| | Child Exploitation (35-42-4-4) | | - | 1 | - | 3 |
| | Child Solicitation (35-42-4-6) | | - | 6 | - | 9 |
| | Conspiracy (35-41-5-2) | BATTERY (35-42-2-1) | - | - | - | 1 |
| | | BURGLARY (35-43-2-1) | 1 | - | 1 | 1 |
| | | DEALING IN METHAMPHETAMINE (35-48-4-1.1) | - | - | - | 3 |
| | | Dealing Cocaine or Narcotic Drug (35-48-4-1) | - | 1 | - | 2 |
| | | Dealing Sched I, II, or III Cntrld Sub (35-48-4-2) | - | 1 | - | 1 |
| | | Fraud on Financial Institution (35-43-5-8) | - | - | - | 1 |
| | | Robbery (35-42-5-1) | - | - | - | 1 |
| | Corrupt Business Influence (35-45-6-2) | | - | 4 | 2 | 6 |
| | Criminal Recklessness (35-42-2-2) | | - | 2 | - | 11 |
| | DEALING IN METHAMPHETAMINE (35-48-4-1.1) | | 7 | 13 | 17 | 44 |
| | Dangerous Control of a Handgun (35-47-10-6) | | 1 | - | 1 | 1 |
| | Dealing Cocaine or Narcotic Drug (35-48-4-1) | | 9 | 21 | 30 | 47 |
| | Dealing Methamphetamine (35-48-4-1.1) | | - | 6 | 4 | 14 |
| | Dealing Sched I, II, or III Cntrld Sub (35-48-4-2) | | 2 | 1 | 4 | 2 |
| | Dealing Sched IV Cntrld Sub (35-48-4-3) | | - | 1 | - | 2 |
| | Dealing/Poss. Look-Alike Subs (35-48-4-4.6) | | - | - | - | 3 |
| | ESCAPE (35-44.1-3-4) | | - | 4 | 2 | 7 |
| | Failure to Register as a Sex Offender (11-8-8-17) | | - | 7 | - | 18 |
| | | | | | | |

| | | SEX | | SEX | | |
|--------------------|---|-------------------|----|-----|----|-----|
| Felony Level | Primary Offense | Secondary Offense | F | M | F | M |
| Level 5 Felony | Firearm w/in One Mile of School (35-47-2-1) | | - | 22 | - | 57 |
| Cont. | Fraud on Financial Institution (35-43-5-8) | | 1 | 1 | 2 | 18 |
| | Human Sexual Trafficking (35-42-3.5-1) | | - | 1 | - | 1 |
| | Intimidation (35-45-2-1) | | - | 8 | 1 | 28 |
| | Kidnapping (35-42-3-2) | | - | - | - | 1 |
| | Neglect of a Dependent/Death (35-46-1-4) | | 1 | 1 | 2 | 4 |
| | Non-Support of Dependent Child (35-46-1-5) | | - | - | 1 | - |
| | OP VEH AFT LIFE SUSP (9-30-10-17) | | - | 25 | 2 | 60 |
| | Obliterating Handgun I.D. (35-47-2-18) | | - | 3 | - | 4 |
| | Operating Vehicle Intoxicated/Death (9-30-5-5) | | - | 2 | - | 6 |
| | Operating Vehicle Intoxicated/Injury (9-30-5-4) | | - | - | - | 1 |
| | POSSESSION OF SYRINGES OR NEEDLES 16-42-19-18 | | 1 | 2 | 2 | 4 |
| | Possession OF Dangerous Device (35-44.1-3-7) | | - | - | 1 | 1 |
| | Possession of Cocaine or Narcotic Drug 35-48-4-6 | | - | 5 | - | 18 |
| | Possession of Precursors (35-48-4-14.5) | | 1 | - | 1 | 3 |
| | Reckless Homicide (35-42-1-5) | | - | - | 1 | 3 |
| | Resisting Law Enforcement (35-44.1-3-1) | | - | - | - | 1 |
| | Robbery (35-42-5-1) | | 2 | 9 | 3 | 32 |
| | Sexual Misconduct with a Minor (35-42-4-9) | | - | 2 | - | 13 |
| | Stalking (35-45-10-5) | | - | 2 | - | 7 |
| | TRAFFICKING WITH AN INMATE (35-44.1-3-5) | | 1 | 1 | 3 | 1 |
| | Theft, Receiving Stolen Property (35-43-4-2) | | - | 1 | - | 1 |
| | Unlawful Transfer of Handgun Ownership (35-47-2-7(B)) | | - | - | - | 1 |
| evel 5 Felony Tota | ıl | | 35 | 211 | 97 | 607 |
| | | | | | | |

Mar-16 This Calendar Year SEX SEX Felony Level Primary Offense Secondary Offense М M AIDING IN MANUFACTURE OF SCH II CONT SUB (35-48-4-2) Level 6 Felony Aiding, Inducing or Causing an Offense (35-41-2-4) Criminal Confinement (35-42-3-3) 1 Theft, Receiving Stolen Property (35-43-4-2) Arson (35-43-1-1) 1 Attempt to Commit a Felony (35-41-5-1) RESIDENTIAL ENTRY (35-43-2-1.5) 1 Auto Theft, Receiving Stolen Parts (35-43-4-2.5) 23 BATTERY 35-42-2-1 5 10 **CRIMINAL CONFINEMENT (35-42-3-3)** 12 CRIMINAL RECKLESSNES (35-42-2-2) 2 9 CRIMINAL TRESPASS (35-43-2-2) 2 Check Fraud (35-43-5-12) Criminal Confinement (35-42-3-3) 2 2 Criminal Gang Activity (35-45-9-3) 1 Dealing Marijuana, Hash Oil, or Hashish (35-48-4-10) 2 4 Dealing Sched V Cntrld Sub (35-48-4-4) 1 Dealing Subs. Represent as Cntrld Subs. (35-48-4-4.5) 3 9 Dealing/Poss. Look-Alike Subs (35-48-4-11.5) Dissemination of Matter Harmful to Minor (35-49-3-3) 1 ESCAPE 35-44.1-3-4 10 2 FAIL TO REGR SEX OFF (11-8-8-17) 2 FAILURE TO APPEAR (35-44.1-2-9) FORGERY, COUNTERFEITING, APPLICATION FRAUD (35-43-5-2) 3 16 **INTIMIDATION (35-45-2-1)** 10 INVASION OF PRIVACY (35-46-1-15.1) 12 12 Identity Deception (35-43-5-3.5) 1 2 Impersonation of a Public Servant (35-44-2-3) Insurance Fraud (35-43-5-4.5) Maintaining Common Nuisance (35-48-4-13) 19 Neglect of a Dependent/Death (35-46-1-4) Non-Support of Dependent Child (35-46-1-5) OPER VEHICLE - INTOX - PREV CONVICTION (9-30-5-3) Habitual Offender Controlled Substance (35-50-2-10) 2 Obstruction of Justice (35-44.1-2-2) 2 2 Operating Vehicle Intoxicated-Contrlld Sub (9-30-5-1)

| | Mar-16 | This | Calendar | Year |
|--|--------|------|----------|------|
|--|--------|------|----------|------|

F

SEX

M

SEX

M

F

| | - V | J | | | | |
|---------------------|---|-------------------|-----|------|-----------|-----------|
| Level 6 Felony | Operating Vehicle Intoxicated-Endanger (9-30-5-2) | | - | 3 | - | 4 |
| Cont. | Operating Vehicle Intoxicated/Injury (9-30-5-4) | | - | - | - | 2 |
| | Operating Vehicle-Habitual Violation (9-30-10-16) | | 1 | 5 | 3 | 8 |
| | POSSESS PRECURSORS (35-48-4-14.5) | | - | - | 1 | 5 |
| | POSSESSION OF CHILD PORNOGRAPHY (35-42-4-4(C)) | | - | 1 | - | 7 |
| | POSSESSION OF SYRINGES OR NEEDLES (16-42-19-18) | | 1 | 5 | 5 | 10 |
| | POSSESSION OR USE OF LEGEND DRUG (16-42-19-13) | | 2 | 1 | 2 | 2 |
| | PROSTITUTION (35-45-4-2) | | - | - | 1 | - |
| | Pointing a Firearm (35-47-4-3) | | - | 1 | - | 4 |
| | Possession of Cocaine or Narcotic Drug (35-48-4-6) | | 3 | 8 | 8 | 22 |
| | Possession of Marijuana (35-48-4-11) | | - | 2 | - | 4 |
| | Possession of Methamphetamine (35-48-4-6.1) | | 1 | 10 | 4 | 28 |
| | RESIDENTIAL ENTRY (35-43-2-1.5) | | 1 | 2 | 1 | 7 |
| | RESISTING LAW ENFORC (35-44.1-3-1) | | 1 | 14 | 4 | 32 |
| | Sexual Battery (35-42-4-8) | | - | - | - | 1 |
| | Stalking (35-45-10-5) | | - | - | - | 1 |
| | Strangulation (35-42-2-9) | | 1 | 3 | 1 | 5 |
| | Theft, Receiving Stolen Property (35-43-4-2) | | 6 | 39 | 18 | 93 |
| Level 6 Felony Tota | 1 | | 25 | 178 | 91 | 416 |
| | | | Ma | r-16 | This Cale | ndar Year |
| | | | SI | EX | SI | EX |
| Felony Level | Primary Offense | Secondary Offense | F | M | F | M |
| | FIREARM ENHANCEMENT (35-50-2-13) | | - | - | - | 1 |
| | Habitual Offender (35-50-2-8) | | - | 1 | - | 5 |
| | Habitual Offender Controlled Substance (35-50-2-10) | | - | - | - | 1 |
| Habitual Off Total | | | - | 1 | - | 7 |
| | | | Ma | r-16 | This Cale | ndar Year |
| | | | SI | EX | SI | EX |
| | | | F | M | F | M |
| Grand Total | | | 134 | 731 | 392 | 2043 |

Secondary Offense

Felony Level

Primary Offense

Note: Offense data may not be available for all offenders at the time this table was prepared.

Only new commitments and probation violations are reported on this table.

Parole and Community Transition Program violators are excluded on this table.

Source: SAS - all.citations_mso.pgm

(15-6)

Indiana Department of Correction Table 12

Number of New Admissions by Most Serious Offense Committed to the Indiana Department of Correction

March 2016

| | | | Mar-16 | | This Calendar Y | |
|----------------|--|-------------------|--------|----|-----------------|----|
| | | | SI | EX | SEX | |
| Felony Level | Primary Offense | Secondary Offense | F | M | F | M |
| A Felony | Burglary (35-43-2-1) | | - | 1 | - | 1 |
| | Child Molesting (35-42-4-3) | | - | 12 | - | 21 |
| | Dealing Cocaine or Narcotic Drug (35-48-4-1) | | 3 | 12 | 6 | 22 |
| | Dealing Methamphetamine (35-48-4-1.1) | | 1 | 3 | 2 | 6 |
| | Dealing Sched I, II, or III Cntrld Sub (35-48-4-2) | | - | - | 1 | 1 |
| | Possession of Cocaine or Narcotic Drug (35-48-4-6) | | - | - | 1 | - |
| | Rape (35-42-4-1) | | - | 2 | - | 2 |
| | Robbery (35-42-5-1) | | - | 1 | - | 3 |
| A Felony Total | | | 4 | 31 | 10 | 56 |

| | | | Ma | r-16 | This Cale | ndar Year |
|--------------|----------------------------------|-------------------|----|------|-----------|-----------|
| | | | SI | EX | SI | EX |
| Felony Level | Primary Offense | Secondary Offense | F | M | F | M |
| B Felony | Aggravated Battery (35-42-2-1.5) | | - | - | 1 | 6 |

| Felony Level | Primary Offense | Secondary Offense | F | M | F | M |
|----------------|---|-------------------|----|-----|----|-----|
| B Felony | Aggravated Battery (35-42-2-1.5) | | - | - | 1 | 6 |
| | Arson (35-43-1-1) | | - | - | 2 | 3 |
| | Battery (35-42-2-1) | | - | 1 | - | 2 |
| | Battery by Bodily Waste (35-42-2-6) | | - | - | - | 1 |
| | Burglary (35-43-2-1) | | 3 | 39 | 13 | 110 |
| | Carjacking (35-42-5-2) | | - | - | - | 3 |
| | Child Molesting (35-42-4-3) | | - | 7 | 1 | 19 |
| | Criminal Confinement (35-42-3-3) | | - | 1 | - | 2 |
| | Criminal Deviate Conduct (35-42-4-2) | | - | 1 | - | 1 |
| | Dealing Cocaine or Narcotic Drug (35-48-4-1) | | 5 | 19 | 14 | 60 |
| | Dealing Methamphetamine (35-48-4-1.1) | | 3 | 18 | 10 | 41 |
| | Dealing Sched I, II, or III Cntrld Sub (35-48-4-2) | | 8 | 13 | 17 | 36 |
| | Dealing Sched IV Cntrld Sub (35-48-4-3) | | - | - | 1 | - |
| | Escape/Failure to Return (35-44-3-5) | | - | - | - | 1 |
| | Fail to Stop Accident w/Injury (9-26-1-1) | | - | - | - | 2 |
| | Felon in Possession of a Firearm (35-47-4-5) | | - | 3 | - | 9 |
| | Neglect of a Dependent (35-46-1-4) | | - | - | - | 2 |
| | Operating Vehicle Intoxicated/Death (9-30-5-5) | | - | - | - | 3 |
| | Possession Methamphetamine (35-48-4-6.1) | | - | 3 | 1 | 4 |
| | Possession Sched IV Contrld Sub w/in 1,000 ft (35-48-4-7) | | - | - | 1 | - |
| | Possession of Cocaine or Narcotic Drug (35-48-4-6) | | - | 4 | 1 | 10 |
| | Rape (35-42-4-1) | | - | 1 | - | 4 |
| | Robbery (35-42-5-1) | | - | 11 | 4 | 42 |
| | Security Fraud (23-19-5-1) | | - | 1 | - | 1 |
| | Sexual Misconduct with a Minor (35-42-4-9) | | - | 3 | - | 7 |
| | Vicarious Sexual Gratification (35-42-4-5) | | - | - | - | 1 |
| | Voluntary Manslaughter (35-42-1-3) | | - | 1 | - | 1 |
| D Folony Total | | | 10 | 126 | " | 271 |

| | | | S | EX | SI | EX |
|----------------|--|-------------------|----|-----|----|-----|
| Felony Level | Primary Offense | Secondary Offense | F | M | F | M |
| C Felony | Assisting Suicide (35-42-1-2.5) | | - | 1 | - | 1 |
| | Assisting a Criminal (35-44-3-2) | | - | - | - | 1 |
| | Auto Theft, Receiving Stolen Parts (35-43-4-2.5) | | - | 1 | - | 3 |
| | Battery (35-42-2-1) | | - | 8 | 4 | 19 |
| | Burglary (35-43-2-1) | | 1 | 17 | 5 | 48 |
| | Child Molesting (35-42-4-3) | | - | 8 | 1 | 18 |
| | Child Seduction (35-42-4-7) | | - | - | - | 1 |
| | Child Solicitation (35-42-4-6) | | - | 1 | - | 3 |
| | Corrupt Business Influence (35-45-6-2) | | 1 | 2 | 2 | 3 |
| | Criminal Confinement (35-42-3-3) | | - | 3 | - | 4 |
| | Criminal Recklessness (35-42-2-2) | | - | 1 | - | 1 |
| | Dealing Cocaine or Narcotic Drug (35-48-4-1) | | - | 1 | - | 1 |
| | Dealing Marijuana, Hash Oil, or Hashish (35-48-4-10) | | - | 1 | - | 3 |
| | Dealing Sched IV Controlled Substance (35-48-4-3) | | - | - | 2 | 3 |
| | Dealing/Poss. Look-Alike Subs (35-48-4-4.6) | | - | - | - | 2 |
| | Driving Suspended/Death (9-24-19-4) | | - | - | - | 1 |
| | Escape/Failure to Return (35-44-3-5) | | 1 | - | 1 | - |
| | Failure to Register as a Sex Offender (11-8-8-17) | | 1 | 2 | 1 | 7 |
| | Felon in Possession of a Firearm (35-47-4-5) | | - | - | - | 2 |
| | Firearm w/in One Mile of School (35-47-2-1) | | 1 | 4 | 1 | 7 |
| | Forgery (35-43-5-2) | | 5 | 12 | 20 | 36 |
| | Fraud on Financial Institution (35-43-5-8) | | - | 1 | 3 | 1 |
| | Handgun Violation (35-47-2-7) | | - | - | - | 2 |
| | Insurance Fraud (35-43-5-4.5) | | - | - | 1 | - |
| | Intimidation (35-45-2-1) | | - | 3 | - | 6 |
| | Neglect of a Dependent (35-46-1-4) | | 1 | - | 1 | - |
| | Non-Support of Dependent Child (35-46-1-5) | | 1 | 11 | 1 | 22 |
| | Obliterating Handgun I.D. (35-47-2-18) | | - | 1 | _ | 2 |
| | Operating Vehicle w/Lifetime Suspension (9-30-10-17) | | - | 8 | 1 | 27 |
| | Possession Methamphetamine (35-48-4-6.1) | | 1 | 1 | 2 | 5 |
| | Possession of Cocaine or Narcotic Drug (35-48-4-6) | | - | 4 | 1 | 13 |
| | Possession of Controlled Substance (35-48-4-7) | | - | - | 1 | 5 |
| | Possession of Precursors (35-48-4-14.5) | | 1 | _ | 1 | 2 |
| | Reckless Homicide (35-42-1-5) | | _ | _ | - | 1 |
| | Robbery (35-42-5-1) | | _ | 10 | 1 | 16 |
| | Security Sale Fraud (23-2-6-3) | | _ | 1 | - | 1 |
| | Sexual Misconduct with a Minor (35-42-4-9) | | - | 2 | - | 8 |
| | Stalking (35-45-10-5) | | _ | 1 | _ | 1 |
| | Trafficking with an Inmate (35-44-3-9) | | _ | _ | 2 | _ |
| | Welfare Fraud (35-43-5-7) | | _ | _ | 2 | _ |
| C Felony Total | | | 14 | 105 | 54 | 276 |

| | | | S | EX | SI | EX |
|----------------|---|-------------------|----|-----|-----|------|
| Felony Level | Primary Offense | Secondary Offense | F | M | F | M |
| D Felony | Assisting a Criminal (35-44-3-2) | | - | 1 | 2 | 1 |
| | Auto Theft, Receiving Stolen Parts (35-43-4-2.5) | | - | 1 | 5 | 3 |
| | Battery (35-42-2-1) | | - | 5 | 1 | 8 |
| | Battery by Bodily Waste (35-42-2-6) | | - | - | 1 | - |
| | Check Deception (35-43-5-5) | | - | _ | 1 | _ |
| | Check Fraud (35-43-5-12) | | - | _ | _ | 1 |
| | Child Exploitation (35-42-4-4) | | - | 1 | - | 1 |
| | Child Solicitation (35-42-4-6) | | - | - | - | 1 |
| | Controlled Substance Registration (35-48-4-14) | | - | 1 | - | 1 |
| | Criminal Confinement (35-42-3-3) | | - | _ | _ | 1 |
| | Criminal Mischief (35-43-1-2) | | _ | 1 | _ | 2 |
| | Criminal Recklessness (35-42-2-2) | | - | 3 | _ | 8 |
| | Dealing Marijuana, Hash Oil, or Hashish (35-48-4-10) | | _ | _ | _ | 1 |
| | Dealing Subs. Represent as Cntrld Subs. (35-48-4-4.5) | | _ | 1 | _ | 2 |
| | Domestic Battery (35-42-2-1.3) | | _ | 3 | _ | 15 |
| | Driving While Intoxicated (9-11-2-3) | | _ | _ | _ | 1 |
| | Driving While Suspended/Oper Veh HTV (9-30-10-16) | | 1 | 3 | 1 | 12 |
| | Fail to Stop Accident w/Injury (9-26-1-1) | | - | - | 2 | - 12 |
| | Failure to Register as a Sex Offender (11-8-8-17) | | | 1 | 1 | 6 |
| | _ | | _ | 1 | - | 4 |
| | Failure to Return to Lawful Detention (35-44-3-5) | | - | 1 | 1 | 2 |
| | Forgery, Counterfeit (35-43-5-2) | | | | | |
| | Fraud (35-43-5-4) | | 1 | 1 | 3 | 4 |
| | Home Improvement Fraud (35-43-6-12) | | - | - | - | 2 |
| | Identity Deception (35-43-5-3.5) | | - | - | - | 2 |
| | Intimidation (35-45-2-1) | | - | 1 | - | 5 |
| | Maintaining a Common Nuisance (35-48-4-13) | | - | 6 | 1 | 8 |
| | Neglect of a Dependent (35-46-1-4) | | 3 | - | 5 | 2 |
| | Non-Support of a Child (35-46-1-5) | | - | 5 | - | 19 |
| | Obstruction of Justice (35-44-3-4) | | - | - | - | 1 |
| | Operating Vehicle Intox-Prior (9-30-5-3) | | 6 | 12 | 9 | 30 |
| | Operating Vehicle Intoxicated-Contrlld Sub (9-30-5-1) | | - | 1 | - | 2 |
| | Operating Vehicle Intoxicated-Endanger (9-30-5-2) | | - | 2 | - | 7 |
| | Operating Vehicle Intoxicated-Serious Injury (9-30-5-4) | | - | - | - | 1 |
| | Poss. of Marijuana, Hash Oil, or Hashish (35-48-4-11) | | 1 | 5 | 1 | 15 |
| | Possession - Syringe/Needle (16-42-19-18) | | 1 | 4 | 3 | 8 |
| | Possession of Cocaine or Narcotic Drug (35-48-4-6) | | 2 | 2 | 5 | 7 |
| | Possession of Controlled Substance (35-48-4-7) | | 3 | 8 | 8 | 21 |
| | Possession of Methamphetamine (35-48-4-6.1) | | 5 | 3 | 10 | 16 |
| | Possession of Paraphernalia (35-48-4-8.3) | | - | - | 1 | 1 |
| | Possession of Precursors (35-48-4-14.5) | | 2 | 1 | 3 | 6 |
| | Possession/Use of Legend Drug (16-42-19-13) | | - | 2 | 1 | 2 |
| | Prescription Fraud (35-43-5-1) | | - | - | 1 | - |
| | Prostitution (35-45-4-2) | | - | - | 1 | - |
| | Residential Entry (35-43-2-1.5) | | - | 5 | - | 9 |
| | Resisting Law Enforcement (35-44-3-3) | | 1 | 3 | 2 | 7 |
| | Sexual Battery (35-42-4-8) | | - | 1 | - | 2 |
| | Sexual Misconduct with a Minor (35-42-4-9) | | 1 | _ | 1 | 1 |
| | Stalking (35-45-10-5) | | - | _ | - | 1 |
| | Strangulation (35-42-2-9) | | - | 3 | _ | 4 |
| | Theft, Receiving Stolen Property (35-43-4-2) | | 14 | 23 | 39 | 93 |
| | Uttering Forged Prescription (16-42-19-26) | | - | - | - | 1 |
| | Violation-1935 Firearms (35-47-5-4.1) | | _ | _ | _ | 1 |
| | Voyeurism (35-45-4-5) | | _ | 1 | - | 2 |
| D Felony Total | , of carmin (or to to) | | 41 | 112 | 109 | 350 |

Mar-16 This Calendar Year

| | | | S | EX | S | EX |
|-------------------|--|--------------------|---|----|---|----|
| Felony Level | Primary Offense | Secondary Offense | F | M | F | M |
| Level 1 Felony | Aggravated Battery (35-42-2-1.5) | | = | - | - | 1 |
| | Attempt to Commit a Felony (35-41-5-1) | Murder (35-42-1-1) | - | 2 | - | 5 |
| | Burglary (35-43-2-1) | | - | - | - | 1 |
| | Child Molesting (35-42-4-3) | | - | 3 | - | 9 |
| | Neglect of a Dependent/Death (35-46-1-4) | | - | - | 1 | 1 |
| | Rape (35-42-4-1) | | - | 1 | - | 3 |
| vel 1 Felony Tota | ıl | | | 6 | 1 | 20 |
| | | | | | | |

| | | | Ma | r-16 | This Cale | ndar Year |
|---------------------|--|---------------------------------------|----|------|-----------|-----------|
| | | | Sl | EX | SI | EX |
| Felony Level | Primary Offense | Secondary Offense | F | M | F | M |
| Level 2 Felony | Aiding, Inducing or Causing an Offense (35-41-2-4) | Burglary (35-43-2-1) | - | 1 | - | 1 |
| | | Dealing Methamphetamine (35-48-4-1.1) | - | - | - | 1 |
| | Attempt to Commit a Felony (35-41-5-1) | Robbery (35-42-5-1) | - | - | - | 1 |
| | Battery (35-42-2-1) | | - | - | - | 1 |
| | Burglary (35-43-2-1) | | - | 2 | - | 5 |
| | Conspiracy (35-41-5-2) | Burglary (35-43-2-1) | - | - | - | 1 |
| | Dealing Cocaine or Narcotic Drug (35-48-4-1) | | - | 8 | 1 | 16 |
| | Dealing Methamphetamine (35-48-4-1.1) | | - | 7 | 1 | 15 |
| | Dealing Sched I, II, or III Cntrld Sub (35-48-4-2) | | - | - | - | 2 |
| | Kidnapping (35-42-3-2) | | - | - | - | 1 |
| | Robbery (35-42-5-1) | | - | 1 | - | 6 |
| | Voluntary Manslaughter (35-42-1-3) | | - | 3 | - | 8 |
| Level 2 Felony Tota | al | | - | 22 | 2 | 58 |

| | | | | r-16 | This Cale | ndar Year |
|--------------------|---|--|----|------|-----------|-----------|
| | | | SI | EΧ | SI | EX |
| Felony Level | Primary Offense | Secondary Offense | F | M | F | M |
| Level 3 Felony | Accident/Failure to Stop-Serious Inj/Death (9-26-1-1.1) | | - | - | - | 2 |
| | Aggravated Battery (35-42-2-1.5) | | 2 | 7 | 2 | 17 |
| | Aiding, Inducing or Causing an Offense (35-41-2-4) | Dealing Methamphetamine (35-48-4-1.1) | - | - | - | 1 |
| | | Robbery (35-42-5-1) | - | 2 | - | 2 |
| | Attempt to Commit a Felony (35-41-5-1) | Aggravated Battery (35-42-2-1.5) | - | 1 | - | 2 |
| | | Kidnapping (35-42-3-2) | - | - | - | 1 |
| | Battery (35-42-2-1) | | - | 1 | 1 | 3 |
| | Burglary (35-43-2-1) | | - | 1 | - | 2 |
| | Child Molesting (35-42-4-3) | | - | 4 | - | 7 |
| | Conspiracy (35-41-5-2) | Dealing Cocaine or Narcotic Drug (35-48-4-1) | - | - | 1 | - |
| | | Dealing Methamphetamine (35-48-4-1.1) | - | - | - | 2 |
| | Criminal Confinement (35-42-3-3) | | - | 2 | - | 8 |
| | Dealing Cocaine or Narcotic Drug (35-48-4-1) | | 2 | 3 | 3 | 8 |
| | Dealing Methamphetamine (35-48-4-1.1) | | 2 | 3 | 3 | 8 |
| | Dealing Sched IV Cntrld Sub (35-48-4-3) | | - | 1 | - | 1 |
| | Kidnapping (35-42-3-2) | | - | - | 1 | - |
| | Neglect of a Dependent/Death (35-46-1-4) | | 1 | 2 | 1 | 4 |
| | Possession of Cocaine or Narcotic Drug (35-48-4-6) | | - | - | 1 | 4 |
| | Possession of Methamphetamine (35-48-4-6.1) | | - | - | 2 | 3 |
| | Rape (35-42-4-1) | | - | 1 | - | 3 |
| | Resisting Law Enforcement (35-44.1-3-1) | | - | - | - | 1 |
| | Robbery (35-42-5-1) | | 1 | 14 | 5 | 43 |
| vel 3 Felony Total | <u> </u> | | 8 | 42 | 20 | 122 |

| | Primary Offense | | | EX | SEX | |
|--------------------|--|--|----|----|-----|-----|
| Felony Level | | Secondary Offense | F | M | F | M |
| Level 4 Felony | Aiding, Inducing or Causing an Offense (35-41-2-4) | BURGLARY (35-43-2-1) | - | - | - | 2 |
| | | Dealing Cocaine or Narcotic Drug (35-48-4-1) | - | - | - | 1 |
| | | Dealing Methamphetamine (35-48-4-1.1) | - | 1 | - | 1 |
| | | Felon in Possession of a Firearm (35-47-4-5) | - | - | - | 1 |
| | Arson (35-43-1-1) | | 1 | 2 | 1 | 3 |
| | BURGLARY (35-43-2-1) | | 3 | 20 | 6 | 68 |
| | Child Molesting (35-42-4-3) | | - | 3 | 1 | 9 |
| | Child Solicitation (35-42-4-6) | | - | 1 | - | 1 |
| | Conspiracy (35-41-5-2) | BURGLARY (35-43-2-1) | - | - | - | 1 |
| | | Dealing Cocaine or Narcotic Drug (35-48-4-1) | - | - | - | 1 |
| | Dealing Cocaine or Narcotic Drug (35-48-4-1) | | 5 | 4 | 7 | 26 |
| | Dealing Methamphetamine (35-48-4-1.1) | | 1 | 10 | 5 | 28 |
| | Dealing Sched I, II, or III Cntrld Sub (35-48-4-2) | | 1 | - | 1 | - |
| | Felon in Possession of a Firearm (35-47-4-5) | | - | 8 | - | 24 |
| | Operating Vehicle Intoxicated/Death (9-30-5-5) | | - | 1 | - | 1 |
| | POSSESSION OF DANGEROUS DEVICE (35-44.1-3-7) | | - | - | - | 2 |
| | Possession of Cocaine or Narcotic Drug (35-48-4-6) | | - | 1 | - | 4 |
| | Possession of Methamphetamine (35-48-4-6.1) | | - | 1 | - | 5 |
| | Sexual Misconduct with a Minor (35-42-4-9) | | - | 3 | - | 9 |
| evel 4 Felony Tota | I | | 11 | 55 | 21 | 187 |

Mar-16 This Calendar Year SEX SEX **Primary Offense** Felony Level Secondary Offense M M Accident/Failure to Stop-Serious Inj/Death (9-26-1-8) Level 5 Felony 1 BURGLARY (35-43-2-1) Aiding, Inducing or Causing an Offense (35-41-2-4) 1 **DEALING IN METHAMPHETAMINE (35-48-4-1** 3 Dealing Cocaine or Narcotic Drug (35-48-4-1) 1 Robbery (35-42-5-1) BURGLARY (35-43-2-1) Attempt to Commit a Felony (35-41-5-1) 1 Child Exploitation (35-42-4-4) 1 Robbery (35-42-5-1) 3 TRAFFICKING WITH AN INMATE (35-44.1-3-5 1 BATTERY (35-42-2-1) 18 13 47 BURGLARY (35-43-2-1) 22 57 **CRIMINAL CONFINEMENT (35-42-3-3)** 4 8 Child Exploitation (35-42-4-4) 2 Child Solicitation (35-42-4-6) 5 8 Conspiracy (35-41-5-2) BURGLARY (35-43-2-1) 1 **DEALING IN METHAMPHETAMINE (35-48-4-1** 3 Dealing Sched I, II, or III Cntrld Sub (35-48-4-2) 1 Robbery (35-42-5-1) 1 Corrupt Business Influence (35-45-6-2) 4 5 Criminal Recklessness (35-42-2-2) 10 1 DEALING IN METHAMPHETAMINE (35-48-4-1.1) 13 15 40 Dangerous Control of a Handgun (35-47-10-6) 1 Dealing Cocaine or Narcotic Drug (35-48-4-1) 15 20 31 3 8 Dealing Methamphetamine (35-48-4-1.1) 4 2 Dealing Sched I, II, or III Cntrld Sub (35-48-4-2) Dealing Sched IV Cntrld Sub (35-48-4-3) 1 Dealing/Poss. Look-Alike Subs (35-48-4-4.6) 2 2 ESCAPE (35-44.1-3-4) 4 Failure to Register as a Sex Offender (11-8-8-17) 6 15 Firearm w/in One Mile of School (35-47-2-1) 18 46 Fraud on Financial Institution (35-43-5-8) 9 **Intimidation (35-45-2-1)** 16 Kidnapping (35-42-3-2) Neglect of a Dependent/Death (35-46-1-4) 2 Non-Support of Dependent Child (35-46-1-5) OP VEH AFT LIFE SUSP (9-30-10-17) 22 2 56 Obliterating Handgun I.D. (35-47-2-18) 2 3 4 Operating Vehicle Intoxicated/Death (9-30-5-5)

| Mar-16 | Thic | Calenda | r Vea |
|--------|------|---------|-------|
| | | | |

| Felony Level | | | S | SEX | | EX |
|-------------------|---|-------------------|----|-----|----|-----|
| | Primary Offense | Secondary Offense | F | M | F | M |
| Level 5 Felony | POSSESSION OF SYRINGES OR NEEDLES 16-42-19-18 | | 1 | 2 | 1 | 2 |
| Cont. | Possession OF Dangerous Device (35-44.1-3-7) | | - | - | 1 | - |
| | Possession of Cocaine or Narcotic Drug 35-48-4-6 | | - | 3 | - | 13 |
| | Possession of Precursors (35-48-4-14.5) | | - | - | - | 3 |
| | Reckless Homicide (35-42-1-5) | | - | - | 1 | 3 |
| | Resisting Law Enforcement (35-44.1-3-1) | | - | - | - | 1 |
| | Robbery (35-42-5-1) | | 2 | 8 | 2 | 22 |
| | Sexual Misconduct with a Minor (35-42-4-9) | | - | 2 | - | 11 |
| | Stalking (35-45-10-5) | | - | 1 | - | 6 |
| | TRAFFICKING WITH AN INMATE (35-44.1-3-5) | | 1 | 1 | 3 | 1 |
| | Theft, Receiving Stolen Property (35-43-4-2) | | - | 1 | - | 1 |
| | Unlawful Transfer of Handgun Ownership (35-47-2-7(B)) | | - | - | - | 1 |
| vel 5 Felony Tota | ıl | | 29 | 171 | 73 | 461 |

| Mor. 16 | This C | 'alandar | · Voor |
|---------|--------|----------|--------|

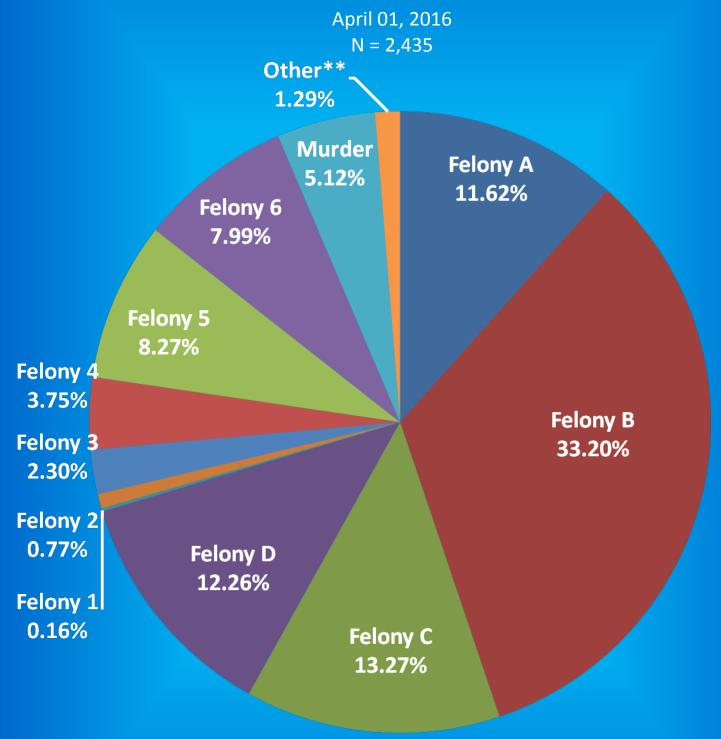
| | | | | EΧ | SEX | |
|-------------------|---|---|--------|-----------------|-----------------|---|
| Felony Level | Primary Offense S | Secondary Offense | F | M | F | M |
| Level 6 Felony | Aiding, Inducing or Causing an Offense (35-41-2-4) | Criminal Confinement (35-42-3-3) | - | - | - | 1 |
| | Arson (35-43-1-1) | | - | 1 | - | 1 |
| | Attempt to Commit a Felony (35-41-5-1) | RESIDENTIAL ENTRY (35-43-2-1.5) | - | - | - | 1 |
| | Auto Theft, Receiving Stolen Parts (35-43-4-2.5) | | - | 3 | - | 7 |
| | BATTERY 35-42-2-1 | | - | 1 | 1 | 3 |
| | CRIMINAL CONFINEMENT (35-42-3-3) | | - | 1 | - | 3 |
| | CRIMINAL RECKLESSNES (35-42-2-2) | | - | - | 1 | |
| | CRIMINAL TRESPASS (35-43-2-2) | | - | 1 | - | 2 |
| | Dealing Marijuana, Hash Oil, or Hashish (35-48-4-10) | | - | 1 | - |] |
| | Dealing Subs. Represent as Cntrld Subs. (35-48-4-4.5) | | - | 1 | - | 2 |
| | ESCAPE 35-44.1-3-4 | | - | 2 | 5 | 3 |
| | FAIL TO REGR SEX OFF (11-8-8-17) | | - | 1 | - | |
| | FORGERY, COUNTERFEITING, APPLICATION FRAUD (35-43 | 1-5-2) | 1 | 2 | 2 | : |
| | INTIMIDATION (35-45-2-1) | | - | 3 | - | 4 |
| | INVASION OF PRIVACY (35-46-1-15.1) | | - | 4 | - | |
| | Identity Deception (35-43-5-3.5) | | - | - | 1 | |
| | Insurance Fraud (35-43-5-4.5) | | - | 1 | 1 | |
| | Maintaining Common Nuisance (35-48-4-13) | | - | - | - | : |
| | Neglect of a Dependent/Death (35-46-1-4) | | - | 1 | - | |
| | Non-Support of Dependent Child (35-46-1-5) | | - | - | 1 | |
| | OPER VEHICLE - INTOX - PREV CONVICTION (9-30-5-3) | | - | 1 | - | |
| | H | Habitual Offender Controlled Substance (35-50-2- | - | - | - | |
| | Obstruction of Justice (35-44.1-2-2) | | - | - | 1 | |
| | Operating Vehicle Intoxicated-Endanger (9-30-5-2) | | - | 1 | - | |
| | Operating Vehicle-Habitual Violation (9-30-10-16) | | 1 | 1 | 3 | : |
| | POSSESSION OF CHILD PORNOGRAPHY (35-42-4-4(C)) | | - | - | - | |
| | POSSESSION OF SYRINGES OR NEEDLES (16-42-19-18) | | - | 2 | 1 | |
| | PROSTITUTION (35-45-4-2) | | - | - | 1 | |
| | Possession of Cocaine or Narcotic Drug (35-48-4-6) | | - | 2 | 3 | 1 |
| | Possession of Methamphetamine (35-48-4-6.1) | | 1 | 3 | 2 | 7 |
| | RESIDENTIAL ENTRY (35-43-2-1.5) | | 1 | - | 1 | 2 |
| | RESISTING LAW ENFORC (35-44.1-3-1) | | - | 2 | - | 4 |
| | Theft, Receiving Stolen Property (35-43-4-2) | | 4 | 12 | 10 | 3 |
| vel 6 Felony Tota | | | 4 8 | 12 47 | 10 34 | _ |

| | | | SEX | S | EX |
|--------------------|-------------------------------|-------------------|---------|-----------|------------|
| Felony Level | Primary Offense | Secondary Offense | F M | F | M |
| Habitual Off | Habitual Offender (35-50-2-8) | | | - | 1 |
| Habitual Off Total | | | | - | 1 |
| | | | Mar-16 | This Calo | endar Year |
| | | | SEX | S | EX |
| Felony Level | Primary Offense | Secondary Offense | F M | F | M |
| Murder (35-42-1-1) | Murder (35-42-1-1) | | - 14 | 2 | 30 |
| Murder Total | | | - 14 | 2 | 30 |
| | | | Mar-16 | This Cale | endar Yeaı |
| | | | SEX | S | EX |
| | | | F M | F | M |
| Grand Total | | | 134 731 | 392 | 2043 |

Mar-16 This Calendar Year

Graph A

Female Population by Most Serious Offense Felony Level*

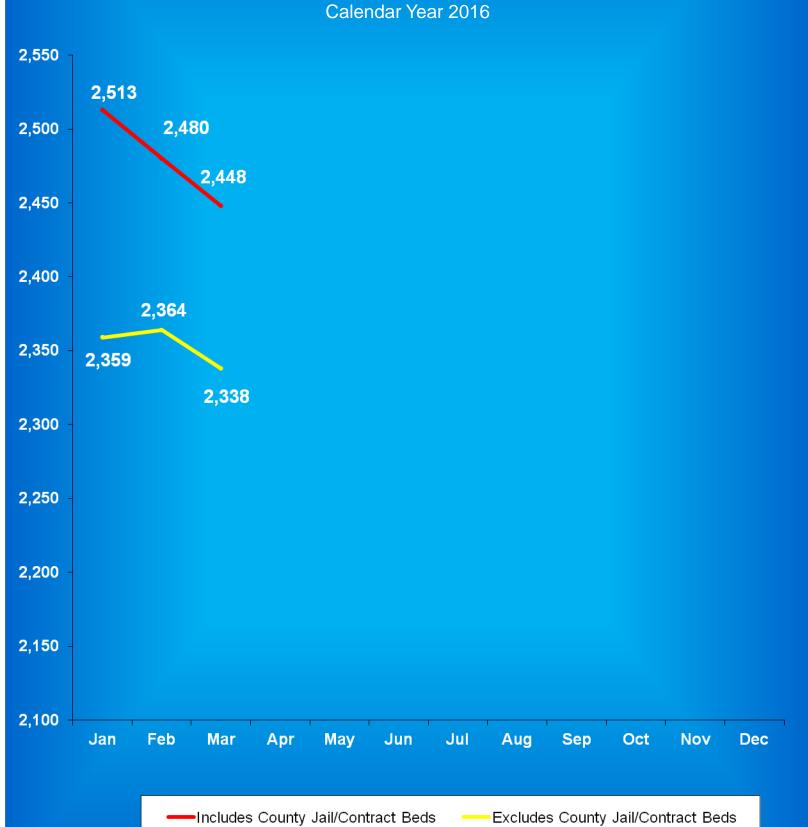


[•] Includes Offenders Held in County Jails and Contracted Beds

^{**} Other includes Safekeepers, Predispositions, Habitual Offenders, Misdemeanants, and Unknowns

Graph B

Average Daily Adult Female Offender Populations



Graph C

Adult Females Held in County Jails March 2016

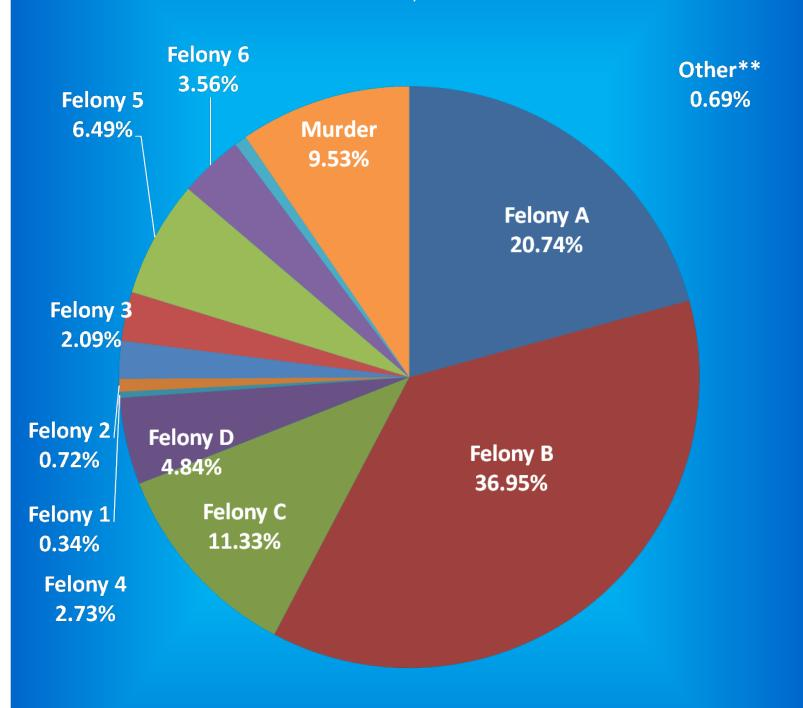


- Offenders held in county jails are newly sentenced offenders with completed court documents who are awaiting transfer to a DOC facility.
- Jail counts are a dynamic number that are affected by a variety of factors, including; sentencing trends, available DOC beds, and intake process completion.

Graph D

Male Population by Most Serious Offense Felony Level*

April 01, 2016 N = 24,320

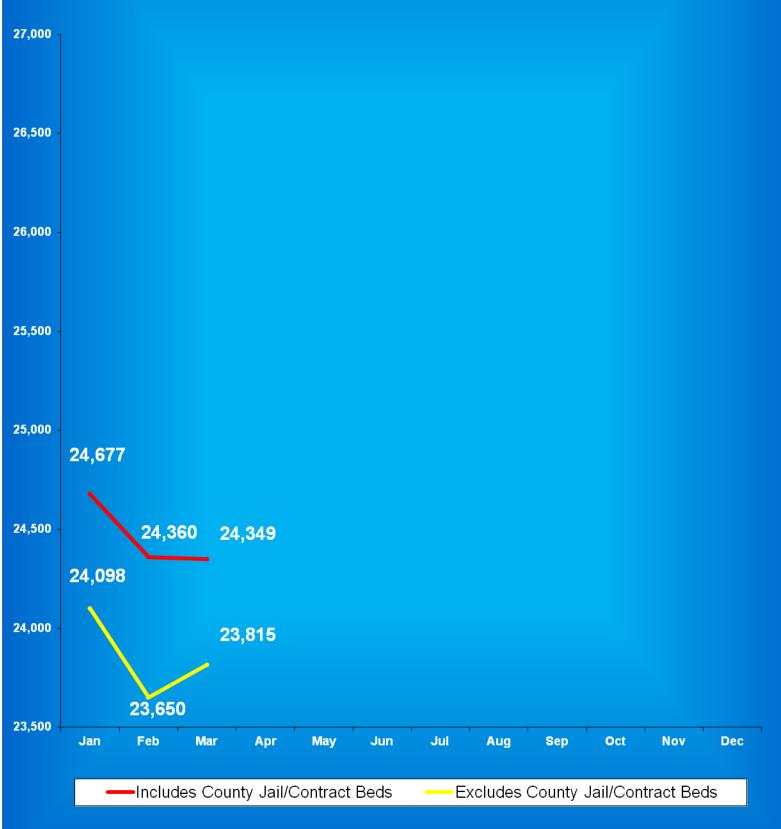


[•] Includes Offenders Held in County Jails and Contracted Beds

^{**} Other includes Safekeepers, Predispositions, Habitual Offenders, Misdemeanants, and Unknowns

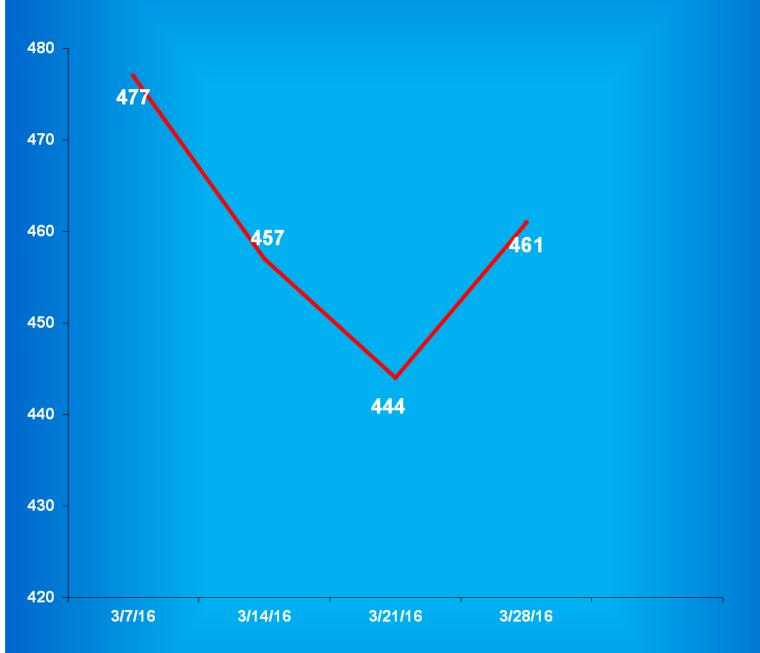
Graph E

Average Daily Adult Male Offender Populations
Calendar Year 2016



Graph F

Adult Males Held in County Jails March 2016



- Offenders held in county jails are newly sentenced offenders with completed court documents who are awaiting transfer to a DOC facility.
- Jail counts are a dynamic number that are affected by a variety of factors, including; sentencing trends, available DOC beds, and intake process completion.



Juvenile Offender Statistics



Indiana Department Of Correction Table 13 Monthly Facility Admissions and Releases

Juvenile Offenders March 2016

| | Admis | sions of All Juver | nile Males | |
|------------|--------------|--------------------|-------------|--------------|
| New | Re- | Parolee Return | Return From | Diagnostics/ |
| Commitment | Commitment | | Escape | Walk-Thrus |
| 51 | 18 | | 0 | 4 |
| | Relea | ses of All Juveni | le Males | |
| Discharge | Parol | e | Escape | Diagnostics/ |
| 41 | 7 | | 0 | Walk-Thrus |
| | Admiss | ions of All Juveni | le Females | |
| New | Re- | Parolee Return | Return From | Diagnostics/ |
| Commitment | Commitment | | Escape | Walk-Thrus |

| _ | _ | | _ | |
|---|---|--|---|--|
| | | | | |
| | | | | |
| | | | | |

Releases of All Juvenile Females

0

9

2

DischargeParoleEscapeWalk-Thrus9503

Sources:

0

SAS - mnthadm4_pgm_tbl13.pgm SAS - mnthext4_pgm_tbl13.pgm

2

Diagnostics/

Table 14

New Admissions by County of Commitment - Juveniles

March 2016

| | A dunio | rian Trona | Marc | n 2016 | A dmia | ion Tymo | |
|-------------|----------------|------------|-------|-------------|----------------|------------|-------|
| | | sion Type | | | | sion Type | |
| County | New Commits | Re Commits | Total | County | New Commits | Re Commits | Total |
| Adams | 0 | 0 | 0 | Madison | 1 | 1 | 2 |
| Allen | 3 | 0 | 3 | Marion | 6 | 3 | 9 |
| Bartholomew | 0 | 0 | 0 | Marshall | 0 | 1 | 1 |
| Benton | 0 | 0 | 0 | Martin | 0 | 0 | 0 |
| Blackford | 1 | 0 | 1 | Miami | 0 | 0 | 0 |
| Boone | 0 | 0 | 0 | Monroe | 0 | 0 | 0 |
| Brown | 0 | 0 | 0 | Montgomery | 1 | 0 | 1 |
| Carroll | 0 | 0 | 0 | Morgan | 0 | 1 | 1 |
| Cass | 0 | 0 | 0 | Newton | 0 | 0 | 0 |
| Clark | 0 | 0 | 0 | Noble | 0 | 1 | 1 |
| Clay | 2 | 0 | 2 | Ohio | 0 | 0 | 0 |
| Clinton | 1 | 0 | 1 | Orange | 0 | 0 | 0 |
| Crawford | 0 | 0 | 0 | Owen | 0 | 0 | 0 |
| Daviess | 0 | 0 | 0 | Parke | 0 | 0 | 0 |
| Dearborn | 1 | 0 | 1 | Perry | 0 | 0 | 0 |
| Decatur | 2 | 0 | 2 | Pike | 0 | 0 | 0 |
| DeKalb | 2 | 0 | 2 | Porter | 3 | 0 | 3 |
| Delaware | 1 | 0 | 1 | Posey | 0 | 0 | 0 |
| Dubois | 0 | 1 | 1 | Pulaski | 0 | 0 | 0 |
| Elkhart | 2 | 1 | 3 | Putnam | 0 | 0 | 0 |
| Fayette | 1 | 0 | 1 | Randolph | 0 | 0 | 0 |
| Floyd | 0 | 0 | 0 | Ripley | 1 | 0 | 1 |
| Fountain | 0 | 0 | 0 | Rush | 0 | 0 | 0 |
| Franklin | 0 | 0 | 0 | St. Joseph | 1 | 5 | 6 |
| Fulton | 0 | 0 | 0 | Scott | 0 | 0 | 0 |
| Gibson | 1 | 0 | 1 | Shelby | 2 | 0 | 2 |
| Grant | 1 | 2 | 3 | Spencer | 0 | 0 | 0 |
| Greene | 0 | 0 | 0 | Starke | 0 | 0 | 0 |
| Hamilton | 0 | 1 | 1 | Steuben | 0 | 0 | 0 |
| Hancock | 0 | 0 | 0 | Sullivan | 1 | 0 | 1 |
| Harrison | 0 | 0 | 0 | Switzerland | 0 | 0 | 0 |
| Hendricks | 1 | 0 | 1 | Tippecanoe | 3 | 0 | 3 |
| Henry | 0 | 0 | 0 | Tipton | 0 | 0 | 0 |
| Howard | 1 | 0 | 1 | Union | 0 | 0 | 0 |
| Huntington | 0 | 0 | 0 | Vanderburgh | 1 | 1 | 2 |
| Jackson | 0 | 0 | 0 | Vermillion | 0 | 0 | 0 |
| Jasper | 0 | 0 | 0 | Vigo | 1 | 0 | 1 |
| Jay | 0 | 0 | 0 | Wabash | 1 | 0 | 1 |
| Jefferson | 0 | 0 | 0 | Warren | 0 | 0 | 0 |
| Jennings | 0 | 0 | 0 | Warrick | 1 | 0 | 1 |
| Johnson | 0 | 0 | 0 | Washington | 1 | 0 | 1 |
| Knox | 0 | 0 | 0 | Wayne | 1 | 0 | 1 |
| Kosciusko | 2 | 0 | 2 | Wells | 1 | 0 | 1 |
| LaGrange | 0 | 1 | 1 | White | 0 | 0 | 0 |
| Lake | 11 | 0 | 11 | Whitley | 0 | 0 | 0 |
| LaPorte | 0 | 1 | 1 | Unknown | 1 | 0 | 1 |
| Lawrence | 0 | 0 | 0 | Totals | 60 | 20 | 80 |

This data is based on most serious offense and excludes parole violations.

 $Source: Mnthadm4_pgm_tbl14.pgm$

Table 15

Monthly Releases by County of Commitment - Juveniles

March 2016

| | Relaese | Туре | | | Relaese | Туре | |
|-------------|-----------|--------|-------|-------------|----------------|------------|----------------|
| County | Discharge | Parole | Total | County | Discharge | Parole | Total |
| Adams | 0 | 0 | 0 | Madison | 0 | 0 | 0 |
| Allen | 6 | 1 | 7 | Marion | 4 | 0 | 4 |
| Bartholomew | 1 | 0 | 1 | Marshall | 0 | 0 | 0 |
| Benton | 1 | 0 | 1 | Martin | 0 | 0 | 0 |
| Blackford | 0 | 0 | 0 | Miami | 0 | 0 | 0 |
| Boone | 0 | 0 | 0 | Monroe | 0 | 0 | 0 |
| Brown | 0 | 0 | 0 | Montgomery | 1 | 1 | 2 |
| Carroll | 0 | 1 | 1 | Morgan | 0 | 0 | 0 |
| Cass | 1 | 2 | 3 | Newton | 0 | 0 | 0 |
| Clark | 1 | 0 | 1 | Noble | 0 | 0 | 0 |
| Clay | 0 | 0 | 0 | Ohio | 0 | 0 | 0 |
| Clinton | 2 | 0 | 2 | Orange | 0 | 0 | 0 |
| Crawford | 0 | 0 | 0 | Owen | 1 | 0 | 1 |
| Daviess | 0 | 0 | 0 | Parke | 0 | 0 | 0 |
| Dearborn | 1 | 0 | 1 | Perry | 0 | 0 | 0 |
| Decatur | 1 | 0 | 1 | Pike | 0 | 0 | 0 |
| DeKalb | 0 | 0 | 0 | Porter | 2 | 1 | 3 |
| Delaware | 1 | 0 | 1 | Posey | 2 | 0 | 2 |
| Dubois | 0 | 0 | 0 | Pulaski | 0 | 0 | 0 |
| Elkhart | 2 | 0 | 2 | Putnam | 0 | 0 | 0 |
| Fayette | 0 | 0 | 0 | Randolph | 0 | 0 | 0 |
| Floyd | 0 | 0 | 0 | Ripley | 0 | 0 | 0 |
| Fountain | 0 | 0 | 0 | Rush | 0 | 0 | 0 |
| Franklin | 0 | 0 | 0 | St. Joseph | 2 | 0 | 2 |
| Fulton | 0 | 0 | 0 | Scott | 0 | 0 | 0 |
| Gibson | 0 | 0 | 0 | Shelby | 0 | 0 | 0 |
| Grant | 0 | 0 | 0 | Spencer | 0 | 0 | 0 |
| Greene | 0 | 0 | 0 | Starke | 0 | 0 | 0 |
| Hamilton | 0 | 0 | 0 | Steuben | 0 | 0 | 0 |
| Hancock | 0 | 0 | 0 | Sullivan | 0 | 0 | 0 |
| Harrison | 0 | 0 | 0 | Switzerland | 0 | 0 | 0 |
| Hendricks | 2 | 0 | 2 | Tippecanoe | 1 | 0 | 1 |
| Henry | 0 | 0 | 0 | Tipton | 0 | 0 | 0 |
| Howard | 1 | 3 | 4 | Union | 0 | 0 | 0 |
| Huntington | 1 | 0 | 1 | Vanderburgh | 2 | 1 | 3 |
| Jackson | 0 | 0 | 0 | Vermillion | 0 | 0 | 0 |
| Jasper | 0 | 0 | 0 | Vigo | 1 | 0 | 1 |
| Jay | 0 | 0 | 0 | Wabash | 0 | 0 | 0 |
| Jefferson | 0 | 0 | 0 | Warren | 0 | 0 | 0 |
| Jennings | 0 | 1 | 1 | Warrick | 0 | 0 | 0 |
| Johnson | 0 | 0 | 0 | Washington | 0 | 0 | 0 |
| Knox | 1 | 0 | 1 | Wayne | 1 | 0 | 1 |
| Kosciusko | 0 | 0 | 0 | Wells | 2 | 0 | 2 |
| LaGrange | 0 | 0 | 0 | White | 0 | 0 | 0 |
| Ladrange | 6 | 0 | 6 | Whitley | 0 | 0 | 0 |
| LaPorte | 2 | 0 | 2 | Unknown | <u>0</u> | <u>1</u> | |
| | 1 | 0 | 1 | | <u>∪</u> 50 | 1 <u>1</u> | $\frac{1}{62}$ |
| Lawrence | 1 | U | 1 | Totals | 50 | 14 | 04 |

Some discharges may be releases to County Probation - data is unable to be separated.

Diagnostics and Escapes are excluded.

Source: Mnthext4_pgm_tbl15.pgm

Total Number of Committing Offenses for Juveniles Committed to the Indiana Department of Correction

March 2016

THE NUMBER OF OFFENSES **OFFENSE** (Citation Code) This Month This Calendar Year LEVEL I **Female** Male **Female** Aggravated Battery (35-42-2-1.5) Arson (35-43-1-1) Battery (35-42-2-1) Battery by Bodily Waste (35-42-2-6) Burglary (35-43-2-1) 12. Carjacking (35-42-5-2) Carrying Handgun w/o License (35-47-2-1) Changing, Altering, Removing, Obliterating ID of Handgun (35-47-2-18) Child Exploitation (35-42-4-4) Child in Possession of Handgun (35-47-10-5) Child Molesting (35-42-4-3) Child Seduction (35-42-4-7) Child Selling (35-46-1-4) Child Solicitation (35-42-4-6) Consumer Product Tampering (35-45-8-3) Criminal Confinement (35-42-3-3) Criminal Gang Intimidation (35-45-9-4) Criminal Gang Recruitment Criminal Deviate Conduct (35-42-4-2) Criminal Recklessness (35-42-2-2) Dealing in a Sawed-Off Shotgun (35-47-5-4.1) Distribution of a Destructive Device (IC 35-47.5-5-5) Domestic Battery (35-42-2-1.3) Driving While Intoxicated Resulting in Death (9-30-5-5) False, Altering Handgun License (35-47-2-22) False Application for Handgun (35-47-2-8) Feticide (35-42-1-6) Handgun, False ID (35-47-2-17) Incest (35-46-1-3) Interference with Custody (35-42-3-4) Intimidation (35-45-2-1) Involuntary Manslaughter (35-42-1-4) Kidnapping (35-42-3-2) Murder (35-42-1-1) Neglect of a Dependent (35-46-1-4) Operation of a Machine Gun/Hurling a Bomb (35-47-5-9) Overpass Mischief (35-42-2-5) Pointing a Firearm (35-47-4-3) Possession of Firearm on School Property (35-47-9-2) Possession of a Machine Gun or Bomb (35-47-5-9) Rape (35-42-4-1) Reckless Homicide (35-42-1-5)

Resisting Law Enforcement (35-44-3-3)

Robbery (35-42-5-1)

LEVEL I (Cont.)

THE NUMBER OF OFFENSES

| LEVEL I (Cont.) | TE | IE NUMBER | OF OFFENSES | |
|--|---------|-----------|-------------|---------|
| | This Mo | onth | This Calend | ar Year |
| | Female | Male | Female | Male |
| Sell, Manufacture, Possess, Purchase Explosive (35-47-5-1) | 0 | 0 | 0 | 0 |
| Sell, Transfer, HIV Blood (35-42-1-7) | 0 | 0 | 0 | 0 |
| Selling, Transferring, Giving Handgun to Under 18 (35-47-2-7) | 0 | 0 | 0 | 0 |
| Sexual Battery (35-42-4-8) | 0 | 0 | 0 | 0 |
| Sexual Misconduct (35-44-1-5) | 0 | 0 | 0 | 0 |
| Sexual Misconduct with a Minor (35-42-4-9) | 0 | 0 | 0 | 0 |
| Stalking (35-45-10-5) | 0 | 0 | 0 | 0 |
| Strangulation (35-42-2-9) | 0 | 0 | 0 | 0 |
| Unlawful Delivery of Confiscated Firearm (35-47-3-4) | 0 | 0 | 0 | 0 |
| Unlawful Use of Body Armor (35-47-5-13) | 0 | 0 | 0 | 0 |
| Unlawful Use of Stun Gun (35-47-8-5) | 0 | 0 | 0 | 0 |
| Vicarious Sexual Gratification (35-42-4-5) | 0 | 0 | 0 | 0 |
| Voluntary Manslaughter (35-42-1-3) | 0 | 0 | 0 | 0 |
| Sub-Total | 2 | 40 | 3 | 81 |
| 540 2541 | _ | | | 01 |
| LEVEL II | | | | |
| Assisting a Criminal (35-44-3-2) | 0 | 1 | 0 | 1 |
| Chinese Throwing Star (35-47-5-12) | 0 | 0 | 0 | 0 |
| Criminal Gang Activity (35-45-9-3) | 0 | 1 | 0 | 1 |
| Criminal Recklessness (35-42-2-2) | 0 | 0 | 0 | 0 |
| Dealing Anabolic Steroid (16-42-19-27) | 0 | 0 | 0 | 0 |
| Dealing in a Schedule I, II, or III Controlled | 0 | 0 | 0 | 0 |
| Substance (35-48-4-2) | · · | Ü | Ů | Ŭ |
| Dealing in a Schedule IV Controlled Substance (35-48-4-3) | 0 | 0 | 0 | 0 |
| Dealing in a Schedule V Controlled Substance (35-48-4-4) | 0 | 0 | 0 | 0 |
| Dealing in a Substance Represented to be a | 0 | 0 | 0 | 0 |
| Controlled Substance (35-48-4-4.5) | | Ü | | Ü |
| Dealing in Cocaine or Narcotic Drug (35-48-4-1) | 0 | 1 | 0 | 1 |
| Dealing in Marijuana, Hash Oil, or Hashish (35-48-4-10) | 0 | 0 | 0 | 0 |
| Dealing Methamphetamine (35-48-4-1.1) | 0 | 0 | 0 | 0 |
| Delivery of Weapon to Intoxicated Person (35-47-4-1) | 0 | 0 | 0 | 0 |
| Escape/Failure to Return to Lawful Detention (35-44-3-5) | 0 | 0 | 1 | 4 |
| Interference with Custody (35-42-3-4) | 0 | 0 | 0 | 0 |
| Intimidation (35-45-2-1) | 0 | 4 | 0 | 8 |
| Knife with Automatic Blade (35-47-5-2) | 0 | 0 | 0 | 0 |
| Loan Sharking (35-45-7-2) | 0 | 0 | 0 | 0 |
| Maintaining a Common Nuisance (35-48-4-13) | 0 | 0 | 0 | 0 |
| Manufacture, Distribution, Possession of a Substance | 0 | 0 | 0 | 0 |
| Represented to be a Controlled Substance (35-48-4-4.6) | U | U | U | U |
| Neglect of a Dependent (35-46-1-4) | 0 | 0 | 0 | 0 |
| Possession of a Controlled Substance (35-48-4-7) | 0 | 0 | 0 | 2 |
| Possession of a Controlled Substance (35-48-4-7) Possession of a Knife on School Property (35-47-5-2.5) | 0 | 0 | 0 | 0 |
| | | | | 0 |
| Poss precursors w/intent to manufacture etc. (35-48-4-14.5) | 0 | 0 | 0 | 0 |
| Promoting Prostitution (35-45-4-4) | | 0 | | |
| Purchase, Possession or Sale of Stun Gun (35-47-8-5) | 0 | 0 | 0 | 0 |
| Resisting Law Enforcement (35-44-3-3) | 0 | 1 | 0 | 4 |
| Rioting with a Deadly Weapon (35-45-1-2) | 0 | 0 | 0 | 0 |
| Sale, Possession, Use of Legend Drug (16-42-19-27) | 0 | 0 | 0 | 0 |
| Sexual Misconduct with a Minor (35-42-4-9) | 0 | 0 | 0 | 0 |
| Stalking (35-45-10-5) | 0 | 0 | 0 | 0 |
| Trafficking with an Inmate (35-44-3-9) | 0 | 0 | 0 | 0 |
| Use of Stun Gun in Commission of a Crime (35-47-8-5) | 0 | 0 | 0 | 0 |
| Sub-Total | 0 | 8 | 1 | 21 |

THE NUMBER OF OFFENSES

| | TH | OF OFFENSES | | |
|---|--------|-------------|-------------|----------|
| | This M | onth | This Calend | lar Year |
| LEVEL III | Female | Male | Female | Male |
| Accident/Failure to Stop (9-26-1-8) | 0 | 0 | 0 | 0 |
| Accident, Property Damage with Injury (9-26-1-8) | 0 | 0 | 0 | 0 |
| Altering or Damaging Computer (35-43-1-4) | 0 | 0 | 0 | 0 |
| Auto Theft, Receiving Stolen Parts (35-43-4-2.5) | 1 | 4 | 1 | 13 |
| Battery (35-42-2-1) | 1 | 14 | 4 | 18 |
| Beastiality | 0 | 0 | 0 | 0 |
| Bribery (35-44-1-1) | 0 | 0 | 0 | 0 |
| Burglary (35-43-2-1) | 0 | 1 | 0 | 1 |
| Check Deception (35-43-5-5) | 0 | 0 | 0 | 0 |
| Check Fraud (35-43-5-12) | 0 | 0 | 0 | 0 |
| Child Exploitation (35-42-4-4) | 0 | 0 | 0 | 0 |
| Controlled Substance Registration (35-48-4-14) | 0 | 0 | 0 | 0 |
| Conversion (35-43-4-3) | 0 | 6 | 0 | 7 |
| Criminal Mischief (35-43-1-2) | 4 | 5 | 8 | 13 |
| Criminal Recklessness (35-42-2-2) | 0 | 0 | 0 | 1 |
| Criminal Trespass (35-43-2-2) | 0 | 1 | 0 | 5 |
| Dealing in Altered Property (35-43-4-2.3) | 0 | 0 | 0 | 0 |
| Dealing in Marijuana, Hash Oil, or Hashish (35-48-4-10) | 0 | 0 | 0 | 0 |
| Dealing in Paraphernalia (35-48-4-8.5) | 0 | 0 | 0 | 0 |
| Dealing in a Schedule IV Controlled Substance (35-48-4-3) | 0 | 0 | 0 | 0 |
| Distribution of Material Harmful to Minor (35-49-3-3) | 0 | 0 | 0 | 0 |
| Escape/Failure to Return to Lawful Detention (35-44-3-5) | 5 | 4 | 6 | 12 |
| Failure to Appear (35-44-3-6) | 0 | 0 | 0 | 0 |
| False Reporting (35-44-2-2) | 0 | 0 | 0 | 0 |
| Forgery (35-43-5-2) | 0 | 1 | 0 | 1 |
| Fraud (35-43-5-4) | 0 | 0 | 0 | 1 |
| Fraud on Financial Institution (35-45-5-8) | 0 | 0 | 0 | 0 |
| Home Improvement Fraud (35-43-6-13) | 0 | 0 | 0 | 0 |
| Identity Deception (35-43-5-3.5) | 0 | 0 | 0 | 0 |
| Interference with Custody (35-42-3-4) | 0 | 0 | 0 | 0 |
| Interference with Reporting Crime (35-42-2-5) | 0 | 0 | 0 | 0 |
| Invasion of Privacy (35-46-1-15.1) | 0 | 0 | 0 | 0 |
| Manufacture of Paraphernalia (35-48-4-8.1) | 0 | 0 | 0 | 0 |
| Nonsupport of Child (35-46-1-5) | 0 | 0 | 0 | 0 |
| Nonsupport of Spouse (35-46-1-6) | 0 | 0 | 0 | 0 |
| Obscene Performance (35-49-3-1) | 0 | 0 | 0 | 0 |
| Obstructing Fireman (35-44-3-8) | 0 | 0 | 0 | 0 |
| Obstructing Traffic (35-42-2-4) | 0 | 0 | 0 | 0 |
| Obstruction of Justice (35-44-3-4) | 0 | 0 | 0 | 0 |
| Operating Vehicle After Lifetime Forfeiture (9-30-10-17) | 0 | 0 | 0 | 0 |
| Operating Vehicle While Intoxicated (9-30-5-4) | 0 | 0 | 0 | 0 |
| Operating Vehicle While Intoxicated with Prior (9-30-5-3) | 0 | 0 | 0 | 0 |
| · · · · / | | | | |

THE NUMBER OF OFFENSES

| LEVEL III (Cont.) | THI | E NUMBER | OF OFFENSES | | |
|--|----------|----------|--------------|--------|--|
| | This Mon | nth | This Calenda | r Year | |
| | Female | Male | Female | Male | |
| Patronizing a Prostitute (35-45-4-3) | 0 | 0 | 0 | 0 | |
| Perjury (35-44-2-1) | 0 | 0 | 0 | 0 | |
| Possession of Cocaine or Narcotic Drug (35-48-4-6) | 0 | 0 | 0 | 0 | |
| Possession of a Controlled Substance (35-48-4-7) | 0 | 0 | 0 | 2 | |
| Possession/Use of Legend Drug (16-42-19-13) | 0 | 0 | 0 | 0 | |
| Possession of Marijuana, Hash Oil, or Hashish (35-48-4-11) | 0 | 0 | 0 | 0 | |
| Possession of Methamphetamines (35-48-4-6.1) | 0 | 0 | 0 | 1 | |
| | 0 | 0 | 0 | 0 | |
| Possession of Paraphernalia (35-48-4-8.3) | | | | | |
| Possession of a Syringe (16-42-19-18) | 0 | 1 | 0 | 1 | |
| Professional Gambling (35-45-5-3) | 0 | 0 | 0 | 0 | |
| Profiting from Adoption (35-46-1-9) | 0 | 0 | 0 | 0 | |
| Promoting Professional Gambling (35-45-5-4) | 0 | 0 | 0 | 0 | |
| Promoting Prostitution (35-45-4-4) | 0 | 0 | 0 | 0 | |
| Prostitution (35-45-4-2) | 0 | 0 | 0 | 0 | |
| Public Indecency (35-45-4-1) | 0 | 0 | 0 | 0 | |
| Public Nudity (35-45-4-1.5) | 0 | 0 | 0 | 0 | |
| Railroad Mischief (35-42-2-5.5) | 0 | 0 | 0 | 0 | |
| Receiving Stolen Auto Parts (35-43-4-2.5) | 0 | 0 | 0 | 0 | |
| Receiving Stolen Property (35-43-4-2) | 0 | 0 | 0 | 0 | |
| Residential Entry (35-43-2-1.5) | 0 | 1 | 0 | 2 | |
| Resisting Law Enforcement (35-44-3-3) | 1 | 6 | 2 | 13 | |
| Rioting (35-45-1-2) | 0 | 0 | 0 | 0 | |
| Sale, Possession, Use of Legend Drug (16-42-19-27) | 0 | 0 | 0 | 0 | |
| Selling, Distributing, Exhibiting Obscene Material (35-49-3-1) | 0 | 0 | 0 | 0 | |
| Stalking (35-45-10-5) | 0 | 0 | 0 | 0 | |
| | 2 | | | | |
| Theft (35-43-4-2) | 0 | 15 | 5 | 41 | |
| Torture or Mutilation of Animal (35-46-3-12) | | | 0 | 0 | |
| Trafficking with an Inmate (35-44-3-9) | 0 | 0 | 0 | 0 | |
| Unauthorized Possession of Prescription Form (35-48-4-14) | 0 | 0 | 0 | 0 | |
| Unauth Entry/Vehicle (35-43-4-2.7) | 0 | 0 | 0 | 0 | |
| Voyeurism (35-45-4-5) | 0 | 0 | 0 | 0 | |
| Welfare Fraud (35-43-5-7) | 0 | 0 | 0 | 0 | |
| Sub-Total | 14 | 59 | 26 | 132 | |
| | | | | | |
| LEVEL IV | | | | | |
| Absence From Home Detention (35-38-2.5-10) | 0 | 0 | 0 | 0 | |
| Accident/Failure to Stop (9-26-1-8) | 0 | 0 | 0 | 1 | |
| Animal Cruelty (35-46-3-12) | 0 | 0 | 0 | 0 | |
| Assisting a Criminal (35-44-3-2) | 0 | 0 | 0 | 0 | |
| BEATS VERTEBR ANIMAL (35-46-3-12) | 0 | 0 | 0 | 0 | |
| Check Deception (35-43-5-5) | 0 | 0 | 0 | 0 | |
| Common Nuisance (35-48-4-13) | 0 | 0 | 0 | 0 | |
| Computer Trespassing (35-43-2-3) | 0 | 0 | 0 | 0 | |
| Counterfeiting a Driver's License (9-24-18-7) | 0 | 0 | 0 | 0 | |
| Counterfeiting Auto Registration (9-18-2-42) | 0 | 0 | 0 | 0 | |
| Curfew Violation (31-37-2-5) | 0 | 0 | 0 | 1 | |
| Deception (35-43-5-3) | 0 | 0 | 0 | 0 | |
| Deer w/ Illegal Device (14-22-6-1) | 0 | 0 | 0 | 0 | |
| Deer Outside Hours (14-22-6-1) | 0 | 0 | 0 | 0 | |
| | | | | | |
| Disorderly Conduct (35-45-1-3) | 0 | 6 | 5 | 8 | |
| Dissemination of Material Harmful to Minor (35-49-3-3) | 0 | 0 | 0 | 0 | |
| Driving While Intoxicated (9-11-2-3) | 0 | 1 | 0 | 2 | |
| Driving with Suspended License (9-24-19-2) | 0 | 0 | 0 | 0 | |
| Exploitation of Dependent/Endangered Adult (35-46-1-12) | 0 | 0 | 0 | 0 | |
| Failure to Appear (35-44-3-6) | 0 | 0 | 0 | 0 | |
| Failure to Disclose Recruitment (35-46-4-4) | 0 | 0 | 0 | 0 | |
| Failure to Respond to Summons (35-44-3-6.5) | 0 | 0 | 0 | 0 | |
| False Auto Registration (9-18-2-44) | 0 | 0 | 0 | 0 | |
| False Informing (35-44-2-2) | 0 | 0 | 0 | 3 | |
| Flag Desecration (35-45-1-4) | 0 | 0 | 0 | 0 | |
| | | | | | |

(26.4)

THE NUMBER OF OFFENSES

| LEVEL IV (Cont.) | This Mo | | This Calenda | |
|--|---------|------|--------------|------|
| | Female | Male | Female | Male |
| Glue Sniffing (35-46-6-2) | 0 | 0 | 0 | 0 |
| Habitual Disobedience of Parent, Guardian, or | 1 | 0 | 1 | 4 |
| Custodian (Incorrigible) (31-37-2-4) | 1 | U | 1 | 4 |
| Harassment (35-45-2-2) | 0 | 0 | 0 | 0 |
| Home Improvement Fraud (35-43-6-12) | 0 | 0 | 0 | 0 |
| Illegal Consumption of Alcohol (7.1-5-7-7) | 0 | 1 | 2 | 4 |
| Illegal Possession of Alcohol (7.1-5-7-7) | 0 | 1 | 2 | 2 |
| Impairment of ID Number (35-43-7-4) | 0 | 0 | 0 | 0 |
| Interference with Custody (35-42-3-4) | 0 | 0 | 0 | 0 |
| Interfering with Law Enforcement Animal (35-46-3-11) | 0 | 0 | 0 | 0 |
| Invasion of Privacy (35-46-1-15.1) | 0 | 0 | 0 | 0 |
| Leaving Home w/o Permission of Parent, Guardian or | 1 | 0 | 6 | 6 |
| Custodian (Runaway) (31-37-2-2) | 1 | U | O | U |
| Nitrous Oxide Distribution (35-46-6-3) | 0 | 0 | 0 | 0 |
| Obscene Performance (35-49-3-1) | 0 | 0 | 0 | 0 |
| Obstructing Medical Emergency (35-44-3-8.5) | 0 | 0 | 0 | 0 |
| Obstructing Traffic (35-42-2-4) | 0 | 0 | 0 | 0 |
| Official Misconduct (35-44.1-1-1) | 0 | 0 | 0 | 0 |
| | 0 | 0 | | 0 |
| Operating Vehicle While Intoxicated (9-30-5-2) | 0 | 0 | 0 | 0 |
| Operating Vehicle While Intoxicated/Cntrld Sub (9-30-5-1) | | 1 | | 5 |
| Operating Vehicle w/o License (9-24-18-1) | 0 | - | 0 | |
| Operating Vehicle w/o Proof of Financial (9-25-8-2) | | 0 | 0 | 0 |
| Operating Vehicle w/o Registration/Plates (9-18-2-43) | 0 | 0 | 0 | 0 |
| Possession of Marijuana, Hash Oil, or Hashish (35-48-4-11) | 0 | 3 | 1 | 8 |
| Possession of Paraphernalia (35-48-4-8.3) | 0 | 2 | 2 | 4 |
| Possession of Substance Represented to be a | 0 | 0 | 0 | 0 |
| Controlled Substance (35-48-4-4.6) | | 0 | | |
| Possession, Purchase, Accepting Tobacco (35-46-1-10.5) | 0 | 0 | 0 | 0 |
| Probation Violation | 3 | 40 | 10 | 101 |
| Public Intoxication (7.1-5-1-3) | 0 | 3 | 3 | 4 |
| Receiving Unidentified Property (35-43-7-5) | 0 | 0 | 0 | 0 |
| Reckless Driving (9-21-8-52) | 0 | 0 | 0 | 1 |
| Refusal to Aid Officer (35-44-3-7) | 0 | 0 | 0 | 0 |
| Refusal to Identify Self (34-28-5-3.5) | 0 | 0 | 0 | 0 |
| Selling, Distributing, Exhibiting Obscene Material (35-49-3-1) | 0 | 0 | 0 | 0 |
| Synthetic Drug | 0 | 0 | 0 | 0 |
| Taking Deer/Turkey (14-22-6-1) | 0 | 0 | 0 | 0 |
| Tattooing a Minor (35-42-2-7) | 0 | 0 | 0 | 0 |
| Torture, Kill, Mutilate an Animal (35-46-3-12) | 0 | 0 | 0 | 0 |
| Unauthorized Possession of Prescription (35-48-4-14) | 0 | 0 | 0 | 0 |
| Unlawful Entry of Motor Vehicle (35-43-4-2.7) | 1 | 2 | 1 | 2 |
| Unlawful Gambling (35-45-5-2) | 0 | 0 | 0 | 0 |
| Unlawful Use of Railroad Right of Way (8-3-15-3) | 0 | 0 | 0 | 0 |
| Vending Machine Vandalism (35-43-4-7) | 0 | 0 | 0 | 0 |
| Violation of Compulsory School | 0 | 0 | 0 | 2 |
| Attendence Law (Truancy) (31-37-2-3) | | | | |
| Violation Home Detention | 0 | 0 | 0 | 0 |
| Violation Suspended Commitment to DOC | 0 | 4 | 0 | 4 |
| Voyeurism (35-45-4-5) | 0 | 0 | 0 | 0 |
| Welfare Fraud (35-45-5-7) | 0 | 0 | 0 | 0 |
| Sub-Total | 6 | 64 | 33 | 162 |
| | | | | |
| GRAND TOTAL NUMBER OF OFFENSES | 22 | 171 | 63 | 396 |

Source: SAS - mnthadm4_by_offense.pgm

Number of Juvenile Offenders by Most Serious Offense Committed to the Indiana Department of Correction

March 2016

| MOST SERIOUS OFFENSE (Citation Code) | THE NUMBER OF JUVENILES | | | | | |
|---|-------------------------|------|-------------|---------|--|--|
| | This M | onth | This Calend | ar Year | | |
| LEVEL I | Female | Male | Female | Male | | |
| Aggravated Battery (35-42-2-1.5) | 0 | 1 | 0 | 1 | | |
| Arson (35-43-1-1) | 0 | 0 | 0 | 0 | | |
| Battery (35-42-2-1) | 2 | 3 | 3 | 4 | | |
| Battery by Bodily Waste (35-42-2-6) | 0 | 0 | 0 | 0 | | |
| Burglary (35-43-2-1) | 0 | 7 | 0 | 17 | | |
| Carjacking (35-42-5-2) | 0 | 0 | 0 | 0 | | |
| Carrying Handgun w/o License (35-47-2-1) | 0 | 0 | 0 | 3 | | |
| Changing, Altering, Removing, Obliterating ID | 0 | 0 | 0 | 0 | | |
| of Handgun (35-47-2-18) | | | | | | |
| Child Exploitation (35-42-4-4) | 0 | 0 | 0 | 0 | | |
| Child in Possession of Handgun (35-47-10-5) | 0 | 1 | 0 | 3 | | |
| Child Molesting (35-42-4-3) | 0 | 4 | 0 | 8 | | |
| Child Seduction (35-42-4-7) | 0 | 0 | 0 | 0 | | |
| Child Selling (35-46-1-4) | 0 | 0 | 0 | 0 | | |
| Child Solicitation (35-42-4-6) | 0 | 0 | 0 | 0 | | |
| Consumer Product Tampering (35-45-8-3) | 0 | 0 | 0 | 0 | | |
| Criminal Confinement (35-42-3-3) | 0 | 0 | 0 | 0 | | |
| Criminal Gang Intimidation (35-45-9-4) | 0 | 0 | 0 | 0 | | |
| Criminal Gang Recruitment | 0 | 1 | 0 | 1 | | |
| Criminal Deviate Conduct (35-42-4-2) | 0 | 0 | 0 | 0 | | |
| Criminal Recklessness (35-42-2-2) | 0 | 1 | 0 | 2 | | |
| Dealing in a Sawed-Off Shotgun (35-47-5-4.1) | 0 | 0 | 0 | 0 | | |
| Distribution of a Destructive Device (IC 35-47.5-5-5) | 0 | 0 | 0 | 0 | | |
| Domestic Battery (35-42-2-1.3) | 0 | 0 | 0 | 0 | | |
| Driving While Intoxicated Resulting in Death (9-30-5-5) | 0 | 0 | 0 | 0 | | |
| False, Altering Handgun License (35-47-2-22) | 0 | 0 | 0 | 0 | | |
| False Application for Handgun (35-47-2-8) | 0 | 0 | 0 | 0 | | |
| Feticide (35-42-1-6) | 0 | 0 | 0 | 0 | | |
| Handgun, False Information (35-47-2-17) | 0 | 0 | 0 | 0 | | |
| Incest (35-46-1-3) | 0 | 0 | 0 | 0 | | |
| Interference with Custody (35-42-3-4) | 0 | 0 | 0 | 0 | | |
| Intimidation (35-45-2-1) | 0 | 0 | 0 | 0 | | |
| Involuntary Manslaughter (35-42-1-4) | 0 | 0 | 0 | 0 | | |
| Kidnapping (35-42-3-2) | 0 | 0 | 0 | 0 | | |
| Murder (35-42-1-1) | 0 | 1 | 0 | 1 | | |
| Neglect of a Dependent (35-46-1-4) | 0 | 0 | 0 | 0 | | |
| Operation of a Machine Gun/Hurling a Bomb (35-47-5-9) | 0 | 0 | 0 | 0 | | |
| Overpass Mischief (35-42-2-5) | 0 | 0 | 0 | 0 | | |
| Pointing a Firearm (35-47-4-3) | 0 | 0 | 0 | 0 | | |
| Possession of Firearm on School Property (35-47-9-2) | 0 | 0 | 0 | 0 | | |
| Possession of a Machine Gun or Bomb (35-47-5-9) | 0 | 0 | 0 | 0 | | |
| Rape (35-42-4-1) | 0 | 2 | 0 | 2 | | |
| Reckless Homicide (35-42-1-5) | 0 | 0 | 0 | 0 | | |
| Resisting Law Enforcement (35-44-3-3) | 0 | 0 | 0 | 0 | | |
| Robbery (35-42-5-1) | 0 | 8 | 0 | 18 | | |

| LEVEL I (Cont.) | TH | E NUMBER | OF JUVENILES | ; |
|---|---------|----------|--------------|---------|
| | This Mo | onth | This Calend | ar Year |
| | Female | Male | Female | Male |
| Sell, Manufacture, Possess, Purchase Explosive (35-47-5-1) | 0 | 0 | 0 | 0 |
| Sell, Transfer, HIV Blood (35-42-1-7) | 0 | 0 | 0 | 0 |
| Selling, Transferring, Giving Handgun to Under 18 (35-47-2-7) | 0 | 0 | 0 | 0 |
| Sexual Battery (35-42-4-8) | 0 | 0 | 0 | 0 |
| Sexual Misconduct (35-44-1-5) | 0 | 0 | 0 | 0 |
| Sexual Misconduct with a Minor (35-42-4-9) | 0 | 0 | 0 | 0 |
| Stalking (35-45-10-5) | 0 | 0 | 0 | 0 |
| Strangulation (35-42-2-9) | 0 | 0 | 0 | 0 |
| Unlawful Delivery of Confiscated Firearm (35-47-3-4) | 0 | 0 | 0 | 0 |
| Unlawful Use of Body Armor (35-47-5-13) | 0 | 0 | 0 | 0 |
| Unlawful Use of Stun Gun (35-47-8-5) | 0 | 0 | 0 | 0 |
| Vicarious Sexual Gratification (35-42-4-5) | 0 | 0 | 0 | 0 |
| Voluntary Manslaughter (35-42-1-3) | 0 | 0 | 0 | 0 |
| Sub-Total | 2 | 29 | 3 | 60 |
| | | | | |
| LEVEL II | | | | |
| Assisting a Criminal (35-44-3-2) | 0 | 0 | 0 | 0 |
| Chinese Throwing Star (35-47-5-12) | 0 | 0 | 0 | 0 |
| Criminal Gang Activity (35-45-9-3) | 0 | 0 | 0 | 0 |
| Criminal Recklessness (35-42-2-2) | 0 | 0 | 0 | 0 |
| Dealing Anabolic Steroid (16-42-19-27) | 0 | 0 | 0 | 0 |
| Dealing in a Schedule I, II, or III Controlled | 0 | 0 | 0 | 0 |
| Substance (35-48-4-2) | | | | |
| Dealing in a Schedule IV Controlled Substance (35-48-4-3) | 0 | 0 | 0 | 0 |
| Dealing in a Schedule V Controlled Substance (35-48-4-4) | 0 | 0 | 0 | 0 |
| Dealing in a Substance Represented to be a | 0 | 0 | 0 | 0 |
| Controlled Substance (35-48-4-4.5) | | | | |
| Dealing in Cocaine or Narcotic Drug (35-48-4-1) | 0 | 1 | 0 | 1 |
| Dealing in Marijuana, Hash Oil, or Hashish (35-48-4-10) | 0 | 0 | 0 | 0 |
| Dealing Methamphetamine (35-48-4-1.1) | 0 | 0 | 0 | 0 |
| Delivery of Weapon to Intoxicated Person (35-47-4-1) | 0 | 0 | 0 | 0 |
| Escape/Failure to Return to Lawful Detention (35-44-3-5) | 0 | 0 | 1 | 3 |
| Interference with Custody (35-42-3-4) | 0 | 0 | 0 | 0 |
| Intimidation (35-45-2-1) | 0 | 4 | 0 | 8 |
| Knife with Automatic Blade (35-47-5-2) | 0 | 0 | 0 | 0 |
| Loan Sharking (35-45-7-2) | 0 | 0 | 0 | 0 |
| Maintaining a Common Nuisance (35-48-4-13) | 0 | 0 | 0 | 0 |
| Manufacture, Distribution, Possession of a Substance | 0 | 0 | 0 | 0 |
| Represented to be a Controlled Substance (35-48-4-4.6) | | | | |
| Neglect of a Dependent (35-46-1-4) | 0 | 0 | 0 | 0 |
| Possession of a Controlled Substance (35-48-4-7) | 0 | 0 | 0 | 1 |
| Possession of a Knife on School Property (35-47-5-2.5) | 0 | 0 | 0 | 0 |
| Poss precursors w/intent to manufacture etc. (35-48-4-14.5) | 0 | 0 | 0 | 0 |
| Promoting Prostitution (35-45-4-4) | 0 | 0 | 0 | 0 |
| Purchase, Possession or Sale of Stun Gun (35-47-8-5) | 0 | 0 | 0 | 0 |
| Resisting Law Enforcement (35-44-3-3) | 0 | 1 | 0 | 4 |
| Rioting with a Deadly Weapon (35-45-1-2) | 0 | 0 | 0 | 0 |
| Sale, Possession, Use of Legend Drug (16-42-19-27) | 0 | 0 | 0 | 0 |
| Sexual Misconduct with a Minor (35-42-4-9) | 0 | 0 | 0 | 0 |
| Stalking (35-45-10-5) | 0 | 0 | 0 | 0 |
| Trafficking with an Inmate (35-44-3-9) | 0 | 0 | 0 | 0 |
| II CC C : C : C C : (25 47 0.5) | | | 0 | |

Sub-Total

Use of Stun Gun in Commission of a Crime (35-47-8-5)

THE NUMBER OF JUVENILES

| | This Mo | onth | This Calend | ar Year |
|---|---------|------|-------------|---------|
| LEVEL III | Female | Male | Female | Male |
| Accident/Failure to Stop (9-26-1-8) | 0 | 0 | 0 | 0 |
| Accident, Property Damage with Injury (9-26-1-8) | 0 | 0 | 0 | 0 |
| Altering or Damaging Computer (35-43-1-4) | 0 | 0 | 0 | 0 |
| Auto Theft, Receiving Stolen Parts (35-43-4-2.5) | 0 | 1 | 0 | 7 |
| Battery (35-42-2-1) | 0 | 8 | 3 | 10 |
| Beastiality | 0 | 0 | 0 | 0 |
| Bribery (35-44-1-1) | 0 | 0 | 0 | 0 |
| Burglary (35-43-2-1) | 0 | 1 | 0 | 1 |
| Check Deception (35-43-5-5) | 0 | 0 | 0 | 0 |
| Check Fraud (35-43-5-12) | 0 | 0 | 0 | 0 |
| Child Exploitation (35-42-4-4) | 0 | 0 | 0 | 0 |
| Controlled Substance Registration (35-48-4-14) | 0 | 0 | 0 | 0 |
| Conversion (35-43-4-3) | 0 | 4 | 0 | 4 |
| Criminal Mischief (35-43-1-2) | 3 | 0 | 6 | 2 |
| Criminal Recklessness (35-42-2-2) | 0 | 0 | 0 | 0 |
| Criminal Trespass (35-43-2-2) | 0 | 1 | 0 | 4 |
| Dealing in Altered Property (35-43-4-2.3) | 0 | 0 | 0 | 0 |
| Dealing in Marijuana, Hash Oil, or Hashish (35-48-4-10) | 0 | 0 | 0 | 0 |
| Dealing in Paraphernalia (35-48-4-8.5) | 0 | 0 | 0 | 0 |
| Distribution of Material Harmful to Minor (35-49-3-3) | 0 | 0 | 0 | 0 |
| Escape/Failure to Return to Lawful Detention (35-44-3-5) | 4 | 3 | 5 | 7 |
| Failure to Appear (35-44-3-6) | 0 | 0 | 0 | 0 |
| False Reporting (35-44-2-2) | 0 | 0 | 0 | 0 |
| Forgery (35-43-5-2) | 0 | 1 | 0 | 1 |
| Fraud (35-43-5-4) | 0 | 0 | 0 | 1 |
| Fraud on Financial Institution (35-45-5-8) | 0 | 0 | 0 | 0 |
| Home Improvement Fraud (35-43-6-13) | 0 | 0 | 0 | 0 |
| Identity Deception (35-43-5-3.5) | 0 | 0 | 0 | 0 |
| Interference with Custody (35-42-3-4) | 0 | 0 | 0 | 0 |
| Interference with Reporting Crime (35-45-2-5) | 0 | 0 | 0 | 0 |
| Invasion of Privacy (35-46-1-15.1) | 0 | 0 | 0 | 0 |
| Manufacture of Paraphernalia (35-48-4-8.1) | 0 | 0 | 0 | 0 |
| Nonsupport of Child (35-46-1-5) | 0 | 0 | 0 | 0 |
| Nonsupport of Spouse (35-46-1-6) | 0 | 0 | 0 | 0 |
| Obscene Performance (35-49-3-1) | 0 | 0 | 0 | 0 |
| Obstructing Fireman (35-44-3-8) | 0 | 0 | 0 | 0 |
| Obstructing Traffic (35-42-2-4) | 0 | 0 | 0 | 0 |
| Obstruction of Justice (35-44-3-4) | 0 | 0 | 0 | 0 |
| Operating Vehicle After Lifetime Forfeiture (9-30-10-17) | 0 | 0 | 0 | 0 |
| Operating Vehicle While Intoxicated (9-30-5-4) | 0 | 0 | 0 | 0 |
| Operating Vehicle While Intoxicated with Prior (9-30-5-3) | 0 | 0 | 0 | 0 |

THE NUMBER OF JUVENILES

| | This M | onth | This Calendar Year | |
|--|--------|------|--------------------|------|
| | Female | Male | Female | Male |
| Patronizing a Prostitute (35-45-4-3) | 0 | 0 | 0 | 0 |
| Perjury (35-44-2-1) | 0 | 0 | 0 | 0 |
| Possession of Cocaine or Narcotic Drug (35-48-4-6) | 0 | 0 | 0 | 0 |
| Possession of a Controlled Substance (35-48-4-7) | 0 | 0 | 0 | 0 |
| Possession of Marijuana, Hash Oil, or Hashish (35-48-4-11) | 0 | 0 | 0 | 0 |
| Possession of Methamphetamine (35-48-4-6.1) | 0 | 0 | 0 | 1 |
| Possession of Paraphernalia (35-48-4-8.3) | 0 | 0 | 0 | 0 |
| Possession/Use of Legend Drug (16-42-19-13) | 0 | 0 | 0 | 0 |
| Possession of a Syringe (16-42-19-18) | 0 | 0 | 0 | 0 |
| Professional Gambling (35-45-5-3) | 0 | 0 | 0 | 0 |
| Profiting from Adoption (35-46-1-9) | 0 | 0 | 0 | 0 |
| Promoting Professional Gambling (35-45-5-4) | 0 | 0 | 0 | 0 |
| Promoting Prostitution (35-45-4-4) | 0 | 0 | 0 | 0 |
| Prostitution (35-45-4-2) | 0 | 0 | 0 | 0 |
| Public Indecency (35-45-4-1) | 0 | 0 | 0 | 0 |
| Public Nudity (35-45-4-1.5) | 0 | 0 | 0 | 0 |
| Railroad Mischief (35-42-2-5.5) | 0 | 0 | 0 | 0 |
| Receiving Stolen Property (35-43-4-2) | 0 | 0 | 0 | 0 |
| Residential Entry (35-43-2-1.5) | 0 | 0 | 0 | 0 |
| Resisting Law Enforcement (35-44-3-3) | 0 | 2 | 0 | 4 |
| Rioting (35-45-1-2) | 0 | 0 | 0 | 0 |
| Sale, Possession, Use of Legend Drug (16-42-19-27) | 0 | 0 | 0 | 0 |
| Selling, Distributing, Exhibiting Obscene Material (35-49-3-1) | 0 | 0 | 0 | 0 |
| Stalking (35-45-10-5) | 0 | 0 | 0 | 0 |
| Theft (35-43-4-2) | 1 | 6 | 4 | 15 |
| Torture or Mutilation of Animal (35-46-3-12) | 0 | 0 | 0 | 0 |
| Trafficking with an Inmate (35-44-3-9) | 0 | 0 | 0 | 0 |
| Unauth Entry/Vehicle (35-43-4-2.7) | 0 | 0 | 0 | 0 |
| Unauthorized Possession of Prescription Form (35-48-4-14) | 0 | 0 | 0 | 0 |
| Voyeurism (35-45-4-5) | 0 | 0 | 0 | 0 |
| Welfare Fraud (35-43-5-7) | 0 | 0 | 0 | 0 |
| Sub-Total | 8 | 27 | 18 | 57 |
| Sub-10tai | 0 | 21 | 10 | 31 |
| LEVEL IV | | | | |
| Absence From Home Detention (35-38-2.5-10) | 0 | 0 | 0 | 0 |
| Accident/Failure to Stop (9-26-1-8) | 0 | 0 | 0 | 0 |
| Assisting a Criminal (35-44-3-2) | 0 | 0 | 0 | 0 |
| BEATS VERTEBR ANIMAL (35-46-3-12) | 0 | 0 | 0 | 0 |
| Check Deception (35-43-5-5) | 0 | 0 | 0 | 0 |
| Common Nuisance (35-48-4-13) | 0 | 0 | 0 | 0 |
| Computer Trespassing (35-43-2-3) | 0 | 0 | 0 | 0 |
| Counterfeiting a Driver's License (9-24-18-7) | 0 | 0 | 0 | 0 |
| Counterfeiting Auto Registration (9-18-2-42) | 0 | 0 | 0 | 0 |
| Curfew Violation (31-37-2-5) | 0 | 0 | 0 | 0 |
| Deception (35-43-5-3) | 0 | 0 | 0 | 0 |
| Disorderly Conduct (35-45-1-3) | 0 | 3 | 1 | 3 |
| Dissemination of Material Harmful to Minor (35-49-3-3) | 0 | 0 | 0 | 0 |
| Driving with Suspended License (9-24-19-2) | 0 | 0 | 0 | 0 |
| Exploitation of Dependent/Endangered Adult (35-46-1-12) | 0 | 0 | 0 | 0 |
| Failure to Appear (35-44-3-6) | 0 | 0 | 0 | 0 |
| Failure to Disclose Recruitment (35-46-4-4) | 0 | 0 | 0 | 0 |
| Failure to Disclose Recrutment (53-46-4-4) Failure to Respond to Summons (35-44-3-6.5) | 0 | 0 | 0 | 0 |
| False Auto Registration (9-18-2-44) | 0 | 0 | 0 | 0 |
| False Informing (35-44-2-2) | 0 | 0 | 0 | 0 |
| Flag Desecration (35-44-2-2) | 0 | 0 | 0 | 0 |
| mag Descendion (33-43-1-4) | U | U | U | U |

(27.4)

| LEVEL | IV | (Cont.) |
|-------|----|---------|
| | | |

THE NUMBER OF JUVENILES

| | This M | Ionth | This Calendar Year | |
|--|---------|-------|--------------------|------|
| | Female | Male | Female | Male |
| Glue Sniffing (35-46-6-2) | 0 | 0 | 0 | 0 |
| Habitual Disobedience of Parent, Guardian, or | 0 | 0 | 0 | 0 |
| Custodian (Incorrigible) (31-37-2-4) | | | | |
| Harassment (35-45-2-2) | 0 | 0 | 0 | 0 |
| Home Improvement Fraud (35-43-6-12) | 0 | 0 | 0 | 0 |
| Illegal Consumption of Alcohol (7.1-5-7-7) | 0 | 0 | 0 | 0 |
| Illegal Possession of Alcohol (7.1-5-7-7) | 0 | 0 | 0 | 0 |
| Impairment of ID Number (35-43-7-4) | 0 | 0 | 0 | 0 |
| Interference with Custody (35-42-3-4) | 0 | 0 | 0 | 0 |
| Interfering with Law Enforcement Animal (35-46-3-11) | 0 | 0 | 0 | 0 |
| Invasion of Privacy (35-46-1-15.1) | 0 | 0 | 0 | 0 |
| Leaving Home w/o Permission of Parent, Guardian or | 0 | 0 | 0 | 0 |
| Custodian (Runaway) (31-37-2-2) | | | | |
| Nitrous Oxide Distribution (35-46-6-3) | 0 | 0 | 0 | 0 |
| Obscene Performance (35-49-3-1) | 0 | 0 | 0 | 0 |
| Obstructing Medical Emergency (35-44-3-8.5) | 0 | 0 | 0 | 0 |
| Obstructing Traffic (35-42-2-4) | 0 | 0 | 0 | 0 |
| Operating Vehicle While Intoxicated (9-30-5-2) | 0 | 0 | 0 | 1 |
| Operating Vehicle While Intoxicated/Cntrld Sub (9-30-5-1) | 0 | 0 | 0 | 0 |
| Operating Vehicle w/o License (9-24-18-1) | 0 | 0 | 0 | 0 |
| Operating Vehicle w/o Proof of Financial (9-25-8-2) | 0 | 0 | 0 | 0 |
| Operating Vehicle w/o Registration/Plates (9-18-2-43) | 0 | 0 | 0 | 0 |
| Possession of Marijuana, Hash Oil, or Hashish (35-48-4-11) | 0 | 2 | 1 | 6 |
| Possession of Paraphernalia (35-48-4-8.3) | 0 | 0 | 2 | 0 |
| Possession of Substance Represented to be a | 0 | 0 | 0 | 0 |
| Controlled Substance (35-48-4-4.6) | - | | | |
| Possession, Purchase, Accepting Tobacco (35-46-1-10.5) | 0 | 0 | 0 | 0 |
| Probation Violation | 0 | 0 | 0 | 0 |
| Public Intoxication (7.1-5-1-3) | 0 | 0 | 0 | 1 |
| Receiving Unidentified Property (35-43-7-5) | 0 | 0 | 0 | 0 |
| Reckless Driving (9-21-8-52) | 0 | 0 | 0 | 1 |
| Refusal to Aid Officer (35-44-3-7) | 0 | 0 | 0 | 0 |
| Refusal to Identify Self (34-28-5-3.5) | 0 | 0 | 0 | 0 |
| Selling, Distributing, Exhibiting Obscene Material (35-49-3-1) | 0 | 0 | 0 | 0 |
| Synthetic Drug | 0 | 0 | 0 | 0 |
| Torture, Kill, Mutilate an Animal (35-46-3-12) | 0 | 0 | 0 | 0 |
| Unauthorized Possession of Prescription (35-48-4-14) | 0 | 0 | 0 | 0 |
| Unlawful Entry of Motor Vehicle (35-43-4-2.7) | 0 | 0 | 0 | 0 |
| Unlawful Gambling (35-45-5-2) | 0 | 0 | 0 | 0 |
| Unlawful Use of Railroad Right of Way (8-3-15-3) | 0 | 0 | 0 | 0 |
| Vending Machine Vandalism (35-43-4-7) | 0 | 0 | 0 | 0 |
| Violation of Compulsory School | 0 | 0 | 0 | 0 |
| Attendance Law (Truancy) (31-37-2-3) | - | | | |
| Violation Home Detention | 0 | 0 | 0 | 0 |
| Violation Suspended Commitment to DOC | 0 | 0 | 0 | 0 |
| Voyeurism (35-45-4-5) | 0 | 0 | 0 | 0 |
| Welfare Fraud (35-45-5-7) | 0 | 0 | 0 | 0 |
| NO SENTENCE DATA | 0 | 0 | 0 | 0 |
| | Total 0 | 5 | 4 | 12 |
| 540 | | - | • | |

Source: SAS - mnthadm4.mso

26

146

10

67

GRAND TOTAL NUMBER OF JUVENILES

Indiana Department of Correction
Table 18
Juvenile Female New Commitments

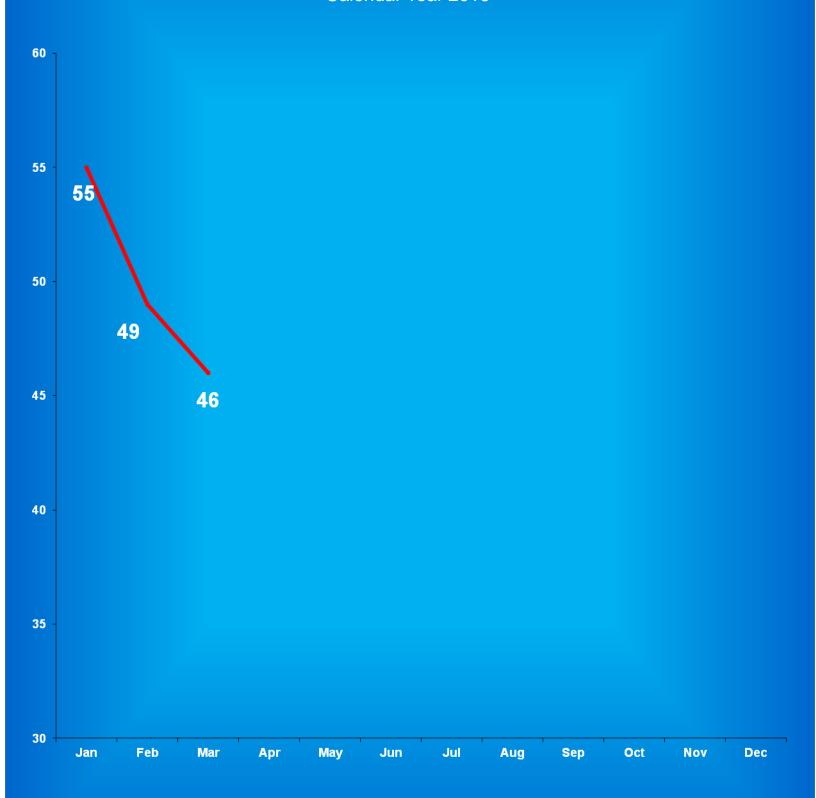
| Month January | 2012 10 | 2013 18 | 2014 10 | 2015 3 | 2016 6 |
|------------------|-------------------|-------------------|-------------------|---------------|---------------|
| February | 13 | 13 | 9 | 8 | 10 |
| March | 15 | 11 | 7 | 4 | 11 |
| April | 12 | 13 | 15 | 10 | |
| May | 14 | 13 | 11 | 12 | |
| June | 9 | 13 | 8 | 6 | |
| July | 12 | 20 | 14 | 5 | |
| August | 16 | 23 | 10 | 10 | |
| September | 8 | 6 | 5 | 13 | |
| October | 18 | 10 | 8 | 0 | |
| November | 7 | 5 | 5 | 11 | |
| December | <u>7</u> | <u>12</u> | <u>13</u> | <u>11</u> | |
| TOTALS | 141 | 157 | 115 | 93 | 27 |

Source:

SAS - mnthadm4.pgm

Graph G

Average Daily Juvenile Female Offender Populations
Calendar Year 2016



Indiana Department of Correction Table 19 Juvenile Male New Commitments

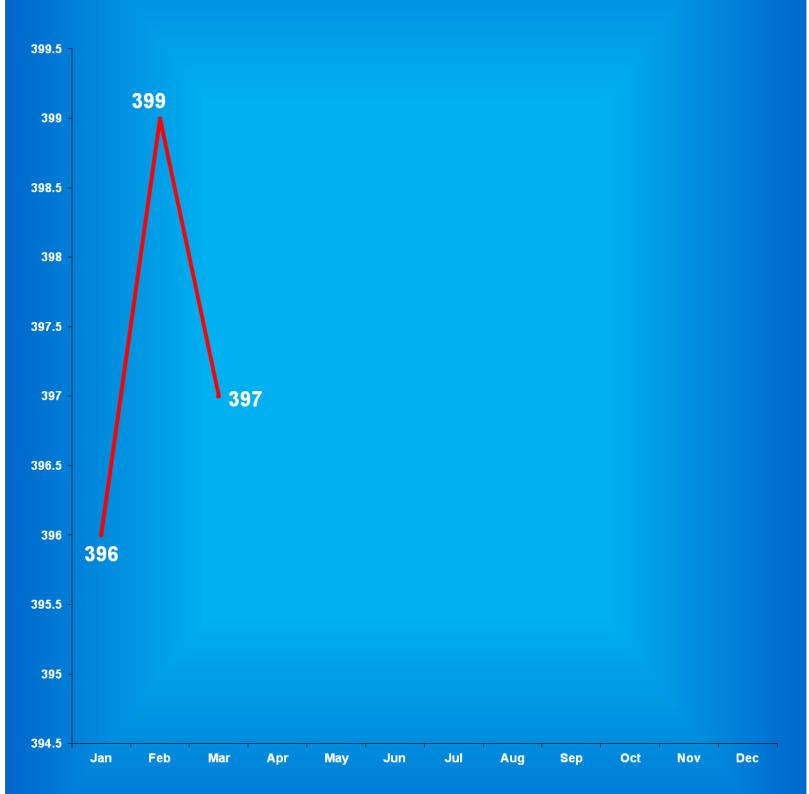
| Month January | 2012 63 | 2013 76 | 2014 58 | 2015 35 | 2016 39 |
|------------------|----------------|------------|------------|------------|----------------|
| February | 71 | 45 | 46 | 26 | 40 |
| March | 75 | 82 | 30 | 32 | 69 |
| April | 56 | 47 | 53 | 43 | |
| May | 69 | 74 | 47 | 37 | |
| June | 77 | 45 | 55 | 41 | |
| July | 48 | 68 | 46 | 50 | |
| August | 90 | 44 | 42 | 31 | |
| September | 66 | 31 | 43 | 42 | |
| October | 85 | 74 | 48 | 45 | |
| November | 47 | 59 | 40 | 41 | |
| December | <u>44</u> | <u>40</u> | <u>40</u> | <u>40</u> | |
| TOTALS | 791 | 685 | 548 | 463 | 148 |

Source:

SAS - mnthadm4.pgm

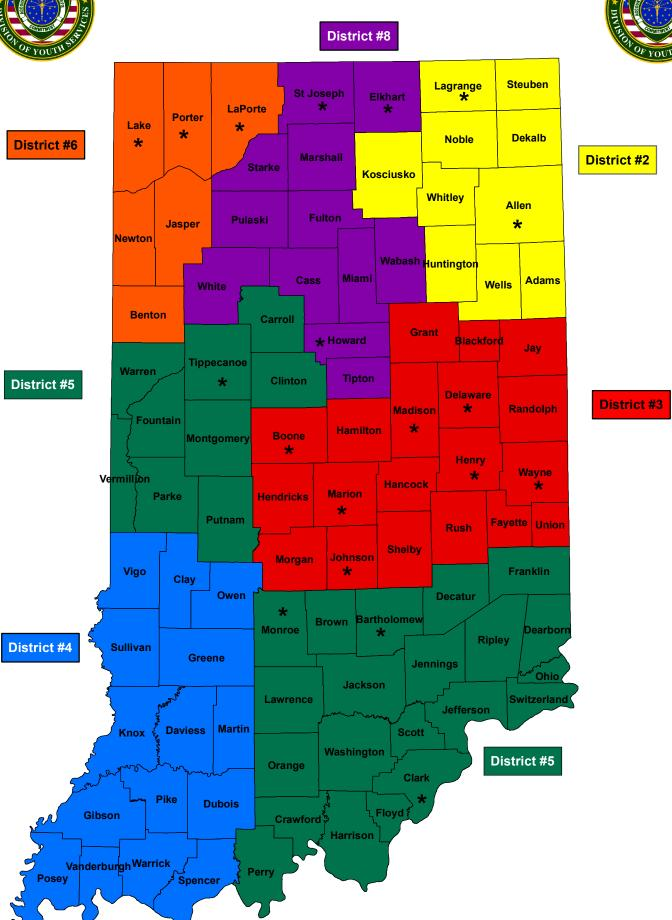
Graph H

Average Daily Juvenile Male Offender Populations
Calendar Year 2016



Juvenile Reintegration Districts





***JDAI Site**

Indiana Department of Correction Table 20 Juvenile Parole Caseload on April 01, 2016

| | Indiana Parolees | | Oth | n | |
|--|------------------|---------------|------------|-------------------------|--------------|
| | Juvenile | Juvenile | Juve | nile Juvenil | e |
| Juvenile Reintergration Districts | Male | Female | Ma | <u>le</u> <u>Female</u> | <u>Total</u> |
| Interstate Compact (RD0)* | 0 | 0 | 10 | 1 | 11 |
| | | | District S | Supervision Breakdow | n as |
| | | | | follows: | |
| Juv Reintergration District 2 | 15 | 0 | 1 | 1 | 17 |
| Juv Reintergration District 3 | 9 | 0 | 5 | 0 | 14 |
| Juv Reintergration District 4 | 6 | 1 | 3 | 0 | 10 |
| Juv Reintergration District 5 | 5 | 1 | 0 | 0 | 6 |
| Juv Reintergration District 6 | 4 | 0 | 1 | 0 | 5 |
| Juv Reintergration District 8 | 4 | 3 | 0 | 0 | 7 |
| Total | 43 | 5 | 10 | 1 | 59 |

Total Juvenile Parole Population on the First Day of Each Month

| | Indiana Parolees | | Other Jurisdiction | | |
|--------------------|------------------|---------------|--------------------|---------------|--------------|
| | Juvenile | Juvenile | Juvenile | Juvenile | |
| Calendar Year 2016 | Male | Female | Male | Female | Total |
| January | 46 | 1 | 10 | 2 | 59 |
| February | 44 | 2 | 9 | 2 | 57 |
| March | 40 | 2 | 9 | 2 | 53 |
| April | 43 | 5 | 10 | 1 | 59 |

Sources: Juvenile Services

Parole Division SAS - juvparl2.pgm

^{*} Includes Indiana parolees who are serving their parole in another state, as well as offenders from other States being supervised in Indiana (Interstate Compact)

Indiana Department of Correction Indiana Government Center South, Room E334 302 W. Washington Street Indianapolis, IN 46204

Prepared by:
Josh Spear, Research Analyst
(317) 234-4417
jspear2@idoc.IN.gov

This report and previous reports may be found at:

http://www.in.gov/idoc/2376.htm





The Indiana Department of Correction advances public safety and successful re-entry through dynamic supervision, programming, and partnerships.