


# Indiana Department of Correction

## Division of Research & Technology



## Offender Population Statistical Report

- February 2019 -

Rob Carter, Commissioner

**Indiana Department of Correction  
Indiana Government Center South, Room E334  
302 W. Washington Street  
Indianapolis, IN 46204**

**Prepared by:  
Joshua Ross, Research Analyst  
(317) 233-3432  
josross@idoc.in.gov**

**This report and previous reports may be found at:**

**<http://www.in.gov/idoc/2376.htm>**



## Definitions

For the purpose of this report, the following definitions apply:

**Admission** – The means by which an offender enters the custody or jurisdiction of the Indiana Department of Correction. For this report, with the exception of the return of an escapee, this does not include a return from a temporary absence.

**Average Daily Population** – The sum of the daily beginning counts for a month, divided by that month's number of daily beginning counts.

**Beginning Count** – The number of offenders physically present at the beginning of the day (ie, 0000:01 hours).

**Class A Felony** – An offense whereby a person convicted of this felony shall be imprisoned for a fixed term of thirty years, with not more than twenty years added for aggravating circumstances, or not more than ten years subtracted for mitigating circumstances.

**Class B Felony** – An offense whereby a person convicted of this felony shall be imprisoned for a fixed term of ten years, with not more than ten years added for aggravating circumstances, or not more than four years subtracted for mitigating circumstances.

**Class C Felony** – An offense whereby a person convicted of this felony shall be imprisoned for a fixed term of four years, with not more than four years added for aggravating circumstances, or not more than two years subtracted for mitigating circumstances.

**Class D Felony** – An offense whereby a person convicted of this felony shall be imprisoned for a fixed term of one and one-half years, with not more than one and one-half years added for aggravating circumstances, or not more than one year subtracted for mitigating circumstances.

**Class 1 Felony** – An offense whereby a person convicted of this felony shall be imprisoned with a sentence range of 20-40 years, with not more than twenty years added as a habitual offender enhancement.

**Class 2 Felony** – An offense whereby a person convicted of this felony shall be imprisoned with a sentence range of 10-30 years, with not more than twenty years added as a habitual offender enhancement.

**Class 3 Felony** – An offense whereby a person convicted of this felony shall be imprisoned with a sentence range of 3-16 years, with not more than twenty years added as a habitual offender enhancement.

**Class 4 Felony** – An offense whereby a person convicted of this felony shall be imprisoned with a sentence range of 2-12 years, with not more than twenty years added as a habitual offender enhancement.

**Class 5 Felony** – An offense whereby a person convicted of this felony shall be imprisoned with a sentence range of 1-6 years, with not more than six years added as a habitual offender enhancement.

**Class 6 Felony** – An offense whereby a person convicted of this felony shall be imprisoned with a sentence range of 0.5-2.5 years, with not more than six years added as a habitual offender enhancement.

**Contracted Beds** - Those offenders who have been committed to the Indiana Department of Correction, but are housed in a local work release facility under contract of a 3rd party provider.

**County Jail "Back-ups" (Jail Bed Count)** – Those offenders who have been committed to the Indiana Department of Correction, but are housed in a county jail until they can be transferred to a Department of Correction intake facility. The county receives \$35.00 per day, per offender, to house these offenders.

**Ending Count** – The number of offenders physically present at the end of the day (ie, 2400:00 hours).

**Felon** – A person convicted in any jurisdiction who might have been imprisoned for more than one year.

**Murder** - An offense whereby a person convicted of this felony shall be imprisoned for a fixed term of fifty-five years, with not more than ten years added for aggravating circumstances, or not more than ten years subtracted for mitigating circumstances.

## Definitions Continued

**Operational Capacity** – The total bed capacity of the facility. The capacity of a facility is the number of beds authorized for safe and efficient operation of the facility.

**Pre-Dispositional** – An individual ordered by the Court to the Indiana Department of Correction for evaluation prior to sentencing.

**Release** – The means by which an offender leaves the custody or jurisdiction of the Indiana Department of Correction. For this report, with the exception of an escape, this does not include a temporary absence.

**Safekeeper** – An individual whom the Court has determined to be in imminent danger of serious bodily injury or death, or who represents a substantial threat to the safety of others, and whom the Court has ordered to the Indiana Department of Correction for custody and security control.

**Maximum Level Facilities** – Maximum security facilities have very restrictive security measures and housing is celled space.

**Medium Level Facilities** – Medium security facilities have moderate degree of security measures and housing consists of dormitories and celled space.

**Minimum Level Facilities** – Minimum Security Facilities have the least restrictive security measures and housing is dormitory style. Also included as minimum security are work release program offenders who leave the facility for outside employment but return nightly.

**Intake Facilities** – Intake facilities are designated to receive newly committed adult offenders. During the intake process each offender is evaluated through interviews, reports and diagnostic tests. This evaluation forms the basis of the offenders' facility and program assignment.

**Secure Housing Units** – Denotes maximum control with the most restrictive security measures in place.

**Vacancy** – The number of beds available for assignment.

**Juvenile Diagnostic/Walkthrough** – A Juvenile court can order a youth to the Department of Correction to be temporarily committed for not more than 14 days (excluding Saturdays, Sundays and Legal holidays) for the purpose of an evaluation. The youth must be adjudicated delinquent and the order has to be prior to disposition. The department will send a report to the court of the written findings.

## **Indiana Department of Correction Population Summary**

- There were 24,260 adult male offenders (including 219 county jail “back-ups” and 78 in contracted beds) on March 01, 2019. This population is 2% below operational bed capacity for general population.
- There were 2,534 adult female offenders (including 30 county jail “back-ups” and 23 in contracted beds) on March 01, 2019. This population is 7% below the operational bed capacity.
- There were 386 juvenile male offenders in the Department’s facilities on March 01, 2019. This population is 33% below the operational bed capacity.
- There were 40 juvenile female offenders in the Department’s facilities on March 01, 2019. This population is 33% below the operational bed capacity.
- There were 5,767 adult males on parole in Indiana (5,311 Indiana parolees and 456 other jurisdiction parolees) March 01, 2019.
- There were 601 adult females on parole in Indiana (553 Indiana parolees and 48 other jurisdiction parolees) on March 01, 2019.
- There were 829 adults admitted to IDOC (719 male and 110 female) and 843 adults released from IDOC (727 male and 116 female) in February 2019.
- There were 50 juveniles admitted to IDOC (46 male and 4 female) and 46 juveniles released from IDOC (41 male and 5 female) in February 2019.

**Indiana Department of Correction  
Human Resource Report**

**February 28, 2019**

**ADULT FACILITIES**

Facility	Total Staff*	Custody Staff	Non-Custody	Vacancies	Hires - Rehires	Retired - Terminated	Inter-Agency		Contract/Vendor		
							In	Out	Aramark	Health	Education
Branchville Correctional Facility	259	184	75	16	3	3	0	0	10	31	8.0
Chain O'Lakes Correctional Facility	27	20	7	3	0	2	0	0	4	3	0.0
Correctional Industrial Facility	283	212	71	83	4	5	0	0	12	25	3.5
Edinburgh Correctional Facility	71	56	15	1	6	0	0	0	7	7	0.5
Indiana State Prison/Lakeside	506	392	114	65	7	13	0	0	24	42	5.0
Indiana Women's Prison	187	128	59	7	9	5	0	0	6	26	5.0
Madison Correctional Facility	182	127	55	71	1	5	1	1	9	23	4.0
Miami Correctional Facility	472	359	113	87	12	16	1	0	27	55	13.0
New Castle Correctional Facility**	389	260	129	153	0	0	0	0	28	56	18.0
Pendleton Correctional Facility	424	303	121	98	4	11	0	0	17	45	1.5
Plainfield Correctional Facility	338	252	86	55	5	13	0	0	28	41	12.0
Putnamville Correctional Facility	443	326	117	82	12	10	1	0	20	40	11.0
Reception-Diagnostic Center	212	164	48	36	7	5	0	0	0	30	0.0
Rockville Correctional Facility	230	158	72	37	6	3	0	0	14	36	9.0
South Bend Comm. Re-Entry Center	35	26	9	7	2	1	0	0	4	2	0.0
Heritage Trail DOC Staff	22	0	22	3	0	0	0	0	0	11	10.0
Heritage Trail GEO Staff**	138	96	42	35	0	0	0	0	4	11	0.0
Wabash Valley Correctional Facility	582	455	127	64	7	8	2	0	31	65	7.0
Westville Correctional Facility	629	463	166	142	8	12	0	0	31	70	10.0
<b>Total</b>	<b>5,429</b>	<b>3,981</b>	<b>1,448</b>	<b>1,045</b>	<b>93</b>	<b>112</b>	<b>5</b>	<b>1</b>	<b>276</b>	<b>619</b>	<b>117.5</b>

**JUVENILE FACILITIES**

Facility	Total Staff*	Custody Staff	Non-Custody	Vacancies	Hires - Rehires	Retired - Terminated	Inter-Agency		Contract/Vendor		
							In	Out	Aramark	Health	Education
Camp Summit	60	42	18	5	2	2	0	0	6	7	2.0
Logansport Intake/North Central	156	102	54	33	2	4	0	0	7	15	3.0
Pendleton Juvenile Correctional	224	146	78	70	7	11	0	0	7	18	4.0
<b>Total</b>	<b>440</b>	<b>290</b>	<b>150</b>	<b>108</b>	<b>11</b>	<b>17</b>	<b>0</b>	<b>0</b>	<b>20</b>	<b>40</b>	<b>9.0</b>

**ADMINISTRATIVE**

Central Office***	<b>Total</b>	549	247	302	55	1	4	2	2	0	10	1.5
-------------------	--------------	-----	-----	-----	----	---	---	---	---	---	----	-----

**TOTALS**

<b>STATE EMPLOYEE TOTAL</b>	<b>5,891</b>	<b>4,162</b>	<b>1,729</b>	<b>1,020</b>	<b>105</b>	<b>133</b>	<b>7</b>	<b>3</b>	<b>0</b>	<b>0</b>	<b>0</b>
<b>CONTRACT EMPLOYEE TOTAL</b>	<b>1,620</b>	<b>356</b>	<b>1,264</b>	<b>188</b>	<b>0</b>	<b>0</b>	<b>0</b>	<b>0</b>	<b>296</b>	<b>669</b>	<b>128</b>
<b>GRAND TOTAL</b>	<b>7,511</b>	<b>4,518</b>	<b>2,993</b>	<b>1,208</b>	<b>105</b>	<b>133</b>	<b>7</b>	<b>3</b>	<b>296</b>	<b>669</b>	<b>128</b>

\* Total Active Staff does not include those on disability, suspension, or leave with pay.

\*\* New Castle Correctional Facility and Heritage Trail are privately contracted institutions. Their hire/rehire and termination/reire data is not provided to DOC.

\*\*\* Includes Technology Services Division, PEN Products, Staff Development and Training, and the Parole Division (counted as Custody Staff)

Note: Total staff, custody staff, non-custody staff, and vacancy data are as of the end of the month.

Hires and re-hires, retirements and terminations, intra-agency transfer in and transfer out are the total number of actions for the month.

Source: DOC Human Resource



# Offender Statistics



**Indiana Department of Correction**  
**Table 1**  
**Offender Population & Vacancy Numbers, by Facility Security Level**  
**March 1, 2019**

**Minimum Security - Adult MALE**

	<b>February Ending Count</b>	<b>General Population Vacancies</b>	<b>Programs &amp; Treatment Vacancies</b>	<b>Segregation &amp; Infirmery Vacancies</b>	<b>Down Beds</b>	<b>Held Beds</b>
Chain O'Lakes	102	0	0	0	0	0
Edinburgh	313	30	0	0	0	1
Miami - MCA	199	5	0	0	0	0
New Castle - NCA	173	31	0	0	0	0
Pendleton - IRO	215	4	0	0	1	0
Westville - WCA	331	23	2	0	23	0
Wabash Valley - WVA	185	13	0	0	0	0
<b>Total</b>	<b>1,518</b>	<b>106</b>	<b>2</b>	<b>0</b>	<b>24</b>	<b>1</b>

**Re-Entry & Work Release - Adult MALE**

Bartholomew Co. Re-Entry	3	17	0	0	0	0
Chain O'Lakes Re-Entry	25	13	0	0	0	0
Duvall Center Re-Entry	26	14	0	0	0	0
Lake Co. Re-Entry/M	3	7	0	0	0	0
South Bend Re-Entry	161	11	0	0	0	0
VOA/Hope Hall Re-Entry	19	1	0	0	0	0
Starke Co. PI - TC	27	0	21	0	0	0
<b>Total</b>	<b>264</b>	<b>63</b>	<b>21</b>	<b>0</b>	<b>0</b>	<b>0</b>

**Medium Security - Adult MALE**

	<b>February Ending Count</b>	<b>General Population Vacancies</b>	<b>Programs &amp; Treatment Vacancies</b>	<b>Segregation &amp; Infirmery Vacancies</b>	<b>Down Beds</b>	<b>Held Beds</b>
Branchville	1,379	58	32	12	4	0
Correctional Industrial	1,459	22	1	2	0	11
Indiana State Prison ISO	372	6	0	0	4	3
Plainfield	1,508	8	3	12	157	8
Putnamville	2,145	31	1	11	322	0
Heritage Trail	857	9	0	0	0	2
Westville	2,519	23	91	29	259	20
New Castle	2,333	29	20	35	2	12
<b>Total</b>	<b>12,572</b>	<b>186</b>	<b>148</b>	<b>101</b>	<b>748</b>	<b>56</b>



Table 1 (Cont.)

<b>Maximum Security - Adult MALE</b>
--------------------------------------

	February Ending Count	General Population Vacancies	Programs & Treatment Vacancies	Segregation & Infirmery Vacancies	Down Beds	Held Beds
Miami	2,909	43	5	9	6	12
Indiana State Prison	1,995	25	19	11	2	15
Pendleton	1,417	14	1	6	5	6
Pendleton Treatment Unit	181	0	26	0	7	0
ISR Secure Housing Unit	61	0	0	7	0	1
New Castle Annex	425	15	0	26	17	3
New Castle Mental Health	115	0	11	0	2	0
WCU Secure Housing Unit	78	0	0	3	29	0
Wabash Valley	1,708	9	39	21	2	6
WVS Secure Housing Unit	171	0	0	37	6	2
Reception Diag. Center	627	36	0	0	32	0
<b>Total</b>	<b>9,687</b>	<b>142</b>	<b>101</b>	<b>120</b>	<b>108</b>	<b>45</b>

<b>Minimum Security &amp; Re-Entry - Adult FEMALE</b>
---

	February Ending Count	General Population Vacancies	Programs & Treatment Vacancies	Segregation & Infirmery Vacancies	Down Beds	Held Beds
Madison	553	153	0	0	0	0
Jefferson Co. Re-Entry	65	1	0	0	0	0
Crane House	21	24	0	0	0	0
VOA/Evansville/Female	2	3	0	0	0	0
<b>Total</b>	<b>641</b>	<b>181</b>	<b>0</b>	<b>0</b>	<b>0</b>	<b>0</b>

<b>Medium Security - Adult FEMALE</b>
---------------------------------------

Rockville	974	10	46	11	0	0
<b>Total</b>	<b>974</b>	<b>10</b>	<b>46</b>	<b>11</b>	<b>0</b>	<b>0</b>

<b>Maximum Security - Adult FEMALE</b>
--

Women's Prison	694	13	12	3	0	5
Rockville Intake	195	17	0	0	0	0
<b>Total</b>	<b>889</b>	<b>30</b>	<b>12</b>	<b>3</b>	<b>0</b>	<b>5</b>

<b>JAIL BED COUNT</b>
-----------------------

Adult Male	219	N/A	N/A	N/A	N/A	N/A
Adult Female	30	N/A	N/A	N/A	N/A	N/A
<b>Total</b>	<b>249</b>					

Table 1 (Cont.)

<b>JUVENILE OFFENDERS</b>
---------------------------

**Juvenile Male**

	February Ending Count	General Population Vacancies	Programs & Treatment Vacancies	Segregation & Infirmery Vacancies	Down Beds	Held Beds
Logansport Juvenile Intake/Diagnostic Facility	20	64	0	8	0	0
North Central Juvenile Correctional Facility	122	52	0	0	0	0
Pendleton Juvenile Correctional Facility	244	134	0	6	0	7
<b>Total</b>	<b>386</b>	<b>250</b>	<b>0</b>	<b>14</b>	<b>0</b>	<b>7</b>

**Juvenile Female**

LaPorte Juvenile Correctional Facility	40	20	0	2	0	0
--	----	----	---	---	---	---

<b>TOTALS</b>
---------------

	February Ending Count	General Population Vacancies	Programs & Treatment Vacancies	Segregation & Infirmery Vacancies	Down Beds	Held Beds
GRAND TOTAL FOR ALL ADULT MALES (Includes Jail Bed Count and Contracted Beds)	24,260	497	272	221	880	102
TOTAL FOR ADULT MALES IDOC FACILITIES ONLY	23,963	458	251	221	880	102
GRAND TOTAL FOR ALL ADULT FEMALES (Includes Jail Bed Count and Contracted Beds)	2,534	221	58	14	0	5
TOTAL FOR ADULT FEMALES IDOC FACILITIES ONLY	2,481	193	58	14	0	5
TOTAL FOR JUVENILE MALES	386	250	0	14	0	7
TOTAL FOR JUVENILE FEMALES	40	20	0	2	0	0
<b>GRAND TOTAL FOR THE DEPARTMENT (Includes Jail Bed Count and Contracted Beds)</b>	<b>27,220</b>	<b>988</b>	<b>330</b>	<b>251</b>	<b>880</b>	<b>114</b>
<b>GRAND TOTAL FOR THE DEPARTMENT (Excludes Jail Bed Count and Contracted Beds)</b>	<b>26,870</b>	<b>921</b>	<b>309</b>	<b>251</b>	<b>880</b>	<b>114</b>

Sources: Planning Division Facility Body Count Report  
 Planning Division Juvenile Daily Count Report  
 OIS - Jail Bed Count  
 Operational Support Services - Vacancy Report

**Indiana Department of Correction**  
**Table 2**  
**Operational Capacity Compared to Population, by Facility**  
**March 1, 2019**

**Minimum Security - Adult MALE**

	Jan	Feb	Feb	Feb	
	Operational	Operational	Adjusted	Ending	Percent +/-
	Capacity	Capacity	Operational	Count	Capacity
			Capacity*		
Chain O'Lakes	123	102	102	102	0%
Edinburgh	344	344	343	313	-9%
Miami - MCA	204	204	204	199	-2%
New Castle - NCA	204	204	204	173	-15%
Pendleton - IRO	220	220	219	215	-2%
Westville - WCA	379	379	354	331	-6%
Wabash Valley - WVA	198	198	198	185	-7%
<b>Total</b>	<b>1,672</b>	<b>1,651</b>	<b>1,624</b>	<b>1,518</b>	<b>-7%</b>

**Re-Entry & Work Release - Adult MALE**

Bartholomew Co. Re-Entry	20	20	20	3	-85%
Chain O'Lakes Re-Entry	17	38	38	25	-34%
Duval Center Re-Entry	40	40	40	26	-35%
Lake Co. Re-Entry/M	10	10	10	3	-70%
South Bend Re-Entry	172	172	172	161	-6%
VOA/Hope Hall Re-Entry	20	20	20	19	-5%
Starke Co. PI - TC	48	48	27	27	0%
<b>Total</b>	<b>327</b>	<b>348</b>	<b>327</b>	<b>264</b>	<b>-19%</b>

**Medium Security - Adult MALE**

Branchville	1,485	1,485	1,437	1,379	-4%
Correctional Industrial	1,495	1,495	1,481	1,459	-1%
Indiana State Prison ISO	385	385	378	372	-2%
Plainfield	1,696	1,696	1,516	1,508	-1%
Putnamville	2,510	2,510	2,176	2,145	-1%
Heritage Trail	868	868	866	857	-1%
Westville	2,941	2,941	2,542	2,519	-1%
New Castle	2,431	2,431	2,362	2,333	-1%
<b>Total</b>	<b>13,811</b>	<b>13,811</b>	<b>12,758</b>	<b>12,572</b>	<b>-1%</b>

Table 2 (Cont.)

<b>Maximum Security - Adult MALE</b>					
	<b>Jan</b>	<b>Feb</b>	<b>Feb</b>	<b>Feb</b>	<b>Percent +/-</b>
	<b>Operational</b>	<b>Operational</b>	<b>Adjusted</b>	<b>Feb</b>	
	<b>Capacity</b>	<b>Capacity</b>	<b>Operational</b>	<b>Ending</b>	<b>Capacity</b>
			<b>Capacity*</b>	<b>Count</b>	
Miami	2,984	2,984	2,952	2,909	-1%
Indiana State Prison	2,067	2,067	2,009	1,995	-1%
Pendleton	1,449	1,449	1,431	1,417	-1%
Pendleton Treatment Unit	214	214	181	181	0%
ISR Secure Housing Unit	69	69	61	61	0%
New Castle Annex	486	486	440	425	-3%
New Castle Mental Health	128	128	115	115	0%
WCU Secure Housing Unit	110	110	78	78	0%
Wabash Valley	1,785	1,785	1,717	1,708	-1%
WVS Secure Housing Unit	216	216	171	171	0%
Reception Diag. Center	<u>695</u>	<u>695</u>	<u>627</u>	<u>627</u>	<u>0%</u>
<b>Total</b>	<b>10,203</b>	<b>10,203</b>	<b>9,782</b>	<b>9,687</b>	<b>-1%</b>
<b>Minimum Security &amp; Re-Entry - Adult FEMALE</b>					
Madison	706	706	706	553	-22%
Jefferson Co. Re-Entry	66	66	66	65	-2%
Crane House	45	45	45	21	-53%
VOA/Evansville/Female	<u>5</u>	<u>5</u>	<u>5</u>	<u>2</u>	<u>-60%</u>
<b>Total</b>	<b>822</b>	<b>822</b>	<b>822</b>	<b>641</b>	<b>-22%</b>
<b>Medium Security - Adult FEMALE</b>					
Rockville	<u>1,041</u>	<u>1,041</u>	<u>984</u>	<u>974</u>	-1%
<b>Total</b>	<b>1,041</b>	<b>1,041</b>	<b>984</b>	<b>974</b>	<b>-1%</b>
<b>Maximum Security - Adult FEMALE</b>					
Women's Prison	727	727	707	694	-2%
Rockville Intake	<u>212</u>	<u>212</u>	<u>195</u>	<u>195</u>	<u>0%</u>
<b>Total</b>	<b>939</b>	<b>939</b>	<b>902</b>	<b>889</b>	<b>-1%</b>
<b>JAIL BED COUNT**</b>					
Adult Male	250	219	219	219	0%
Adult Female	<u>48</u>	<u>30</u>	<u>30</u>	<u>30</u>	<u>0%</u>
<b>Total</b>	<b>298</b>	<b>249</b>	<b>249</b>	<b>249</b>	<b>0%</b>
<b>JUVENILE OFFENDERS</b>					
<b>Juvenile Male</b>					
Logansport Juvenile Intake/Diagnostic Facility	92	92	20	20	0%
North Central Juvenile Correctional Facility	174	174	174	122	-30%
Pendleton Juvenile Correctional Facility	<u>391</u>	<u>391</u>	<u>378</u>	<u>244</u>	<u>-35%</u>
<b>Total</b>	<b>657</b>	<b>657</b>	<b>572</b>	<b>386</b>	<b>-33%</b>

Table 2 (Cont.)

**Juvenile Female**

	Jan	Feb	Feb	Feb	Percent +/-
	Operational	Operational	Adjusted	Ending	Capacity
	Capacity	Capacity	Operational	Count	Capacity
			Capacity*		
LaPorte Juvenile Correctional Facility	62	62	60	40	-33%

<b>TOTALS</b>					
	Jan	Feb	Feb	Feb	Percent +/-
	Operational	Operational	Adjusted	Ending	Capacity
	Capacity	Capacity	Operational	Count	Capacity
			Capacity*		
GRAND TOTAL FOR ALL ADULT MALES (Includes Jail Bed Count and Contracted Beds)	26,263	26,232	24,710	24,260	-2%
TOTAL FOR ADULT MALES IDOC FACILITIES ONLY	25,686	25,854	24,374	23,963	-2%
GRAND TOTAL FOR ALL ADULT FEMALES (Includes Jail Bed Count and Contracted Beds)	2,850	2,832	2,738	2,534	-7%
TOTAL FOR ADULT FEMALES IDOC FACILITIES ONLY	2,752	2,752	2,658	2,481	-7%
TOTAL FOR JUVENILE MALES	657	657	572	386	-33%
TOTAL FOR JUVENILE FEMALES	62	62	60	40	-33%
<b>GRAND TOTAL FOR THE DEPARTMENT (Includes Jail Bed Count** and Contracted Beds)</b>	<b>29,832</b>	<b>29,783</b>	<b>28,080</b>	<b>27,220</b>	<b>-3%</b>
<b>GRAND TOTAL FOR THE DEPARTMENT (Excludes Jail Bed Count and Contracted Beds)</b>	<b>29,157</b>	<b>29,325</b>	<b>27,664</b>	<b>26,870</b>	<b>-3%</b>

\*Adjusted Operational Capacity includes Intake Beds and excludes Down, Held, and Segregation/Infirmary, and Program/Treatment Hold Beds.  
 \*\*Jail Bed Counts - IDOC offender jail bed holding is demand-based, therefore jail bed percent capacity is always 0%. Jail Bed Operational Capacity is determined by each county's availability and fluctuates from month to month.

Sources: Planning Division Facility Body Count Report  
 Planning Division Juvenile Daily Count Report  
 OIS - Jail Bed Count  
 Operational Support Services - Vacancy Report

**Indiana Department of Correction**  
**Table 3**  
**Facility Population on the First Day of Each Month**  
**(Excludes County Jail "Back-ups" & Contracted Beds)**

<b><u>2018</u></b>	<b><u>Adult Male</u></b>	<b><u>Adult Female</u></b>	<b><u>Juvenile Male</u></b>	<b><u>Juvenile Female</u></b>	<b><u>Total</u></b>
January	23,290	2,345	354	40	26,029
February	23,273	2,356	372	47	26,048
March	23,364	2,395	394	45	26,198
April	23,505	2,414	395	48	26,362
May	23,506	2,443	387	43	26,379
June	23,719	2,466	394	40	26,619
July	23,794	2,447	379	29	26,649
August	23,677	2,442	377	35	26,531
September	23,738	2,502	373	32	26,645
October	23,788	2,505	375	39	26,707
November	23,874	2,523	357	41	26,795
December	23,894	2,511	369	41	26,815
<b><u>2019</u></b>	<b><u>Adult Male</u></b>	<b><u>Adult Female</u></b>	<b><u>Juvenile Male</u></b>	<b><u>Juvenile Female</u></b>	<b><u>Total</u></b>
January	23,970	2,500	365	38	26,873
February	23,876	2,481	382	41	26,780
March	23,963	2,481	386	40	26,870

Source: Research Division Juvenile Daily Count Report

**Indiana Department of Correction**  
**Table 4**  
**Parole Caseload on March 01, 2019**

<u>Parole District</u>	<b>Indiana Parolees</b>		<b>Other Jurisdiction</b>		<u>Total</u>
	<u>Adult Male</u>	<u>Adult Female</u>	<u>Adult Male</u>	<u>Adult Female</u>	
	<i>Interstate Compact (PD0)*</i>	415	47	456	
	<b><u>District Supervision Breakdown as follows:</u></b>				
Re-Entry Parole (PD1)	308	45	33	2	388
Fort Wayne (PD2)	628	57	36	3	724
Indianapolis (PD3)	1375	125	82	7	1,589
Evansville (P4A)	408	29	45	6	488
Terre Haute (P4B)	419	39	22	2	482
Bloomington (PD5)	290	27	24	4	345
Gary (PD6)	416	39	68	7	530
New Castle (PD7)	566	88	41	2	697
South Bend (PD8)	600	47	70	7	724
Madison (PD9)	301	57	35	8	401
<b>Total</b>	<b>5,726</b>	<b>600</b>	<b>456</b>	<b>48</b>	<b>6,830</b>

**Total Parole Population on the First Day of Each Month**

<u>Calendar Year 2019</u>	<b>Indiana Parolees</b>		<b>Other Jurisdiction</b>		<u>Total</u>
	<u>Adult Male</u>	<u>Adult Female</u>	<u>Adult Male</u>	<u>Adult Female</u>	
	January	5,792	610	492	
February	5,793	621	501	74	6,989
March	5,726	600	456	48	6,830

\* Includes Indiana parolees who are serving their parole in another state, as well as offenders from other States being supervised in Indiana (Interstate Compact)

Sources: Juvenile Services  
Parole Division



# Adult Offender Statistics





**Indiana Department of Correction**  
**Table 5**  
**Monthly Admissions and Releases- Adult Offenders**  
(Includes County Jail "Back-ups" & Contracted Beds)  
**February 2019**

<b>Admissions</b>	<b>Male</b>	<b>Female</b>	<b>Total</b>
New Commitments	349	45	394
Parole Violators - New Commits	33	1	34
Parole Violators - Technical	126	17	143
Unsentenced (Safekeepers)	2	1	3
Return from Esc - Sec/NonSec Facility	0	0	0
Return from Escape - Non-Secure Facility	0	0	0
Return from Escape - CTP Absconds	0	0	0
Court Supervision Violators - New Commits	59	8	67
Court Supervision Violators - Technical	133	35	168
Return from CTP - New Commits	0	0	0
Return from CTP - Technical	17	3	20
Unknown (Missing Data)	0	0	0
<b>Total Admissions</b>	<b>719</b>	<b>110</b>	<b>829</b>

<b>Releases</b>	<b>Male</b>	<b>Female</b>	<b>Total</b>
Parole	338	46	384
Probation	207	43	250
Escape Secure Facility	0	0	0
Walk-Away - Non-Secure Facility	1	0	1
Discharged	74	13	87
Unsentenced Discharged	0	0	0
Other (i.e. Death)	10	1	11
Community Transition Program (CTP)	93	12	105
CTP Absconds	4	1	5
Unknown (Missing Data)	0	0	0
<b>Total Releases</b>	<b>727</b>	<b>116</b>	<b>843</b>

*Of the 349 new commitments of male felons, 177 (50.7%) had a prior commitment.*

*Of the 45 new commitments of female felons, 13 (28.9%) had a prior commitment.*

*Effective July 1, 1998, misdemeanants are to be committed to DOC only under special circumstances (IC 11-12-6)*

Sources: SAS-prsadm8.pgm, SAS - prisrel8.pgm

**Indiana Department of Correction  
Table 6  
New Admissions by County of Commitment - Adult Offenders**

February 2019														February 2019													
County	Murder	FA	FB	FC	Felony Level							Other*	Total	County	Murder	FA	FB	FC	Felony Level							Other*	Total
					FD	F1	F2	F3	F4	F5	F6								FD	F1	F2	F3	F4	F5	F6		
Adams	0	0	0	0	0	0	0	0	1	0	1	0	2	Madison	0	0	5	0	2	0	3	3	3	14	11	0	41
Allen	1	0	4	3	1	0	0	6	6	22	5	0	48	Marion	2	1	8	2	1	2	11	23	24	49	7	0	130
Bartholomew	0	0	3	0	0	1	0	0	0	2	2	0	8	Marshall	0	0	0	0	0	0	0	1	0	0	0	0	1
Benton	0	0	0	0	0	0	0	0	0	0	0	0	0	Martin	0	0	0	0	0	0	0	0	0	0	0	0	0
Blackford	0	0	0	0	0	0	0	0	0	0	1	0	1	Miami	0	0	0	0	0	0	0	1	1	0	0	0	2
Boone	0	0	0	0	0	0	0	0	0	1	0	0	1	Monroe	0	0	1	0	0	0	1	0	0	4	1	0	7
Brown	0	0	0	0	0	0	0	0	0	0	0	0	0	Montgomery	0	0	0	0	0	0	0	1	0	0	1	0	2
Carroll	0	0	0	0	0	0	0	0	2	2	0	0	4	Morgan	0	0	1	2	0	0	0	0	0	2	0	0	5
Cass	0	0	1	0	0	0	0	1	1	4	1	0	8	Newton	0	0	0	0	0	0	0	0	0	0	0	0	0
Clark	0	0	0	0	1	1	0	0	0	1	0	0	3	Noble	0	0	0	1	0	0	0	1	0	1	0	0	3
Clay	0	0	0	0	0	0	0	0	0	0	0	0	0	Ohio	0	0	0	0	0	0	0	0	0	0	0	0	0
Clinton	0	0	0	0	0	0	0	0	1	3	0	0	4	Orange	0	0	0	1	0	0	0	1	0	3	1	0	6
Crawford	0	0	0	0	0	0	0	0	0	1	0	0	1	Owen	0	0	0	0	1	0	0	0	0	0	0	0	1
Daviess	0	0	0	0	0	0	0	0	0	0	0	0	0	Parke	0	0	0	0	1	0	0	1	0	1	0	0	3
Dearborn	0	0	0	0	0	0	0	1	3	3	0	0	7	Perry	0	0	0	0	0	0	1	1	0	1	1	0	4
Decatur	0	0	1	0	0	0	0	3	3	4	0	0	11	Pike	0	0	0	0	0	0	0	0	1	0	0	0	1
DeKalb	0	0	0	0	0	0	0	1	2	0	4	0	7	Porter	0	0	0	0	0	0	0	0	2	1	0	0	3
Delaware	0	0	0	1	0	0	2	1	5	0	0	0	9	Posey	0	0	0	0	0	0	0	0	0	0	0	0	0
Dubois	0	0	0	0	0	0	0	1	0	2	0	0	3	Pulaski	0	0	0	0	0	0	0	0	1	0	0	0	1
Elkhart	0	2	2	0	0	0	1	0	6	3	1	0	15	Putnam	0	0	0	0	1	0	0	0	0	2	0	0	3
Fayette	0	0	0	0	0	0	0	4	3	0	0	0	7	Randolph	0	0	0	0	0	0	0	0	0	1	0	0	1
Floyd	0	0	0	0	0	0	1	0	1	1	1	0	4	Ripley	0	0	2	0	0	0	1	0	0	4	1	0	8
Fountain	0	0	0	0	0	0	0	0	0	0	0	0	0	Rush	0	1	0	0	0	0	0	0	3	1	0	0	5
Franklin	0	0	0	0	0	0	0	0	0	1	0	0	1	St. Joseph	0	0	0	0	0	0	2	1	4	3	0	0	10
Fulton	0	0	0	0	0	0	0	0	0	1	0	0	1	Scott	0	0	0	0	0	0	1	0	1	3	0	0	5
Gibson	0	1	0	0	0	0	0	0	3	0	0	0	4	Shelby	0	1	0	1	0	0	0	0	1	2	0	0	5
Grant	0	0	0	0	0	0	0	3	2	1	0	0	6	Spencer	0	0	0	0	0	0	0	0	0	0	0	0	0
Greene	0	0	0	0	0	0	0	0	1	2	0	0	3	Starke	0	0	0	0	0	0	0	0	0	0	0	0	0
Hamilton	0	0	2	1	0	0	0	1	1	3	1	0	9	Steuben	0	0	0	0	0	0	0	0	0	0	0	0	0
Hancock	0	0	0	0	0	0	0	1	1	0	0	0	2	Sullivan	0	0	0	0	1	0	0	1	0	1	0	0	3
Harrison	0	0	2	0	0	0	3	0	3	1	0	0	9	Switzerland	0	0	0	0	0	0	0	0	0	0	0	0	0
Hendricks	0	0	0	0	0	0	1	3	3	3	0	0	10	Tippecanoe	0	0	5	0	1	2	2	1	3	11	6	0	31
Henry	0	0	0	0	0	0	2	2	4	2	0	0	10	Tipton	0	0	0	0	0	0	0	0	0	0	0	0	0
Howard	0	0	1	1	0	0	0	2	5	0	0	0	9	Union	0	0	0	0	0	0	0	0	0	0	0	0	0
Huntington	0	0	0	1	0	1	0	1	0	6	0	0	9	Vanderburgh	1	0	0	0	1	1	2	3	3	15	3	0	29
Jackson	0	0	0	0	0	0	1	0	3	0	0	0	4	Vermillion	0	0	0	0	0	0	0	1	1	0	0	0	2
Jasper	0	0	0	0	0	0	0	0	2	0	0	0	2	Vigo	0	0	0	0	0	0	1	1	4	4	0	0	10
Jay	0	0	1	0	0	0	0	1	1	2	0	0	5	Wabash	0	0	1	0	0	0	1	0	2	1	0	0	5
Jefferson	0	0	1	0	0	0	0	1	0	1	0	0	3	Warren	0	0	0	0	0	0	0	0	0	0	0	0	0
Jennings	0	0	0	0	0	0	0	1	0	3	0	0	4	Warrick	0	0	0	0	0	0	0	1	0	0	0	0	1
Johnson	0	0	0	1	0	0	4	3	5	2	0	0	15	Washington	0	0	0	0	0	0	0	1	1	0	0	0	2
Knox	0	0	0	0	0	0	1	0	0	1	0	0	2	Wayne	0	0	2	0	0	0	0	2	0	6	0	0	10
Kosciusko	0	0	0	0	0	0	1	2	4	0	0	0	7	Wells	0	0	0	0	0	0	0	0	1	2	1	0	4
LaGrange	0	0	0	0	0	0	0	1	0	0	0	0	1	White	0	0	0	0	0	0	0	0	1	0	0	0	1
Lake	0	0	1	1	1	0	0	1	0	4	0	0	8	Whitley	0	0	0	0	0	0	1	1	0	0	1	0	3
LaPorte	0	0	0	0	0	0	0	0	0	3	0	0	3	Unknown	0	0	0	0	0	0	0	0	0	0	0	0	0
Lawrence	0	0	0	0	0	0	0	3	4	4	0	0	11	Totals	4	6	44	16	11	9	31	74	112	251	71	0	629

Data based on Most Serious Offense and includes only New- and Recommittments.

Parole violators are not included.

\*\*Other\* may include missing, habitual offense, contempt of court, or misdemeanor.

\*\*\*Unknown\* represents offenders who were sentenced to DOC, but County of Commitment data was unavailable.

Source: Prsadm7.pgm

**Indiana Department of Correction  
Table 7**

**Release Type by County of Commitment - Adult Offenders**

**February 2019**

County	Release Type				Total	County	Release Type				Total
	Parole	Probation	Discharged	CTP			Parole	Probation	Discharged	CTP	
Adams	2	2	0	0	4	Madison	18	15	2	5	40
Allen	18	8	4	11	41	Marion	108	70	18	18	214
Bartholomew	3	1	2	4	10	Marshall	1	2	0	1	4
Benton	0	0	0	0	0	Martin	1	0	3	1	5
Blackford	2	1	0	0	3	Miami	1	1	0	0	2
Boone	4	3	0	0	7	Monroe	3	1	2	1	7
Brown	0	0	0	0	0	Montgomery	3	0	1	0	4
Carroll	0	0	0	2	2	Morgan	2	3	0	0	5
Cass	0	2	0	5	7	Newton	2	0	0	0	2
Clark	2	1	0	0	3	Noble	1	1	3	0	5
Clay	1	1	0	0	2	Ohio	0	1	0	0	1
Clinton	0	3	3	1	7	Orange	0	1	1	0	2
Crawford	1	1	0	0	2	Owen	1	1	2	0	4
Daviess	4	1	0	1	6	Parke	1	0	0	0	1
Dearborn	6	5	3	1	15	Perry	0	0	0	0	0
Decatur	5	1	0	1	7	Pike	3	0	1	0	4
DeKalb	1	0	0	0	1	Porter	3	0	2	1	6
Delaware	8	4	1	0	13	Posey	1	1	0	1	3
Dubois	0	0	0	0	0	Pulaski	0	0	0	0	0
Elkhart	11	11	3	5	30	Putnam	1	0	1	1	3
Fayette	2	1	0	1	4	Randolph	0	0	0	0	0
Floyd	4	0	0	0	4	Ripley	3	2	1	0	6
Fountain	0	1	0	0	1	Rush	1	1	1	1	4
Franklin	0	1	0	0	1	St. Joseph	8	2	1	4	15
Fulton	2	2	1	0	5	Scott	1	5	0	0	6
Gibson	5	0	0	1	6	Shelby	4	2	0	2	8
Grant	10	5	1	1	17	Spencer	0	0	1	0	1
Greene	3	3	0	0	6	Starke	0	0	0	0	0
Hamilton	8	6	2	0	16	Steuben	0	0	0	0	0
Hancock	4	3	1	0	8	Sullivan	0	3	0	1	4
Harrison	2	0	0	0	2	Switzerland	0	1	0	0	1
Hendricks	7	0	0	0	7	Tippecanoe	4	14	0	3	21
Henry	4	1	2	1	8	Tipton	0	0	0	0	0
Howard	2	2	1	5	10	Union	0	0	0	0	0
Huntington	3	7	1	1	12	Vanderburgh	14	3	8	5	30
Jackson	2	3	2	0	7	Vermillion	0	1	0	0	1
Jasper	1	0	0	0	1	Vigo	4	4	1	1	10
Jay	8	2	0	1	11	Wabash	0	1	0	2	3
Jefferson	8	5	1	1	15	Warren	0	1	0	0	1
Jennings	5	2	0	0	7	Warrick	2	0	0	0	2
Johnson	10	4	0	0	14	Washington	3	1	0	0	4
Knox	1	2	0	2	5	Wayne	8	3	3	0	14
Kosciusko	1	1	2	0	4	Wells	2	3	1	1	7
LaGrange	1	0	0	0	1	White	0	0	0	1	1
Lake	10	5	2	5	22	Whitley	2	0	0	0	2
LaPorte	3	5	1	0	9	Unknown	0	0	0	0	0
Lawrence	4	0	1	5	10	<b>Totals</b>	<b>384</b>	<b>250</b>	<b>87</b>	<b>105</b>	<b>826</b>

This data excludes Temporary Moves, Safekeepers, Predispositions, Escapes, Deaths, releases from CTP and releases from Out of State Parole.

\*"Unknown" represents offenders who were sentenced to DOC, but County of Commitment data was unavailable.

Source: prisrel7.pgm

**Indiana Department of Correction**  
**Table 8**  
**The Number of Department of Correction Offenders**  
**Held in County Jails\***  
**February 25, 2019**

<u>County</u>	<u>Adult Male</u>	<u>Adult Female</u>	<u>County</u>	<u>Adult Male</u>	<u>Adult Female</u>	<u>County</u>	<u>Adult Male</u>	<u>Adult Female</u>
Adams	2	0	Hendricks	4	0	Pike	0	0
Allen	13	1	Henry**	2	0	Porter	3	1
Bartholomew	3	0	Howard	4	0	Posey	0	0
Benton	0	0	Huntington	1	0	Pulaski**	0	0
Blackford**	0	0	Jackson	1	0	Putnam**	0	0
Boone	0	0	Jasper	0	0	Randolph	2	0
Brown	0	0	Jay	0	0	Ripley	0	1
Carroll	0	1	Jefferson	2	0	Rush	0	0
Cass	4	1	Jennings	5	2	St. Joseph	2	0
Clark	4	3	Johnson	3	3	Scott	2	0
Clay	1	0	Knox**	0	0	Shelby	0	0
Clinton	0	0	Kosciusko	2	1	Spencer**	20	2
Crawford**	0	0	LaGrange	1	0	Starke	2	1
Daviess	2	0	Lake	17	0	Steuben	0	0
Dearborn	0	1	LaPorte	3	0	Sullivan	1	0
Decatur	0	0	Lawrence	0	0	Switzerland	0	0
DeKalb	2	1	Madison	5	0	Tippecanoe	4	0
Delaware	0	0	Marion	8	2	Tipton	0	0
Dubois	2	0	Marshall	3	0	Union	0	0
Elkhart	6	0	Martin	0	0	Vanderburgh	25	5
Fayette	0	0	Miami	6	0	Vermillion	0	0
Floyd	5	0	Monroe	0	0	Vigo	2	0
Fountain	1	0	Montgomery	1	0	Wabash	1	0
Franklin	0	1	Morgan	4	1	Warren	0	0
Fulton	1	0	Newton	0	0	Warrick	1	1
Gibson	0	0	Noble	2	0	Washington	1	0
Grant	4	0	Ohio	0	0	Wayne	3	0
Greene	4	0	Orange**	0	0	Wells**	1	1
Hamilton	12	0	Owen	1	0	White	1	0
Hancock	0	0	Parke	7	0	Whitley	0	0
Harrison**	0	0	Perry	0	0	<b>Total</b>	<b>219</b>	<b>30</b>

\* Data is based on known frequencies reported by the counties; some county data may be missing

\*\* County Jail Substance Abuse Programs

Source: Offender Movement□

**Indiana Department of Correction**  
**Table 9**  
**Community Transition Program**  
**Average Daily Populations**

<u>Month</u>	<u>2015</u>	<u>2016</u>	<u>2017</u>	<u>2018</u>	<u>2019</u>
January	457	518	465	392	382
February	442	480	475	402	379
March	468	492	475	411	
April	529	518	481	441	
May	549	499	487	443	
June	539	469	481	398	
July	539	491	445	386	
August	559	496	421	395	
September	538	509	400	387	
October	564	478	385	384	
November	528	470	389	366	
December	<u>522</u>	<u>461</u>	<u>372</u>	<u>381</u>	
<b>YEARLY AVERAGE</b>	<b>519</b>	<b>490</b>	<b>440</b>	<b>399</b>	<b>381</b>

Source: CTP Database and OIS Warmbody

**Indiana Department Of Correction**  
**Table 10**  
**Community Transition Program**  
**February 2019 Release Information (Felony Level A-D)**

<b>Total number of offenders eligible to be released =</b>		<b>201</b>
Felony A and B total =	154	
Felony C total =	34	
Felony D total =	7	
Murder =	6	
<b>Total number of offenders transitioned to counties for CTP =</b>		<b>38</b>
By default (lack of response from judge)		
Felony A or B =	0	
Felony C =	0	
Felony D =	2	
By approval by court order from judge		
Felony A or B =	31	
Felony C =	3	
Felony D =	1	
Murder =	1	
<b>Total number of offenders transitioned to counties then returned to DOC due to refusal (court ordered denial upon receipt of offender) =</b>		<b>0</b>
<b>Total number of court ordered denials =</b>		<b>114</b>
Felony A or B =	82	
Felony C =	27	
Felony D =	3	
Murder =	2	
<b>Total number of Felony A or B, or Murder denials by default (no response from judge) =</b>		<b>34</b>
<b>Total number of offenders who became ineligible after eligibility determined but prior to CTP commencement date (reasons include change in Earliest Possible Release Date, change in warrant status, released to probation or to parole, other miscellaneous) =</b>		<b>15</b>
Felony A or B =	9	
Felony C =	4	
Felony D =	1	
Murder =	1	

Source: SAS - CTP2 Adms

**Indiana Department Of Correction**  
**Table 10**  
**Community Transition Program**  
**February 2019 Release Information (Felony Level 1-6)**

<b>Total number of offenders eligible to be released =</b>		<b>232</b>
Felony 1 and 2 total =	5	
Felony 3 and 4 total =	61	
Felony 5 and 6 total =	166	
<b>Total number of offenders transitioned to counties for CTP =</b>		<b>65</b>
By default (lack of response from judge)		
Felony 1 and 2 total =	0	
Felony 3 and 4 total =	0	
Felony 5 and 6 total =	15	
By approval by court order from judge		
Felony 1 and 2 total =	3	
Felony 3 and 4 total =	15	
Felony 5 and 6 total =	32	
<b>Total number of offenders transitioned to counties then returned to DOC due to refusal (court ordered denial upon receipt of offender) =</b>		<b>0</b>
<b>Total number of court ordered denials =</b>		<b>124</b>
Felony 1 and 2 total =	1	
Felony 3 and 4 total =	26	
Felony 5 and 6 total =	97	
<b>Total number of Felony 1 or 2 denials by default (no response from judge) =</b>		<b>0</b>
<b>Total number of offenders who became ineligible after eligibility determined but prior to CTP commencement date (reasons include change in Earliest Possible Release Date, change in warrant status, released to probation or to parole, other miscellaneous) =</b>		<b>28</b>
Felony 1 and 2 total =	1	
Felony 3 and 4 total =	5	
Felony 5 and 6 total =	22	

Indiana Department of Correction  
Table 11  
Total Number of Felony Offenses  
Committed to the Indiana Department of Correction

February 2019

Felony Level	Primary Offense	Secondary Offense	Feb-19		This Calendar Year	
			SEX		SEX	
			F	M	F	M
A Felony	Child Molesting (35-42-4-3)		-	7	-	8
	Dealing Cocaine or Narcotic Drug (35-48-4-1)		-	3	-	4
	Possession of Cocaine or Narcotic Drug (35-48-4-6)		-	1	-	1
	Voluntary Manslaughter (35-42-1-3)		-	-	-	2
<b>A Felony Total</b>			<b>0</b>	<b>11</b>	<b>0</b>	<b>15</b>

Felony Level	Primary Offense	Secondary Offense	Feb-19		This Calendar Year	
			SEX		SEX	
			F	M	F	M
B Felony	Aggravated Battery (35-42-2-1.5)		-	2	-	2
	Arson (35-43-1-1)		-	1	-	3
	Battery (35-42-2-1)		-	-	-	1
	Burglary (35-43-2-1)		1	15	1	24
	Child Molesting (35-42-4-3)		-	1	-	6
	Criminal Confinement (35-42-3-3)		-	1	-	1
	Dealing Cocaine or Narcotic Drug (35-48-4-1)		-	8	1	15
	Dealing Methamphetamine (35-48-4-1.1)		-	2	2	7
	Dealing Sched I, II, or III Cntrld Sub (35-48-4-2)		9	2	9	3
	Felon in Possession of a Firearm (35-47-4-5)		-	1	1	3
	Incest (35-46-1-3)		-	1	-	1
	Neglect of a Dependent (35-46-1-4)		-	2	-	2
	Operating Vehicle Intoxicated/Death (9-30-5-5)		-	-	-	1
	Possession Methamphetamine (35-48-4-6.1)		-	1	-	2
	Possession of Cocaine or Narcotic Drug (35-48-4-6)		1	1	2	1
	Robbery (35-42-5-1)		4	5	4	10
	Sexual Misconduct with a Minor (35-42-4-9)		-	-	-	4
<b>B Felony Total</b>			<b>15</b>	<b>43</b>	<b>20</b>	<b>86</b>

Felony Level	Primary Offense	Secondary Offense	Feb-19		This Calendar Year	
			SEX		SEX	
			F	M	F	M
C Felony	Battery (35-42-2-1)		-	2	-	3
	Burglary (35-43-2-1)		-	-	-	7
	Child Molesting (35-42-4-3)		-	5	-	9
	Conspiracy (35-41-5-2)	Burglary (35-43-2-1)	-	-	-	3
	Corrupt Business Influence (35-45-6-2)		-	-	-	1
	Criminal Recklessness (35-42-2-2)		1	3	1	3
	Dangerous Control of a Handgun (35-47-10-6)		-	-	-	1
	Dealing Marijuana, Hash Oil, or Hashish (35-48-4-10)		-	-	-	1
	Dealing Sched IV Controlled Substance (35-48-4-3)		-	1	-	1
	Driving After Forfeiture (9-12-3-2)		-	-	-	1
	Escape/Failure to Return (35-44-3-5)		-	1	-	1
	Failure to Register as a Sex Offender (11-8-8-17)		-	-	-	2
	Firearm w/in One Mile of School (35-47-2-1)		-	1	-	1
	Forgery (35-43-5-2)		-	1	1	2
	Fraud on Financial Institution (35-43-5-8)		-	2	-	2
	Handgun Violation (35-47-2-7)		-	-	-	1
	Non-Support of Dependent Child (35-46-1-5)		-	2	-	6
	Oper Veh Intox Prev Conv (9-30-5-2)		1	-	1	-
	Operating Vehicle w/Lifetime Suspension (9-30-10-17)		-	-	-	4
	Operating Vehicle-Habitual Violation (9-30-10-16)		-	-	-	1
	Possession of Cocaine or Narcotic Drug (35-48-4-6)		-	1	1	1
Possession of Precursors (35-48-4-14.5)		-	1	-	2	
Robbery (35-42-5-1)		-	-	-	3	
Sexual Misconduct with a Minor (35-42-4-9)		-	1	-	1	
<b>C Felony Total</b>			<b>2</b>	<b>21</b>	<b>4</b>	<b>57</b>

Felony Level	Primary Offense	Secondary Offense	Feb-19		This Calendar Year	
			SEX		SEX	
			F	M	F	M
D Felony	Attempt to Commit a Felony (35-41-5-1)	Theft, Receiving Stolen Property (35-43-4-2)	-	-	-	1
	Battery (35-42-2-1)		-	1	-	1
	Criminal Mischief (35-43-1-2)		-	-	1	-
	Criminal Recklessness (35-42-2-2)		-	-	-	4
	Driving While Intoxicated/Injury (9-11-2-4)		-	2	-	2
	Driving While Suspended/Oper Veh HTV (9-30-10-16)		-	-	-	2
	Fail to Stop Accident w/Injury (9-26-1-1)		-	2	-	2
	Failure to Register as a Sex Offender (11-8-8-17)		-	1	-	1
	Failure to Return to Lawful Detention (35-44-3-5)		-	-	-	1
	Involuntary Manslaughter (35-42-1-4)		-	-	-	1



Felony Level	Primary Offense	Secondary Offense	Feb-19		This Calendar Year	
			SEX		SEX	
			F	M	F	M
D Felony (cont'd)	Neglect of a Dependent (35-46-1-4)		-	-	-	1
	Non-Support of a Child (35-46-1-5)		-	2	1	5
	Operating Vehicle Intox-Prior (9-30-5-3)		-	1	-	1
	Poss. of Marijuana, Hash Oil, or Hashish (35-48-4-11)		-	-	-	1
	Possession - Syringe/Needle (16-42-19-18)		-	-	1	-
	Possession of Cocaine or Narcotic Drug (35-48-4-6)		-	3	-	3
	Possession of Controlled Substance (35-48-4-7)		-	2	-	5
	Possession of Meth(35-48-4-6.1)		1	1	2	1
	Resisting Law Enforcement (35-44-3-3)		-	-	-	4
	Sexual Battery (35-42-4-8)		-	2	-	2
	Theft, Receiving Stolen Property (35-43-4-2)		-	5	-	20
	Welfare Fraud (35-43-5-7)		-	-	-	2
	<b>D Felony Total</b>			<b>1</b>	<b>22</b>	<b>5</b>

Felony Level	Primary Offense	Secondary Offense	Feb-19		This Calendar Year	
			SEX		SEX	
			F	M	F	M
Level 1 Felony	Aggravated Battery (35-42-2-1.5)		-	1	-	1
	Attempt to Commit a Felony (35-41-5-1)	Murder (35-42-1-1)	-	2	1	2
	Child Molesting (35-42-4-3)		-	9	-	18
	Neglect of a Dependent/Death (35-46-1-4)		-	-	-	1
	Rape (35-42-4-1)		-	1	-	1
<b>Level 1 Felony Total</b>			<b>0</b>	<b>13</b>	<b>1</b>	<b>23</b>

Felony Level	Primary Offense	Secondary Offense	Feb-19		This Calendar Year	
			SEX		SEX	
			F	M	F	M
Level 2 Felony	Arson (35-43-1-1)		-	-	1	-
	Attempt to Commit a Felony (35-41-5-1)	Robbery (35-42-5-1)	-	-	-	2
		Voluntary Manslaughter (35-42-1-3)	-	-	-	1
	Battery (35-42-2-1)		-	-	-	1
	Burglary (35-43-2-1)		-	-	-	1
	Child Molesting (35-42-4-3)		-	-	-	1
	Conspiracy (35-41-5-2)	Burglary (35-43-2-1)	-	-	-	2
	Criminal Confinement (35-42-3-3)		1	-	1	-
	Dealing Cocaine or Narcotic Drug (35-48-4-1)		-	14	-	26
	Dealing Methamphetamine (35-48-4-1.1)		-	16	2	28
	Dealing Sched I, II, or III Cntrl'd Sub (35-48-4-2)		-	1	-	1
	Robbery (35-42-5-1)		-	4	-	6
	Voluntary Manslaughter (35-42-1-3)		1	1	1	1
<b>Level 2 Felony Total</b>			<b>2</b>	<b>36</b>	<b>5</b>	<b>70</b>

Felony Level	Primary Offense	Secondary Offense	Feb-19		This Calendar Year	
			SEX		SEX	
			F	M	F	M
Level 3 Felony	Aggravated Battery (35-42-2-1.5)		3	8	3	12
	Aiding, Inducing or Causing an Offense (35-41-2-4)	Dealing Methamphetamine (35-48-4-1.1)	-	1	1	1
		Robbery (35-42-5-1)	-	-	-	3
	Attempt to Commit a Felony (35-41-5-1)	Aggravated Battery (35-42-2-1.5)	-	1	-	1
		Rape (35-42-4-1)	-	2	-	2
		Robbery (35-42-5-1)	-	-	1	2
	Battery (35-42-2-1)		-	2	-	3
	Burglary (35-43-2-1)		-	-	-	2
	Child Molesting (35-42-4-3)		-	1	-	2
	Conspiracy (35-41-5-2)	Burglary (35-43-2-1)	-	1	-	1
	Criminal Confinement (35-42-3-3)		1	-	1	3
	Dealing Cocaine or Narcotic Drug (35-48-4-1)		-	12	1	14
	Dealing Methamphetamine (35-48-4-1.1)		2	16	8	32
	Dealing Sched I, II, or III Cntrl'd Sub (35-48-4-2)		-	-	-	2
	Domestic Battery SBI Under 14 (35-42-2-1.3A)		-	1	-	1
	Kidnapping (35-42-3-2)		-	2	-	3
	Manufacturing Meth (35-48-4-1.2)		-	-	-	1
	Neglect of a Dependent/Death (35-46-1-4)		-	-	3	1
	Possession of Cocaine or Narcotic Drug (35-48-4-6)		-	4	-	5
	Possession of Meth (35-48-4-6.1)		1	3	1	6
	Rape (35-42-4-1)		-	1	-	3
	Robbery (35-42-5-1)		-	27	5	46
	<b>Level 3 Felony Total</b>			<b>7</b>	<b>82</b>	<b>24</b>

Felony Level	Primary Offense	Secondary Offense	Feb-19		This Calendar Year		
			SEX		SEX		
			F	M	F	M	
Level 4 Felony	Aiding, Inducing or Causing an Offense (35-41-2-4)	Dealing Methamphetamine (35-48-4-1.1)	1	1	1	1	
		Possession of Meth (35-48-4-6.1)	-	-	1	-	
	Arson (35-43-1-1)		-	2	-	3	
	Burglary (35-43-2-1)		2	19	8	60	
	Child Exploitation (35-42-4-4)		-	3	-	3	
	Child Molesting (35-42-4-3)		-	10	-	22	
	Conspiracy (35-41-5-2)	Burglary (35-43-2-1)	-	-	-	1	
		Conspiracy (35-41-5-2)	-	-	-	1	
		Dealing Cocaine or Narcotic Drug (35-48-4-1)	1	-	1	-	
		Dealing Methamphetamine (35-48-4-1.1)	-	-	-	1	
	Dealing Cocaine or Narcotic Drug (35-48-4-1)		-	12	2	17	
	Dealing Methamphetamine (35-48-4-1.1)		5	20	10	44	
	Dealing Sched I, II, or III Cntrl'd Sub (35-48-4-2)		-	1	-	2	
	Dealing Sched IV Controlled Substance (35-48-4-3)		-	-	-	1	
	Felon in Possession of a Firearm (35-47-4-5)		-	29	2	52	
	Human Sexual Trafficking (35-42-3.5-1)		-	1	-	1	
	Incest (35-46-1-3)		-	2	-	2	
	Manufacturing Meth (35-48-4-1.2)		-	1	-	2	
	Operating Vehicle Intoxicated/Death (9-30-5-5)		-	1	3	1	
	Possession of Cocaine or Narcotic Drug (35-48-4-6)		1	5	1	5	
	Possession of Meth (35-48-4-6.1)		1	12	3	17	
	Sexual Misconduct with a Minor (35-42-4-9)		1	9	1	13	
	Vicarious Sexual Gratification (35-42-4-5)		-	1	-	1	
	<b>Level 4 Felony Total</b>			<b>12</b>	<b>129</b>	<b>33</b>	<b>250</b>

Felony Level	Primary Offense	Secondary Offense	Feb-19		This Calendar Year	
			SEX		SEX	
			F	M	F	M
Level 5 Felony	Aiding, Inducing or Causing an Offense (35-41-2-4)	Burglary (35-43-2-1)	-	-	-	2
		Dealing Cocaine or Narcotic Drug (35-48-4-1)	-	-	1	-
		Dealing Methamphetamine (35-48-4-1.1)	1	-	1	-
		Dealing in Methamphetamine (35-48-4-1.1)	-	-	-	1
		Escape (35-44.1-3-4)	-	-	1	-
	Assisting a Criminal (35-44.1-2-5)		-	2	-	4
	Attempt to Commit a Felony (35-41-5-1)	Battery (35-42-2-1)	1	-	1	1
		Fraud on Financial Institution (35-43-5-8)	-	-	1	2
		Robbery (35-42-5-1)	-	1	-	3
	Auto Theft, Receiving Stolen Parts (35-43-4-2.5)		-	1	-	2
	Battery (35-42-2-1)		8	27	14	70
	Bribery (35-44.1-1-2)		-	1	-	1
	Burglary (35-43-2-1)		1	33	5	59
	Child Exploitation (35-42-4-4)		-	3	-	8
	Child Pornography (35-42-4-4(C))		-	5	-	7
	Child Possession of a Firearm (35-47-10-5)		-	-	-	1
	Child Seduction (35-42-4-7)		-	1	-	1
	Child Solicitation (35-42-4-6)		1	1	1	2
	Conspiracy (35-41-5-2)	Child Exploitation (35-42-4-4)	-	1	-	1
		Dealing Cocaine or Narcotic Drug (35-48-4-1)	-	-	-	1
		Fraud on Financial Institution (35-43-5-8)	-	-	-	1
		Robbery (35-42-5-1)	-	-	-	1
		Trafficking with an Inmate (35-44.1-3-5)	-	2	-	3
	Corrupt Business Influence (35-45-6-2)		1	3	2	6
	Criminal Confinement (35-42-3-3)		-	5	-	10
	Criminal Recklessness (35-42-2-2)		-	2	-	8
	Dealing Cocaine or Narcotic Drug (35-48-4-1)		4	21	5	35
	Dealing Marijuana, Hash Oil, or Hashish (35-48-4-10)		-	-	-	1
	Dealing Methamphetamine (35-48-4-1.1)		9	19	18	33
	Dealing Sched I, II, or III Cntrl'd Sub (35-48-4-2)		-	1	1	1
	Dealing Sched IV Cntrl'd Sub (35-48-4-3)		-	1	-	1
	Dealing in Methamphetamine (35-48-4-1.1)		6	16	13	37
	Dealing/Poss. Look-Alike Subs (35-48-4-4.6)		1	1	2	1
	Disarm/Attempt to Disarm an Officer (35-44.1-3-2)		-	1	-	1
	Domestic Battery (35-42-2-1.3)		3	14	4	30
	Escape (35-44.1-3-4)		-	3	4	8
	Fail to Stop Acc Death (9-26-1-1.1)		-	-	-	3
	Failure to Register as a Sex Offender (11-8-8-17)		-	12	-	26
	Firearm w/in One Mile of School (35-47-2-1)		1	24	3	44
	Fraud on Financial Institution (35-43-5-8)		5	4	5	12
	Intimidation (35-45-2-1)		-	7	1	16
	Kidnapping (35-42-3-2)		-	-	-	2
	Neglect of a Dependent/Death (35-46-1-4)		2	2	2	7
	Non-Support of Dependent Child (35-46-1-5)		-	1	-	1
	Obliterating Handgun I.D. (35-47-2-18)		-	1	-	1
	Obstruction of Justice (35-44.1-2-2)		-	2	-	3
	Oper Veh Aft Life Susp (9-30-10-17)		1	17	2	39
	Operating Vehicle Intoxicated-Contrl'd Sub (9-30-5-1)		-	1	-	1
	Operating Vehicle Intoxicated/Injury (9-30-5-4)		-	1	-	1
	Possession of Cocaine or Narcotic Drug 35-48-4-6		-	7	4	16
	Possession of Dangerous Device (35-44.1-3-7)		-	1	-	1

Felony Level	Primary Offense	Secondary Offense	Feb-19		This Calendar Year	
			SEX		SEX	
			F	M	F	M
Level 5 Felony (cont'd)	Possession of Syringes or Needles (16-42-19-18)		1	1	2	4
	Prov Gun to Inel Per (35-47-2.5-16)		-	1	-	1
	Reckless Homicide (35-42-1-5)		1	-	1	1
	Robbery (35-42-5-1)		1	17	3	28
	Sexual Misconduct with a Minor (35-42-4-9)		-	2	-	8
	Stalking (35-45-10-5)		-	2	-	3
	Theft, Receiving Stolen Property (35-43-4-2)		-	3	-	4
	Trafficking with an Inmate (35-44.1-3-5)		3	3	4	5
Level 5 Felony Total			51	274	101	570

Felony Level	Primary Offense	Secondary Offense	Feb-19		This Calendar Year		
			SEX		SEX		
			F	M	F	M	
Level 6 Felony	Accident/Failure to Stop-Serious Inj/Death (9-26-1-8)		-	1	-	1	
	Attempt to Commit a Felony (35-41-5-1)	Attempted/Obstruction of Justice (35-41-5-1)	-	-	1	-	
		Battery (35-42-2-1)	-	-	-	1	
	Auto Theft, Receiving Stolen Parts (35-43-4-2.5)		1	8	2	16	
	Battery 35-42-2-1		2	9	3	12	
	Child Exploitation (35-42-4-4)		-	1	-	1	
	Conspiracy (35-41-5-2)	Attempted/Obstruction of Justice (35-41-5-1)	-	-	-	1	
	Controlled Substance Registration (35-48-4-14)		-	-	1	-	
	Criminal Confinement (35-42-3-3)		-	3	-	5	
	Criminal Confinement (35-42-3-3)		-	10	-	23	
	Criminal Mischief (35-43-1-2)		1	-	2	-	
	Criminal Recklessness (35-42-2-2)		-	2	2	10	
	Criminal Trespass (35-43-2-2)		-	1	-	1	
	Dealing Marijuana, Hash Oil, or Hashish (35-48-4-10)		-	2	-	5	
	Dealing Sched I, II, or III Contrld Sub (35-48-4-2(A))		-	1	-	1	
	Dealing Subs. Represent as Contrld Subs. (35-48-4-4.5)		-	1	1	2	
	Dealing/Poss. Look-Alike Subs (35-48-4-10.5)		-	1	-	3	
	Dealing/Poss. Look-Alike Subs (35-48-4-11.5)		-	2	-	4	
	Dissemination of Matter Harmful to Minor (35-49-3-3)		-	-	-	1	
	Escape 35-44.1-3-4		6	13	10	32	
	Fail to Reg Sex Off (11-8-8-17)		-	1	-	2	
	Failure to Appear (35-44.1-2-9)		-	-	1	3	
	Forgery, Counterfeiting, Application Fraud (35-43-5-2)		1	3	5	15	
	Identity Deception (35-43-5-3.5)		-	-	1	-	
	Impersonation of a Public Servant (35-44-2-3)		-	1	-	1	
	Insurance Fraud (35-43-5-4.5)		3	1	4	4	
	Intimidation (35-45-2-1)		-	3	1	7	
	Invasion of Privacy (35-46-1-15.1)		-	-	-	5	
	Kidnapping (35-42-3-2)		-	1	-	1	
	Maintain Common Nuisance (35-45-2-1(c))		2	6	2	13	
	Maintaining Common Nuisance (35-48-4-13)		-	4	-	4	
	Money Laundering (35-45-15-5)		-	-	-	1	
	Neglect of a Dependent/Death (35-46-1-4)		1	2	2	7	
	Non-Support of Dependent Child (35-46-1-5)		-	1	1	2	
	Obstruction of Justice (35-44.1-2-2)		-	2	-	5	
	Oper Vehicle-Intox-Prev Conv (9-30-5-3)		-	3	-	7	
		Habitual Offender Controlled Substance (35-50-2-10)	1	1	1	2	
	Operating Vehicle Intoxicated-Contrld Sub (9-30-5-1)		-	2	-	2	
		Habitual Offender Controlled Substance (35-50-2-10)	-	-	-	1	
	Operating Vehicle Intoxicated-Endanger (9-30-5-2)		-	3	-	8	
		Habitual Offender Controlled Substance (35-50-2-10)	-	-	-	2	
	Operating Vehicle Intoxicated/Injury (9-30-5-4)		-	2	-	3	
	Operating Vehicle-Habitual Violation (9-30-10-16)		-	7	-	12	
		Habitual Offender Controlled Substance (35-50-2-10)	-	-	-	1	
	Perjury (35-44.1-2-1)		-	1	-	1	
	Pointing a Firearm (35-47-4-3)		-	2	-	4	
	Poss Paraphernalia (35-48-4-8.3)		-	-	1	-	
	Poss Precursors (35-48-4-14.5)		-	1	3	2	
	Possession Sched IV Contrld Sub w/in 1,000 ft (35-48-4-7)		-	1	-	4	
	Possession of Cocaine or Narcotic Drug (35-48-4-6)		1	9	5	20	
	Possession of Meth(35-48-4-6.1)		14	23	32	63	
	Possession of Syringes or Needles (16-42-19-18)		12	11	23	28	
	Possession or Use of Legend Drug (16-42-19-13)		2	-	5	2	
	Prostitution (35-45-4-2)		-	-	1	-	
	Residential Entry (35-43-2-1.5)		1	5	2	10	
	Resisting Law Enforc (35-44.1-3-1)		-	11	3	38	
	Sexual Battery (35-42-4-8)		-	2	-	2	
	Sexual Misconduct with a Minor (35-42-4-9)		-	1	-	1	
	Strangulation (35-42-2-9)		-	2	-	7	
	Theft, Receiving Stolen Property (35-43-4-2)		4	40	14	87	
	Level 6 Felony Total			52	207	129	496

Felony Level	Primary Offense	Secondary Offense	Feb-19		This Calendar Year	
			SEX		SEX	
			F	M	F	M
Murder	Murder (35-42-1-1)		1	3	2	11
		Firearm Enhancement (35-50-2-11)	-	-	-	1
<b>Murder Total</b>			<b>1</b>	<b>3</b>	<b>2</b>	<b>12</b>

Felony Level	Primary Offense	Secondary Offense	Feb-19		This Calendar Year	
			SEX		SEX	
			F	M	F	M
Habitual Offender	Habitual Offender (35-50-2-8)		-	1	-	2
<b>Habitual Offender Total</b>			<b>0</b>	<b>1</b>	<b>0</b>	<b>2</b>

			Feb-19		This Calendar Year	
			SEX		SEX	
			F	M	F	M
<b>Grand Total</b>			<b>143</b>	<b>842</b>	<b>324</b>	<b>1787</b>

Note: Offense data may not be available for all offenders at the time this table was prepared.  
Only new commitments and probation violations are reported on this table.  
Parole and Community Transition Program violators are excluded on this table.  
Source: SAS - all.citations\_mso.pgm

Indiana Department of Correction  
Table 12  
Number of New Admissions by Most Serious Offense  
Committed to the Indiana Department of Correction

February 2019

Felony Level	Primary Offense	Secondary Offense	Feb-19		This Calendar Year	
			SEX	SEX	SEX	SEX
			F	M	F	M
A Felony	Child Molesting (35-42-4-3)		-	2	-	3
	Dealing Cocaine or Narcotic Drug (35-48-4-1)		-	3	-	4
	Possession of Cocaine or Narcotic Drug (35-48-4-6)		-	1	-	1
	Voluntary Manslaughter (35-42-1-3)		-	-	-	2
<b>A Felony Total</b>			<b>0</b>	<b>6</b>	<b>0</b>	<b>10</b>

Felony Level	Primary Offense	Secondary Offense	Feb-19		This Calendar Year	
			SEX	SEX	SEX	SEX
			F	M	F	M
B Felony	Aggravated Battery (35-42-2-1.5)		-	2	-	2
	Arson (35-43-1-1)		-	1	-	3
	Battery (35-42-2-1)		-	-	-	1
	Burglary (35-43-2-1)		1	12	1	19
	Child Molesting (35-42-4-3)		-	1	-	5
	Criminal Confinement (35-42-3-3)		-	1	-	1
	Dealing Cocaine or Narcotic Drug (35-48-4-1)		-	7	1	12
	Dealing Methamphetamine (35-48-4-1.1)		-	2	2	7
	Dealing Sched I, II, or III Cntrl Sub (35-48-4-2)		4	2	4	3
	Felon in Possession of a Firearm (35-47-4-5)		-	1	1	3
	Incest (35-46-1-3)		-	1	-	1
	Neglect of a Dependent (35-46-1-4)		-	2	-	2
	Operating Vehicle Intoxicated/Death (9-30-5-5)		-	-	-	1
	Possession Methamphetamine (35-48-4-6.1)		-	1	-	2
	Possession of Cocaine or Narcotic Drug (35-48-4-6)		1	-	2	-
	Robbery (35-42-5-1)		1	4	1	7
	Sexual Misconduct with a Minor (35-42-4-9)		-	-	-	2
<b>B Felony Total</b>			<b>7</b>	<b>37</b>	<b>12</b>	<b>71</b>

Felony Level	Primary Offense	Secondary Offense	Feb-19		This Calendar Year	
			SEX	SEX	SEX	SEX
			F	M	F	M
C Felony	Battery (35-42-2-1)		-	2	-	3
	Burglary (35-43-2-1)		-	-	-	4
	Child Molesting (35-42-4-3)		-	4	-	6
	Criminal Recklessness (35-42-2-2)		1	-	1	-
	Dealing Marijuana, Hash Oil, or Hashish (35-48-4-10)		-	-	-	1
	Dealing Sched IV Controlled Substance (35-48-4-3)		-	1	-	1
	Driving After Forfeiture (9-12-3-2)		-	-	-	1
	Failure to Register as a Sex Offender (11-8-8-17)		-	-	-	1
	Firearm w/in One Mile of School (35-47-2-1)		-	1	-	1
	Forgery (35-43-5-2)		-	1	-	2
	Fraud on Financial Institution (35-43-5-8)		-	1	-	1
	Non-Support of Dependent Child (35-46-1-5)		-	2	-	6
	Oper Veh Intox Prev Conv (9-30-5-2)		1	-	1	-
	Operating Vehicle w/Lifetime Suspension (9-30-10-17)		-	-	-	4
	Operating Vehicle-Habitual Violation (9-30-10-16)		-	-	-	1
	Possession of Cocaine or Narcotic Drug (35-48-4-6)		-	-	1	-
Possession of Precursors (35-48-4-14.5)		-	1	-	2	
Robbery (35-42-5-1)		-	-	-	2	
Sexual Misconduct with a Minor (35-42-4-9)		-	1	-	1	
<b>C Felony Total</b>			<b>2</b>	<b>14</b>	<b>3</b>	<b>37</b>

Felony Level	Primary Offense	Secondary Offense	Feb-19		This Calendar Year	
			SEX	SEX	SEX	SEX
			F	M	F	M
D Felony	Battery (35-42-2-1)		-	1	-	1
	Criminal Mischief (35-43-1-2)		-	-	1	-
	Driving While Suspended/Oper Veh HTV (9-30-10-16)		-	-	-	1
	Failure to Return to Lawful Detention (35-44-3-5)		-	-	-	1
	Neglect of a Dependent (35-46-1-4)		-	-	-	1
	Non-Support of a Child (35-46-1-5)		-	1	-	2
	Operating Vehicle Intox-Prior (9-30-5-3)		-	1	-	1
	Possession - Syringe/Needle (16-42-19-18)		-	-	1	-
	Possession of Cocaine or Narcotic Drug (35-48-4-6)		-	3	-	3
	Possession of Controlled Substance (35-48-4-7)		-	1	-	3
	Possession of Meth(35-48-4-6.1)		1	1	2	1
	Sexual Battery (35-42-4-8)		-	2	-	2
	Theft, Receiving Stolen Property (35-43-4-2)		-	-	-	10
	Welfare Fraud (35-43-5-7)		-	-	-	1
<b>D Felony Total</b>			<b>1</b>	<b>10</b>	<b>4</b>	<b>27</b>

Felony Level	Primary Offense	Secondary Offense	Feb-19		This Calendar Year	
			SEX		SEX	
			F	M	F	M
Level 1 Felony	Aggravated Battery (35-42-2-1.5)		-	1	-	1
	Attempt to Commit a Felony (35-41-5-1)	Murder (35-42-1-1)	-	1	-	1
	Child Molesting (35-42-4-3)		-	6	-	10
	Neglect of a Dependent/Death (35-46-1-4)		-	-	-	1
	Rape (35-42-4-1)		-	1	-	1
<b>Level 1 Felony</b>			<b>0</b>	<b>9</b>	<b>0</b>	<b>14</b>

Felony Level	Primary Offense	Secondary Offense	Feb-19		This Calendar Year	
			SEX		SEX	
			F	M	F	M
Level 2 Felony	Arson (35-43-1-1)		-	-	1	-
	Attempt to Commit a Felony (35-41-5-1)	Robbery (35-42-5-1)	-	-	-	2
		Voluntary Manslaughter (35-42-1-3)	-	-	-	1
	Burglary (35-43-2-1)		-	-	-	1
	Child Molesting (35-42-4-3)		-	-	-	1
	Conspiracy (35-41-5-2)	Burglary (35-43-2-1)	-	-	-	2
	Criminal Confinement (35-42-3-3)		1	-	1	-
	Dealing Cocaine or Narcotic Drug (35-48-4-1)		-	11	-	18
	Dealing Methamphetamine (35-48-4-1.1)		-	15	2	27
	Robbery (35-42-5-1)		-	2	-	4
	Voluntary Manslaughter (35-42-1-3)		1	1	1	1
<b>Level 2 Felony Total</b>			<b>2</b>	<b>29</b>	<b>5</b>	<b>57</b>

Felony Level	Primary Offense	Secondary Offense	Feb-19		This Calendar Year	
			SEX		SEX	
			F	M	F	M
Level 3 Felony	Aggravated Battery (35-42-2-1.5)		3	8	3	12
	Aiding, Inducing or Causing an Offense (35-41-2-4)	Dealing Methamphetamine (35-48-4-1.1)	-	1	1	1
		Robbery (35-42-5-1)	-	-	-	2
	Attempt to Commit a Felony (35-41-5-1)	Aggravated Battery (35-42-2-1.5)	-	1	-	1
		Rape (35-42-4-1)	-	1	-	1
		Robbery (35-42-5-1)	-	-	1	2
	Battery (35-42-2-1)		-	2	-	3
	Burglary (35-43-2-1)		-	-	-	2
	Child Molesting (35-42-4-3)		-	1	-	2
	Conspiracy (35-41-5-2)	Burglary (35-43-2-1)	-	1	-	1
	Criminal Confinement (35-42-3-3)		-	-	-	1
	Dealing Cocaine or Narcotic Drug (35-48-4-1)		-	9	1	10
	Dealing Methamphetamine (35-48-4-1.1)		2	11	8	25
	Dealing Sched I, II, or III Cntrl'd Sub (35-48-4-2)		-	-	-	2
	Domestic Battery SBI Under 14 (35-42-2-1.3A)		-	1	-	1
	Kidnapping (35-42-3-2)		-	1	-	2
	Manufacturing Meth (35-48-4-1.2)		-	-	-	1
	Neglect of a Dependent/Death (35-46-1-4)		-	-	3	1
	Possession of Cocaine or Narcotic Drug (35-48-4-6)		-	3	-	4
	Possession of Meth (35-48-4-6.1)		1	2	1	5
	Rape (35-42-4-1)		-	1	-	3
	Robbery (35-42-5-1)		-	25	2	42
	<b>Level 3 Felony Total</b>			<b>6</b>	<b>68</b>	<b>20</b>

Felony Level	Primary Offense	Secondary Offense	Feb-19		This Calendar Year	
			SEX		SEX	
			F	M	F	M
Level 4 Felony	Aiding, Inducing or Causing an Offense (35-41-2-4)	Dealing Methamphetamine (35-48-4-1.1)	1	1	1	1
		Possession of Meth (35-48-4-6.1)	-	-	1	-
	Arson (35-43-1-1)		-	2	-	3
	Burglary (35-43-2-1)		2	19	8	54
	Child Exploitation (35-42-4-4)		-	1	-	1
	Child Molesting (35-42-4-3)		-	7	-	16
	Conspiracy (35-41-5-2)	Burglary (35-43-2-1)	-	-	-	1
		Conspiracy (35-41-5-2)	-	-	-	1
		Dealing Cocaine or Narcotic Drug (35-48-4-1)	1	-	1	-
		Dealing Methamphetamine (35-48-4-1.1)	-	-	-	1
	Dealing Cocaine or Narcotic Drug (35-48-4-1)		-	8	1	12
	Dealing Methamphetamine (35-48-4-1.1)		5	15	10	37
	Dealing Sched I, II, or III Cntrl'd Sub (35-48-4-2)		-	1	-	2
	Felon in Possession of a Firearm (35-47-4-5)		-	23	2	40
	Human Sexual Trafficking (35-42-3.5-1)		-	1	-	1
	Manufacturing Meth (35-48-4-1.2)		-	1	-	2
	Operating Vehicle Intoxicated/Death (9-30-5-5)		-	1	2	1
	Possession of Cocaine or Narcotic Drug (35-48-4-6)		1	3	1	3
	Possession of Meth (35-48-4-6.1)		-	10	2	14
	Sexual Misconduct with a Minor (35-42-4-9)		1	8	1	11
<b>Level 4 Felony Total</b>			<b>11</b>	<b>101</b>	<b>30</b>	<b>201</b>

Felony Level	Primary Offense	Secondary Offense	Feb-19		This Calendar Year	
			SEX		SEX	
			F	M	F	M
Level 5 Felony	Aiding, Inducing or Causing an Offense (35-41-2-4)	Burglary (35-43-2-1)	-	-	-	2
		Dealing in Methamphetamine (35-48-4-1.1)	-	-	-	1
		Escape (35-44.1-3-4)	-	-	1	-
	Assisting a Criminal (35-44.1-2-5)		-	2	-	4
	Attempt to Commit a Felony (35-41-5-1)	Battery (35-42-2-1)	1	-	1	1
		Fraud on Financial Institution (35-43-5-8)	-	-	1	1
		Robbery (35-42-5-1)	-	1	-	3
	Auto Theft, Receiving Stolen Parts (35-43-4-2.5)		-	1	-	2
	Battery (35-42-2-1)		6	24	11	59
	Bribery (35-44.1-1-2)		-	1	-	1
	Burglary (35-43-2-1)		1	26	5	48
	Child Exploitation (35-42-4-4)		-	2	-	4
	Child Pornography (35-42-4-4(C))		-	1	-	2
	Child Possession of a Firearm (35-47-10-5)		-	-	-	1
	Child Seduction (35-42-4-7)		-	1	-	1
	Child Solicitation (35-42-4-6)		1	1	1	2
	Conspiracy (35-41-5-2)	Dealing Cocaine or Narcotic Drug (35-48-4-1)	-	-	-	1
		Trafficking with an Inmate (35-44.1-3-5)	-	1	-	2
	Corrupt Business Influence (35-45-6-2)		1	3	2	5
	Criminal Confinement (35-42-3-3)		-	4	-	8
	Criminal Recklessness (35-42-2-2)		-	1	-	5
	Dealing Cocaine or Narcotic Drug (35-48-4-1)		3	10	4	24
	Dealing Methamphetamine (35-48-4-1.1)		7	16	15	29
	Dealing Sched IV Cntrlrd Sub (35-48-4-3)		-	1	-	1
	Dealing in Methamphetamine (35-48-4-1.1)		4	14	9	32
	Dealing/Poss. Look-Alike Subs (35-48-4-4.6)		1	1	1	1
	Disarm/Attempt to Disarm an Officer (35-44.1-3-2)		-	1	-	1
	Domestic Battery (35-42-2-1.3)		3	13	4	28
	Escape (35-44.1-3-4)		-	3	4	8
	Fail to Stop Acc Death (9-26-1-1.1)		-	-	-	2
	Failure to Register as a Sex Offender (11-8-8-17)		-	10	-	20
	Firearm w/in One Mile of School (35-47-2-1)		1	16	3	32
	Fraud on Financial Institution (35-43-5-8)		2	4	2	7
	Intimidation (35-45-2-1)		-	4	-	10
	Kidnapping (35-42-3-2)		-	-	-	1
	Neglect of a Dependent/Death (35-46-1-4)		2	1	2	2
	Non-Support of Dependent Child (35-46-1-5)		-	1	-	1
	Obliterating Handgun I.D. (35-47-2-18)		-	1	-	1
	Obstruction of Justice (35-44.1-2-2)		-	1	-	2
	Oper Veh Aft Life Susp (9-30-10-17)		1	15	2	33
	Operating Vehicle Intoxicated-Contrlrd Sub (9-30-5-1)		-	1	-	1
	Operating Vehicle Intoxicated/Injury (9-30-5-4)		-	1	-	1
	Possession of Cocaine or Narcotic Drug 35-48-4-6		-	3	4	10
	Possession of Syringes or Needles (16-42-19-18)		1	1	2	3
	Prov Gun to Inel Per (35-47-2.5-16)		-	1	-	1
	Reckless Homicide (35-42-1-5)		1	-	1	-
	Robbery (35-42-5-1)		1	15	3	23
	Sexual Misconduct with a Minor (35-42-4-9)		-	2	-	5
	Stalking (35-45-10-5)		-	2	-	3
	Theft, Receiving Stolen Property (35-43-4-2)		-	2	-	3
	Trafficking with an Inmate (35-44.1-3-5)		3	2	4	3
	<b>Level 5 Felony Total</b>		<b>40</b>	<b>211</b>	<b>82</b>	<b>441</b>

Felony Level	Primary Offense	Secondary Offense	Feb-19		This Calendar Year	
			SEX		SEX	
			F	M	F	M
Level 6 Felony	Auto Theft, Receiving Stolen Parts (35-43-4-2.5)		1	3	2	7
	Battery 35-42-2-1		1	4	2	5
	Criminal Confinement (35-42-3-3)		-	1	-	2
	Criminal Confinement (35-42-3-3)		-	2	-	5
	Criminal Recklessness (35-42-2-2)		-	-	-	1
	Dealing/Poss. Look-Alike Subs (35-48-4-10.5)		-	-	-	1
	Dealing/Poss. Look-Alike Subs (35-48-4-11.5)		-	-	-	1
	Dissemination of Matter Harmful to Minor (35-49-3-3)		-	-	-	1
	Escape 35-44.1-3-4		2	1	3	9
	Forgery, Counterfeiting, Application Fraud (35-43-5-2)		-	1	1	5
	Insurance Fraud (35-43-5-4.5)		2	-	2	2
	Intimidation (35-45-2-1)		-	-	-	2
	Invasion of Privacy (35-46-1-15.1)		-	-	-	2
	Kidnapping (35-42-3-2)		-	1	-	1
	Maintain Common Nuisance (35-45-2-1(c))		-	1	-	1
	Non-Support of Dependent Child (35-46-1-5)		-	1	-	2
	Obstruction of Justice (35-44.1-2-2)		-	-	-	2
	Oper Vehicle-Intox-Prev Conv (9-30-5-3)		-	1	-	3
		Habitual Offender Controlled Substance (35-50-2-10)	1	1	1	2
	Operating Vehicle Intoxicated-Contrlrd Sub (9-30-5-1)		-	1	-	1
		Habitual Offender Controlled Substance (35-50-2-10)	-	-	-	1
	Operating Vehicle Intoxicated-Endanger (9-30-5-2)		-	3	-	6

Felony Level	Primary Offense	Secondary Offense	Feb-19		This Calendar Year	
			SEX		SEX	
			F	M	F	M
Level 6 Felony (cont'd)		Habitual Offender Controlled Substance (35-50-2-10)	-	-	-	2
	Operating Vehicle Intoxicated/Injury (9-30-5-4)		-	-	-	1
	Operating Vehicle-Habitual Violation (9-30-10-16)		-	1	-	1
		Habitual Offender Controlled Substance (35-50-2-10)	-	-	-	1
	Possession of Cocaine or Narcotic Drug (35-48-4-6)		1	2	2	6
	Possession of Meth(35-48-4-6.1)		6	8	14	25
	Possession of Syringes or Needles (16-42-19-18)		-	3	5	5
	Possession or Use of Legend Drug (16-42-19-13)		-	-	-	2
	Residential Entry (35-43-2-1.5)		1	4	2	5
	Resisting Law Enforc (35-44.1-3-1)		-	3	-	6
	Sexual Battery (35-42-4-8)		-	1	-	1
	Strangulation (35-42-2-9)		-	1	-	2
	Theft, Receiving Stolen Property (35-43-4-2)		3	9	9	21
Level 6 Felony Total			18	53	43	140

Felony Level	Primary Offense	Secondary Offense	Feb-19		This Calendar Year	
			SEX		SEX	
			F	M	F	M
Murder	Murder (35-42-1-1)		1	3	2	9
		Firearm Enhancement (35-50-2-11)	-	-	-	1
Murder Total			1	3	2	10

			Feb-19		This Calendar Year	
			SEX		SEX	
			F	M	F	M
Grand Total			88	541	201	1132

Note: Offense data may not be available for all offenders at the time this table was prepared.  
Only new commitments and probation violations are reported on this table.  
Parole and Community Transition Program violators are excluded on this table.  
Source: SAS - all.citations\_mso.pgm



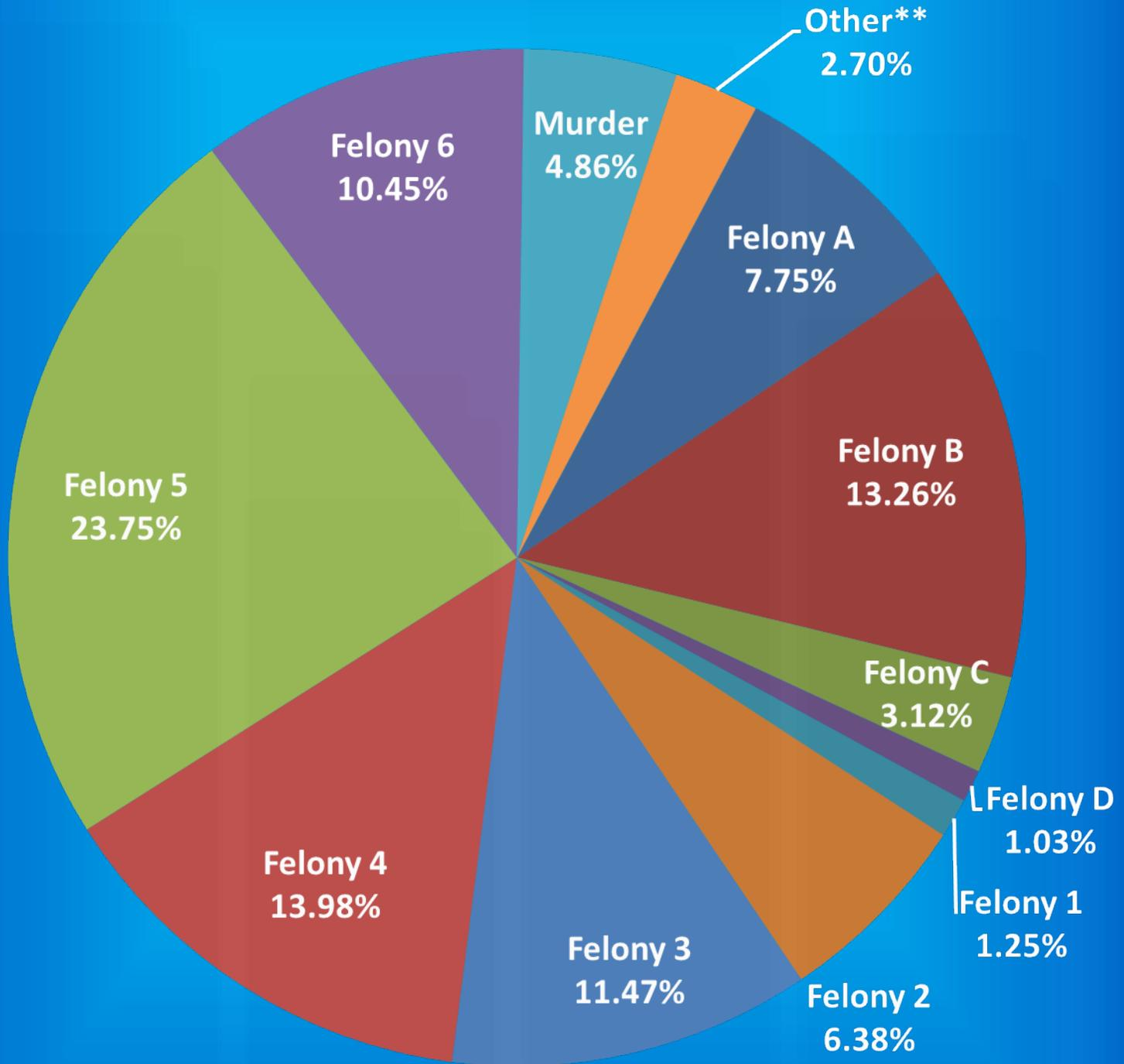
# Indiana Department of Correction

## Graph A

Female Population by Most Serious Offense Felony Level\*

March 01, 2019

N = 2,534



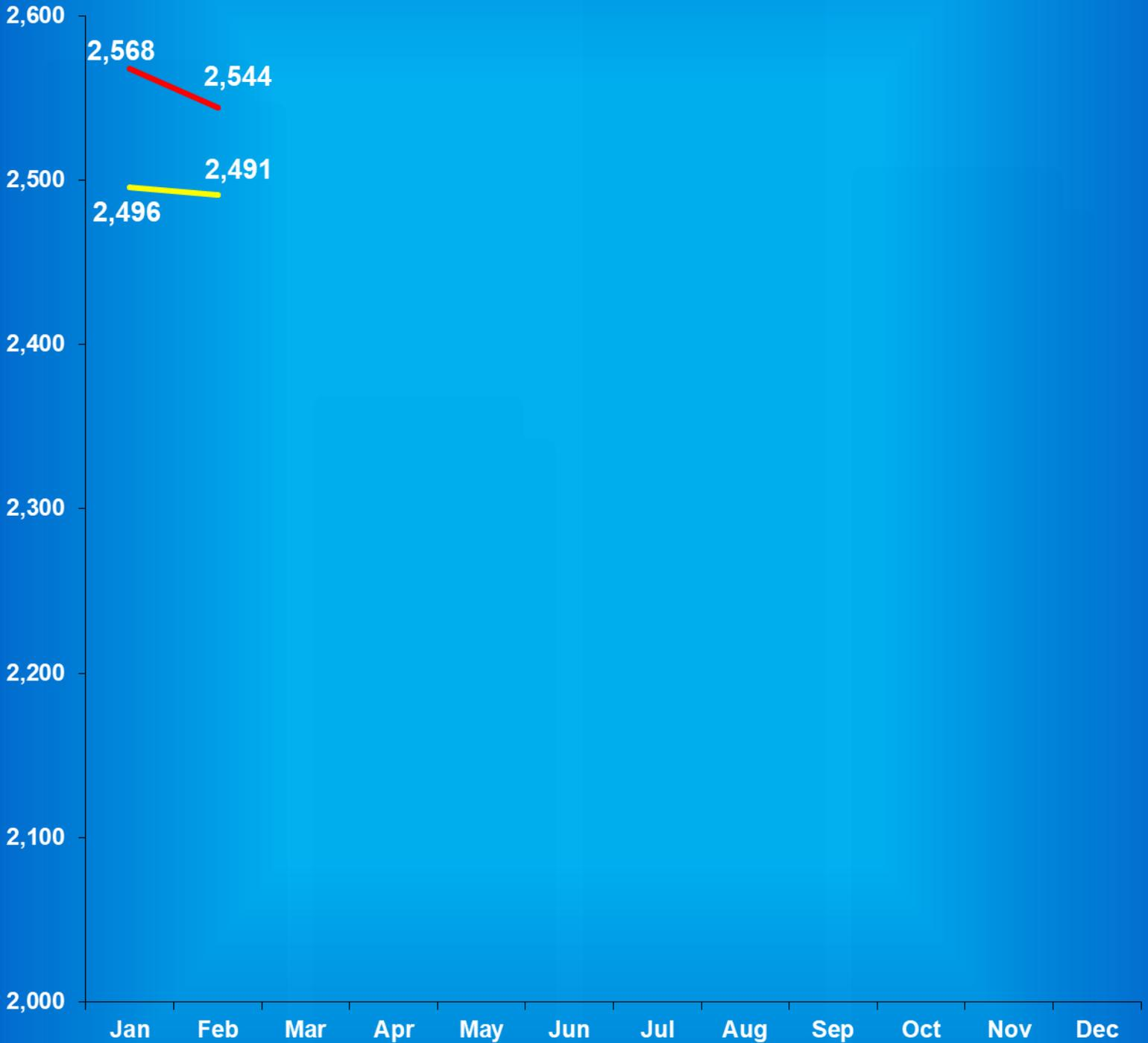
\* Includes Offenders Held in County Jails and Contracted Beds

\*\* Other includes Safekeepers, Predispositions, Habitual Offenders, Misdemeanants, and Unknowns

# Indiana Department of Correction

## Graph B

### Average Daily Adult Female Offender Populations Calendar Year 2019



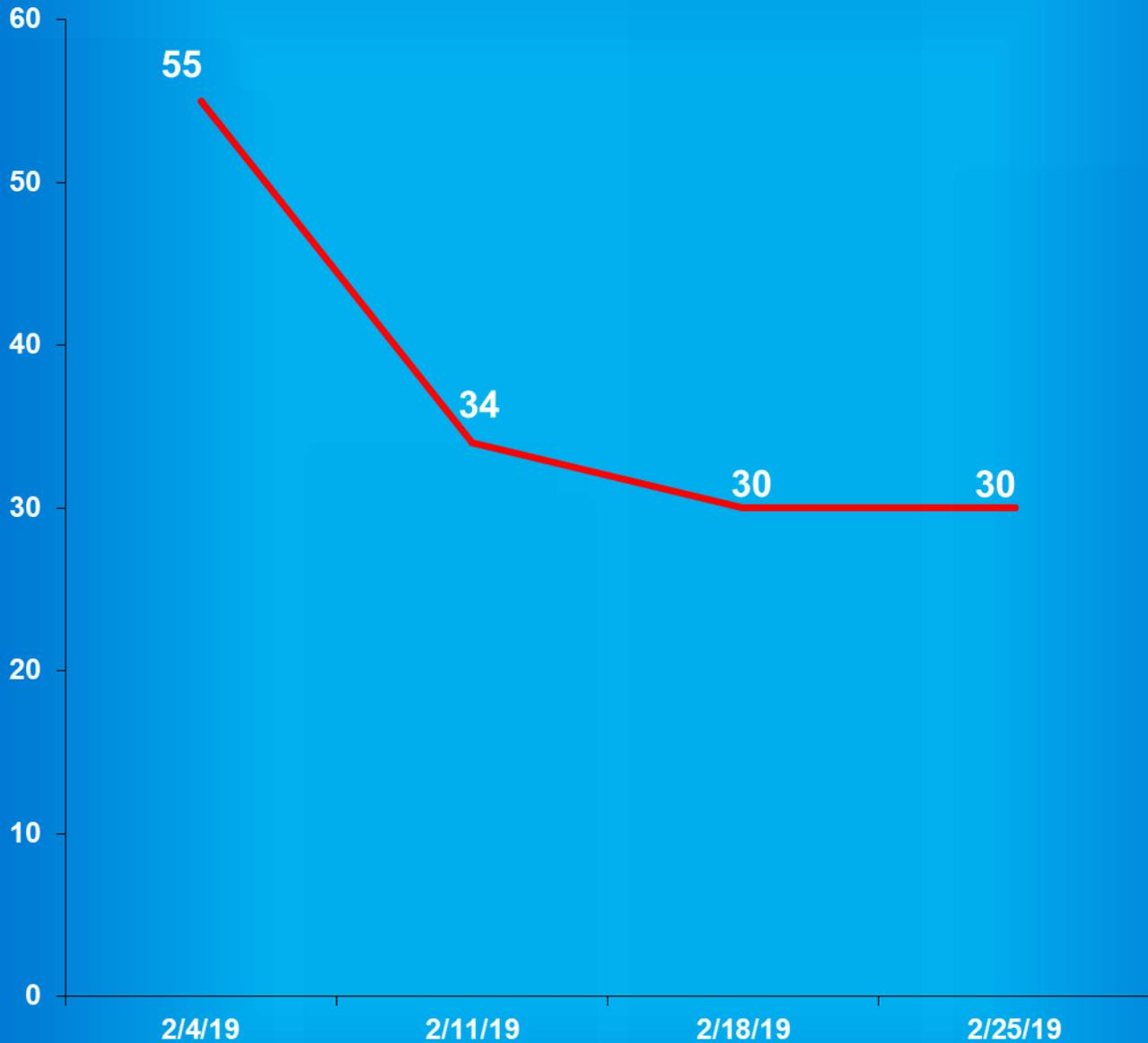
— Includes County Jail/Contract Beds    — Excludes County Jail/Contract Beds

# Indiana Department of Correction

## Graph C

### Adult Females Held in County Jails

February 2019



- Offenders held in county jails are newly sentenced offenders with completed court documents who are awaiting transfer to a DOC facility.

- Jail counts are a dynamic number that are affected by a variety of factors, including; sentencing trends, available DOC beds, and intake process completion.

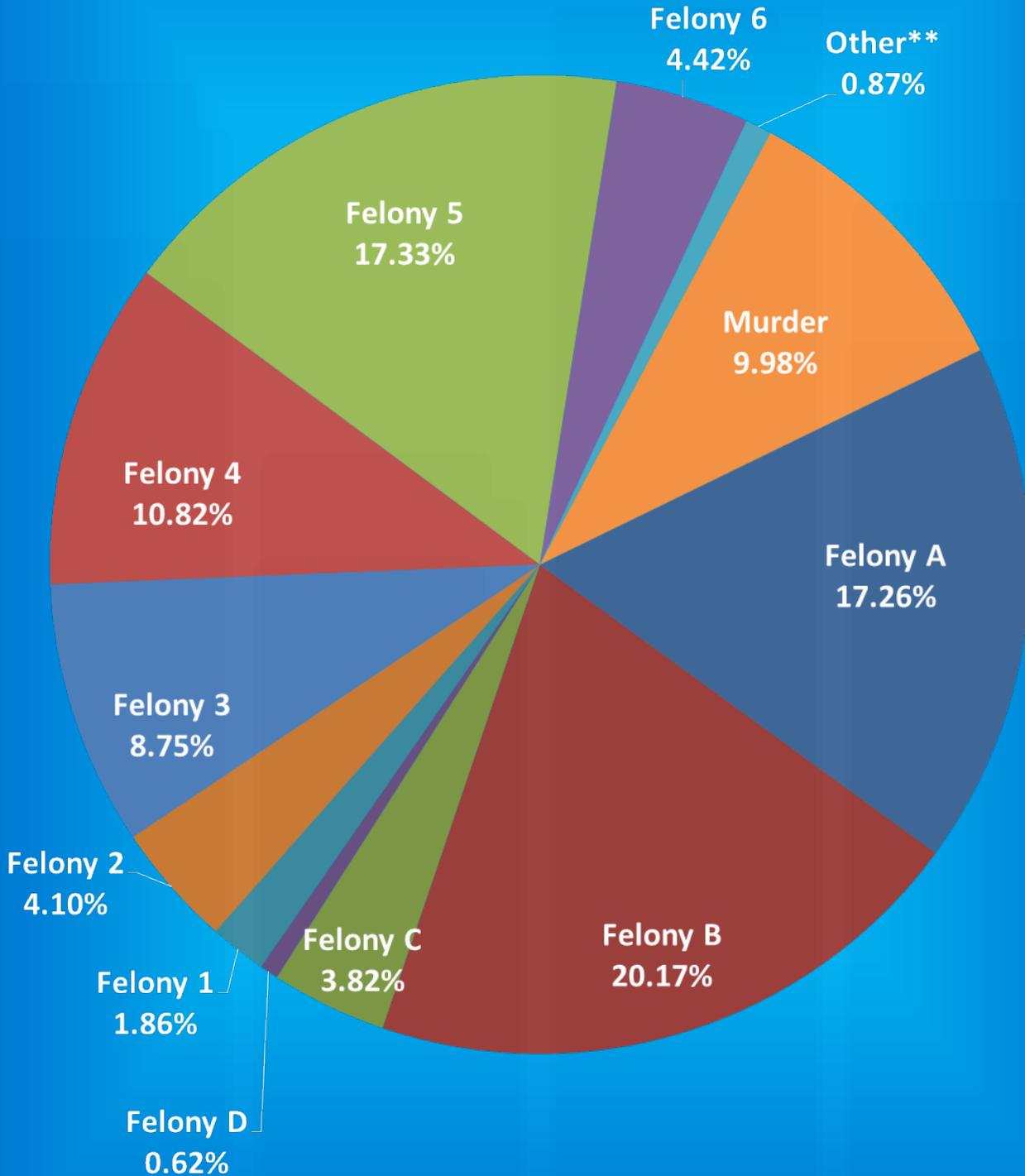
# Indiana Department of Correction

## Graph D

Male Population by Most Serious Offense Felony Level\*

March 01, 2019

N = 24,260



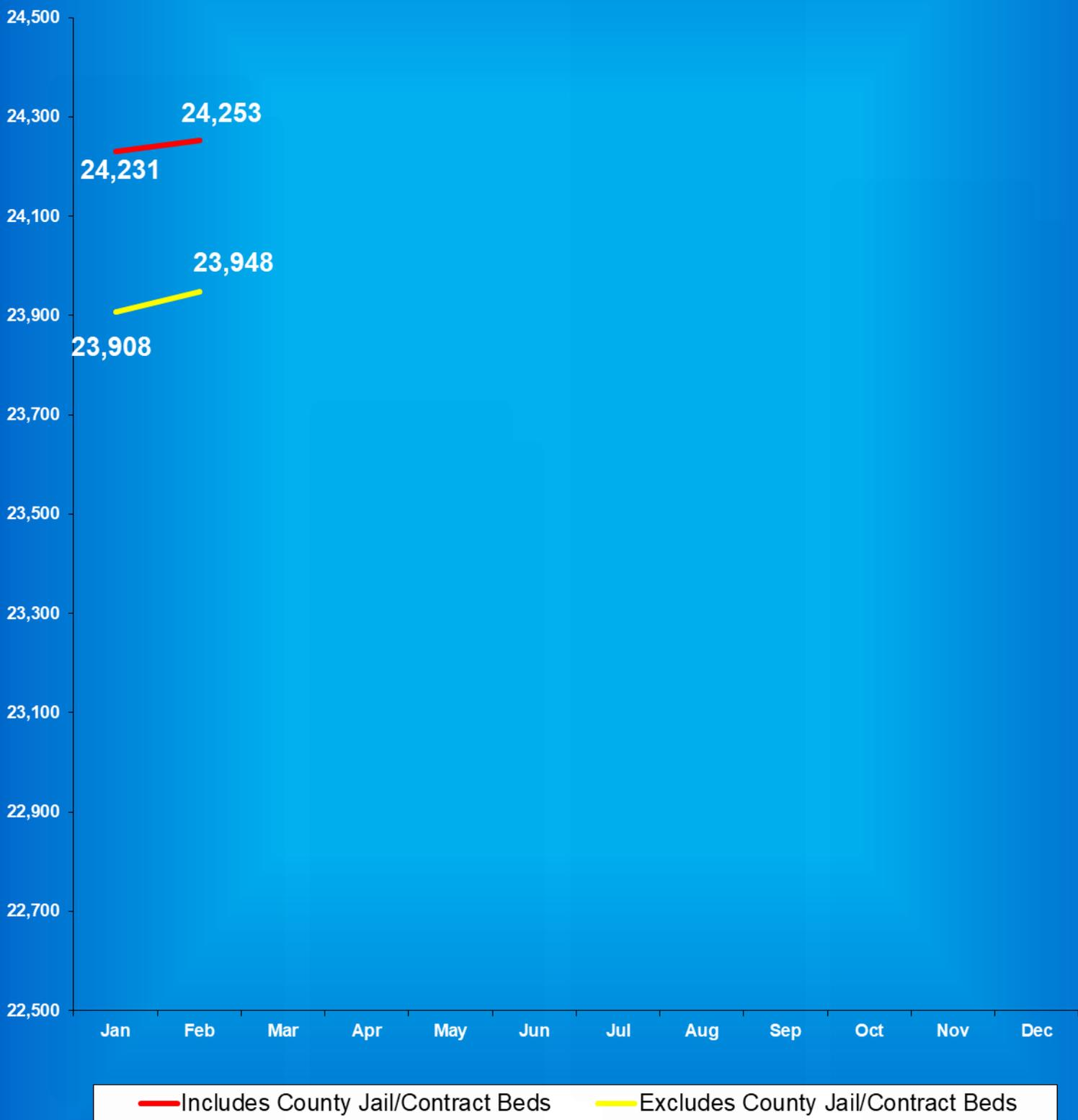
• Includes Offenders Held in County Jails and Contracted Beds

\*\* Other includes Safekeepers, Predispositions, Habitual Offenders, Misdemeanants, and Unknowns

# Indiana Department of Correction

## Graph E

### Average Daily Adult Male Offender Populations Calendar Year 2019

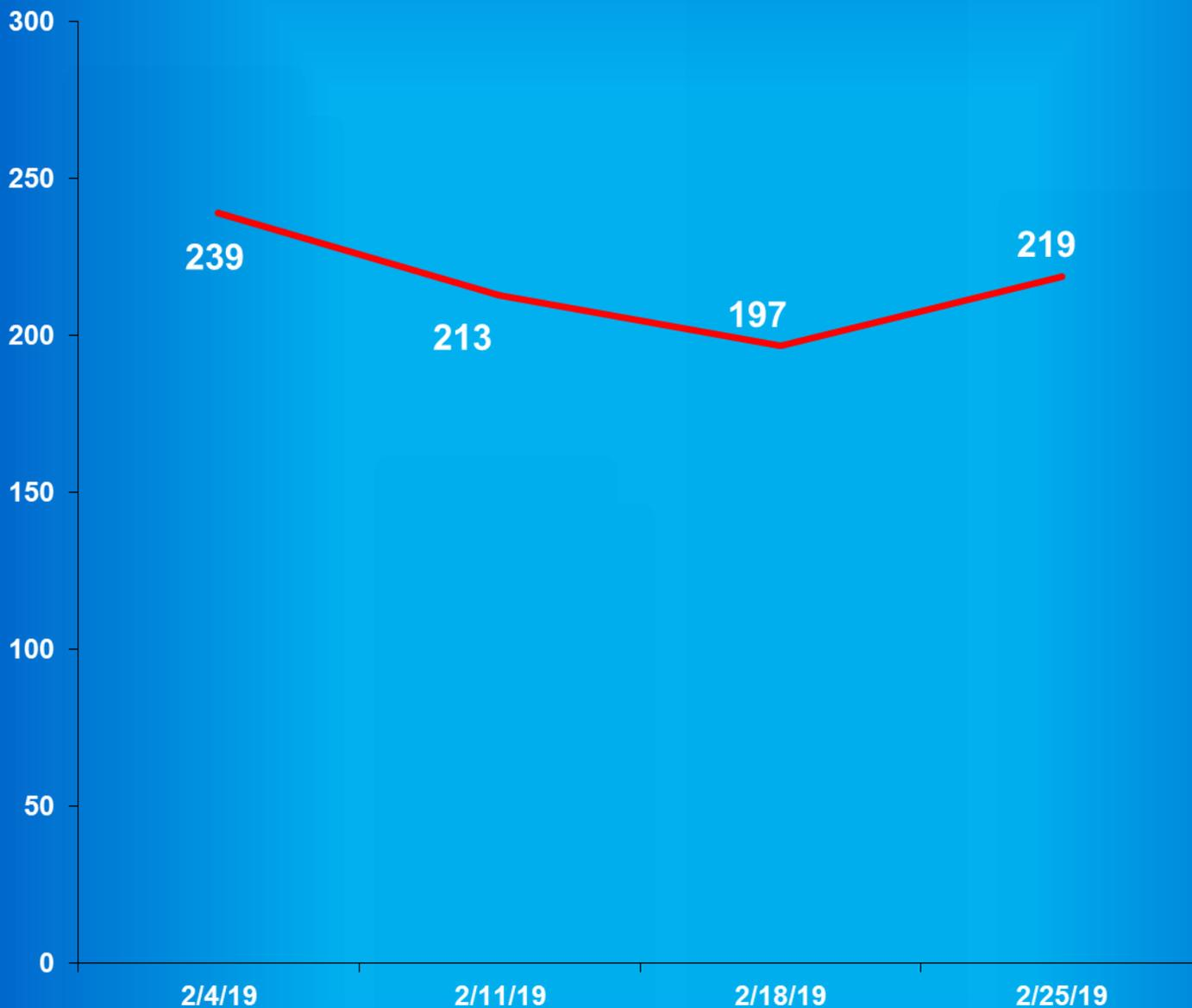


# Indiana Department of Correction

## Graph F


### Adult Males Held in County Jails

February 2019



- Offenders held in county jails are newly sentenced offenders with completed court documents who are awaiting transfer to a DOC facility.

- Jail counts are a dynamic number that are affected by a variety of factors, including; sentencing trends, available DOC beds, and intake process completion.



# Juvenile Offender Statistics



**Indiana Department Of Correction**  
**Table 13**  
**Monthly Facility Admissions and Releases**

**Juvenile Offenders**  
**February 2019**

**Admissions of All Juvenile Males**

<b>New Commitment</b>	<b>Re-Commitment</b>	<b>Parolee Return</b>	<b>Return From Escape</b>	<b>Diagnostics/Walk-Thrus</b>
25	11	3	0	7

**Releases of All Juvenile Males**

<b>Discharge</b>	<b>Parole</b>	<b>Escape</b>	<b>Diagnostics/Walk-Thrus</b>
22	12	0	7

**Admissions of All Juvenile Females**

<b>New Commitment</b>	<b>Re-Commitment</b>	<b>Parolee Return</b>	<b>Return From Escape</b>	<b>Diagnostics/Walk-Thrus</b>
4	0	0	0	0

**Releases of All Juvenile Females**

<b>Discharge</b>	<b>Parole</b>	<b>Escape</b>	<b>Diagnostics/Walk-Thrus</b>
2	2	0	1

Sources:

SAS - mnthadm4\_pgm\_tbl13.pgm

SAS - mnthext4\_pgm\_tbl13.pgm



**Indiana Department of Correction**

**Table 14**

**New Admissions by County of Commitment - Juveniles**

**February 2019**

County	Admission Type			County	Admission Type		
	New Commits	Re Commits	Total		New Commits	Re Commits	Total
Adams	0	0	0	Madison	1	0	1
Allen	1	0	1	Marion	3	2	5
Bartholomew	0	0	0	Marshall	0	0	0
Benton	0	0	0	Martin	0	0	0
Blackford	0	0	0	Miami	0	0	0
Boone	0	0	0	Monroe	0	0	0
Brown	0	0	0	Montgomery	0	0	0
Carroll	0	0	0	Morgan	0	0	0
Cass	0	1	1	Newton	0	0	0
Clark	1	0	1	Noble	1	0	1
Clay	1	0	1	Ohio	0	0	0
Clinton	0	1	1	Orange	0	0	0
Crawford	0	0	0	Owen	0	0	0
Daviess	0	0	0	Parke	0	0	0
Dearborn	1	0	1	Perry	0	0	0
Decatur	0	0	0	Pike	0	0	0
DeKalb	0	0	0	Porter	0	0	0
Delaware	0	0	0	Posey	0	0	0
Dubois	0	0	0	Pulaski	0	0	0
Elkhart	0	0	0	Putnam	0	0	0
Fayette	0	0	0	Randolph	0	0	0
Floyd	0	0	0	Ripley	1	1	2
Fountain	0	0	0	Rush	0	0	0
Franklin	0	0	0	St. Joseph	8	3	11
Fulton	0	0	0	Scott	0	0	0
Gibson	0	0	0	Shelby	1	0	1
Grant	0	0	0	Spencer	0	0	0
Greene	0	0	0	Starke	0	0	0
Hamilton	2	0	2	Steuben	0	0	0
Hancock	0	0	0	Sullivan	0	0	0
Harrison	0	0	0	Switzerland	0	0	0
Hendricks	0	0	0	Tippecanoe	0	0	0
Henry	0	0	0	Tipton	0	0	0
Howard	2	0	2	Union	0	0	0
Huntington	0	0	0	Vanderburgh	2	1	3
Jackson	0	0	0	Vermillion	0	0	0
Jasper	0	1	1	Vigo	0	0	0
Jay	1	0	1	Wabash	0	0	0
Jefferson	0	0	0	Warren	0	0	0
Jennings	1	0	1	Warrick	0	0	0
Johnson	0	0	0	Washington	0	0	0
Knox	1	0	1	Wayne	0	0	0
Kosciusko	0	0	0	Wells	0	0	0
LaGrange	0	0	0	White	0	0	0
Lake	0	0	0	Whitley	0	0	0
LaPorte	0	0	0	Unknown	0	1	1
Lawrence	1	0	1	<b>Totals</b>	<b>29</b>	<b>11</b>	<b>40</b>

This data is based on most serious offense and excludes parole violations.

Source: Mnthadm4\_pgm\_tbl14.pgm

**Indiana Department of Correction**  
**Table 15**  
**Monthly Releases by County of Commitment - Juveniles**

February 2019							
County	Release Type			County	Release Type		
	Discharge	Parole	Total		Discharge	Parole	Total
Adams	0	0	0	Madison	1	0	1
Allen	1	0	1	Marion	1	1	2
Bartholomew	0	0	0	Marshall	0	1	1
Benton	0	0	0	Martin	0	0	0
Blackford	0	1	1	Miami	0	0	0
Boone	0	0	0	Monroe	0	0	0
Brown	0	0	0	Montgomery	0	0	0
Carroll	0	0	0	Morgan	0	0	0
Cass	0	0	0	Newton	1	0	1
Clark	1	0	1	Noble	0	0	0
Clay	1	0	1	Ohio	0	0	0
Clinton	0	0	0	Orange	0	0	0
Crawford	0	0	0	Owen	0	0	0
Daviess	0	0	0	Parke	0	0	0
Dearborn	0	0	0	Perry	0	0	0
Decatur	0	1	1	Pike	0	0	0
DeKalb	0	0	0	Porter	1	2	3
Delaware	1	0	1	Posey	0	0	0
Dubois	0	0	0	Pulaski	0	0	0
Elkhart	2	1	3	Putnam	0	0	0
Fayette	0	0	0	Randolph	0	0	0
Floyd	0	0	0	Ripley	0	0	0
Fountain	1	0	1	Rush	0	0	0
Franklin	0	0	0	St. Joseph	2	0	2
Fulton	0	0	0	Scott	0	0	0
Gibson	0	0	0	Shelby	1	1	2
Grant	0	0	0	Spencer	0	0	0
Greene	0	0	0	Starke	0	0	0
Hamilton	1	0	1	Steuben	0	0	0
Hancock	0	0	0	Sullivan	0	0	0
Harrison	0	0	0	Switzerland	0	0	0
Hendricks	0	0	0	Tippecanoe	0	0	0
Henry	1	1	2	Tipton	0	0	0
Howard	0	1	1	Union	0	0	0
Huntington	0	0	0	Vanderburgh	2	0	2
Jackson	1	0	1	Vermillion	0	0	0
Jasper	0	0	0	Vigo	0	0	0
Jay	0	0	0	Wabash	0	1	1
Jefferson	0	0	0	Warren	0	0	0
Jennings	0	1	1	Warrick	0	0	0
Johnson	0	0	0	Washington	0	0	0
Knox	1	1	2	Wayne	0	0	0
Kosciusko	0	1	1	Wells	0	0	0
LaGrange	0	0	0	White	0	0	0
Lake	1	0	1	Whitley	0	0	0
LaPorte	1	0	1	Unknown	1	0	1
Lawrence	1	0	1	<b>Totals</b>	<b>24</b>	<b>14</b>	<b>38</b>

Some discharges may be releases to County Probation - data is unable to be separated.

Diagnostics and Escapes are excluded.

Source: Mnthext4\_pgm\_tbl15.pgm

**Indiana Department of Correction**  
**Table 16**  
**Total Number of Committing Offenses for Juveniles**  
**Committed to the Indiana Department of Correction**

**February 2019**

OFFENSE (Citation Code)	NUMBER OF OFFENSES			
	This Month		This Calendar Year	
LEVEL I	Female	Male	Female	Male
Aggravated Battery (35-42-2-1.5)	0	0	0	0
Arson (35-43-1-1)	0	0	0	0
Battery (35-42-2-1)	2	4	4	6
Battery by Bodily Waste (35-42-2-6)	0	0	0	1
Burglary (35-43-2-1)	0	3	0	9
Carjacking (35-42-5-2)	0	0	0	0
Carrying Handgun w/o License (35-47-2-1)	0	1	0	1
Changing, Altering, Removing, Obliterating ID of Handgun (35-47-2-18)	0	0	0	0
Child Exploitation (35-42-4-4)	0	0	0	0
Child Molesting (35-42-4-3)	0	1	1	2
Child Seduction (35-42-4-7)	0	0	0	0
Child Selling (35-46-1-4)	0	0	0	0
Child Solicitation (35-42-4-6)	0	0	0	0
Child in Possession of Handgun (35-47-10-5)	0	0	0	2
Consumer Product Tampering (35-45-8-3)	0	0	0	0
Criminal Confinement (35-42-3-3)	0	0	0	0
Criminal Deviate Conduct (35-42-4-2)	0	0	0	0
Criminal Gang Intimidation (35-45-9-4)	0	0	0	0
Criminal Gang Recruitment	0	0	0	0
Criminal Recklessness (35-42-2-2)	0	1	0	2
Dangerous Possession of a Firearm (35-47-10-5)	0	1	0	4
Dealing in a Sawed-Off Shotgun (35-47-5-4.1)	0	0	0	0
Distribution of a Destructive Device (IC 35-47.5-5-5)	0	0	0	0
Domestic Battery (35-42-2-1.3)	0	3	0	3
Driving While Intoxicated Resulting in Death (9-30-5-5)	0	0	0	0
False Application for Handgun (35-47-2-8)	0	0	0	0
False, Altering Handgun License (35-47-2-22)	0	0	0	0
Feticide (35-42-1-6)	0	0	0	0
Handgun, False ID (35-47-2-17)	0	0	0	0
Incest (35-46-1-3)	0	0	0	0
Interference with Custody (35-42-3-4)	0	0	0	0
Intimidation (35-45-2-1)	0	0	0	0
Involuntary Manslaughter (35-42-1-4)	0	0	0	0
Kidnapping (35-42-3-2)	0	0	0	0
Murder (35-42-1-1)	0	0	0	0
Neglect of a Dependent (35-46-1-4)	0	0	0	0
Operation of a Machine Gun/Hurling a Bomb (35-47-5-9)	0	0	0	0
Overpass Mischief (35-42-2-5)	0	0	0	0
Pointing a Firearm (35-47-4-3)	0	0	0	1
Possession of Firearm on School Property (35-47-9-2)	0	0	0	0
Possession of a Machine Gun or Bomb (35-47-5-9)	0	0	0	0
Rape (35-42-4-1)	0	0	0	1
Reckless Homicide (35-42-1-5)	0	0	0	1
Resisting Law Enforcement (35-44-3-3)	0	0	0	0
Robbery (35-42-5-1)	0	6	3	13
Sell, Manufacture, Possess, Purchase Explosive (35-47-5-1)	0	0	0	0
Sell, Transfer, HIV Blood (35-42-1-7)	0	0	0	0
Selling, Transferring, Giving Handgun to Under 18 (35-47-2-7)	0	0	0	0
Sexual Battery (35-42-4-8)	0	0	0	1
Sexual Misconduct (35-44-1-5)	0	0	0	0
Sexual Misconduct with a Minor (35-42-4-9)	0	0	0	0

**LEVEL I (cont'd)****NUMBER OF OFFENSES**

	This Month		This Calendar Year	
	Female	Male	Female	Male
Stalking (35-45-10-5)	0	0	0	0
Strangulation (35-42-2-9)	0	0	0	0
Unlawful Delivery of Confiscated Firearm (35-47-3-4)	0	0	0	0
Unlawful Use of Body Armor (35-47-5-13)	0	0	0	0
Unlawful Use of Stun Gun (35-47-8-5)	0	0	0	0
Vicarious Sexual Gratification (35-42-4-5)	0	0	0	0
Voluntary Manslaughter (35-42-1-3)	0	0	0	0
<b>Sub-Total</b>	<b>2</b>	<b>20</b>	<b>8</b>	<b>47</b>

**LEVEL II**

Assisting a Criminal (35-44-3-2)	0	0	0	0
Chinese Throwing Star (35-47-5-12)	0	0	0	0
Criminal Gang Activity (35-45-9-3)	0	0	0	0
Criminal Recklessness (35-42-2-2)	0	0	0	0
Dealing Anabolic Steroid (16-42-19-27)	0	0	0	0
Dealing Methamphetamine (35-48-4-1.1)	0	0	0	0
Dealing in Cocaine or Narcotic Drug (35-48-4-1)	0	0	0	0
Dealing in Marijuana, Hash Oil, or Hashish (35-48-4-10)	0	0	0	0
Dealing in a Schedule I, II, or III Controlled Substance (35-48-4-2)	0	0	0	0
Dealing in a Schedule IV Controlled Substance (35-48-4-3)	0	1	0	1
Dealing in a Schedule V Controlled Substance (35-48-4-4)	0	0	0	0
Dealing in a Substance Represented to be a Controlled Substance (35-48-4-4.5)	0	0	0	0
Delivery of Weapon to Intoxicated Person (35-47-4-1)	0	0	0	0
Disarming Law Enforcement Officer (35-44.1-3-2)	0	0	0	0
Escape/Failure to Return to Lawful Detention (35-44-3-5)	0	1	0	1
Inmate w/ Deadly Weapon (35-44.1-3-7)	0	0	0	0
Interference with Custody (35-42-3-4)	0	0	0	0
Intimidation (35-45-2-1)	0	1	0	1
Knife with Automatic Blade (35-47-5-2)	0	0	0	0
Loan Sharking (35-45-7-2)	0	0	0	0
Maintaining a Common Nuisance (35-48-4-13)	0	0	0	0
Making loan secured by mortgage, deposit or pledge of handgun (35-47-4-2)	0	0	0	0
Manufacture, Distribution, Possession of a Substance Represented to be a Controlled Substance (35-48-4-4.6)	0	0	0	0
Neglect of a Dependent (35-46-1-4)	0	0	0	0
Poss Precursors w/ Intent to Manufacture Etc. (35-48-4-14.5)	1	0	1	0
Possession of a Controlled Substance (35-48-4-7)	0	0	0	0
Possession of a Knife on School Property (35-47-5-2.5)	0	0	0	0
Promoting Prostitution (35-45-4-4)	1	0	1	0
Purchase, Possession or Sale of Stun Gun (35-47-8-5)	0	0	0	0
Resisting Law Enforcement (35-44-3-3)	0	0	0	0
Rioting with a Deadly Weapon (35-45-1-2)	0	1	0	3
Sale, Possession, Use of Legend Drug (16-42-19-27)	0	0	0	0
Sexual Misconduct with a Minor (35-42-4-9)	0	0	0	0
Stalking (35-45-10-5)	0	0	0	0
Trafficking with an Inmate (35-44-3-9)	0	0	0	0
Use of Stun Gun in Commission of a Crime (35-47-8-5)	0	0	0	0
<b>Sub-Total</b>	<b>0</b>	<b>0</b>	<b>0</b>	<b>0</b>

**LEVEL III**

Accident /Failure to Stop (9-26-1-8)	0	0	0	0
Accident, Property Damage with Injury (9-26-1-8)	0	0	0	0
Altering or Damaging Computer (35-43-1-4)	0	0	0	0
Auto Theft, Receiving Stolen Parts (35-43-4-2.5)	0	8	0	11
Battery (35-42-2-1)	0	3	5	10
Battery by Bodily Waste (35-42-2-6)	0	1	0	1
Bestiality	0	0	0	0
Bribery (35-44-1-1)	0	0	0	0

**NUMBER OF OFFENSES**

<b>LEVEL III (cont'd)</b>	<b>This Month</b>		<b>This Calendar Year</b>	
	<b>Female</b>	<b>Male</b>	<b>Female</b>	<b>Male</b>
Burglary (35-43-2-1)	0	0	0	0
Check Deception (35-43-5-5)	0	0	0	0
Check Fraud (35-43-5-12)	0	0	0	0
Child Exploitation (35-42-4-4)	0	0	0	0
Controlled Substance Registration (35-48-4-14)	0	0	0	0
Conversion (35-43-4-3)	1	0	1	0
Criminal Mischief (35-43-1-2)	0	3	3	5
Criminal Recklessness (35-42-2-2)	0	0	0	0
Criminal Trespass (35-43-2-2)	0	3	0	4
Dealing in Altered Property (35-43-4-2.3)	0	0	0	0
Dealing in Marijuana, Hash Oil, or Hashish (35-48-4-10)	0	0	0	0
Dealing in Paraphernalia (35-48-4-8.5)	0	0	0	0
Dealing in a Schedule IV Controlled Substance (35-48-4-3)	0	0	0	0
Distribution of Material Harmful to Minor (35-49-3-3)	0	0	0	0
Escape/Failure to Return to Lawful Detention (35-44-3-5)	1	3	2	6
Failure to Appear (35-44-3-6)	0	0	0	0
False Reporting (35-44-2-2)	0	0	0	0
Forgery (35-43-5-2)	0	0	0	0
Fraud (35-43-5-4)	0	0	0	0
Fraud on Financial Institution (35-45-5-8)	0	0	0	0
Home Improvement Fraud (35-43-6-13)	0	0	0	0
Identity Deception (35-43-5-3.5)	0	0	0	0
Interference with Custody (35-42-3-4)	0	0	0	0
Interference with Reporting Crime (35-42-2-5)	0	0	0	0
Invasion of Privacy (35-46-1-15.1)	0	0	0	0
Kill Domestic Animal	0	0	0	0
Manufacture of Paraphernalia (35-48-4-8.1)	0	0	0	0
Nonsupport of Child (35-46-1-5)	0	0	0	0
Nonsupport of Spouse (35-46-1-6)	0	0	0	0
Obscene Performance (35-49-3-1)	0	0	0	0
Obstructing Fireman (35-44-3-8)	0	0	0	0
Obstructing Traffic (35-42-2-4)	0	0	0	0
Obstruction of Justice (35-44-3-4)	0	0	0	0
Operating Vehicle After Lifetime Forfeiture (9-30-10-17)	0	0	0	0
Operating Vehicle While Intoxicated (9-30-5-4)	0	0	0	0
Operating Vehicle While Intoxicated with Prior (9-30-5-3)	0	0	0	0
Patronizing a Prostitute (35-45-4-3)	0	0	0	0
Perjury (35-44-2-1)	0	0	0	0
Possession of Cocaine or Narcotic Drug (35-48-4-6)	0	0	0	0
Possession of Marijuana, Hash Oil, or Hashish (35-48-4-11)	0	0	0	1
Possession of Methamphetamines (35-48-4-6.1)	0	0	0	1
Possession of Paraphernalia (35-48-4-8.3)	0	0	0	0
Possession of a Controlled Substance (35-48-4-7)	0	1	0	1
Possession of a Syringe (16-42-19-18)	0	0	0	0
Possession/Use of Legend Drug (16-42-19-13)	0	0	0	0
Professional Gambling (35-45-5-3)	0	0	0	0
Profiting from Adoption (35-46-1-9)	0	0	0	0
Promoting Professional Gambling (35-45-5-4)	0	0	0	0
Promoting Prostitution (35-45-4-4)	0	0	0	0
Prostitution (35-45-4-2)	0	0	0	0
Public Indecency (35-45-4-1)	0	0	0	0
Public Nudity (35-45-4-1.5)	0	0	0	0
Railroad Mischief (35-42-2-5.5)	0	0	0	0
Receiving Stolen Auto Parts (35-43-4-2.5)	0	1	0	1
Receiving Stolen Property (35-43-4-2)	0	0	0	0
Residential Entry (35-43-2-1.5)	0	2	0	2
Resisting Law Enforcement (35-44-3-3)	1	4	3	7
Rioting (35-45-1-2)	0	0	0	0
Sale, Possession, Use of Legend Drug (16-42-19-27)	0	0	0	0

**NUMBER OF OFFENSES**

<b>LEVEL III (cont'd)</b>	<b>This Month</b>		<b>This Calendar Year</b>	
	<b>Female</b>	<b>Male</b>	<b>Female</b>	<b>Male</b>
Selling, Distributing, Exhibiting Obscene Material (35-49-3-1)	0	0	0	0
Stalking (35-45-10-5)	0	0	0	0
Synthetic Drug (35-48-4-11.5)	0	0	0	0
Theft (35-43-4-2)	0	6	0	11
Torture or Mutilation of Animal (35-46-3-12)	0	0	0	0
Trafficking with an Inmate (35-44-3-9)	0	0	0	0
Unauthorized Possession of Prescription Form (35-48-4-14)	0	0	0	0
Unlawful Entry of Motor Vehicle (35-43-4-2.7)	0	0	0	0
Voyeurism (35-45-4-5)	0	0	0	0
Welfare Fraud (35-43-5-7)	0	0	0	0
<b>Sub-Total</b>	<b>3</b>	<b>35</b>	<b>14</b>	<b>61</b>

**LEVEL IV**

Absence From Home Detention (35-38-2.5-10)	0	0	0	0
Accident/Failure to Stop (9-26-1-8)	0	2	0	2
Alcohol Violation (31-37-2-6)	0	0	0	0
Animal Cruelty (35-46-3-12)	0	0	0	0
Assisting a Criminal (35-44-3-2)	0	0	0	0
Beats Vertebrate Animal (35-46-3-12)	0	0	0	0
Check Deception (35-43-5-5)	0	0	0	0
Common Nuisance (35-48-4-13)	0	0	0	0
Computer Trespassing (35-43-2-3)	0	0	0	0
Counterfeiting Auto Registration (9-18-2-42)	0	0	0	0
Counterfeiting a Driver's License (9-24-18-7)	0	0	0	0
Curfew Violation (31-37-2-5)	0	0	0	0
Deception (35-43-5-3)	0	0	0	0
Deer Outside Hours (14-22-6-1)	0	0	0	0
Deer w/ Illegal Device (14-22-6-1)	0	0	0	0
Disorderly Conduct (35-45-1-3)	0	1	3	2
Dissemination of Material Harmful to Minor (35-49-3-3)	0	0	0	0
Driving While Intoxicated (9-11-2-3)	0	0	0	0
Driving with Suspended License (9-24-19-2)	0	0	0	0
Exploitation of Dependent/Endangered Adult (35-46-1-12)	0	0	0	0
Failure to Appear (35-44-3-6)	0	0	0	0
Failure to Disclose Recruitment (35-46-4-4)	0	0	0	0
Failure to Respond to Summons (35-44-3-6.5)	0	0	0	0
False Auto Registration (9-18-2-44)	0	0	0	0
False Identity Statement (35-44-2-6)	0	0	0	0
False Informing (35-44-2-2)	0	1	1	2
Flag Desecration (35-45-1-4)	0	0	0	0
Glue Sniffing (35-46-6-2)	0	0	0	0
Habitual Disobedience of Parent, Guardian, or Custodian (Incorrigible) (31-37-2-4)	0	0	0	0
Harassment (35-45-2-2)	0	0	0	0
Home Improvement Fraud (35-43-6-12)	0	0	0	0
Illegal Consumption of Alcohol (7.1-5-7-7)	0	0	1	0
Illegal Possession of Alcohol (7.1-5-7-7)	0	0	0	0
Impairment of ID Number (35-43-7-4)	0	0	0	0
Interference with Custody (35-42-3-4)	0	0	0	0
Interfering with Law Enforcement Animal (35-46-3-11)	0	0	0	0
Invasion of Privacy (35-46-1-15.1)	0	0	0	0
Leaving Home w/o Permission of Parent, Guardian or Custodian (Runaway) (31-37-2-2)	0	2	0	3
Maintaining a Common Nuisance (35-48-4-13)	0	0	0	0
Nitrous Oxide Distribution (35-46-6-3)	0	0	0	0
Obscene Performance (35-49-3-1)	0	0	0	0
Obstructing Medical Emergency (35-44-3-8.5)	0	0	0	0
Obstructing Traffic (35-42-2-4)	0	0	0	0
Official Misconduct (35-44.1-1-1)	0	0	0	0
Operating Vehicle While Intoxicated (9-30-5-2)	0	0	0	0

LEVEL IV (cont'd)	NUMBER OF OFFENSES			
	This Month		This Calendar Year	
	Female	Male	Female	Male
Operating Vehicle While Intoxicated/Cntrl'd Sub (9-30-5-1)	0	0	0	0
Operating Vehicle w/o License (9-24-18-1)	0	1	0	2
Operating Vehicle w/o Proof of Financial (9-25-8-2)	0	0	0	0
Operating Vehicle w/o Registration/Plates (9-18-2-43)	0	0	0	0
Possession of Device/Interfere Test (35-43-5-18)	0	2	0	2
Possession of Marijuana, Hash Oil, or Hashish (35-48-4-11)	0	7	0	10
Possession of Paraphernalia (35-48-4-8.3)	0	1	1	1
Possession of Substance Represented to be a Controlled Substance (35-48-4-4.6)	0	0	0	0
Possession, Purchase, Accepting Tobacco (35-46-1-10.5)	0	0	0	0
Probation Violation	0	23	0	44
Public Intoxication (7.1-5-1-3)	0	0	0	0
Receiving Unidentified Property (35-43-7-5)	0	0	0	0
Reckless Driving (9-21-8-52)	0	0	0	0
Refusal to Aid Officer (35-44-3-7)	0	0	0	0
Refusal to Identify Self (34-28-5-3.5)	0	0	0	0
Selling, Distributing, Exhibiting Obscene Material (35-49-3-1)	0	0	0	0
Synthetic Drug (35-48-4-11.5)	0	0	0	0
Taking Deer/Turkey (14-22-6-1)	0	0	0	0
Tattooing a Minor (35-42-2-7)	0	0	0	0
Torture, Kill, Mutilate an Animal (35-46-3-12)	0	0	0	0
Unauthorized Possession of Prescription (35-48-4-14)	0	0	0	0
Unlawful Entry of Motor Vehicle (35-43-4-2.7)	0	0	0	0
Unlawful Gambling (35-45-5-2)	0	0	0	0
Unlawful Use of Railroad Right of Way (8-3-15-3)	0	0	0	0
Vending Machine Vandalism (35-43-4-7)	0	0	0	0
Violation Home Detention	1	0	1	0
Violation Suspended Commitment to DOC	1	0	2	0
Violation of Compulsory School Attendance Law (Truancy) (31-37-2-3)	0	0	1	0
Voyeurism (35-45-4-5)	0	0	0	0
Welfare Fraud (35-45-5-7)	0	0	0	0
<b>Sub-Total</b>	<b>2</b>	<b>40</b>	<b>10</b>	<b>68</b>
<b>GRAND TOTAL NUMBER OF OFFENSES</b>	<b>7</b>	<b>95</b>	<b>32</b>	<b>176</b>

**Indiana Department of Correction**  
**Table 17**  
**Number of Juvenile Offenders by Most Serious Offense**  
**Committed to the Indiana Department of Correction**

**February 2019**

MOST SERIOUS OFFENSE (Citation Code)	NUMBER OF JUVENILES			
	This Month		This Calendar Year	
LEVEL I	Female	Male	Female	Male
Aggravated Battery (35-42-2-1.5)	0	0	0	0
Arson (35-43-1-1)	0	0	0	0
Battery (35-42-2-1)	2	4	3	6
Battery by Bodily Waste (35-42-2-6)	0	0	0	1
Burglary (35-43-2-1)	0	3	0	9
Carjacking (35-42-5-2)	0	0	0	0
Carrying Handgun w/o License (35-47-2-1)	0	0	0	0
Changing, Altering, Removing, Obliterating ID of Handgun (35-47-2-18)	0	0	0	0
Child Exploitation (35-42-4-4)	0	0	0	0
Child Molesting (35-42-4-3)	0	1	1	2
Child Seduction (35-42-4-7)	0	0	0	0
Child Selling (35-46-1-4)	0	0	0	0
Child Solicitation (35-42-4-6)	0	0	0	0
Child in Possession of Handgun (35-47-10-5)	0	0	0	1
Consumer Product Tampering (35-45-8-3)	0	0	0	0
Criminal Confinement (35-42-3-3)	0	0	0	0
Criminal Deviate Conduct (35-42-4-2)	0	0	0	0
Criminal Gang Intimidation (35-45-9-4)	0	0	0	0
Criminal Gang Recruitment	0	0	0	0
Criminal Recklessness (35-42-2-2)	0	1	0	2
Dangerous Possession of a Firearm (35-47-10-5)	0	1	0	2
Dealing in a Sawed-Off Shotgun (35-47-5-4.1)	0	0	0	0
Distribution of a Destructive Device (IC 35-47.5-5-5)	0	0	0	0
Domestic Battery (35-42-2-1.3)	0	3	0	3
Driving While Intoxicated Resulting in Death (9-30-5-5)	0	0	0	0
False Application for Handgun (35-47-2-8)	0	0	0	0
False, Altering Handgun License (35-47-2-22)	0	0	0	0
Feticide (35-42-1-6)	0	0	0	0
Handgun, False ID (35-47-2-17)	0	0	0	0
Incest (35-46-1-3)	0	0	0	0
Interference with Custody (35-42-3-4)	0	0	0	0
Intimidation (35-45-2-1)	0	0	0	0
Involuntary Manslaughter (35-42-1-4)	0	0	0	0
Kidnapping (35-42-3-2)	0	0	0	0
Murder (35-42-1-1)	0	0	0	0
Neglect of a Dependent (35-46-1-4)	0	0	0	0
Operation of a Machine Gun/Hurling a Bomb (35-47-5-9)	0	0	0	0
Overpass Mischief (35-42-2-5)	0	0	0	0
Pointing a Firearm (35-47-4-3)	0	0	0	1
Possession of Firearm on School Property (35-47-9-2)	0	0	0	0
Possession of a Machine Gun or Bomb (35-47-5-9)	0	0	0	0
Rape (35-42-4-1)	0	0	0	1
Reckless Homicide (35-42-1-5)	0	0	0	1
Resisting Law Enforcement (35-44-3-3)	0	0	0	0
Robbery (35-42-5-1)	0	5	2	11
Sell, Manufacture, Possess, Purchase Explosive (35-47-5-1)	0	0	0	0
Sell, Transfer, HIV Blood (35-42-1-7)	0	0	0	0
Selling, Transferring, Giving Handgun to Under 18 (35-47-2-7)	0	0	0	0
Sexual Battery (35-42-4-8)	0	0	0	1
Sexual Misconduct (35-44-1-5)	0	0	0	0
Sexual Misconduct with a Minor (35-42-4-9)	0	0	0	0



**NUMBER OF JUVENILES**

<b>LEVEL I (cont'd)</b>	<b>This Month</b>		<b>This Calendar Year</b>	
	<b>Female</b>	<b>Male</b>	<b>Female</b>	<b>Male</b>
Stalking (35-45-10-5)	0	0	0	0
Strangulation (35-42-2-9)	0	0	0	0
Unlawful Delivery of Confiscated Firearm (35-47-3-4)	0	0	0	0
Unlawful Use of Body Armor (35-47-5-13)	0	0	0	0
Unlawful Use of Stun Gun (35-47-8-5)	0	0	0	0
Vicarious Sexual Gratification (35-42-4-5)	0	0	0	0
Voluntary Manslaughter (35-42-1-3)	0	0	0	0
	<b>2</b>	<b>18</b>	<b>6</b>	<b>41</b>

**LEVEL II**

Assisting a Criminal (35-44-3-2)	0	0	0	0
Chinese Throwing Star (35-47-5-12)	0	0	0	0
Criminal Gang Activity (35-45-9-3)	0	0	0	0
Criminal Recklessness (35-42-2-2)	0	0	0	0
Dealing Anabolic Steroid (16-42-19-27)	0	0	0	0
Dealing Methamphetamine (35-48-4-1.1)	0	0	0	0
Dealing in Cocaine or Narcotic Drug (35-48-4-1)	0	0	0	0
Dealing in Marijuana, Hash Oil, or Hashish (35-48-4-10)	0	0	0	0
Dealing in a Schedule I, II, or III Controlled Substance (35-48-4-2)	0	0	0	0
Dealing in a Schedule IV Controlled Substance (35-48-4-3)	0	1	0	1
Dealing in a Schedule V Controlled Substance (35-48-4-4)	0	0	0	0
Dealing in a Substance Represented to be a Controlled Substance (35-48-4-4.5)	0	0	0	0
Delivery of Weapon to Intoxicated Person (35-47-4-1)	0	0	0	0
Disarming Law Enforcement Officer (35-44.1-3-2)	0	0	0	0
Escape/Failure to Return to Lawful Detention (35-44-3-5)	0	0	0	0
Inmate w/ Deadly Weapon (35-44.1-3-7)	0	0	0	0
Interference with Custody (35-42-3-4)	0	0	0	0
Intimidation (35-45-2-1)	0	0	0	0
Knife with Automatic Blade (35-47-5-2)	0	0	0	0
Loan Sharking (35-45-7-2)	0	0	0	0
Maintaining a Common Nuisance (35-48-4-13)	0	0	0	0
Making loan secured by mortgage, deposit or pledge of handgun (35-47-4-2)	0	0	0	0
Manufacture, Distribution, Possession of a Substance Represented to be a Controlled Substance	0	0	0	0
Neglect of a Dependent (35-46-1-4)	0	0	0	0
Poss precursors w/intent to manufacture etc. (35-48-4-14.5)	0	0	0	0
Possession of a Controlled Substance (35-48-4-7)	0	0	0	0
Possession of a Knife on School Property (35-47-5-2.5)	0	0	0	0
Promoting Prostitution (35-45-4-4)	1	0	1	0
Purchase, Possession or Sale of Stun Gun (35-47-8-5)	0	0	0	0
Resisting Law Enforcement (35-44-3-3)	0	1	0	2
Rioting with a Deadly Weapon (35-45-1-2)	0	0	0	0
Sale, Possession, Use of Legend Drug (16-42-19-27)	0	0	0	0
Sexual Misconduct with a Minor (35-42-4-9)	0	0	0	0
Stalking (35-45-10-5)	0	0	0	0
Trafficking with an Inmate (35-44-3-9)	0	0	0	0
Use of Stun Gun in Commission of a Crime (35-47-8-5)	0	0	0	0
<b>Sub-Total</b>	<b>1</b>	<b>2</b>	<b>1</b>	<b>3</b>

**LEVEL III**

Accident /Failure to Stop (9-26-1-8)	0	0	0	0
Accident, Property Damage with Injury (9-26-1-8)	0	0	0	0
Altering or Damaging Computer (35-43-1-4)	0	0	0	0
Auto Theft, Receiving Stolen Parts (35-43-4-2.5)	0	4	0	5
Battery (35-42-2-1)	0	1	1	4
Beastiality	0	0	0	0
Bribery (35-44-1-1)	0	0	0	0
Burglary (35-43-2-1)	0	0	0	0
Check Deception (35-43-5-5)	0	0	0	0

**NUMBER OF JUVENILES**

<b>LEVEL III (cont'd)</b>	<b>This Month</b>		<b>This Calendar Year</b>	
	<b>Female</b>	<b>Male</b>	<b>Female</b>	<b>Male</b>
Check Fraud (35-43-5-12)	0	0	0	0
Child Exploitation (35-42-4-4)	0	0	0	0
Controlled Substance Registration (35-48-4-14)	0	0	0	0
Conversion (35-43-4-3)	1	0	1	0
Criminal Mischief (35-43-1-2)	0	0	2	0
Criminal Recklessness (35-42-2-2)	0	0	0	0
Criminal Trespass (35-43-2-2)	0	2	0	2
Dealing in Altered Property (35-43-4-2.3)	0	0	0	0
Dealing in Marijuana, Hash Oil, or Hashish (35-48-4-10)	0	0	0	0
Dealing in Paraphernalia (35-48-4-8.5)	0	0	0	0
Distribution of Material Harmful to Minor (35-49-3-3)	0	0	0	0
Escape/Failure to Return to Lawful Detention (35-44-3-5)	0	0	1	1
Failure to Appear (35-44-3-6)	0	0	0	0
False Reporting (35-44-2-2)	0	0	0	0
Forgery (35-43-5-2)	0	0	0	0
Fraud (35-43-5-4)	0	0	0	0
Fraud on Financial Institution (35-45-5-8)	0	0	0	0
Home Improvement Fraud (35-43-6-13)	0	0	0	0
Identity Deception (35-43-5-3.5)	0	0	0	0
Interference with Custody (35-42-3-4)	0	0	0	0
Interference with Reporting Crime (35-42-2-5)	0	0	0	0
Invasion of Privacy (35-46-1-15.1)	0	0	0	0
Kill Domestic Animal	0	0	0	0
Manufacture of Paraphernalia (35-48-4-8.1)	0	0	0	0
Nonsupport of Child (35-46-1-5)	0	0	0	0
Nonsupport of Spouse (35-46-1-6)	0	0	0	0
Obscene Performance (35-49-3-1)	0	0	0	0
Obstructing Fireman (35-44-3-8)	0	0	0	0
Obstructing Traffic (35-42-2-4)	0	0	0	0
Obstruction of Justice (35-44-3-4)	0	0	0	0
Operating Vehicle After Lifetime Forfeiture (9-30-10-17)	0	0	0	0
Operating Vehicle While Intoxicated (9-30-5-4)	0	0	0	0
Operating Vehicle While Intoxicated with Prior (9-30-5-3)	0	0	0	0
Patronizing a Prostitute (35-45-4-3)	0	0	0	0
Perjury (35-44-2-1)	0	0	0	0
Possession of Cocaine or Narcotic Drug (35-48-4-6)	0	0	0	0
Possession of Marijuana, Hash Oil, or Hashish (35-48-4-11)	0	0	0	0
Possession of Methamphetamines (35-48-4-6.1)	0	0	0	1
Possession of Paraphernalia (35-48-4-8.3)	0	0	0	0
Possession of a Controlled Substance (35-48-4-7)	0	1	0	1
Possession of a Syringe (16-42-19-18)	0	0	0	0
Possession/Use of Legend Drug (16-42-19-13)	0	0	0	0
Professional Gambling (35-45-5-3)	0	0	0	0
Profiting from Adoption (35-46-1-9)	0	0	0	0
Promoting Professional Gambling (35-45-5-4)	0	0	0	0
Promoting Prostitution (35-45-4-4)	0	0	0	0
Prostitution (35-45-4-2)	0	0	0	0
Public Indecency (35-45-4-1)	0	0	0	0
Public Nudity (35-45-4-1.5)	0	0	0	0
Railroad Mischief (35-42-2-5.5)	0	0	0	0
Receiving Stolen Property (35-43-4-2)	0	0	0	0
Residential Entry (35-43-2-1.5)	0	0	0	0
Resisting Law Enforcement (35-44-3-3)	0	0	0	2
Rioting (35-45-1-2)	0	0	0	0
Sale, Possession, Use of Legend Drug (16-42-19-27)	0	0	0	0
Selling, Distributing, Exhibiting Obscene Material (35-49-3-1)	0	0	0	0
Stalking (35-45-10-5)	0	0	0	0
Synthetic Drug (35-48-4-11.5)	0	0	0	0
Theft (35-43-4-2)	0	3	0	5
Torture or Mutilation of Animal (35-46-3-12)	0	0	0	0

**LEVEL III (Cont.)****NUMBER OF JUVENILES**

	This Month		This Calendar Year	
	Female	Male	Female	Male
Trafficking with an Inmate (35-44-3-9)	0	0	0	0
Unauthorized Possession of Prescription Form (35-48-4-14)	0	0	0	0
Unlawful Entry of Motor Vehicle (35-43-4-2.7)	0	0	0	0
Voyeurism (35-45-4-5)	0	0	0	0
Welfare Fraud (35-43-5-7)	0	0	0	0
<b>Sub-Total</b>	<b>1</b>	<b>11</b>	<b>5</b>	<b>21</b>

**LEVEL IV**

Absence From Home Detention (35-38-2.5-10)	0	0	0	0
Accident/Failure to Stop (9-26-1-8)	0	0	0	0
Assisting a Criminal (35-44-3-2)	0	0	0	0
Beats Vertebrate Animal (35-46-3-12)	0	0	0	0
Check Deception (35-43-5-5)	0	0	0	0
Common Nuisance (35-48-4-13)	0	0	0	0
Computer Trespassing (35-43-2-3)	0	0	0	0
Counterfeiting Auto Registration (9-18-2-42)	0	0	0	0
Counterfeiting a Driver's License (9-24-18-7)	0	0	0	0
Curfew Violation (31-37-2-5)	0	0	0	0
Deception (35-43-5-3)	0	0	0	0
Disorderly Conduct (35-45-1-3)	0	1	1	1
Dissemination of Material Harmful to Minor (35-49-3-3)	0	0	0	0
Driving with Suspended License (9-24-19-2)	0	0	0	0
Exploitation of Dependent/Endangered Adult (35-46-1-12)	0	0	0	0
Failure to Appear (35-44-3-6)	0	0	0	0
Failure to Disclose Recruitment (35-46-4-4)	0	0	0	0
Failure to Respond to Summons (35-44-3-6.5)	0	0	0	0
False Auto Registration (9-18-2-44)	0	0	0	0
False Identity Statement (35-44-2-6)	0	0	0	0
False Informing (35-44-2-2)	0	0	1	0
Flag Desecration (35-45-1-4)	0	0	0	0
Glue Sniffing (35-46-6-2)	0	0	0	0
Habitual Disobedience of Parent, Guardian, or Custodian (Incorrigible) (31-37-2-4)	0	0	0	0
Harassment (35-45-2-2)	0	0	0	0
Home Improvement Fraud (35-43-6-12)	0	0	0	0
Illegal Consumption of Alcohol (7.1-5-7-7)	0	0	0	0
Illegal Possession of Alcohol (7.1-5-7-7)	0	0	0	0
Impairment of ID Number (35-43-7-4)	0	0	0	0
Interference with Custody (35-42-3-4)	0	0	0	0
Interfering with Law Enforcement Animal (35-46-3-11)	0	0	0	0
Invasion of Privacy (35-46-1-15.1)	0	0	0	0
Leaving Home w/o Permission of Parent, Guardian or Custodian (Runaway) (31-37-2-2)	0	0	0	0
Nitrous Oxide Distribution (35-46-6-3)	0	0	0	0
Obscene Performance (35-49-3-1)	0	0	0	0
Obstructing Medical Emergency (35-44-3-8.5)	0	0	0	0
Obstructing Traffic (35-42-2-4)	0	0	0	0
Operating Vehicle While Intoxicated (9-30-5-2)	0	0	0	0
Operating Vehicle While Intoxicated/Cntrld Sub (9-30-5-1)	0	0	0	0
Operating Vehicle w/o License (9-24-18-1)	0	0	0	0
Operating Vehicle w/o Proof of Financial (9-25-8-2)	0	0	0	0
Operating Vehicle w/o Registration/Plates (9-18-2-43)	0	0	0	0
Possession of Marijuana, Hash Oil, or Hashish (35-48-4-11)	0	3	0	4
Possession of Paraphernalia (35-48-4-8.3)	0	0	0	0
Possession of Substance Represented to be a Controlled Substance (35-48-4-4.6)	0	0	0	0
Possession, Purchase, Accepting Tobacco (35-46-1-10.5)	0	0	0	0
Probation Violation	0	0	0	0
Public Intoxication (7.1-5-1-3)	0	0	0	0
Receiving Unidentified Property (35-43-7-5)	0	0	0	0
Reckless Driving (9-21-8-52)	0	0	0	0
Refusal to Aid Officer (35-44-3-7)	0	0	0	0
Refusal to Identify Self (34-28-5-3.5)	0	0	0	0

<b>LEVEL IV (cont'd)</b>	<b>NUMBER OF JUVENILES</b>				
	<b>This Month</b>		<b>This Calendar Year</b>		
	<b>Female</b>	<b>Male</b>	<b>Female</b>	<b>Male</b>	
Selling, Distributing, Exhibiting Obscene Material (35-49-3-1)	0	0	0	0	
Synthetic Drug	0	0	0	0	
Torture, Kill, Mutilate an Animal (35-46-3-12)	0	0	0	0	
Unauthorized Possession of Prescription (35-48-4-14)	0	0	0	0	
Unlawful Entry of Motor Vehicle (35-43-4-2.7)	0	0	0	0	
Unlawful Gambling (35-45-5-2)	0	0	0	0	
Unlawful Use of Railroad Right of Way (8-3-15-3)	0	0	0	0	
Vending Machine Vandalism (35-43-4-7)	0	0	0	0	
Violation Home Detention	0	0	0	0	
Violation Suspended Commitment to DOC	0	0	0	0	
Violation of Compulsory School Attendance Law (Truancy) (31-37-2-3)	0	0	0	0	
Voyeurism (35-45-4-5)	0	0	0	0	
Welfare Fraud (35-45-5-7)	0	0	0	0	
	<b>Sub-Total</b>	<b>0</b>	<b>4</b>	<b>2</b>	<b>5</b>
	<b>GRAND TOTAL NUMBER OF JUVENILES</b>	<b>4</b>	<b>35</b>	<b>14</b>	<b>70</b>

**Indiana Department of Correction**  
**Table 18**  
**Juvenile Female New Commitments**

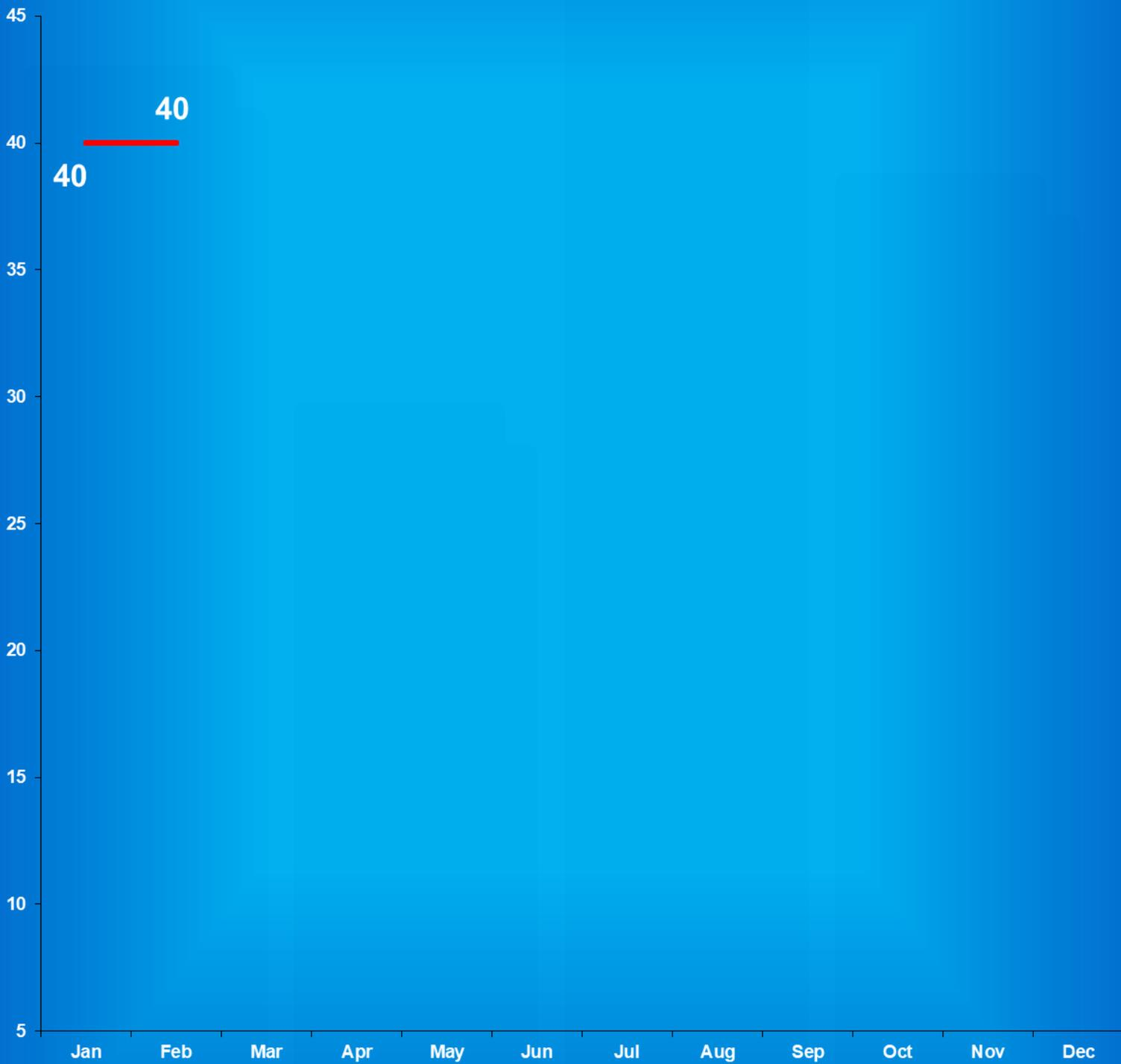
<u>Month</u>	<u>2015</u>	<u>2016</u>	<u>2017</u>	<u>2018</u>	<u>2019</u>
January	3	6	2	3	10
February	8	10	5	8	4
March	4	11	6	4	
April	10	9	2	7	
May	12	4	6	8	
June	6	11	7	2	
July	5	4	8	12	
August	10	4	5	4	
September	13	7	8	8	
October	0	5	6	5	
November	11	6	7	8	
December	<u>11</u>	<u>5</u>	<u>12</u>	<u>8</u>	
<b>TOTALS</b>	<b>115</b>	<b>93</b>	<b>82</b>	<b>74</b>	<b>14</b>

Source: SAS - mnthadm4.pgm

# Indiana Department of Correction

## Graph G

### Average Daily Juvenile Female Offender Populations Calendar Year 2019



**Indiana Department of Correction**  
**Table 19**  
**Juvenile Male New Commitments**

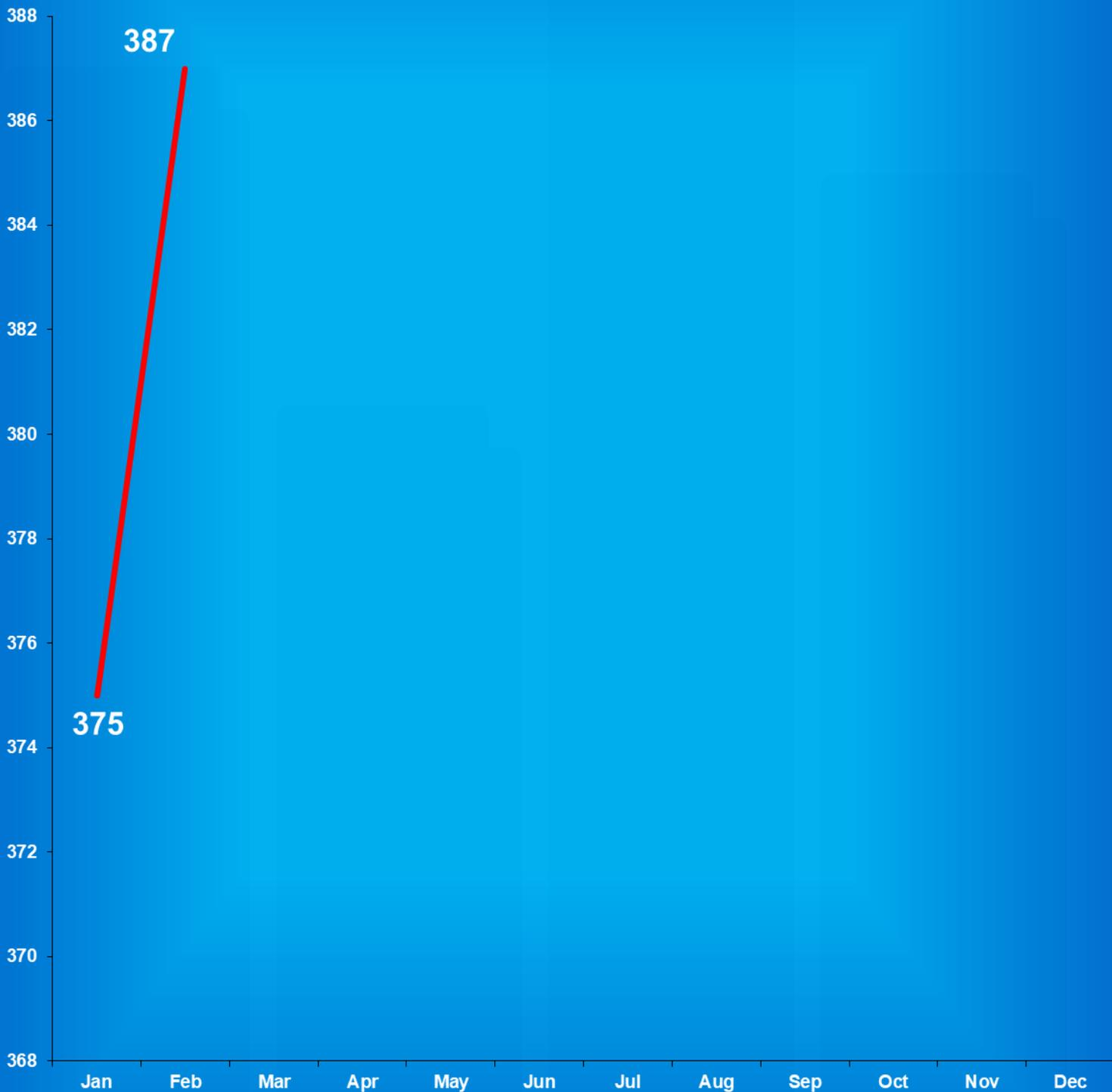
<u>Month</u>	<u>2015</u>	<u>2016</u>	<u>2017</u>	<u>2018</u>	<u>2019</u>
January	35	39	26	46	36
February	26	40	26	38	36
March	32	69	36	33	
April	43	33	45	27	
May	37	44	35	42	
June	41	40	48	29	
July	50	29	40	29	
August	31	38	48	28	
September	42	36	43	41	
October	45	24	39	24	
November	41	28	48	34	
December	<u>40</u>	<u>30</u>	<u>34</u>	<u>52</u>	
<b>TOTALS</b>	<b>548</b>	<b>463</b>	<b>450</b>	<b>468</b>	<b>72</b>

Source: SAS - mnthadm4.pgm

# Indiana Department of Correction

## Graph H

### Average Daily Juvenile Male Offender Populations Calendar Year 2019







**Indiana Department of Correction**  
**Table 20**  
**Juvenile Parole Caseload on March 01, 2019**

<u>Juvenile Reintegration Districts</u>	<b>Indiana Parolees</b>		<b>Other Jurisdiction</b>		<u>Total</u>
	<u>Juvenile Male</u>	<u>Juvenile Female</u>	<u>Juvenile Male</u>	<u>Juvenile Female</u>	
<i>Interstate Compact (RD0)*</i>	1	0	7	1	<b>9</b>
	<u>District Supervision Breakdown as follows:</u>				
Juv Reintegration District 2	16	1	1	0	<b>18</b>
Juv Reintegration District 3	8	3	0	0	<b>11</b>
Juv Reintegration District 4	5	1	1	0	<b>7</b>
Juv Reintegration District 5	2	0	2	0	<b>4</b>
Juv Reintegration District 6	3	2	3	0	<b>8</b>
Juv Reintegration District 8	8	2	0	1	<b>11</b>
<b>Total</b>	<b>43</b>	<b>9</b>	<b>7</b>	<b>1</b>	<b>60</b>

**Total Juvenile Parole Population on the First Day of Each Month**

<u>Calendar Year 2019</u>	<b>Indiana Parolees</b>		<b>Other Jurisdiction</b>		<u>Total</u>
	<u>Juvenile Male</u>	<u>Juvenile Female</u>	<u>Juvenile Male</u>	<u>Juvenile Female</u>	
January	38	6	5	0	<b>49</b>
February	42	7	6	1	<b>56</b>
March	43	9	7	1	<b>60</b>

*\* Includes Indiana parolees who are serving their parole in another state, as well as offenders from other States being supervised in Indiana (Interstate Compact)*

Sources:  
 Parole Division  
 SAS - juvparl2.pgm

**Indiana Department of Correction  
Indiana Government Center South, Room E334  
302 W. Washington Street  
Indianapolis, IN 46204**

**Prepared by:  
Joshua Ross, Research Analyst  
(317) 233-3432  
[josross@idoc.IN.gov](mailto:josross@idoc.IN.gov)**

**This report and previous reports may be found at:**

**<http://www.in.gov/idoc/2376.htm>**



# CHANGING LIVES

The graphic features the text "CHANGING LIVES" in a bold, blue, sans-serif font. The word "CHANGING" is on the top line, and "LIVES" is on the bottom line. The letter "I" in "LIVES" is replaced by a solid blue silhouette of the state of Indiana. To the left of the "I" is the official seal of the Indiana Department of Correction. The seal is circular with a gold border. The outer ring contains the text "INDIANA" at the top and "DEPARTMENT OF CORRECTION" at the bottom, separated by stars. The inner ring contains the words "EMPLOYEES", "EFFICIENCY", and "EFFECTIVENESS" around a central emblem featuring a torch and a scale.

The Indiana Department of Correction advances public safety and successful re-entry through dynamic supervision, programming, and partnerships.