
Indiana Department of Correction Division of Research & Technology





Offender Population Statistical Report

- February 2016 -

Bruce Lemmon, Commissioner

Indiana Department of Correction Indiana Government Center South, Room E334 302 W. Washington Street Indianapolis, IN 46204

> Prepared by: Josh Spear, Research Analyst (317) 234-4417 jspear2@idoc.in.gov

This report and previous reports may be found at:

http://www.in.gov/idoc/2376.htm



Definitions

For the purpose of this report, the following definitions apply:

<u>Admission</u> – The means by which an offender enters the custody or jurisdiction of the Indiana Department of Correction. For this report, with the exception of the return of an escapee, this does not include a return from a temporary absence.

<u>Average Daily Population</u> – The sum of the daily beginning counts for a month, divided by that month's number of daily beginning counts.

<u>Beginning Count</u> – The number of offenders physically present at the beginning of the day (ie, 0000:01 hours). <u>**Class A Felony**</u> – An offense whereby a person convicted of this felony shall be imprisoned for a fixed term of thirty years, with not more than twenty years added for aggravating circumstances, or not more than ten years subtracted for mitigating circumstances.

<u>Class B Felony</u> – An offense whereby a person convicted of this felony shall be imprisoned for a fixed term of ten years, with not more than ten years added for aggravating circumstances, or not more than four years sub-tracted for mitigating circumstances.

<u>Class C Felony</u> – An offense whereby a person convicted of this felony shall be imprisoned for a fixed term of four years, with not more than four years added for aggravating circumstances, or not more than two years sub-tracted for mitigating circumstances.

<u>**Class D Felony**</u> – An offense whereby a person convicted of this felony shall be imprisoned for a fixed term of one and one-half years, with not more than one and one-half years added for aggravating circumstances, or not more than one year subtracted for mitigating circumstances.

<u>Class 1 Felony</u> – An offense whereby a person convicted of this felony shall be imprisoned with a sentence range of 20-40 years, with not more than twenty years added as a habitual offender enhancement.

<u>**Class 2 Felony**</u> – An offense whereby a person convicted of this felony shall be imprisoned with a sentence range of 10-30 years, with not more than twenty years added as a habitual offender enhancement.

<u>Class 3 Felony</u> – An offense whereby a person convicted of this felony shall be imprisoned with a sentence range of 3-16 years, with not more than twenty years added as a habitual offender enhancement.

<u>Class 4 Felony</u> – An offense whereby a person convicted of this felony shall be imprisoned with a sentence range of 2-12 years, with not more than twenty years added as a habitual offender enhancement.

<u>Class 5 Felony</u> – An offense whereby a person convicted of this felony shall be imprisoned with a sentence range of 1-6 years, with not more than six years added as a habitual offender enhancement.

<u>Class 6 Felony</u> – An offense whereby a person convicted of this felony shall be imprisoned with a sentence range of 0.5-2.5 years, with not more than six years added as a habitual offender enhancement.

<u>Contracted Beds</u> - Those offenders who have been committed to the Indiana Department of Correction, but are housed in a local work release facility under contract of a 3rd party provider.

<u>County Jail "Back-ups" (Jail Bed Count)</u> – Those offenders who have been committed to the Indiana Department of Correction, but are housed in a county jail until they can be transferred to a Department of Correction intake facility. The county receives \$35.00 per day, per offender, to house these offenders. <u>Ending Count</u> – The number of offenders physically present at the end of the day (ie, 2400:00 hours).

Felon – A person convicted in any jurisdiction who might have been imprisoned for more than one year.

<u>Ferrin</u> – A person convicted in any jurisdiction who high have been imprisoned for infore than one year. **Murder** - An offense whereby a person convicted of this felony shall be imprisoned for a fixed term of fifty-five

years, with not more than ten years added for aggravating circumstances, or not more than ten years subtracted for mitigating circumstances.

Definitions Continued

<u>Operational Capacity</u> – The total bed capacity of the facility. The capacity of a facility is the number of beds authorized for safe and efficient operation of the facility.

<u>**Pre-Dispositional**</u> – An individual ordered by the Court to the Indiana Department of Correction for evaluation prior to sentencing.

<u>Release</u> – The means by which an offender leaves the custody or jurisdiction of the Indiana Department of Correction. For this report, with the exception of an escape, this does not include a temporary absence.

<u>Safekeeper</u> – An individual whom the Court has determined to be in imminent danger of serious bodily injury or death, or who represents a substantial threat to the safety of others, and whom the Court has ordered to the Indiana Department of Correction for custody and security control.

<u>Maximum Level Facilities</u> – Maximum security facilities have very restrictive security measures and housing is celled space.

<u>Medium Level Facilities</u> – Medium security facilities have moderate degree of security measures and housing consists of dormitories and celled space.

<u>Minimum Level Facilities</u> – Minimum Security Facilities have the least restrictive security measures and housing is dormitory style. Also included as minimum security are work release program offenders who leave the facility for outside employment but return nightly.

<u>Intake Facilities</u> – Intake facilities are designated to receive newly committed adult offenders. During the intake process each offender is evaluated through interviews, reports and diagnostic tests. This evaluation forms the basis of the offenders' facility and program assignment.

<u>Secure Housing Units</u> – Denotes maximum control with the most restrictive security measures in place. <u>Vacancy</u> – The number of beds available for assignment.

<u>Juvenile Diagnostic/Walkthrough</u> – A Juvenile court can order a youth to the Department of Correction to be temporarily committed for not more than 14 days (excluding Saturdays, Sundays and Legal holidays) for the purpose of an evaluation. The youth must be adjudicated delinquent and the order has to be prior to disposition. The department will send a report to the court of the written findings.

Indiana Department of Correction Population Summary

- There were 24,360 adult male offenders (including 477 county jail "back-ups" and 89 in contracted beds) on March 1, 2016. This population is 6% below operational bed capacity for general population.
- There were 2,480 adult female offenders (including 77 county jail "back-ups" and 88 in contracted beds) on March 1, 2016. This population is 9% below the operational bed capacity.
- There were 389 juvenile male offenders in the Department's facilities on March 1, 2016. This population is 44% below the operational bed capacity.
- There were 48 juvenile female offenders in the Department's facilities on March 1, 2016. This population is 70% below the operational bed capacity.
- There were 8,279 adult males on parole in Indiana (7,740 Indiana parolees and 539 other jurisdiction parolees) on March 1, 2016.
- There were 983 adult females on parole in Indiana (911 Indiana parolees and 72 other jurisdiction parolees) on March 1, 2016.
- There were 969 adults admitted to IDOC (841 male and 128 female) and 1,214 adults released from IDOC (1,035 male and 179 female) in February 2016.
- There were 63 juveniles admitted to IDOC (51 male and 12 female) and 82 juveniles released from IDOC (69 male and 13 female) in February 2016.

Indiana Department of Correction Human Resource Report

February 29, 2016

ADULT FACILITIES

| | Total | Custody | Non- | Vacanies | Hires - | Retired - | Inter-Agency | C | ontract/Ven | dor |
|--|--------|---------|---------|----------|---------|------------|--------------|---------|-------------|-----------|
| Facility | Staff* | Staff | Custody | vacanies | Rehires | Terminated | In | Aramark | Health | Education |
| Branchville Correctional Facility | 264 | 191 | 73 | 8 | 10 | 1 | 0 | 7 | 38 | 6 |
| Chain O'Lakes Correctional Facility | 25 | 18 | 7 | 7 | 0 | 0 | 0 | 5 | 2 | 0 |
| Correctional Industrial Facility | 306 | 242 | 64 | 63 | 5 | 2 | 0 | 15 | 31 | 9 |
| Edinburgh Correctional Facility | 64 | 46 | 18 | 4 | 2 | 1 | 0 | 4 | 3 | 0 |
| Henryville Correctional Facility | 37 | 31 | 6 | 3 | 0 | 0 | 0 | 4 | 2 | 0 |
| Indiana State Prison/Lakeside | 499 | 403 | 106 | 74 | 2 | 1 | 0 | 21 | 72 | 4 |
| Indiana Women's Prison | 162 | 115 | 47 | 29 | 5 | 0 | 0 | 6 | 27 | 3 |
| Indianapolis Re-Entry Educational Fac. | 100 | 67 | 33 | 26 | 1 | 0 | 0 | 5 | 8 | 5 |
| Madison Correctional Facility | 145 | 100 | 45 | 11 | 1 | 0 | 0 | 7 | 36 | 5 |
| Miami Correctional Facility | 483 | 391 | 92 | 74 | 3 | 1 | 0 | 34 | 47 | 15 |
| New Castle Correctional Facility** | 479 | 349 | 130 | 70 | 0 | 0 | 0 | 32 | 89 | 0 |
| Pendleton Correctional Facility | 459 | 349 | 110 | 68 | 17 | 2 | 1 | 19 | 43 | 4 |
| Plainfield Correctional Facility | 333 | 252 | 81 | 59 | 17 | 0 | 2 | 19 | 56 | 11 |
| Putnamville Correctional Facility | 489 | 367 | 122 | 37 | 26 | 2 | 0 | 21 | 51 | 10 |
| Reception-Diagnostic Center | 213 | 162 | 51 | 28 | 1 | 1 | 0 | 8 | 35 | 0 |
| Rockville Correctional Facility | 245 | 174 | 74 | 23 | 0 | 0 | 0 | 11 | 38 | 7 |
| South Bend Comm. Re-Entry Center | 35 | 25 | 10 | 4 | 5 | 0 | 2 | 4 | 2 | 0 |
| Heritage Trail DOC Staff | 16 | 0 | 16 | 2 | 0 | 0 | 0 | 0 | 0 | 0 |
| Heirtage Trail GEO Staff** | 137 | 96 | 63 | 33 | 0 | 0 | 0 | 7 | 11 | 0 |
| Wabash Valley Correctional Facility | 605 | 482 | 123 | 46 | 7 | 1 | 1 | 37 | 61 | 9 |
| Westville Correctional Facility | 652 | 491 | 161 | 120 | 25 | 2 | 2 | 43 | 72 | 14 |
| Total | 5,748 | 4,351 | 1,432 | 789 | 127 | 14 | 8 | 309 | 724 | 102 |

JUVENILE FACILITIES

| | | Total | Custody | Non- | Vacanies | Hires - | Retired - | Inter-Agency | C | ontract/Ven | dor |
|--------------------------------|-------|--------|---------|---------|----------|---------|------------|--------------|---------|-------------|-----------|
| Facility | | Staff* | Staff | Custody | vacames | Rehires | Terminated | In | Aramark | Health | Education |
| Camp Summit | | 50 | 33 | 17 | 11 | 1 | 0 | 0 | 3 | 2 | 3 |
| Logansport Intake/North Centra | al | 162 | 112 | 50 | 21 | 0 | 0 | 0 | 8 | 7 | 0 |
| Madison Juvenile Correctional | | 76 | 58 | 18 | 23 | 1 | 0 | 0 | 4 | 0 | 12 |
| Pendleton Juvenile Correctiona | l | 256 | 182 | 74 | 38 | 3 | 1 | 0 | 10 | 22 | 4 |
| - | Total | 544 | 385 | 159 | 93 | 5 | 1 | 0 | 25 | 31 | 19 |
| | | | | | | | - | | | | |
| Central Office*** | Total | 456 | 0 | 456 | 75 | 0 | 0 | 0 | 0 | 0 | 0 |
| | | | | | | | | | | | |
| STATE EMPLOYEE TO | ГAL | 6,132 | 4,291 | 1,854 | 854 | 132 | 15 | 8 | 0 | 0 | 0 |
| CONTRACT EMPLOYEE T | TOTAL | 1,826 | 445 | 1,403 | 103 | 0 | 0 | 0 | 334 | 755 | 121 |
| GRAND TOTAL | | 7,958 | 4,736 | 3,257 | 957 | 132 | 15 | 8 | 334 | 755 | 121 |

* Total Active Staff does not include those on disability, suspension, or leave with pay.

** New Castle Correctional Facility and Heritage Trail are privately contracted institutions. Their hire/rehire and termination/reitre data is not provided to DOC.

*** Includes Technology Services Division, PEN Products, Staff Development and Training, and the Parole Division (counted as Custody Staff)

Note: Total staff, custody staff, non-custody staff, and vacancy data are as of the end of the month.

Hires and re-hires, retirements and terminations, intra-agency transfer in and transfer out are the total number of actions for the month.

Source: DOC Human Resource



Offender Statistics



Indiana Department of Correction Table 1 Offender Population & Vacancy Numbers, by Facility Security Level March 1, 2016

| | Minimu | m Security - | Adult MAI | Æ | | | |
|----------------------------|------------|-----------------------------|------------------------------------|--------------------------------------|---|--------------|--------------|
| | | February Ending Count | General Population Vacancies | Programs & Treatment Vacancies | Segregation & Infirmary Vacancies | Down Beds | Held Beds |
| Chain O'Lakes | | 124 | 9 | 0 | 0 | 0 | 0 |
| Edinburgh | | 274 | 44 | 0 | 0 | 0 | 2 |
| Henryville | | 151 | 17 | 0 | 0 | 0 | 0 |
| Miami - MCA | | 181 | 22 | 0 | 0 | 0 | 1 |
| New Castle - NCA | | 200 | 2 | 0 | 0 | 0 | 2 |
| Pendleton - IRO | | 182 | 35 | 0 | 0 | 1 | 2 |
| Westville - WCA | | 371 | 3 | 0 | 0 | 2 | 3 |
| Wabash Valley - WVA | | 130 | 68 | 0 | 0 | 0 | 0 |
| Indianapolis Re-Entry | | 284 | 101 | 30 | 0 | 4 | 1 |
| | Total | 1,897 | 301 | 30 | 0 | 7 | 11 |
| | Re-Entry & | Work Relea | ase - Adult I | MALE | | | |
| Bartholomew Co. Re-Entry | | 9 | 16 | 0 | 0 | 0 | 0 |
| Chain O'Lakes Re-Entry | | 3 | 0 | 0 | 0 | 0 | 0 |
| Clark Co. Re-Entry | | 7 | 18 | 0 | 0 | 0 | 0 |
| Duvall Center Re-Entry | | 28 | 22 | 0 | 0 | 0 | 0 |
| Elkhart Co. Re-Entry | | 0 | 20 | 0 | 0 | 0 | 0 |
| Lake Co. Re-Entry | | 1 | 19 | 0 | 0 | 0 | 0 |
| South Bend Re-Entry | | 144 | 24 | 3 | 0 | 0 | 1 |
| Tippecanoe County Re-Entry | | 3 | 17 | 0 | 0 | 0 | 0 |
| VOA/Hope Hall Re-Entry | | 19 | 11 | 0 | 0 | 0 | 0 |
| Starke Co. PI - TC | | 19 | N/A | 29 | 0 | 0 | 0 |
| | Total | 233 | 147 | 32 | 0 | 0 | 1 |

(1)

Table 1 (Cont.)

Medium Security - Adult MALE

| | | February Ending Count | General Population Vacancies | Programs & Treatment Vacancies | Segregation & Infirmary Vacancies | Down Beds | Held Beds |
|--------------------------|-------|-----------------------------|------------------------------------|--------------------------------------|---|--------------|--------------|
| Branchville | | 1248 | 169 | 64 | 4 | 0 | 0 |
| Correctional Industrial | | 1416 | 19 | 2 | 2 | 0 | 10 |
| Indiana State Prison ISO | | 271 | 109 | 0 | 0 | 3 | 2 |
| Plainfield | | 1659 | 27 | 0 | 10 | 0 | 0 |
| Putnamville | | 2213 | 145 | 3 | 2 | 141 | 0 |
| Heritage Trail | | 860 | 3 | 0 | 0 | 0 | 5 |
| Westville | | 2490 | 141 | 85 | 62 | 126 | 37 |
| New Castle | | 2408 | 1 | 1 | 13 | 1 | 7 |
| | Total | 12,565 | 614 | 155 | 93 | 271 | 61 |

Maximum Security - Adult MALE

| | | February Ending Count | General Population Vacancies | Programs & Treatment Vacancies | Segregation & Infirmary Vacancies | Down Beds | Held Beds |
|--------------------------|-------|-----------------------------|------------------------------------|--------------------------------------|---|-----------------|----------------|
| Miami | | 2848 | 106 | 14 | 2 | 2 | 12 |
| Indiana State Prison | | 1939 | 54 | 16 | 29 | 5 | 24 |
| Pendleton | | 1286 | 6 | 0 | 46 | 7 | 8 |
| Pendleton Treatment Unit | | 191 | N/A | 79 | 0 | 26 | 2 |
| ISR Secure Housing Unit | | 57 | N/A | 0 | 12 | 0 | 0 |
| Reception Diag. Center | | 391 | 260 | 0 | 0 | 44 | 0 |
| New Castle Annex | | 447 | 7 | 10 | 8 | 4 | 4 |
| New Castle Mental Health | | 121 | N/A | 5 | 0 | 0 | 2 |
| WCU Secure Housing Unit | | 101 | N/A | 0 | 2 | 6 | 1 |
| Wabash Valley | | 1661 | 10 | 75 | 15 | 6 | 19 |
| WVS Secure Housing Unit | Total | <u>146</u> 9,188 | <u>N/A</u> 443 | <u>0</u> 199 | <u>65</u> 179 | <u>4</u> 104 | $\frac{1}{73}$ |

Minumum Security & Re-Entry - Adult FEMALE

| | | February | General | Programs & | Segregation & | | |
|------------------------|---------|------------------|------------|------------|----------------------|------------|---------------|
| | | Ending | Population | Treatment | Infirmary | Down | Held |
| | | Count | Vacancies | Vacancies | Vacancies | Beds | Beds |
| Madison | | 562 | 99 | 0 | 0 | 0 | 1 |
| Brandon Hall Re-Entry | | 17 | 10 | 0 | 0 | 0 | 0 |
| Crane House | | 22 | 3 | 0 | 0 | 0 | 0 |
| Elkhart Co. Re-Entry | | 0 | 0 | 0 | 0 | 0 | 0 |
| Jefferson Co. Re-Entry | | 34 | 24 | 0 | 0 | 0 | 0 |
| Theodora House | | 7 | 1 | 0 | 0 | 0 | 0 |
| VOA/Evansville/Female | | <u>8</u> | <u>12</u> | <u>0</u> | <u>0</u> | <u>0</u> | <u>0</u> |
| | Total | 650 | 149 | 0 | 0 | 0 | 1 |
| | Medium | Security - A | dult FEMA | LE | | | |
| Rockville | | <u>953</u> | <u>10</u> | <u>5</u> | <u>13</u> | <u>0</u> | <u>0</u> |
| | Total | 953 | 10 | 5 | 13 | 0 | 0 |
| | Maximun | n Security - A | Adult FEMA | LE | | | |
| Women's Prison | | 602 | 11 | 14 | 3 | 0 | 1 |
| Rockville Intake | | 213 | 75 | <u>0</u> | | <u>0</u> | 0 |
| | Total | 815 | 86 | 14 | <u>0</u> 3 | 0 | <u>0</u> 1 |
| | J | IAIL BED C | OUNT | | | | |
| Adult Male | | 477 | N/A | N/A | N/A | N/A | N/A |
| Adult Female | | | | | | | |
| Aunt reliate | Total | <u>62</u> 539 | <u>N/A</u> | <u>N/A</u> | <u>N/A</u> | <u>N/A</u> | <u>N/A</u> |

Table 1 (Cont.)

JUVENILE OFFENDERS

| | February Ending Count | General Population Vacancies | Programs & Treatment Vacancies | Segregation & Infirmary Vacancies | Down Beds | Held Beds |
|--|-----------------------------|------------------------------------|--------------------------------------|---|--------------|--------------|
| Camp Summit | 75 | 19 | 0 | 1 | 0 | 0 |
| Logansport Juvenile Intake/Diagnostic Facility | 31 | 53 | 0 | 8 | 0 | 0 |
| North Central Juvenile Correctional Facility | 106 | 68 | 0 | 0 | 0 | 0 |
| Pendleton Juvenile Correctional Facility | 177 | 169 | 0 | 30 | 0 | 15 |
| Total | 389 | 309 | 0 | 39 | 0 | 15 |
| Juvenile Female | | | | | | |
| Madison Juvenile Correctional Facility | 48 | 114 | 0 | 10 | 0 | 0 |

| | February Ending Count | General Population Vacancies | Programs & Treatment Vacancies | Segregation & Infirmary Vacancies | Down Beds | Held Beds |
|--|-----------------------------|------------------------------------|--------------------------------------|---|--------------|--------------|
| GRAND TOTAL FOR ALL ADULT MALES (Includes Jail Bed Count and Contracted Beds) | 24,360 | 1,505 | 416 | 272 | 382 | 146 |
| TOTAL FOR ADULT MALES IDOC FACILITIES ONLY | 23,650 | 1,358 | 384 | 272 | 382 | 145 |
| GRAND TOTAL FOR ALL ADULT FEMALES (Includes Jail Bed Count and Contracted Beds) | 2,480 | 245 | 19 | 16 | 0 | 2 |
| TOTAL FOR ADULT FEMALES IDOC FACILITIES ONLY | 2,364 | 195 | 19 | 16 | 0 | 2 |
| TOTAL FOR JUVENILE MALES | 389 | 309 | 0 | 39 | 0 | 15 |
| TOTAL FOR JUVENILE FEMALES | 48 | 114 | 0 | 10 | 0 | 0 |
| GRAND TOTAL FOR THE DEPARTMENT (Includes Jail Bed Count and Contracted Beds) | 27,277 | 2,173 | 435 | 337 | 382 | 163 |
| GRAND TOTAL FOR THE DEPARTMENT (Excludes Jail Bed Count and Contracted Beds) | 26,451 | 1,976 | 403 | 337 | 382 | 162 |

Sources: Planning Division Facility Body Count Report Planning Division Juvenile Daily Count Report OIS - Jail Bed Count Operational Support Services - Vacancy Report

(3)

Indiana Department of Correction Table 2 Operational Capacity Compared to Population, by Facility March 1, 2016

| | Minimum | Security - Adu | lt MALE | | | |
|-----------------------|---------|------------------------------------|-------------------------------------|--|-----------------------------|-------------------------|
| | | January Operational Capacity | February Operational Capacity | February Adjusted Operational Capacity* | February Ending Count | Percent +/- Capacity |
| Chain O'Lakes | | 133 | 133 | 133 | 124 | -7% |
| Edinburgh | | 320 | 320 | 318 | 274 | -14% |
| Henryville | | 168 | 168 | 168 | 151 | -10% |
| Miami - MCA | | 204 | 204 | 203 | 181 | -11% |
| New Castle - NCA | | 204 | 204 | 202 | 200 | -1% |
| Pendleton - IRO | | 220 | 220 | 217 | 182 | -16% |
| Westville - WCA | | 379 | 379 | 374 | 371 | -1% |
| Wabash Valley - WVA | | 198 | 198 | 198 | 130 | -34% |
| Indianapolis Re-Entry | | 420 | 420 | <u>385</u> | 284 | -26% |
| | Total | 2,246 | 2,246 | 2,198 | 1,897 | -14% |

| Re-Entry & Work Release - Adult MALE | | | | | | | | | | |
|--------------------------------------|-------|-----------|-----|-----------|-----------|-------|--|--|--|--|
| Bartholomew Co. Re-Entry | | 25 | 25 | 25 | 9 | -64% | | | | |
| Chain O'Lakes Re-Entry | | 3 | 3 | 3 | 3 | 0% | | | | |
| Clark Co. Re-Entry | | 25 | 25 | 25 | 7 | -72% | | | | |
| Duvall Center Re-Entry | | 50 | 50 | 50 | 28 | -44% | | | | |
| Elkhart Co. Re-Entry | | 20 | 20 | 20 | 0 | -100% | | | | |
| Lake Co. Re-Entry | | 20 | 20 | 20 | 1 | -95% | | | | |
| South Bend Re-Entry | | 172 | 172 | 168 | 144 | -14% | | | | |
| Tippecanoe County Re-Entry | | 20 | 20 | 20 | 3 | -85% | | | | |
| VOA/Hope Hall Re-Entry | | 30 | 30 | 30 | 19 | -37% | | | | |
| Starke Co. PI - TC | | <u>48</u> | 48 | <u>19</u> | <u>19</u> | 0% | | | | |
| | Total | 413 | 413 | 380 | 233 | -39% | | | | |

(4)

Table 2 (Cont.)

Medium Security - Adult MALE

| | | | | February | | |
|--------------------------|-------|-------------|-------------|-------------|----------|-------------|
| | | January | February | Adjusted | February | |
| | | Operational | Operational | Operational | Ending | Percent +/- |
| | | Capacity | Capacity | Capacity* | Count | Capacity |
| Branchville | | 1,485 | 1,485 | 1417 | 1248 | -12% |
| Correctional Industrial | | 1,449 | 1,449 | 1435 | 1416 | -1% |
| Indiana State Prison ISO | | 385 | 385 | 380 | 271 | -29% |
| Plainfield | | 1,696 | 1,696 | 1686 | 1659 | -2% |
| Putnamville | | 2,504 | 2,504 | 2358 | 2213 | -6% |
| Heritage Trail | | 868 | 868 | 863 | 860 | 0% |
| Westville | | 2,941 | 2,941 | 2631 | 2490 | -5% |
| New Castle | | 2,431 | 2,431 | 2409 | 2408 | 0% |
| | Total | 13,759 | 13,759 | 13179 | 12,565 | -5% |

| | Maximum Security - Adult MALE | | | | | | | | | | | |
|--------------------------|-------------------------------|------------------------------------|-------------------------------------|--|-----------------------------|-------------------------|--|--|--|--|--|--|
| | | January Operational Capacity | February Operational Capacity | February Adjusted Operational Capacity* | February Ending Count | Percent +/- Capacity | | | | | | |
| Miami | | 2,984 | 2,984 | 2954 | 2848 | -4% | | | | | | |
| Indiana State Prison | | 2,067 | 2,067 | 1993 | 1939 | -3% | | | | | | |
| Pendleton | | 1,353 | 1,353 | 1292 | 1286 | 0% | | | | | | |
| Pendleton Treatment Unit | | 298 | 298 | 270 | 191 | -29% | | | | | | |
| ISR Secure Housing Unit | | 69 | 69 | 57 | 57 | 0% | | | | | | |
| Reception Diag. Center | | 695 | 695 | 651 | 391 | -40% | | | | | | |
| New Castle Annex | | 480 | 480 | 454 | 447 | -2% | | | | | | |
| New Castle Mental Health | | 128 | 128 | 126 | 121 | -4% | | | | | | |
| WCU Secure Housing Unit | | 110 | 110 | 101 | 101 | 0% | | | | | | |
| Wabash Valley | | 1,786 | 1,786 | 1713 | 1661 | -3% | | | | | | |
| WVS Secure Housing Unit | | 216 | 216 | 146 | 146 | 0% | | | | | | |
| | Total | 10,186 | 10,186 | 9,757 | 9,188 | -6% | | | | | | |

| | Minumum Securit | y & Re-Entry - | Adult FEM | ALE | | |
|------------------------|-----------------|------------------|-------------|-------------|-----------|------------|
| | | | | February | | |
| | | January | February | Adjusted | February | |
| | | Operational | Operational | Operational | Ending | Percent +/ |
| | | Capacity | Capacity | Capacity* | Count | Capacity |
| Madison | | 662 | 662 | 661 | 562 | -15% |
| Brandon Hall Re-Entry | | 24 | 27 | 27 | 17 | -37% |
| Crane House | | 25 | 25 | 25 | 22 | -12% |
| Elkhart Co. Re-Entry | | 0 | 0 | 0 | 0 | 0% |
| Jefferson Co. Re-Entry | | 58 | 58 | 58 | 34 | -41% |
| Theodora House | | 8 | 8 | 8 | 7 | -13% |
| VOA/Evansville/Female | | 20 | 20 | 20 | <u>8</u> | -60% |
| | Total | 797 | 800 | 799 | 650 | -19% |
| | Medium Se | ecurity - Adult | FEMALE | | | |
| Rockville | | 981 | 981 | 963 | 953 | -1% |
| | Total | 981 | 981 | 963 | 953 | -1% |
| | Maximum S | Security - Adult | FEMALE | | | |
| Women's Prison | | 631 | 631 | 623 | 602 | -3% |
| Rockville Intake | | 288 | 288 | 288 | 213 | 0% |
| | Total | 919 | 919 | 911 | 815 | -11% |
| | JAI | L BED COUNT | ** | | | |
| Adult Male | | 497 | 477 | 477 | 477 | 0% |
| Adult Female | | 77 | <u>62</u> | 62 | <u>62</u> | 0% |
| | Total | 574 | 539 | 539 | 539 | 0% |

Table 2 (Cont.)

JUVENILE OFFENDERS

Juvenile Male

| | | | February | | |
|--|-----------------|-------------|-------------|------------|-------------|
| | January | February | Adjusted | February | |
| | Operational | Operational | Operational | Ending | Percent +/- |
| | Capacity | Capacity | Capacity* | Count | Capacity |
| Camp Summit | 95 | 95 | 94 | 75 | -20% |
| Logansport Juvenile Intake/Diagnostic Facility | 92 | 92 | 84 | 31 | -63% |
| North Central Juvenile Correctional Facility | 174 | 174 | 174 | 106 | -39% |
| Pendleton Juvenile Correctional Facility | <u>391</u> | <u>391</u> | <u>346</u> | <u>177</u> | -49% |
| Total | 752 | 752 | 698 | 389 | -44% |
| J | luvenile Female | | | | |
| Madison Juvenile Correctional Facility | 172 | 172 | 162 | 48 | -70% |

| | TOTALS | | | | |
|---|------------------------------------|-------------------------------------|--|-----------------------------|-------------------------|
| | January Operational Capacity | February Operational Capacity | February Adjusted Operational Capacity* | February Ending Count | Percent +/- Capacity |
| GRAND TOTAL FOR ALL ADULT MALES (Includes Jail Bed Count and Contracted Beds) | 27,101 | 27,081 | 25,991 | 24,360 | -6% |
| TOTAL FOR ADULT MALES IDOC FACILITIES ONLY | 26,191 | 26,191 | 25,134 | 23,650 | -6% |
| GRAND TOTAL FOR ALL ADULT FEMALES (Includes Jail Bed Count and Contracted Beds) | 2,774 | 2,762 | 2,735 | 2,480 | -9% |
| TOTAL FOR ADULT FEMALES IDOC FACILITIES ONLY | 2,620 | 2,620 | 2,593 | 2,364 | -9% |
| TOTAL FOR JUVENILE MALES | 752 | 752 | 698 | 389 | -44% |
| TOTAL FOR JUVENILE FEMALES | 172 | 172 | 162 | 48 | -70% |
| GRAND TOTAL FOR THE DEPARTMENT (Includes Jail Bed Count** and Contracted Beds) | 30,799 | 30,767 | 29,586 | 27,277 | -8% |
| GRAND TOTAL FOR THE DEPARTMENT (Excludes Jail Bed Count and Contracted Beds) | 29,735 | 29,735 | 28,587 | 26,451 | -7% |

*Adjusted Operational Capacity includes Intake Beds and excludes Down, Held, and Segregation/Infirmary, and Program/Treatment Hold Beds

**Jail Bed Counts - IDOC offender Jail Bed holding is demand-based, therefore Jail Bed Percent Capacity is always 0%. Jail Bed Operational Capacity is determined by each county's availability and fluctuates from month to month.

Sources: Planning Division Facility Body Count Report Planning Division Juvenile Daily Count Report OIS - Jail Bed Count Operational Support Services - Vacancy Report

Indiana Department of Correction Table 3 Facility Population on the First Day of Each Month (Excludes County Jail ''Back-ups'' & Contracted Beds)

| | Adult | Adult | Juvenile | Juvenile | |
|-------------|-------------|---------------|----------|---------------|--------------|
| <u>2015</u> | Male | Female | Male | Female | <u>Total</u> |
| January | 24,666 | 2,502 | 393 | 46 | 27,607 |
| February | 24,744 | 2,481 | 397 | 44 | 27,666 |
| March | 24,870 | 2,495 | 380 | 42 | 27,787 |
| April | 24,863 | 2,489 | 365 | 35 | 27,752 |
| May | 24,759 | 2,473 | 371 | 42 | 27,645 |
| June | 24,633 | 2,440 | 379 | 55 | 27,507 |
| July | 24,550 | 2,422 | 375 | 56 | 27,403 |
| August | 24,507 | 2,429 | 374 | 44 | 27,354 |
| September | 24,376 | 2,369 | 384 | 51 | 27,180 |
| October | 24,325 | 2,362 | 402 | 61 | 27,150 |
| November | 24,330 | 2,339 | 432 | 51 | 27,152 |
| December | 24,170 | 2,329 | 419 | 52 | 26,970 |

| | Adult | Adult | Juvenile | Juvenile | |
|-------------|--------|---------------|-------------|---------------|--------------|
| <u>2016</u> | Male | Female | <u>Male</u> | Female | <u>Total</u> |
| January | 24,222 | 2,364 | 399 | 57 | 27,042 |
| February | 23,855 | 2,375 | 403 | 50 | 26,683 |
| March | 23,650 | 2,364 | 389 | 48 | 26,451 |

Planning Division Juvenile Daily Count Report

Indiana Department of Correction Table 4 Parole Caseload on March 1, 2016

| | | Indiana Parolees | | Other Jurisdiction |] |
|---------------------------|-------|------------------|-------------|----------------------------------|--------------|
| | Adult | Adult | Adult | Adult | - |
| <u>Parole District</u> | Male | Female | <u>Male</u> | <u>Female</u> | <u>Total</u> |
| Interstate Compact (PD0)* | 583 | 79 | 539 | 72 | 1,273 |
| | | | District S | upervision Breakdown as follows: | |
| Re-Entry Parole (PD1) | 472 | 90 | 36 | 4 | 602 |
| Fort Wayne (PD2) | 848 | 81 | 47 | 4 | 980 |
| Indianapolis (PD3) | 2029 | 176 | 99 | 10 | 2,314 |
| Evansville (P4A) | 528 | 52 | 33 | 7 | 620 |
| Terre Haute (P4B) | 544 | 75 | 33 | 3 | 655 |
| Bloomington (PD5) | 435 | 60 | 25 | 3 | 523 |
| Gary (PD6) | 680 | 51 | 82 | 8 | 821 |
| New Castle (PD7) | 816 | 146 | 45 | 4 | 1,011 |
| South Bend (PD8) | 995 | 113 | 83 | 15 | 1,206 |
| Madison (PD9) | 393 | 67 | 56 | 14 | 530 |
| Total | 8,323 | 990 | 539 | 72 | 9,924 |

Total Parole Population on the First Day of Each Month

| | | Indiana Parolees | | Other Jurisdiction | |
|---------------------------|-------|------------------|-----|--------------------|--|
| | Adult | Adult | Adu | t Adult | |
| <u>Calendar Year 2016</u> | Male | Female | Mal | <u>e Female</u> | |
| January | 8,400 | 1,046 | 549 | 71 | |
| February | 8,380 | 1,020 | 559 | 72 | |
| March | 8,323 | 990 | 539 | 72 | |

* Includes Indiana parolees who are serving their parole in another state, as well as offenders from other States being supervised in Indiana (Interstate Compact)

Sources: Juvenile Services Parole Division



Adult Offender Statistics



Indiana Department of Correction Table 5

Monthly Admissions and Releases - Adult Offenders

(Includes County Jail "Back-ups" & Contracted Beds)

February 2016

| ADMISSIONS | Male | Female |
|---|-------|--------|
| New Commitments | 354 | 44 |
| Parole Violators - New Commits | 20 | 3 |
| Parole Violators - Technical | 115 | 12 |
| Unsentenced (Safekeepers) | 1 | 0 |
| Return from Escape - Secure Facility | 0 | 0 |
| Return from Escape - Non-Secure Facility | 2 | 0 |
| Return from Escape - CTP Absconds | 1 | 0 |
| Court Supervision Violators - New Commits | 103 | 15 |
| Court Supervision Violators - Technical | 224 | 54 |
| Return from CTP - New Commits | 0 | 0 |
| Return from CTP - Technical | 21 | 0 |
| Unknown (Missing Data) | 0 | 0 |
| TOTAL ADMISSIONS | 841 | 128 |
| RELEASES | | |
| Parole | 515 | 64 |
| Probation | 268 | 65 |
| Escape - Secure Facility | 0 | 0 |
| Walk-Away - Non-Secure Facility | 6 | 2 |
| Discharged | 98 | 22 |
| Unsentenced Discharged | 4 | 1 |
| Other (i.e. Death) | 6 | 0 |
| Community Transition Program (CTP) | 136 | 25 |
| CTP Absconds | 2 | 0 |
| Unknown (Missing Data) | 0 | 0 |
| TOTAL RELEASES | 1,035 | 179 |

Of the 338 new commitments of male felons, 181 (53.6%) had a prior commitment. Of the 64 new commitments of female felons, 23 (35.9%) had a prior commitment.

Effective July 1, 1999, misdemeanants are to be committed to DOC only under special circumstances (IC 11-12-6)

Indiana Department of Correction Table 6 New Admissions by County of Commitment - Adult Offenders

February 2016

| | | | | | | | | | | | | | Feb | ruary 2016 | | | | | | | | | | | | | |
|-------------|--------|----|----|----|----|----|--------|------|----|----|----|--------|-------|------------------|--------|----|-----|-----|-----|-------|---------|----|----|-----|----|--------|-------|
| | | | | | | Fe | lony L | evel | | | | | | | | | | | | Felon | y Level | l | | | | | |
| County | Murder | FA | FB | FC | FD | F1 | F2 | F3 | F4 | F5 | F6 | Other* | Total | County | Murder | FA | FB | FC | FD | F1 | F2 | F3 | F4 | F5 | F6 | Other* | Total |
| Adams | 0 | 2 | 0 | 0 | 1 | 0 | 0 | 2 | 0 | 0 | 2 | 0 | 7 | Madison | 0 | 0 | 2 | 2 | 10 | 0 | 0 | 2 | 4 | 7 | 1 | 0 | 28 |
| Allen | 0 | 1 | 7 | 4 | 3 | 0 | 0 | 4 | 1 | 8 | 4 | 0 | 32 | Marion | 5 | 3 | 26 | 18 | 11 | 1 | 3 | 14 | 14 | 40 | 9 | 0 | 144 |
| Bartholomew | 0 | 0 | 0 | 0 | 0 | 0 | 0 | 0 | 0 | 0 | 0 | 0 | 0 | Marshall | 0 | 1 | 2 | 0 | 2 | 1 | 0 | 0 | 1 | 0 | 0 | 0 | 7 |
| Benton | 0 | 0 | 0 | 0 | 0 | 0 | 0 | 0 | 0 | 0 | 0 | 0 | 0 | Martin | 0 | 0 | 0 | 0 | 0 | 0 | 0 | 0 | 1 | 1 | 0 | 0 | 2 |
| Blackford | 0 | 0 | 0 | 0 | 0 | 0 | 0 | 0 | 0 | 1 | 0 | 0 | 1 | Miami | 0 | 0 | 0 | 1 | 0 | 0 | 0 | 0 | 0 | 1 | 0 | 0 | 2 |
| Boone | 0 | 0 | 1 | 3 | 2 | Ő | õ | 0 | 1 | 0 | 0 | 0 | 7 | Monroe | 0 | 0 | 1 | 0 | õ | 1 | Ő | 0 | õ | 1 | 2 | 0 | 5 |
| Brown | Ő | Ő | 0 | 0 | 0 | Ő | 0 | õ | 0 | 0 | Ő | Ő | 0 | Montgomery | 0 | õ | 3 | 2 | 1 | 0 | 0 | Ő | 3 | 2 | 1 | Ő | 12 |
| Carroll | 0 | 0 | Ő | 1 | 1 | 0 | Ő | 0 | 0 | 0 | Ő | 0 | 2 | Morgan | 0 | õ | 0 | 1 | 0 | 0 | 0 | 0 | 0 | 1 | 0 | 0 | 2 |
| Cass | 0 | 0 | 2 | 4 | 0 | 1 | 0 | 0 | 0 | 2 | 0 | 0 | 9 | Newton | 0 | 0 | 0 | 0 | 2 | 0 | 0 | 0 | 0 | 1 | 0 | 0 | 3 |
| Clark | 0 | 0 | 4 | 0 | 1 | 0 | 0 | 1 | 2 | 0 | 1 | 0 | 9 | Noble | 0 | 0 | | 1 | 0 | 0 | 0 | 0 | 0 | 1 | 0 | 0 | 3 |
| | 0 | 0 | 4 | 0 | 2 | 0 | 0 | 0 | 2 | 0 | 1 | 0 | 4 | | 0 | 0 | 1 | 0 | 0 | 0 | 0 | 0 | 0 | 0 | 0 | 0 | 0 |
| Clay | 0 | 0 | | 0 | 0 | 0 | 0 | 0 | 0 | 0 | 0 | 0 | 4 | Ohio | 0 | 0 | 0 | 0 | 0 | 0 | 0 | | 0 | 0 | 0 | 0 | 0 |
| Clinton | | | 1 | | | | | | | 0 | | | - | Orange | | | | - | | | | 0 | 0 | | - | | |
| Crawford | 0 | 0 | 0 | 0 | 0 | 0 | 0 | 0 | 0 | 1 | 0 | 0 | 1 | Owen | 0 | 0 | 0 | 0 | 0 | 0 | 0 | 0 | 0 | 0 | 0 | 0 | 0 |
| Daviess | 0 | 0 | 1 | 0 | 0 | 0 | 0 | 0 | 0 | 0 | 0 | 0 | 1 | Parke | 0 | 0 | 0 | 1 | 0 | 0 | 0 | 1 | 1 | 0 | 0 | 0 | 3 |
| Dearborn | 0 | 0 | 6 | 4 | 4 | 0 | 1 | 2 | 2 | 0 | 0 | 0 | 19 | Perry | 0 | 0 | 0 | 0 | 0 | 0 | 0 | 0 | 0 | 0 | 0 | 0 | 0 |
| Decatur | 0 | 0 | 3 | 3 | 3 | 0 | 0 | 0 | 0 | 0 | 1 | 0 | 10 | Pike | 0 | 0 | 0 | 0 | 1 | 0 | 0 | 0 | 0 | 0 | 0 | 0 | 1 |
| DeKalb | 0 | 0 | 2 | 1 | 0 | 0 | 0 | 0 | 0 | 4 | 0 | 0 | 7 | Porter | 0 | 0 | 2 | 1 | 0 | 0 | 0 | 0 | 1 | 1 | 0 | 0 | 5 |
| Delaware | 0 | 0 | 2 | 4 | 1 | 0 | 0 | 1 | 2 | 4 | 2 | 0 | 16 | Posey | 0 | 0 | 0 | 1 | 1 | 0 | 0 | 1 | 0 | 1 | 0 | 0 | 4 |
| Dubois | 0 | 0 | 0 | 1 | 0 | 1 | 0 | 0 | 0 | 0 | 0 | 0 | 2 | Pulaski | 0 | 0 | 0 | 0 | 0 | 0 | 0 | 0 | 0 | 0 | 0 | 0 | 0 |
| Elkhart | 0 | 0 | 10 | 5 | 15 | 0 | 0 | 0 | 3 | 9 | 2 | 0 | 44 | Putnam | 0 | 0 | 1 | 1 | 4 | 0 | 0 | 1 | 0 | 0 | 1 | 0 | 8 |
| Fayette | 0 | 1 | 2 | 1 | 2 | 0 | 0 | 0 | 4 | 3 | 0 | 0 | 13 | Randolph | 0 | 0 | 1 | 0 | 0 | 0 | 0 | 0 | 1 | 0 | 0 | 0 | 2 |
| Floyd | 0 | 0 | 1 | 1 | 0 | 0 | 0 | 0 | 1 | 1 | 0 | 0 | 4 | Ripley | 0 | 0 | 0 | 2 | 2 | 0 | 0 | 0 | 0 | 0 | 0 | 0 | 4 |
| Fountain | 0 | 0 | 0 | 0 | 0 | 0 | 0 | 0 | 1 | 1 | 0 | 0 | 2 | Rush | 0 | 0 | 0 | 1 | 0 | 0 | 0 | 0 | 0 | 0 | 1 | 0 | 2 |
| Franklin | 0 | 0 | 0 | 0 | 3 | 0 | 0 | 0 | 0 | 1 | 0 | 0 | 4 | St. Joseph | 1 | 2 | 5 | 0 | 2 | 2 | 2 | 0 | 3 | 9 | 1 | 0 | 27 |
| Fulton | 0 | 0 | 0 | 0 | 0 | 0 | 0 | 0 | 0 | 2 | 0 | 0 | 2 | Scott | 0 | 0 | 0 | 1 | 3 | 0 | 0 | 0 | 1 | 2 | 1 | 0 | 8 |
| Gibson | 0 | 0 | 2 | 0 | 0 | 0 | 0 | 0 | 0 | 0 | 0 | 0 | 2 | Shelby | 0 | 0 | 2 | 0 | 2 | 0 | 0 | 0 | 3 | 2 | 2 | 0 | 11 |
| Grant | 0 | 2 | 1 | 1 | 7 | 0 | 1 | 0 | 1 | 3 | 0 | 0 | 16 | Spencer | 0 | 0 | 0 | 0 | 2 | 0 | 0 | 0 | 0 | 0 | 0 | 0 | 2 |
| Greene | 0 | 0 | 0 | 0 | 0 | 1 | 0 | 0 | 0 | 0 | 0 | 0 | 1 | Starke | 0 | 0 | 0 | 1 | 0 | 0 | 0 | 0 | 0 | 0 | 0 | 0 | 1 |
| Hamilton | 1 | 0 | 3 | 4 | 9 | 0 | 0 | 1 | 0 | 1 | 0 | 0 | 19 | Steuben | 0 | 0 | 0 | 1 | 0 | 0 | 0 | 0 | 1 | 0 | 1 | 0 | 3 |
| Hancock | 1 | 1 | 0 | 0 | 1 | 0 | 0 | 0 | 0 | 3 | 0 | 0 | 6 | Sullivan | 0 | 0 | 0 | 0 | 0 | 0 | 0 | 0 | 0 | 0 | 0 | 0 | 0 |
| Harrison | 0 | 0 | 1 | 0 | 2 | 0 | 0 | 1 | 0 | 0 | 0 | 0 | 4 | Switzerland | 0 | 0 | 1 | 0 | 0 | 0 | 0 | 1 | 0 | 0 | 0 | 0 | 2 |
| Hendricks | 0 | 0 | 1 | 1 | 3 | 0 | 1 | 0 | 1 | 2 | 0 | 0 | 9 | Tippecanoe | 0 | 0 | 4 | 8 | 5 | 0 | 0 | 4 | 1 | 5 | 2 | 1 | 30 |
| Henry | 0 | 0 | 2 | 0 | 0 | 0 | 0 | 0 | 2 | 3 | 2 | 0 | 9 | Tipton | 0 | 0 | 0 | 0 | 0 | 0 | 0 | 0 | 0 | 0 | 0 | 0 | 0 |
| Howard | 0 | 1 | 1 | 2 | 4 | Ő | 2 | 0 | 1 | 0 | 0 | õ | 11 | Union | 0 | 0 | 2 | 0 | 0 | 0 | Ő | 0 | 1 | 0 | 0 | 0 | 3 |
| Huntington | 0 | 0 | 0 | 2 | 3 | Ő | 0 | 1 | 2 | 1 | 2 | 0 | 11 | Vanderburgh | 0 | 1 | 2 | 4 | 3 | 1 | Ő | 4 | 4 | 10 | 1 | 0 | 30 |
| Jackson | Ő | 0 | 2 | 1 | 0 | Ő | 0 | 0 | 1 | 0 | 0 | Ő | 4 | Vermillion | 0 | 0 | 2 | 2 | 1 | 0 | 0 | 0 | 0 | 0 | 1 | 0 | 6 |
| Jasper | 0 | ő | 0 | 1 | 2 | 0 | 0 | ő | 0 | 1 | 0 | 0 | 4 | Vigo | 0 | 0 | 1 | 1 | 3 | 1 | 0 | 0 | 3 | 0 | 1 | 0 | 10 |
| Jay | 0 | 0 | 5 | 2 | 1 | 0 | 0 | 0 | 0 | 2 | 0 | 0 | 10 | Wabash | 0 | 0 | 0 | 1 | 6 | 0 | 0 | 0 | 0 | 3 | 0 | 0 | 10 |
| Jefferson | 0 | 0 | 1 | 3 | 1 | 0 | 1 | 1 | 1 | 2 | 0 | 0 | 10 | Wabash Warren | 0 | 0 | 0 | 0 | 0 | 0 | 0 | 0 | 0 | 0 | 0 | 0 | 0 |
| Jennings | 0 | 0 | 0 | 1 | 5 | 0 | 0 | 0 | 0 | 0 | 1 | 0 | 7 | Warrick | 0 | 0 | 0 | 1 | 0 | 0 | 1 | 0 | 0 | 0 | 0 | 0 | 2 |
| | | | 2 | 3 | | 0 | 0 | 1 | 3 | 0 | 2 | 0 | | | 0 | | 2 | 0 | - | | 0 | 0 | 1 | 0 | 0 | | |
| Johnson | 0 | 0 | | | 6 | - | | 1 | | | 2 | | 17 | Washington | | 0 | | | 1 | 0 | | | 1 | 7 | 1 | 0 | 4 |
| Knox | 0 | 0 | 0 | 0 | 1 | 0 | 0 | 0 | 0 | 0 | | 0 | 1 | Wayne | 1 | 1 | 3 | 0 | 0 | 1 | 0 | 0 | 1 | / | 1 | 0 | 15 |
| Kosciusko | 0 | 0 | 0 | 0 | 0 | 0 | 0 | 0 | 0 | 1 | 0 | 0 | 1 | Wells | 0 | 0 | 2 | 1 | 1 | 0 | 0 | 0 | 1 | 1 | 1 | 0 | 7 |
| LaGrange | 0 | 0 | 2 | 0 | 0 | 0 | 1 | 0 | 1 | 0 | 0 | 0 | 4 | White | 0 | 0 | 2 | 0 | 0 | 1 | 0 | 0 | 0 | 0 | 0 | 0 | 3 |
| Lake | 0 | 0 | 3 | 2 | 1 | 0 | 0 | 0 | 2 | 2 | 0 | 0 | 10 | Whitley | 0 | 0 | 1 | 0 | 0 | 0 | 0 | 1 | 0 | 3 | 0 | 0 | 5 |
| LaPorte | 0 | 0 | 0 | 5 | 0 | 0 | 0 | 0 | 2 | 3 | 0 | 0 | 10 | Unknown | 0 | 0 | 0 | 0 | 0 | 0 | 0 | 0 | 0 | 0 | 0 | 9 | 9 |
| Lawrence | 0 | 0 | 0 | 0 | 1 | 0 | 0 | 1 | 0 | 3 | 1 | 0 | 6 | Totals | 9 | 16 | 136 | 113 | 148 | 12 | 13 | 45 | 81 | 163 | 48 | 10 | 794 |

Data based on Most Serious Offense and includes only New- and Recommitments.

Parole violators are not included.

*"Other" may include missing, habitual offense, contempt of court, or misdemeanor.

**"Unknown" represents offenders who were sentenced to DOC, but County of Commitment data was unavailable.

Source: Prsadm7.pgm

Indiana Department of Correction Table 7

Release Type by County of Commitment - Adult Offenders

February 2016

| CanaxPartalPartalCanayPartalDista | Release Type | | | | | | | Release Type | | | | | | | | |
|---|--------------|--------|-----------|------------|-----|-------|--|--------------|--------|-----------|------------|-----|-------|--|--|--|
| Allen 39 19 5 78 Marion 12 62 23 12 Bardbolnow 7 0 0 2 3 12 Marian 4 2 0 0 8 Bardbolnow 7 0 0 0 6 Marian 5 0 1 0 6 Bhone 7 1 0 0 8 Monored 14 5 2 1 1 Carval 1 1 0 1 Monored 1 0 0 1 0 Carval 1 1 0 1 3 Morean 1 2 0 0 1 Clarval 1 1 0 1 3 Protein 1 2 0 2 1 Clarval 1 1 0 3 Protein 1 2 1 1 1 1 1 </th <th>County</th> <th>Parole</th> <th>Probation</th> <th>Discharged</th> <th>СТР</th> <th>Total</th> <th></th> <th>County</th> <th>Parole</th> <th>Probation</th> <th>Discharged</th> <th>СТР</th> <th>Total</th> | County | Parole | Probation | Discharged | СТР | Total | | County | Parole | Probation | Discharged | СТР | Total | | | |
| Barbanow702312Marball421118Benca000000000000Boon71008Morno14521012Boon10008Morno145211210Carol20015Morgan7310111011Carol1080Newton10001110111011111110111 | Adams | 4 | 1 | 0 | 2 | 7 | | Madison | 16 | 13 | 4 | 15 | 48 | | | |
| Backford 4 1 1 0 6 Marin 2 0 1 0 2 Bone 7 1 0 0 8 Mono 14 5 2 1 22 Bron 1 0 0 1 Morgan 7 3 1 0 1 Carroll 2 2 0 1 5 Morgan 7 3 1 0 1 Carroll 2 0 1 3 Morgan 7 2 0 1 1 Clarvi 1 0 0 3 3 Morson 1 0 0 1 Clarvi 1 0 0 3 Proces 4 1 0 0 1 Clarvi 1 1 0 3 Proces 4 1 0 0 Clarvind 1 1 0 <th< td=""><td>Allen</td><td>39</td><td>19</td><td>5</td><td>15</td><td>78</td><td></td><td>Marion</td><td>122</td><td>62</td><td>23</td><td>18</td><td>225</td></th<> | Allen | 39 | 19 | 5 | 15 | 78 | | Marion | 122 | 62 | 23 | 18 | 225 | | | |
| Blackford 4 1 1 0 6 Mamin 5 0 1 0 6 Brown 1 0 0 8 Monroe 1 5 2 1 2 Brown 1 0 0 1 5 Morgan 7 2 0 1 1 0 0 1 Carol 2 0 0 3 0 Newton 1 0 0 1 0 1 Clink 1 2 0 3 11 0 0 0 0 0 0 1 0 0 1 0 0 1 0 0 1 0 0 1 1 0 0 1 1 0 0 0 1 1 0 0 0 1 1 0 1 0 0 0 1 1 0 1 1 </td <td>Bartholomew</td> <td>7</td> <td>0</td> <td>2</td> <td>3</td> <td>12</td> <td></td> <td>Marshall</td> <td>4</td> <td>2</td> <td>1</td> <td>1</td> <td>8</td> | Bartholomew | 7 | 0 | 2 | 3 | 12 | | Marshall | 4 | 2 | 1 | 1 | 8 | | | |
| Boom71008Morare1452122Brown1001Morare14520110Carroll22015Morare100110Cars11003Noble0001012Clay10113Okio000101Clay101010reer12014Davies11013Parke21014Davies141012Parke210144Davies1102Parke2102332073320321033 <td>Benton</td> <td>0</td> <td>0</td> <td>0</td> <td>0</td> <td>0</td> <td></td> <td>Martin</td> <td>2</td> <td>0</td> <td>0</td> <td>0</td> <td>2</td> | Benton | 0 | 0 | 0 | 0 | 0 | | Martin | 2 | 0 | 0 | 0 | 2 | | | |
| Brown10001Morgomery7310101Carroll22015Morgan72011010Carroll12003Noble561012012Chak1200311Orange000 | Blackford | 4 | 1 | 1 | 0 | 6 | | Miami | 5 | 0 | 1 | 0 | 6 | | | |
| Carroll22015Mogan720110Cass110810Newton1000112Clay10113Nobic561012Clay10113Ohio001012Clay1011100120014Dearborn14122028Perry2320214Dearborn14122028Perry232023Dekare750214Posey410493Delavare750214Posey4101116Parakin19164645Puram422033Elbart19164645Puram422033Faynet32007Right1311111Forminin2002SSociet51111333Faynet35008Saret2 <td>Boone</td> <td>7</td> <td>1</td> <td>0</td> <td>0</td> <td>8</td> <td></td> <td>Monroe</td> <td>14</td> <td>5</td> <td>2</td> <td>1</td> <td>22</td> | Boone | 7 | 1 | 0 | 0 | 8 | | Monroe | 14 | 5 | 2 | 1 | 22 | | | |
| Cass110810Nervon100011Clay12003Noble561012Clay10113Noble000012Clinton350311Orange000000Cawford0110013Parke21014Daviess11012Perry23207Decator20327Pike1103203Declave750214Porter6110333< | Brown | 1 | 0 | 0 | 0 | 1 | | Montgomery | 7 | 3 | 1 | 0 | 11 | | | |
| Clark12003Noble561012Clarton30001010101Clarton350311Orange000001Davies110013Parke21014Davies110327Prike23207Decatur20327Prike11008Dekabon1110214Posey41049Dekawre750214Posey41001161Dabois111007Ripley4101116Fuyette32007Ripley4101116Funtin20002Rush20013Fundin14003Scott5110013Fundin11003Scott511000111100011110000 | Carroll | 2 | 2 | 0 | 1 | 5 | | Morgan | 7 | 2 | 0 | 1 | 10 | | | |
| Clay10113Ohio00101Clinon350311Orange00000Cawford01001Owen12014Daviess110028Parke21014Decator20327Pike11002Decator750214Posey41049Delawer750214Posey41023Delawer750214Posey41023Bubis11103Pulaski01014Floyd52007Ripley4101116Floyd52007Ripley4101116Floyd52007Ripley4101113Floyd52005St.Joseph18132538Floyd11003Scott5100012Ginnt12332 <td>Cass</td> <td>1</td> <td>1</td> <td>0</td> <td>8</td> <td>10</td> <td></td> <td>Newton</td> <td>1</td> <td>0</td> <td>0</td> <td>0</td> <td>1</td> | Cass | 1 | 1 | 0 | 8 | 10 | | Newton | 1 | 0 | 0 | 0 | 1 | | | |
| Clim Clim Ord Cravford 3 5 0 3 11 Orage Orage 0 0 0 0 0 Cravford 0 1 0 0 1 0 0 1 0 0 1 4 Davies 1 1 0 0 28 Perry 2 3 22 0 7 Decatar 2 0 3 2 7 Pike 1 1 0 2 1 Dekab 1 0 0 2 14 Porter 6 11 0 4 9 Dalokis 1 1 1 0 3 Potasi 0 1 0 3 Elkhart 19 16 4 6 45 Putnam 4 2 2 0 3 Fayette 3 2 0 0 7 Ripley 4 10 1 1 4 Poytet 5 2 0 0 7 Ripley 4 10 1 1 4 Poytet 3 2 0 0 7 Ripley 4 10 1 1 3 Fayette 3 2 0 0 2 Rush 2 1 1 0 1 3 Fayette 3 3 2 0 0 3 Scott 5 1 1 0 3 3 Faustin 1 0 <td< td=""><td>Clark</td><td>1</td><td>2</td><td>0</td><td>0</td><td>3</td><td></td><td>Noble</td><td>5</td><td>6</td><td>1</td><td>0</td><td>12</td></td<> | Clark | 1 | 2 | 0 | 0 | 3 | | Noble | 5 | 6 | 1 | 0 | 12 | | | |
| Crawford01001Owen12014Darborn1412013Parke21014Dearborn14122028Perry232022Dectaur20012Porter611002Dekabe750214Posey41049Dubois11103Pulakin01023Elkhart19164645Putnam42208Fayette32007Ripey4101116Fourtain14005St Joseph18132538Futor21003Scott511107Gibson0022Spencer010022Grant1233220Spencer01002Hamilon1005Sullivand000001Grean1233220Spencer010000Hardock1< | Clay | 1 | 0 | 1 | 1 | 3 | | Ohio | 0 | 0 | 1 | 0 | 1 | | | |
| Daviess11013Parke21014Decator2028Pery23207Decator20012Prike11002Dekabb10012Porter61103Delavare750214Posey41023Eikhart19164645Putaski01144Fayette32007Randolph21044Fayette32007Randolph20013Faukin14005St. Joseph1813253Faukin14003Scott51107Gibson00022Shelby105712Grant1233220Spencer010002Hamiton15511107Switzehan320002Hamiton1233200000000Hamiton12 <td>Clinton</td> <td>3</td> <td>5</td> <td>0</td> <td>3</td> <td>11</td> <td></td> <td>Orange</td> <td>0</td> <td>0</td> <td>0</td> <td>0</td> <td>0</td> | Clinton | 3 | 5 | 0 | 3 | 11 | | Orange | 0 | 0 | 0 | 0 | 0 | | | |
| Dearborn14122028Perry23207Dectatur20327Pick11002Dekab100214Porter611049Dubois11103Pulaxi01049Dubois11103Pulaxi01023Elkhart19164645Putanan42208Fayette32007Rindolph21014Fourtain2007Rindolph21014Fourtain20005St. Joseph18132538Funkin14005St. Joseph18132538Futon21003Scott511001Grant1233220Spencer01002Hamilon15511031Steuben320000Hamilon15511115Tippecanoe42223311Hamilo | Crawford | 0 | 1 | 0 | 0 | 1 | | Owen | 1 | 2 | 0 | 1 | 4 | | | |
| Decaur20327 \overrightarrow{Phe} 11002Dekab10012 \overrightarrow{Prorr} 61103Delaware75022 \overrightarrow{Prorr} 611049Dubois11103 $\overrightarrow{Pulaski}$ 01023Elkhart19164645 \overrightarrow{Putam} 42208Fayette32007 \overrightarrow{Rupley} 4101116Fouttin20002 \overrightarrow{Rush} 200116Funktin14002 \overrightarrow{Rush} 200116Funktin1002 \overrightarrow{Rush} 200116Funktin1002 \overrightarrow{Rush} 20013Funktin1003Scott511071Gibson00022Shelby105712Grant12332005Sulface20002Hancock233003Steaze2000000< | Daviess | 1 | 1 | 0 | 1 | 3 | | Parke | 2 | 1 | 0 | 1 | 4 | | | |
| Decaur20327Fike11002DeKab10012Pore61108Delavare750214Posey410023Bubois11103Pulaski01023Eikhart19164645Putan42208Fayette32007Rindolph2101116Foutain20002Randolph211078Fanklin14002Rundolph211078Funklin14002Rundolph21107Gibson00022Stuben320012Grant1233220Stuben320012Grant123333320010010Grant123333333000000000Hancok1121115 | Dearborn | 14 | 12 | 2 | 0 | 28 | | Perry | 2 | 3 | 2 | 0 | 7 | | | |
| Delaware750214Posey41049Dubois11103Pulaki01023Elhart19164645Purnam42208Fayette32007Rindolph21014Floyd52007Rindolph21014Fountain14005St. Joseph18132538Faukin14005St. Joseph18132338Faukin14003Scott5110723Grant1233220Spencer01002Hancok23008Starke20002Hancok23005Sullivan000000Hancok11001Switzerland0000000000000000000000000000000000000 | Decatur | 2 | 0 | 3 | 2 | 7 | | | 1 | 1 | 0 | 0 | 2 | | | |
| Dubois11103Purski01023Elhart19164645Purnam42208Fayette32049Radolph21014Floyd52007Ripley4101116Fountain20002Rush20013Franklin14005Stott51107Gibson00022Shelby1057123Grant1233220Spencer01002Hamilon1551108Starke20002Harnison01031Steake320000Harnison01001Starke223331Henry12047Tippocano1000000Harnison1022216Vermillion30003311111111111111000< | DeKalb | 1 | 0 | 0 | 1 | 2 | | Porter | 6 | 1 | 1 | 0 | 8 | | | |
| Elkhart19164645Purnam42208Fayette32049Randolph21014Floyd52007Ripley410116Fonklin14002Rush20013Franklin14003Scott51107Gibson00022Shelby1057123Grant1233220Spencer010022Hamilton15511031Stueben32000 <td< td=""><td>Delaware</td><td>7</td><td>5</td><td>0</td><td>2</td><td>14</td><td></td><td>Posey</td><td>4</td><td>1</td><td>0</td><td>4</td><td>9</td></td<> | Delaware | 7 | 5 | 0 | 2 | 14 | | Posey | 4 | 1 | 0 | 4 | 9 | | | |
| Fayette32049Randolph21014Floyd52007Ripley4101116Fountain20002Rush200133Franklin14005St. Joseph18132538Fulton21003Scott51107Gibson00022Shelby1057123Grant1233220Spencer01002Hamilton15511031Stuke20002Handock23005Sulivan00000Handock1001Svizerlad000000Handock1121115Tippecanoe4222331Henry120474Union000000Henry120624Union0000331Henry161119Vaderburgh3175548Jakson <t< td=""><td>Dubois</td><td>1</td><td>1</td><td>1</td><td>0</td><td>3</td><td></td><td>Pulaski</td><td>0</td><td>1</td><td>0</td><td>2</td><td>3</td></t<> | Dubois | 1 | 1 | 1 | 0 | 3 | | Pulaski | 0 | 1 | 0 | 2 | 3 | | | |
| Foyd52007Ripley4101116Fountain20002Rush20013Franklin14005St. Joseph18132538Fulton21003Scott511007Gibson00022Shelby1057123Grant1233220Spencer01001Greene35008Starke20002Hamilton15511031Steuben320000Harrison01001Switzerland0000000Henry12047Tippecanoe4222333100 <td< td=""><td>Elkhart</td><td>19</td><td>16</td><td>4</td><td>6</td><td>45</td><td></td><td>Putnam</td><td>4</td><td>2</td><td>2</td><td>0</td><td>8</td></td<> | Elkhart | 19 | 16 | 4 | 6 | 45 | | Putnam | 4 | 2 | 2 | 0 | 8 | | | |
| Fountain20002Rush20013Franklin14005St. Joseph18132538Fulton21003Scott51107Gibson00022Shelby1057123Grant1233220Spencer01002Hamiton15511031Steuben32002Hamiton15511031Steuben32000Hancok23001Switzerland000000Hanry121115Tippecanoe4222331Henry12047Tipton01001Howard4122624Union00003Jasper10119Vanderburgh3175548Jasper1016Wabash634002Jasper1016Wabash11002002Jasper1< | Fayette | 3 | 2 | 0 | 4 | 9 | | Randolph | 2 | 1 | 0 | 1 | 4 | | | |
| Fountain20002Rush20013Franklin14005St. Joseph18132538Fulton21003Scott51107Gibson00022Shelby1057123Grant1233220Spencer01002Hamilton15511031Steuben32002Hamilton15511031Steuben320000Harcick23001Switzerland0000000Harcick1121115Tippecanoe42223311Henry12047Tippon010000001Howard4122624Union000033 | Floyd | 5 | 2 | 0 | 0 | 7 | | Ripley | 4 | 10 | 1 | 1 | 16 | | | |
| Fulton21003Scott51107Gibson0022Shelby1057123Grant1233220Spencer01001Greene35008Starke20002Hamilton15511031Steuben32005Hancock23005Sullivan000000Harrison01001Switzerland0000000Henry12047Tiptocanoe4222331316000 | Fountain | 2 | 0 | 0 | 0 | 2 | | | 2 | 0 | 0 | 1 | 3 | | | |
| Fulton21003Scott51107Gibson00022Shelby1057123Grant1233220Spencer01001Greene35008Starke20002Hamilton15511031Steuben32005Hancock23005Sullivan000000Harrison01001Switzerland0000000Hendricks112047Tiptocanoe4222331Heny12047Tiptorn0100000Huington1161119Vanderburgh3175548Jackson1022216Vermillion3000001Jay31116Watrick1100000000000000000000000110010 | Franklin | 1 | 4 | 0 | 0 | 5 | | St. Joseph | 18 | 13 | 2 | 5 | 38 | | | |
| Grant 12 3 3 2 20 Spener 0 1 0 0 1 Greene 3 5 0 0 8 Starke 2 0 0 0 2 Hamilton 15 5 11 0 31 Steuben 3 2 0 0 5 Hancock 2 3 0 0 5 Sullivan 0 0 0 0 0 0 Hencock 1 2 1 1 15 Tippcance 4 22 2 3 3 Henry 1 2 0 4 7 Tipton 0 1 0 0 0 0 0 0 1 Howard 4 12 2 6 24 Union 0 0 0 0 0 0 0 0 0 0 0 0 <th< td=""><td>Fulton</td><td>2</td><td>1</td><td>0</td><td>0</td><td>3</td><td></td><td>Scott</td><td>5</td><td>1</td><td>1</td><td>0</td><td>7</td></th<> | Fulton | 2 | 1 | 0 | 0 | 3 | | Scott | 5 | 1 | 1 | 0 | 7 | | | |
| Greene 3 5 0 0 8 Starke 2 0 0 2 Hamilton 15 5 11 0 31 Steuben 3 2 0 0 5 Hancock 2 3 0 0 5 Sullivan 0 | Gibson | 0 | 0 | 0 | 2 | 2 | | Shelby | 10 | 5 | 7 | 1 | 23 | | | |
| Greene35008Starke20002Hamilton15511031Steuben32005Hancock23005Sullivan000000Harrison01001Switzerland000000Henry121115Tippecanoe4222331Henry12047Tipton010000Huntington116119Vanderburgh3175548Jackson1022216Vermillion300000Japer10116Wabash63403131Japar3116Warren0000002Johnson14103027Washington02001611311113210113321101133131311332133313110020 | Grant | 12 | 3 | 3 | 2 | 20 | | Spencer | 0 | 1 | 0 | 0 | 1 | | | |
| Hamilton 15 5 11 0 31 Steuben 3 2 0 0 5 Hancock 2 3 0 0 5 Sullivan 0 0 0 0 0 0 Harrison 0 1 0 0 1 Svitzerland 0 1 1 0 1 1 0 1 1 0 1 1 0 1 1 0 0 0 0 0 0 0 0 0 1 1 0 0 | Greene | 3 | 5 | 0 | 0 | 8 | | | 2 | 0 | 0 | 0 | 2 | | | |
| Harrison01001Switzerland000000Hendricks1121115Tippecanoe4222331Henry12047Tipton01001Howard4122624Union00000Huntington1161119Vanderburgh3175548Jackson1022216Vermillion30003Jasper10113Vigo940821Jay3116Wabash634013Jefferson811010Warren00002Johnson14103027Washington021016Kosc21205Wayne1321016Kosciusko611311Wells24118LaGrange13217White01001Lake16131535Whitley11125Laborte58 <td>Hamilton</td> <td>15</td> <td></td> <td>11</td> <td>0</td> <td>31</td> <td></td> <td>Steuben</td> <td>3</td> <td>2</td> <td>0</td> <td>0</td> <td>5</td> | Hamilton | 15 | | 11 | 0 | 31 | | Steuben | 3 | 2 | 0 | 0 | 5 | | | |
| Hendricks1121115Tippecanoe4222331Henry12047Tipton01001Howard4122624Union00000Huntington1161119Vanderburgh3175548Jackson1022216Vermillion30003Jasper10113Vigo940821Jay31116Wabash634013Jefferson811010Warren00002Johnson14103027Washington0202Kox21205Wayne1321016Kosciusko611311Wells24118LaGrange13217White01001Lake16131535Whitey11125LaPorte580013Unknown00505 | Hancock | 2 | 3 | 0 | 0 | 5 | | Sullivan | 0 | 0 | 0 | 0 | 0 | | | |
| Henry 1 2 0 4 7 Tipton 0 1 0 0 1 Howard 4 12 2 6 24 Union 0 31 7 5 5 48 Jackson 10 2 2 16 Vermillion 3 0 0 0 33 13 13 14 0 13 13 14 10 13 13 14 10 10 10 10 2 10 2 16 11 11 11 10 2 16 11 11 11 11 10 2 11 | Harrison | 0 | 1 | 0 | 0 | 1 | | Switzerland | 0 | 0 | 0 | 0 | 0 | | | |
| How 4 12 2 6 24 Union 0 0 0 0 0 Huntington 11 6 1 1 19 Vanderburgh 31 7 5 5 48 Jackson 10 2 2 2 16 Vermillion 3 0 0 0 3 Jasper 1 0 1 1 3 Vigo 9 4 0 8 21 Jay 3 1 1 6 Wabash 6 3 4 0 13 Jefferson 8 1 1 0 10 Warren 0 0 0 2 Johnson 14 10 3 0 27 Washington 0 2 0 0 2 Kosciusko 6 1 1 3 11 Wells 2 4 1 1 8 LaGrange 1 3 15 35 White 0 1 1 | Hendricks | 11 | 2 | 1 | 1 | 15 | | Tippecanoe | 4 | 22 | 2 | 3 | 31 | | | |
| Huntington 11 6 1 19 Vanderburgh 31 7 5 5 48 Jackson 10 2 2 2 16 Vermillion 3 0 0 0 3 Jasper 1 0 1 1 3 Vigo 9 4 0 8 21 Jay 3 1 1 6 Wabash 6 3 4 0 13 Jefferson 8 1 1 0 10 Warren 0 0 0 2 Johnson 14 10 3 0 27 Washington 0 2 0 6 Knox 2 1 2 0 5 Wayne 13 2 1 0 0 2 Kosciusko 6 1 1 3 11 Wells 2 4 1 1 8 | Henry | 1 | 2 | 0 | 4 | 7 | | Tipton | 0 | 1 | 0 | 0 | 1 | | | |
| Jackson 10 2 2 2 16 Vermillion 3 0 0 0 3 Jasper 1 0 1 1 3 Vigo 9 4 0 8 21 Jay 3 1 1 1 6 Wabash 6 3 4 0 13 Jefferson 8 1 1 0 10 Warren 0 0 0 0 2 Johnson 14 10 3 0 27 Washington 0 2 0 0 2 Knox 2 1 2 0 5 Wayne 13 2 1 0 16 Kosciusko 6 1 1 3 11 Wells 2 4 1 1 8 LaGrange 1 3 15 35 White 0 1 0 0 1 Lake 16 1 3 15 35 Whitey 1 | Howard | 4 | 12 | 2 | 6 | 24 | | Union | 0 | 0 | 0 | 0 | 0 | | | |
| Jasper10113Vigo940821Jay31116Wabash634013Jefferson811010Warren00000Jennings31206Warren11002Johnson14103027Washington02002Knox21205Wayne1321016Kosciusko611311Wells24118LaGrange13217White01001Lake16131535Whitley11125LaPorte580013Unknown00505 | Huntington | 11 | 6 | 1 | 1 | 19 | | Vanderburgh | 31 | 7 | 5 | 5 | 48 | | | |
| Jay 3 1 1 1 6 Wabash 6 3 4 0 13 Jefferson 8 1 1 0 10 Warren 0 0 0 0 0 0 0 Jefferson 8 1 1 0 10 Warren 0 0 0 0 0 2 Johnson 14 10 3 0 27 Washington 0 2 0 0 2 Knox 2 1 2 0 5 Wayne 13 2 1 0 0 2 Kosciusko 6 1 1 3 11 Wells 2 4 1 1 8 LaGrange 1 3 15 35 White 0 1 1 2 5 Lake 16 1 3 15 35 Whitey 1 1 1 2 5 LaPorte 5 8 0 0 | Jackson | 10 | 2 | 2 | 2 | 16 | | Vermillion | 3 | 0 | 0 | 0 | 3 | | | |
| Jefferson 8 1 1 0 10 Warren 0 2 0 5 Warren 0 0 0 0 2 0 2 0 6 Warrick 1 1 0 0 2 0 2 0 2 0 2 0 2 0 2 0 2 0 2 0 2 0 2 0 2 1 0 0 2 1 0 16 1 3 11 3 1 Wells 2 4 1 1 8 1 1 1 1 1 1 1 1 1 1 1 1 1 1 1 1 1 1 1 < | Jasper | 1 | 0 | 1 | 1 | 3 | | Vigo | 9 | 4 | 0 | 8 | 21 | | | |
| Jennings 3 1 2 0 6 Warrick 1 1 0 0 2 Johnson 14 10 3 0 27 Washington 0 2 0 0 2 Knox 2 1 2 0 5 Wayne 13 2 1 0 16 Kosciusko 6 1 1 3 11 Wells 2 4 1 1 8 LaGrange 1 3 2 1 7 White 0 1 0 0 1 Lake 16 1 3 15 35 Whitey 1 1 1 2 5 LaPorte 5 8 0 0 13 Unknown 0 0 5 0 5 | Jay | 3 | 1 | 1 | 1 | 6 | | Wabash | 6 | 3 | 4 | 0 | 13 | | | |
| Johnon 14 10 3 0 27 Washington 0 2 0 0 2 Knox 2 1 2 0 5 Wayne 13 2 1 0 16 Kosciusko 6 1 1 3 11 Wells 2 4 1 1 8 LaGrange 1 3 2 1 7 White 0 1 0 0 1 Lake 16 1 3 15 35 Whitey 1 1 2 5 LaPorte 5 8 0 0 13 Unknown 0 0 5 0 5 | Jefferson | 8 | 1 | 1 | 0 | 10 | | Warren | 0 | 0 | 0 | 0 | 0 | | | |
| Knox 2 1 2 0 5 Wayne 13 2 1 0 16 Kosciusko 6 1 1 3 11 Wells 2 4 1 1 8 LaGrange 1 3 2 1 7 White 0 1 0 0 1 Lake 16 1 3 15 35 Whitley 1 1 1 2 5 LaPorte 5 8 0 0 13 Unknown 0 0 5 0 5 | Jennings | 3 | 1 | 2 | 0 | 6 | | Warrick | 1 | 1 | 0 | 0 | 2 | | | |
| Kosciusko 6 1 1 3 11 Wells 2 4 1 1 8 LaGrange 1 3 2 1 7 White 0 1 0 0 1 Lake 16 1 3 15 35 Whitey 1 1 1 2 5 LaPorte 5 8 0 0 13 Unknown 0 0 5 0 5 | Johnson | 14 | 10 | 3 | 0 | 27 | | Washington | 0 | 2 | 0 | 0 | 2 | | | |
| Kosciusko 6 1 1 3 11 Wells 2 4 1 1 8 LaGrange 1 3 2 1 7 White 0 1 0 0 1 Lake 16 1 3 15 35 Whitey 1 1 1 2 5 LaPorte 5 8 0 0 13 Unknown 0 0 5 0 5 | Knox | 2 | 1 | 2 | 0 | 5 | | Wayne | 13 | 2 | 1 | 0 | 16 | | | |
| Lake 16 1 3 15 35 Whitley 1 1 1 2 5 LaPorte 5 8 0 0 13 Unknown 0 0 5 0 5 | Kosciusko | 6 | 1 | 1 | 3 | | | | | 4 | 1 | 1 | | | | |
| Lake 16 1 3 15 35 Whitley 1 1 1 2 5 LaPorte 5 8 0 0 13 Unknown 0 0 5 0 5 | LaGrange | 1 | 3 | 2 | 1 | 7 | | White | 0 | 1 | 0 | 0 | 1 | | | |
| LaPorte 5 8 0 0 13 Unknown 0 0 5 0 5 | - | | | | | | | | | | 1 | | | | | |
| | | | 8 | | 0 | | | | | 0 | 5 | 0 | 5 | | | |
| | Lawrence | | | 1 | 1 | | | Totals | | 333 | 125 | 161 | 1198 | | | |

This data excludes Temporary Moves, Safekeepers, Predispositions, Escapes, Deaths, releases from CTP and releases from Out of State Parole.

*"Unknown" represents offenders who were sentenced to DOC, but County of Commitment data was unavailable.

Source: prisrel7.pgm

Indiana Department of Correction Table 8 The Number of Department of Correction Offenders Held in County Jails*

March 01, 2016

Pulaski**

Putnam**

Randolph

St. Joseph

Shelby Spencer**

Washington

Switzerland

Tippecanoe Tipton

Vanderburgh

Vermillion

| <u>County</u> | Adult Male | Adult Female | County | Adult Male | Adult Female | County |
|---------------|---------------|-----------------|------------|---------------|-----------------|-----------|
| Adams | 1 | 0 | Hendricks | 9 | <u>1</u> | Pike |
| Allen | 21 | 1 | Henry** | 0 | 0 | Porter |
| Bartholomew | 1 | 0 | Howard | 16 | 2 | Posey |
| Benton | 3 | 0 | Huntington | 4 | 1 | Pulaski* |
| Blackford** | 2 | 0 | Jackson | 6 | 0 | Putnam* |
| Boone | 1 | 0 | Jasper | 1 | 0 | Randolpl |
| Brown | 2 | 0 | Jay | 1 | 0 | Ripley |
| Carroll | 6 | 0 | Jefferson | 8 | 0 | Rush |
| Cass | 2 | 2 | Jennings | 6 | 3 | St. Josep |
| Clark | 2 | 0 | Johnson | 8 | 2 | Scott |
| Clay | 16 | 0 | Knox** | 0 | 0 | Shelby |
| Clinton | 2 | 1 | Kosciusko | 9 | 0 | Spencer* |
| Crawford** | 1 | 0 | LaGrange | 5 | 0 | Starke |
| Daviess | 1 | 0 | Lake | 11 | 0 | Steuben |
| Dearborn | 5 | 1 | LaPorte | 14 | 1 | Sullivan |
| Decatur | 0 | 0 | Lawrence | 3 | 0 | Switzerla |
| DeKalb | 1 | 0 | Madison | 8 | 1 | Tippecan |
| Delaware | 3 | 1 | Marion | 39 | 5 | Tipton |
| Dubois | 0 | 1 | Marshall | 0 | 1 | Union |
| Elkhart | 18 | 3 | Martin | 0 | 0 | Vanderb |
| Fayette | 0 | 4 | Miami | 2 | 0 | Vermillie |
| Floyd | 0 | 0 | Monroe | 3 | 0 | Vigo |
| Fountain | 0 | 0 | Montgomery | 13 | 0 | Wabash |
| Franklin | 0 | 0 | Morgan | 3 | 3 | Warren |
| Fulton | 8 | 0 | Newton | 1 | 0 | Warrick |
| Gibson | 0 | 0 | Noble | 1 | 0 | Washing |
| Grant | 8 | 1 | Ohio | 0 | 0 | Wayne |
| Greene | 2 | 0 | Orange** | 1 | 0 | Wells** |
| Hamilton | 0 | 0 | Owen | 1 | 0 | White |
| Hancock | 1 | 1 | Parke | 2 | 0 | Whitley |
| Harrison** | 4 | 0 | Perry | 3 | 0 | Total |

| Adult <u>Male</u> | Adult Famala |
|----------------------|-----------------|
| | <u>Female</u> |
| 0 | 0 |
| 9 | 1 |
| 2 | 0 |
| 1 | 0 |
| 13 | 2 |
| 0 | 1 |
| 3 | 0 |
| 0 | 0 |
| 26 | 7 |
| 4 | 2 |
| 4 | 0 |
| 2 | 0 |
| 5 | 0 |
| 2 | 0 |
| 4 | 0 |
| 5 | 0 |
| 7 | 3 |
| 0 | 0 |
| 0 | 0 |
| 28 | 3 |
| 2 | 0 |
| 18 | 0 |
| 7 | 0 |
| 16 | 1 |
| 0 | 0 |
| 3 | 0 |
| 15 | 2 |
| 3 | 3 |
| 9 | 1 |
| 0 | 0 |
| | |
| 477 | 62 |

* Data is based on known frequencies reported by the counties, some county data may be missing ** County Jail Substance Abuse Programs

Source: Offender Movement

Indiana Department of Correction Table 9 Community Transition Program Average Daily Populations

| <u>Month</u> January | <u>2012</u> 483 | <u>2013</u> 493 | <u>2014</u> 521 | <u>2015</u> 457 | <u>2016</u> 518 |
|-------------------------|--------------------|---------------------------|--------------------|--------------------|--------------------|
| February | 474 | 475 | 511 | 442 | 480 |
| March | 483 | 511 | 492 | 468 | |
| April | 586 | 510 | 470 | 529 | |
| May | 514 | 509 | 496 | 549 | |
| June | 506 | 522 | 504 | 539 | |
| July | 520 | 533 | 494 | 539 | |
| August | 511 | 495 | 475 | 559 | |
| September | 502 | 513 | 479 | 538 | |
| October | 501 | 527 | 484 | 564 | |
| November | 498 | 558 | 482 | 528 | |
| December | <u>492</u> | <u>544</u> | <u>475</u> | <u>522</u> | |
| YEARLY AVERAGE | 506 | 516 | 490 | 519 | 499 |

Source: CTP Database and OIS Warmbody

Indiana Department Of Correction Table 10 Community Transition Program January 2016 Release Information (Felony Level A-D)

| | mber of offenders eligible to be re | eleased during January 2016 = | 486 |
|----------|--|--|-----|
| | Felony A and B total = | 283 | |
| | Felony C total = | 135 | |
| | Felony D total $=$ | 65 | |
| | Murder = | 3 | |
| | | | |
| Total nu | mber of offenders transitioned to | | 152 |
| | By default (lack of response from | judge) | |
| | Felony A or B $=$ | 0 | |
| | Felony C $=$ | 18 | |
| | Felony D $=$ | 12 | |
| | By approval by court order from j | udge | |
| | Felony A or B $=$ | 85 | |
| | Felony C $=$ | 23 | |
| | Felony D $=$ | 11 | |
| | Murder = | 3 | |
| Total n | umber of offenders transitioned t refusal (court ordered denial | o counties then returned to DOC due to l upon receipt of offender) = | 0 |
| | | | |
| Total nu | mber of court ordered denials = | | 237 |
| Total nu | mber of court ordered denials = Felony A or B = | 126 | 237 |
| Total nu | | 126 76 | 237 |
| Total nu | Felony A or B $=$ | | 237 |
| Total nu | Felony A or B = Felony C = | 76 | 237 |
| | Felony A or B = Felony C = Felony D = Murder = | 76 35 | 237 |
| Tota | Felony A or B = Felony C = Felony D = Murder = I number of Felony A or B, or Ma from judge) = mber of offenders who became in to CTP commencement date (re Release Date, change in warram | 76 35 0 | 51 |
| Tota | Felony A or B = Felony C = Felony D = Murder = Il number of Felony A or B, or Ma from judge) = mber of offenders who became in to CTP commencement date (re Release Date, change in warrant other miscellaneous) = | 76 35 0 urder denials by default (no response eligible after eligibility determined but prior asons include change in Earliest Possible t status, released to probation or to parole, | |
| Tota | <pre>Felony A or B = Felony C = Felony D = Murder = I number of Felony A or B, or Ma from judge) = mber of offenders who became in to CTP commencement date (re Release Date, change in warran other miscellaneous) = Felony A or B =</pre> | 76 35 0 urder denials by default (no response eligible after eligibility determined but prior asons include change in Earliest Possible t status, released to probation or to parole, 22 | 51 |
| Tota | <pre>Felony A or B = Felony C = Felony D = Murder = In number of Felony A or B, or Ma from judge) = mber of offenders who became in to CTP commencement date (re Release Date, change in warran other miscellaneous) = Felony A or B = Felony C =</pre> | 76 35 0 urder denials by default (no response eligible after eligibility determined but prior asons include change in Earliest Possible t status, released to probation or to parole, 22 18 | 51 |
| Tota | <pre>Felony A or B = Felony C = Felony D = Murder = Murder = Murder of Felony A or B, or Ma from judge) = mber of offenders who became in to CTP commencement date (re Release Date, change in warran other miscellaneous) = Felony A or B = Felony C = Felony D =</pre> | 76 35 0 urder denials by default (no response eligible after eligibility determined but prior asons include change in Earliest Possible t status, released to probation or to parole, 22 18 7 | 51 |
| Tota | <pre>Felony A or B = Felony C = Felony D = Murder = In number of Felony A or B, or Ma from judge) = mber of offenders who became in to CTP commencement date (re Release Date, change in warran other miscellaneous) = Felony A or B = Felony C =</pre> | 76 35 0 urder denials by default (no response eligible after eligibility determined but prior asons include change in Earliest Possible t status, released to probation or to parole, 22 18 | 51 |

Indiana Department Of Correction Table 10 Community Transition Program January 2016 Release Information (Felony Level 1-6)

| Total number of offenders engine to be rele | eased during January 2016 = | 48 |
|--|--|---------|
| Felony 1 and 2 total = | 0 | |
| Felony 3 and 4 total $=$ | 7 | |
| Felony 5 and 6 total $=$ | 41 | |
| | | |
| | | 0 |
| Total number of offenders transitioned to co | | 8 |
| By default (lack of response from ju | | |
| Felony 1 and 2 total | 0 | |
| Felony 3 and 4 total | 0 | |
| Felony 5 and 6 total | 0 | |
| By approval by court order from jud | | |
| Felony 1 and 2 total | 0 | |
| Felony 3 and 4 total | 0 | |
| Felony 5 and 6 total | 8 | |
| Total number of offenders transitioned to refusal (court ordered denial u | | 0 |
| Total number of court ordered denials = | (pon receipt of oriender) = | 0 29 |
| | 0 | |
| Total number of court ordered denials = | | |
| Total number of court ordered denials = Felony 1 and 2 total = | 0 | |
| Total number of court ordered denials = Felony 1 and 2 total = Felony 3 and 4 total = | 0 3 | |
| Total number of court ordered denials = Felony 1 and 2 total = Felony 3 and 4 total = | 0 3 26 | |
| Total number of court ordered denials = Felony 1 and 2 total = Felony 3 and 4 total = Felony 5 and 6 total = | 0 3 26 | |
| Total number of court ordered denials = Felony 1 and 2 total = Felony 3 and 4 total = Felony 5 and 6 total = Total number of Felony 1 or 2, or Murc from judge) = Total number of offenders who became inelit to CTP commencement date (reas | 0 3 26 der denials by default (no response igible after eligibility determined but prior ons include change in Earliest Possible | 29 |
| Total number of court ordered denials = Felony 1 and 2 total = Felony 3 and 4 total = Felony 5 and 6 total = Total number of Felony 1 or 2, or Murcu from judge) = Total number of offenders who became inelia to CTP commencement date (reasons Release Date, change in warrant source of the second s | 0 3 26 der denials by default (no response igible after eligibility determined but prior | 29 |
| Total number of court ordered denials = Felony 1 and 2 total = Felony 3 and 4 total = Felony 5 and 6 total = Total number of Felony 1 or 2, or Murc from judge) = Total number of offenders who became inelit to CTP commencement date (rease Release Date, change in warrant so other miscellaneous) = | 0 3 26 der denials by default (no response igible after eligibility determined but prior ons include change in Earliest Possible itatus, released to probation or to parole, | 29 |
| Total number of court ordered denials = Felony 1 and 2 total = Felony 3 and 4 total = Felony 5 and 6 total = Total number of Felony 1 or 2, or Murc from judge) = Total number of offenders who became inelia to CTP commencement date (rease Release Date, change in warrant so other miscellaneous) = Felony 1 and 2 total = | 0 3 26 der denials by default (no response igible after eligibility determined but prior ons include change in Earliest Possible tatus, released to probation or to parole, 0 | 29 |
| Total number of court ordered denials = Felony 1 and 2 total = Felony 3 and 4 total = Felony 5 and 6 total = Total number of Felony 1 or 2, or Murc from judge) = Total number of offenders who became inelit to CTP commencement date (rease Release Date, change in warrant so other miscellaneous) = | 0 3 26 der denials by default (no response igible after eligibility determined but prior ons include change in Earliest Possible itatus, released to probation or to parole, | 29 |

Indiana Department of Correction Table 11 Total Number of Felony Offenses Committed to the Indiana Department of Correction

February 2016

This Calendar

| | | | Feb-16 | | This Cale Year | |
|----------------------------|---|---|--------|------|-------------------|--------------|
| | | | S | EX | SEX | |
| Felony Level | Primary Offense | Secondary Offense | F | М | F | N |
| Murder | Murder (35-42-1-1) | | 1 | 9 | 2 | 1 |
| Murder Total | | | 1 | 9 | 2 | 1 |
| | | | Fe | b-16 | This Ca Ye | alend ear |
| | | | S | EX | SI | EX |
| Felony Level | Primary Offense | Secondary Offense | F | М | F | l |
| | Child Molesting (35-42-4-3) | | - | 4 | - | |
| | Dealing Cocaine or Narcotic Drug (35-48-4-1) | | 2 | 5 | 3 | |
| | Dealing Methamphetamine (35-48-4-1.1) | | - | 2 | 1 | |
| | Dealing Sched I, II, or III Cntrld Sub (35-48-4-2) Possession of Cocaine or Narcotic Drug (35-48-4-6) Bobbowy (25-42-5-1) | | - | - | 1 | |
| | | | 1 | - | 1 | |
| | Robbery (35-42-5-1) | | - | 1 | - | |
| Felony Total | | | 3 | 12 | 6 | |
| | | | Fe | b-16 | This Ca | alend ear |
| | | | S | EX | | EX |
| Felony Level | Primary Offense | Secondary Offense | F | M | F |] |
| B Felony | Aggravated Battery (35-42-2-1.5) | ~~~~~~~~~~~~~~~~~~~~~~~~~~~~~~~~~~~~~~~ | 1 | 5 | 1 | |
| e e | Arson (35-43-1-1) | | - | 2 | 2 | |
| | Battery (35-42-2-1) | | - | 1 | - | |
| | Battery by Bodily Waste (35-42-2-6) | | - | 1 | - | |
| | Burglary (35-43-2-1) | | 5 | 29 | 10 | |
| | Carjacking (35-42-5-2) | | - | 2 | - | |
| | Child Molesting (35-42-4-3) | | 1 | 6 | 1 | |
| | Criminal Confinement (35-42-3-3) | | - | - | - | |
| | Dealing Cocaine or Narcotic Drug (35-48-4-1) | | 4 | 19 | 9 | 4 |
| | Dealing Methamphetamine (35-48-4-1.1) | | 4 | 12 | 7 | |
| | Dealing Sched I, II, or III Chtrld Sub (35-48-4-2) | | 3 | 9 | 9 | |
| | Dealing Sched IV Cntrld Sub (35-48-4-3) | | - | - | 1 | - |
| | Escape/Failure to Return (35-44-3-5) | | _ | _ | - | |
| | Fail to Stop Accident w/Injury (9-26-1-1) | | _ | 1 | _ | |
| | Felon in Possession of a Firearm (35-47-4-5) | | _ | 1 | _ | |
| | Neglect of a Dependent (35-46-1-4) | | _ | 1 | _ | |
| | Operating Vehicle Intoxicated/Death (9-30-5-5) | | _ | - | - | |
| | Possession Methamphetamine (35-48-4-6.1) | | - | - 1 | - 1 | |
| | Possession Sched IV Contrid Sub w/in 1,000 ft (35-48-4-7) | | - | 1 | 1 | |
| | Possession Sched IV Contrid Sub W/In 1,000 ft (35-48-4-7) Possession of Cocaine or Narcotic Drug (35-48-4-6) | | - | - 4 | 1 | |
| | | | - | | | |
| | Rape (35-42-4-1) | | - | 1 | - | |
| Robbery (35-42-5-1) | KODDERÝ (35-42-5-1) | | 2 | 18 | 4 | - |
| | • • • | | | 2 | | |
| | Sexual Misconduct with a Minor (35-42-4-9) Vicarious Sexual Gratification (35-42-4-5) | | - | 3 | - | 4 |

| | | | | b-16 | Y | alendar ear |
|----------------|--|-------------------|----|------|----|----------------|
| | | | | EX | | EX |
| Felony Level | Primary Offense | Secondary Offense | F | Μ | F | M |
| C Felony | Assisting a Criminal (35-44-3-2) | | - | - | - | 1 |
| | Auto Theft, Receiving Stolen Parts (35-43-4-2.5) | | - | 1 | - | 2 |
| | Battery (35-42-2-1) | | 3 | 3 | 4 | 11 |
| | Burglary (35-43-2-1) | | - | 18 | 4 | 31 |
| | Child Molesting (35-42-4-3) | | - | 4 | 1 | 10 |
| | Child Seduction (35-42-4-7) | | - | - | - | 1 |
| | Child Solicitation (35-42-4-6) | | - | 1 | - | 2 |
| | Corrupt Business Influence (35-45-6-2) | | 1 | - | 1 | 1 |
| | Criminal Confinement (35-42-3-3) | | - | - | - | 1 |
| | Dealing Marijuana, Hash Oil, or Hashish (35-48-4-10) | | - | 2 | - | 2 |
| | Dealing Sched IV Controlled Substance (35-48-4-3) | | 2 | 3 | 2 | 3 |
| | Dealing/Poss. Look-Alike Subs (35-48-4-4.6) | | - | 1 | - | 2 |
| | Driving Suspended/Death (9-24-19-4) | | - | 1 | - | 1 |
| | Failure to Register as a Sex Offender (11-8-8-17) | | - | 3 | - | 5 |
| | Felon in Possession of a Firearm (35-47-4-5) | | - | 2 | - | 2 |
| | Firearm w/in One Mile of School (35-47-2-1) | | - | 2 | - | 3 |
| | Forgery (35-43-5-2) | | 11 | 14 | 15 | 24 |
| | Fraud on Financial Institution (35-43-5-8) | | 1 | - | 3 | - |
| | Handgun Violation (35-47-2-7) | | - | 1 | - | 2 |
| | Insurance Fraud (35-43-5-4.5) | | - | - | 1 | - |
| | Intimidation (35-45-2-1) | | - | 2 | - | 3 |
| | Non-Support of Dependent Child (35-46-1-5) | | - | 6 | - | 11 |
| | Obliterating Handgun I.D. (35-47-2-18) | | - | - | - | 1 |
| | Operating Vehicle w/Lifetime Suspension (9-30-10-17) | | - | 12 | 1 | 19 |
| | Possession Methamphetamine (35-48-4-6.1) | | - | 2 | 1 | 4 |
| | Possession of Cocaine or Narcotic Drug (35-48-4-6) | | 1 | 4 | 1 | 9 |
| | Possession of Controlled Substance (35-48-4-7) | | - | 3 | 1 | 5 |
| | Possession of Precursors (35-48-4-14.5) | | - | 1 | - | 2 |
| | Reckless Homicide (35-42-1-5) | | - | - | - | 1 |
| | Robbery (35-42-5-1) | | 1 | 3 | 1 | 6 |
| | Sexual Misconduct with a Minor (35-42-4-9) | | - | 3 | - | 6 |
| | Trafficking with an Inmate (35-44-3-9) | | - | - | 2 | - |
| | Welfare Fraud (35-43-5-7) | | 1 | - | 2 | - |
| C Felony Total | | | 21 | 92 | 40 | 171 |

(15-2)

| | | | | 9-16 EX | | ear EX |
|--------------|--|-------------------|------------|------------|----|-----------|
| Felony Level | Primary Offense | Secondary Offense | F | M | F | ĽЛ |
| D Felony | Assisting a Criminal (35-44-3-2) | Secondary Oriense | F 1 | - | 2 | |
| Direiony | Auto Theft, Receiving Stolen Parts (35-43-4-2.5) | | 3 | _ | 5 | |
| | Battery (35-42-2-1) | | 5 | _ | 1 | |
| | Battery by Bodily Waste (35-42-2-6) | | 1 | _ | 1 | |
| | Check Deception (35-43-5-5) | | 1 | - | 1 | |
| | Check Fraud (35-43-5-12) | | | 1 | - | |
| | Child Solicitation (35-42-4-6) | | _ | 1 | _ | |
| | Criminal Confinement (35-42-3-3) | | _ | 1 | _ | |
| | Criminal Mischief (35-43-1-2) | | _ | 1 | _ | |
| | Criminal Recklessness (35-42-2-2) | | - | 4 | _ | |
| | Dealing Marijuana, Hash Oil, or Hashish (35-48-4-10) | | - | 1 | _ | |
| | | | - | 1 | - | |
| | Dealing Subs. Represent as Cntrld Subs. (35-48-4-4.5) | | - | - 7 | - | |
| | Domestic Battery (35-42-2-1.3) Driving While Intoxicated (9-11-2-3) | | - | / | - | |
| | | | - | - 7 | - | |
| | Driving While Suspended/Oper Veh HTV (9-30-10-16) | | - 1 | | 2 | |
| | Fail to Stop Accident w/Injury (9-26-1-1) | | 1 | -2 | 1 | |
| | Failure to Register as a Sex Offender (11-8-8-17) | | - | 2 | | |
| | Failure to Return to Lawful Detention (35-44-3-5) | | - | | - | |
| | Forgery, Counterfeit (35-43-5-2) | | - | 1 | 1 | |
| | Fraud (35-43-5-4) | | - | 2 | 2 | |
| | Home Improvement Fraud (35-43-6-12) | | - | 1 | - | |
| | Identity Deception (35-43-5-3.5) | | - | - | - | |
| | Intimidation (35-45-2-1) | | - | 2 | - | |
| | Maintaining a Common Nuisance (35-48-4-13) | | 1 | 1 | 1 | |
| | Neglect of a Dependent (35-46-1-4) | | 1 | 2 | 2 | |
| | Non-Support of a Child (35-46-1-5) | | - | 9 | - | |
| | Obstruction of Justice (35-44-3-4) | | - | - | - | |
| | Operating Vehicle Intox-Prior (9-30-5-3) | | 1 | 9 | 3 | |
| | Operating Vehicle Intoxicated-Contrild Sub (9-30-5-1) | | - | 1 | - | |
| | Operating Vehicle Intoxicated-Endanger (9-30-5-2) | | - | 3 | - | |
| | Operating Vehicle Intoxicated-Serious Injury (9-30-5-4) | | - | 1 | - | |
| | Poss. of Marijuana, Hash Oil, or Hashish (35-48-4-11) | | - | 4 | - | |
| | Possession - Syringe/Needle (16-42-19-18) | | 2 | 2 | 2 | |
| | Possession of Cocaine or Narcotic Drug (35-48-4-6) | | 1 | - | 3 | |
| | Possession of Controlled Substance (35-48-4-7) | | 2 | 2 | 5 | |
| | Possession of Methamphetamine (35-48-4-6.1) | | 1 | 6 | 5 | |
| | Possession of Paraphernalia (35-48-4-8.3) | | - | - | 1 | |
| | Possession of Precursors (35-48-4-14.5) | | - | 3 | 1 | |
| | Possession/Use of Legend Drug (16-42-19-13) | | - | - | 1 | |
| | Prescription Fraud (35-43-5-1) | | - | - | 1 | |
| | Prostitution (35-45-4-2) | | - | - | 1 | |
| | Residential Entry (35-43-2-1.5) | | - | 2 | - | |
| | Resisting Law Enforcement (35-44-3-3) | | - | 3 | 1 | |
| | Sexual Battery (35-42-4-8) | | - | - | - | |
| | Sexual Misconduct with a Minor (35-42-4-9) | | - | - | - | |
| | Stalking (35-45-10-5) | | - | - | - | |
| | Strangulation (35-42-2-9) | | - | 1 | - | |
| | Theft, Receiving Stolen Property (35-43-4-2) | | 10 | 39 | 25 | |
| | Uttering Forged Prescription (16-42-19-26) | | - | 1 | - | |
| | Violation-1935 Firearms (35-47-5-4.1) | | - | 1 | - | |
| | Voyeurism (35-45-4-5) | | - | - | - | |

| | | | Fel | b-16 | | alendar ear |
|---------------------|--|--------------------|-----|-------------|---|----------------|
| | | | SI | SEX | S | EX |
| Felony Level | Primary Offense | Secondary Offense | F | Μ | F | М |
| Level 1 Felony | Aggravated Battery (35-42-2-1.5) | | - | 1 | - | 1 |
| | Attempt to Commit a Felony (35-41-5-1) | Murder (35-42-1-1) | - | 2 | - | 4 |
| | Burglary (35-43-2-1) | | - | - | - | 1 |
| | Child Molesting (35-42-4-3) | | - | 5 | - | 6 |
| | Neglect of a Dependent/Death (35-46-1-4) | | 1 | 1 | 1 | 1 |
| | Rape (35-42-4-1) | | - | 3 | - | 3 |
| evel 1 Felony Total | | | 1 | 12 | 1 | 16 |

| | | | Feb-16 | | This Calend Year | |
|-------------------|--|---------------------------------------|--------|----|---------------------|----|
| | | | S | EX | SI | EX |
| Felony Level | Primary Offense | Secondary Offense | F | Μ | F | Μ |
| Level 2 Felony | Aiding, Inducing or Causing an Offense (35-41-2-4) | Dealing Methamphetamine (35-48-4-1.1) | - | - | - | 1 |
| | Attempt to Commit a Felony (35-41-5-1) | Robbery (35-42-5-1) | - | 1 | - | 1 |
| | Battery (35-42-2-1) | | - | - | - | 1 |
| | Burglary (35-43-2-1) | | - | 2 | - | 4 |
| | Conspiracy (35-41-5-2) | Burglary (35-43-2-1) | - | - | - | 1 |
| | Dealing Cocaine or Narcotic Drug (35-48-4-1) | | - | 2 | 1 | 9 |
| | Dealing Methamphetamine (35-48-4-1.1) | | 1 | 6 | 2 | 9 |
| | Dealing Sched I, II, or III Cntrld Sub (35-48-4-2) | | - | - | - | 2 |
| | Kidnapping (35-42-3-2) | | - | - | - | 1 |
| | Robbery (35-42-5-1) | | - | 1 | - | 5 |
| | Voluntary Manslaughter (35-42-1-3) | | - | 2 | - | 5 |
| vel 2 Felony Tota | 1 | | 1 | 14 | 3 | 39 |

| | | | Fel | b-16 | | alendar ear |
|-------------------|---|---------------------------------------|-----|-------------|----|----------------|
| | | | SI | EX | SI | EX |
| Felony Level | Primary Offense | Secondary Offense | F | Μ | F | Μ |
| Level 3 Felony | Accident/Failure to Stop-Serious Inj/Death (9-26-1-1.1) | | - | 1 | - | 2 |
| | Aggravated Battery (35-42-2-1.5) | | - | 6 | - | 13 |
| | Aiding, Inducing or Causing an Offense (35-41-2-4) | Dealing Methamphetamine (35-48-4-1.1) | - | - | - | 1 |
| | Attempt to Commit a Felony (35-41-5-1) | Aggravated Battery (35-42-2-1.5) | - | - | - | 2 |
| | | Kidnapping (35-42-3-2) | - | - | - | 1 |
| | Battery (35-42-2-1) | | 1 | - | 1 | 2 |
| | Burglary (35-43-2-1) | | - | - | - | 1 |
| | Child Molesting (35-42-4-3) | | - | 4 | - | 5 |
| | Conspiracy (35-41-5-2) | Criminal Confinement (35-42-3-3) | - | - | - | 1 |
| | | Dealing Methamphetamine (35-48-4-1.1) | - | 1 | - | 2 |
| | | F307 | 1 | - | 1 | - |
| | Criminal Confinement (35-42-3-3) | | - | 6 | - | 8 |
| | Dealing Cocaine or Narcotic Drug (35-48-4-1) | | - | 4 | 2 | 6 |
| | Dealing Methamphetamine (35-48-4-1.1) | | - | 3 | 1 | 7 |
| | F3F3 | | - | 1 | - | 1 |
| | Kidnapping (35-42-3-2) | | - | - | 1 | - |
| | Neglect of a Dependent/Death (35-46-1-4) | | 1 | - | 1 | 2 |
| | Possession of Cocaine or Narcotic Drug (35-48-4-6) | | - | 3 | 2 | 4 |
| | Possession of Methamphetamine (35-48-4-6.1) | | 1 | 2 | 2 | 3 |
| | Rape (35-42-4-1) | | _ | 2 | - | 2 |
| | Robbery (35-42-5-1) | | 9 | 25 | 11 | 41 |
| vel 3 Felony Tota | l · · · · · | | 13 | 58 | 22 | 104 |

| | | | Fe | b-16 | | alendar ear |
|--------------------|--|--|----|------|----|----------------|
| | | | S | EX | SI | ΞX |
| Felony Level | Primary Offense | Secondary Offense | F | Μ | F | Μ |
| evel 4 Felony | Aiding, Inducing or Causing an Offense (35-41-2-4) | BURGLARY (35-43-2-1) | - | 1 | - | 2 |
| | | Dealing Cocaine or Narcotic Drug (35-48-4-1) | - | - | - | 1 |
| | | Felon in Possession of a Firearm (35-47-4-5) | - | 1 | - | 1 |
| | Arson (35-43-1-1) | | - | 1 | - | 2 |
| | Attempt to Commit a Felony (35-41-5-1) | BURGLARY (35-43-2-1) | - | 1 | - | 1 |
| | BURGLARY (35-43-2-1) | | 1 | 49 | 3 | 71 |
| | Child Molesting (35-42-4-3) | | 1 | 6 | 1 | 8 |
| | Conspiracy (35-41-5-2) | BURGLARY (35-43-2-1) | - | 1 | - | 2 |
| | | Dealing Cocaine or Narcotic Drug (35-48-4-1) | - | 1 | - | 1 |
| | Dealing Cocaine or Narcotic Drug (35-48-4-1) | | 3 | 15 | 3 | 24 |
| | Dealing Methamphetamine (35-48-4-1.1) | | 2 | 9 | 6 | 20 |
| | Felon in Possession of a Firearm (35-47-4-5) | | - | 9 | - | 22 |
| | POSSESSION OF DANGEROUS DEVICE (35-44.1-3-7) | | - | - | - | 2 |
| | Possession of Cocaine or Narcotic Drug (35-48-4-6) | | - | 3 | - | 4 |
| | Possession of Methamphetamine (35-48-4-6.1) | | - | 2 | - | 4 |
| | Sexual Misconduct with a Minor (35-42-4-9) | | - | 7 | - | 10 |
| vel 4 Felony Total | | | 7 | 106 | 13 | 175 |

| | | | Fel | b-16 | This C Y | alenda ear |
|----------------|---|--|-----|-------------|-------------|---------------|
| | | | SI | ΞX | SEX | |
| Felony Level | Primary Offense | Secondary Offense | F | Μ | F | Μ |
| Level 5 Felony | ASSISTING A CRIMINAL (35-44.1-2-5) | | - | - | - | 1 |
| | Accident/Failure to Stop-Serious Inj/Death (9-26-1-8) | | - | 1 | - | 1 |
| | Aiding, Inducing or Causing an Offense (35-41-2-4) | BURGLARY (35-43-2-1) | - | 1 | - | 1 |
| | | DEALING IN METHAMPHETAMINE (35-48-4-1 | - | 1 | - | 3 |
| | Attempt to Commit a Felony (35-41-5-1) | BATTERY (35-42-2-1) | - | - | - | 1 |
| | | BURGLARY (35-43-2-1) | - | 1 | - | 1 |
| | | Child Exploitation (35-42-4-4) | - | - | - | 1 |
| | | Trafficking with an Inmate (35-44.1-3-4) | - | 3 | - | 3 |
| | | Robbery (35-42-5-1) | - | 1 | - | 2 |
| | BATTERY (35-42-2-1) | | 1 | 26 | 8 | 38 |
| | BURGLARY (35-43-2-1) | | - | 24 | 1 | 49 |
| | CRIMINAL CONFINEMENT (35-42-3-3) | | - | 2 | - | 6 |
| | Child Exploitation (35-42-4-4) | | - | - | - | 2 |
| | Child Solicitation (35-42-4-6) | | - | 1 | - | 3 |
| | Conspiracy (35-41-5-2) | BATTERY (35-42-2-1) | - | 1 | - | 1 |
| | | BURGLARY (35-43-2-1) | - | - | - | 1 |
| | | DEALING IN METHAMPHETAMINE (35-48-4-1 | - | 1 | - | 3 |
| | | Dealing Cocaine or Narcotic Drug (35-48-4-1) | - | - | - | 1 |
| | | Fraud on Financial Institution (35-43-5-8) | - | - | - | 1 |
| | | Robbery (35-42-5-1) | - | 1 | - | 1 |
| | Corrupt Business Influence (35-45-6-2) | | 2 | - | 2 | 2 |
| | Criminal Recklessness (35-42-2-2) | | - | 6 | - | 9 |
| | DEALING IN METHAMPHETAMINE (35-48-4-1.1) | | 4 | 15 | 10 | 3 |
| | Dangerous Control of a Handgun (35-47-10-6) | | - | 1 | - | 1 |
| | Dealing Cocaine or Narcotic Drug (35-48-4-1) | | 14 | 16 | 21 | 26 |
| | Dealing Methamphetamine (35-48-4-1.1) | | 4 | 4 | 4 | 8 |
| | Dealing Sched I, II, or III Cntrld Sub (35-48-4-2) | | 2 | 1 | 2 | 1 |
| | Dealing Sched IV Cntrld Sub (35-48-4-3) | | - | - | - | 1 |
| | Dealing/Poss. Look-Alike Subs (35-48-4-4.6) | | - | 1 | - | 3 |
| | ESCAPE (35-44.1-3-4) | | 1 | 3 | 2 | 3 |
| | Failure to Register as a Sex Offender (11-8-8-17) | | - | 5 | - | 11 |
| | Firearm w/in One Mile of School (35-47-2-1) | | - | 15 | - | 35 |
| | Fraud on Financial Institution (35-43-5-8) | | - | 9 | 1 | 17 |
| | Intimidation (35-45-2-1) | | 1 | 14 | 1 | 20 |

| | | | Fe | b-16 | This Ca Ye | alenda ear |
|-------------------|--|-------------------|----|------|---------------|---------------|
| | | | S | EX | SI | EX |
| Felony Level | Primary Offense | Secondary Offense | F | М | F | N |
| Level 5 Felony | Kidnapping (35-42-3-2) | | - | 1 | - | 1 |
| Cont. | Neglect of a Dependent/Death (35-46-1-4) | | - | - | 1 | 3 |
| | Non-Support of Dependent Child (35-46-1-5) | | 1 | - | 1 | |
| | OP VEH AFT LIFE SUSP (9-30-10-17) | | - | 16 | 2 | 3 |
| | Obliterating Handgun I.D. (35-47-2-18) | | - | 1 | - | 1 |
| | Operating Vehicle Intoxicated/Death (9-30-5-5) | | - | 3 | - | 4 |
| | Operating Vehicle Intoxicated/Injury (9-30-5-4) | | - | 1 | - | |
| | POSSESSION OF SYRINGES OR NEEDLES 16-42-19-18 | | - | 1 | 1 | 2 |
| | Possession OF Dangerous Device (35-44.1-3-7) | | - | 1 | 1 | |
| | Possession of Cocaine or Narcotic Drug 35-48-4-6 | | - | 7 | - | 1 |
| | Possession of Precursors (35-48-4-14.5) | | - | 1 | - | 3 |
| | Reckless Homicide (35-42-1-5) | | 1 | 2 | 1 | 2 |
| | Resisting Law Enforcement (35-44.1-3-1) | | - | - | - | |
| | Robbery (35-42-5-1) | | - | 11 | 1 | 2 |
| | Sexual Misconduct with a Minor (35-42-4-9) | | - | 7 | - | 1 |
| | Stalking (35-45-10-5) | | - | 2 | - | 4 |
| | TRAFFICKING WITH AN INMATE (35-44.1-3-5) | | - | - | 2 | |
| | Unlawful Transfer of Handgun Ownership (35-47-2-7(B)) | | - | - | - | |
| vel 5 Felony Tota | 1 | | 31 | 208 | 62 | - 39 |

| | | | | -16 | Y | alenda ear |
|-----------------|---|--|---------|------------|---------|---------------|
| Felony Level | Primary Offense | Secondary Offense | SI F | EX M | SI F | EX M |
| Level 6 Felony | AIDING IN MANUFACTURE OF SCH II CONT SUB (35- | | г - | - | 1 | - |
| Lever of Forony | Aiding, Inducing or Causing an Offense (35-41-2-4) | Criminal Confinement (35-42-3-3) | _ | - | - | 1 |
| | | Theft, Receiving Stolen Property (35-43-4-2) | - | _ | 1 | - |
| | Attempt to Commit a Felony (35-41-5-1) | RESIDENTIAL ENTRY (35-43-2-1.5) | - | _ | _ | 1 |
| | Auto Theft, Receiving Stolen Parts (35-43-4-2.5) | | - | 6 | - | 10 |
| | BATTERY 35-42-2-1 | | 1 | 2 | 2 | 5 |
| | CRIMINAL CONFINEMENT (35-42-3-3) | | - | 3 | - | 6 |
| | CRIMINAL RECKLESSNES (35-42-2-2) | | 1 | 1 | 1 | 7 |
| | CRIMINAL TRESPASS (35-43-2-2) | | - | 1 | - | 1 |
| | Check Fraud (35-43-5-12) | | _ | - | 1 | - |
| | Dealing Marijuana, Hash Oil, or Hashish (35-48-4-10) | | _ | 1 | - | 2 |
| | Dealing Sched V Cntrld Sub (35-48-4-4) | | _ | 1 | 1 | - |
| | Dealing Subs. Represent as Cntrld Subs. (35-48-4-4.5) | | _ | 6 | - | é |
| | Dealing/Poss. Look-Alike Subs (35-48-4-11.5) | | _ | - | 1 | |
| | ESCAPE 35-44.1-3-4 | | 3 | 4 | 8 | 4 |
| | FAILURE TO APPEAR (35-44.1-2-9) | | - | 1 | - | 1 |
| | FORGERY,COUNTERFEITING,APPLICATION FRAUD | (35-43-5-2) | _ | 5 | 1 | 1 |
| | INTIMIDATION (35-45-2-1) | | _ | 1 | 1 | 2 |
| | Identity Deception (35-43-5-3.5) | | 1 | - | 2 | - |
| | Insurance Fraud (35-43-5-4.5) | | 6 | 1 | 6 | 1 |
| | Maintaining Common Nuisance (35-48-4-13) | | - | 5 | 1 | 1 |
| | Neglect of a Dependent/Death (35-46-1-4) | | 1 | 4 | 1 | 4 |
| | Non-Support of Dependent Child (35-46-1-5) | | 3 | _ | 3 | 1 |
| | OPER VEHICLE - INTOX - PREV CONVICTION (9-30-5 | -3) | 1 | 2 | 2 | 5 |
| | | Habitual Offender Controlled Substance (35-50-2- | _ | 2 | - | 2 |
| | Obstruction of Justice (35-44.1-2-2) | | 1 | - | 2 | 1 |
| | Operating Vehicle Intoxicated-Contrild Sub (9-30-5-1) | | - | 1 | - | 2 |
| | Operating Vehicle Intoxicated-Endanger (9-30-5-2) | | - | 1 | - | 1 |
| | Operating Vehicle Intoxicated/Injury (9-30-5-4) | | - | 2 | - | 2 |
| | Operating Vehicle-Habitual Violation (9-30-10-16) | | 1 | 2 | 2 | 3 |
| | POSSESS PRECURSORS (35-48-4-14.5) | | - | 2 | 1 | 5 |
| | POSSESSION OF CHILD PORNOGRAPHY (35-42-4-4(C | | - | 4 | - | 6 |
| | POSSESSION OF SYRINGES OR NEEDLES (16-42-19-18 | | 1 | 2 | 4 | 5 |
| | POSSESSION OR USE OF LEGEND DRUG (16-42-19-13) | | - | 1 | - | 1 |
| | | (15-5) | | | | |

| | | | ĽC | 0-10 | Y | ear |
|---------------------|--|-------------------|----|------|----|-----|
| | | | S | EX | S | EX |
| Felony Level | Primary Offense | Secondary Offense | F | М | F | Μ |
| Level 6 Felony | PROSTITUTION (35-45-4-2) | | - | - | 1 | - |
| Cont. | Pointing a Firearm (35-47-4-3) | | - | 2 | - | 3 |
| | Possession of Cocaine or Narcotic Drug (35-48-4-6) | | 1 | 6 | 5 | 14 |
| | Possession of Marijuana (35-48-4-11) | | - | - | - | 2 |
| | Possession of Methamphetamine (35-48-4-6.1) | | 1 | 4 | 3 | 18 |
| | RESIDENTIAL ENTRY (35-43-2-1.5) | | - | 1 | - | 5 |
| | RESISTING LAW ENFORC (35-44.1-3-1) | | 2 | 11 | 3 | 18 |
| | Sexual Battery (35-42-4-8) | | - | 1 | - | 1 |
| | Stalking (35-45-10-5) | | - | 1 | - | 1 |
| | Strangulation (35-42-2-9) | | - | 1 | - | 2 |
| | Theft, Receiving Stolen Property (35-43-4-2) | | - | 43 | 12 | 54 |
| Level 6 Felony Tota | 1 | | 24 | 131 | 66 | 238 |

1.00-10

| | | | | b-16 EX | Thi | s Calendar Year SEX |
|--------------------|---|-------------------|---|------------|-----|---------------------------|
| Felony Level | Primary Offense | Secondary Offense | F | М | F | Μ |
| | FIREARM ENHANCEMENT (35-50-2-13) | | - | - | - | 1 |
| | Habitual Offender (35-50-2-8) | | - | 1 | - | 4 |
| | Habitual Offender Controlled Substance (35-50-2-10) | | - | 1 | - | 1 |
| Habitual Off Total | | | - | 2 | | 6 |

Habitual Off Total

Note: Offense data may not be available for all offenders at the time this table was prepared.

Only new commitments and probation violations are reported on this table.

Parole and Community Transition Program violators are excluded on this table.

Source: SAS - all.citations_mso.pgm

(15-6)

Indiana Department of Correction Table 12 Number of New Admissions by Most Serious Offense Committed to the Indiana Department of Correction

February 2016

| | | | Feb- | -16 | | alendar ear |
|----------------|--|-------------------|------|-----|----|----------------|
| | | | SE | Х | SI | EX |
| Felony Level | Primary Offense | Secondary Offense | F | М | F | М |
| A Felony | Child Molesting (35-42-4-3) | | - | 4 | - | 9 |
| | Dealing Cocaine or Narcotic Drug (35-48-4-1) | | 2 | 5 | 3 | 10 |
| | Dealing Methamphetamine (35-48-4-1.1) | | - | 2 | 1 | 3 |
| | Dealing Sched I, II, or III Cntrld Sub (35-48-4-2) | | - | - | 1 | 1 |
| | Possession of Cocaine or Narcotic Drug (35-48-4-6) | | 1 | - | 1 | - |
| | Robbery (35-42-5-1) | | - | 1 | - | 2 |
| A Felony Total | | | 3 | 12 | 6 | 25 |

| | | | | Feb-16 SEX | | alendar ear EX |
|--------------|---|-------------------|----|---------------|----|----------------------|
| Felony Level | Primary Offense | Secondary Offense | F | M | F | М |
| B Felony | Aggravated Battery (35-42-2-1.5) | | 1 | 5 | 1 | 6 |
| | Arson (35-43-1-1) | | - | 2 | 2 | 3 |
| | Battery (35-42-2-1) | | - | 1 | - | 1 |
| | Battery by Bodily Waste (35-42-2-6) | | - | 1 | - | 1 |
| | Burglary (35-43-2-1) | | 5 | 29 | 10 | 71 |
| | Carjacking (35-42-5-2) | | - | 2 | - | 3 |
| | Child Molesting (35-42-4-3) | | 1 | 6 | 1 | 12 |
| | Criminal Confinement (35-42-3-3) | | - | - | - | 1 |
| | Dealing Cocaine or Narcotic Drug (35-48-4-1) | | 4 | 19 | 9 | 41 |
| | Dealing Methamphetamine (35-48-4-1.1) | | 4 | 12 | 7 | 23 |
| | Dealing Sched I, II, or III Cntrld Sub (35-48-4-2) | | 3 | 9 | 9 | 23 |
| | Dealing Sched IV Cntrld Sub (35-48-4-3) | | - | - | 1 | - |
| | Escape/Failure to Return (35-44-3-5) | | - | - | - | 1 |
| | Fail to Stop Accident w/Injury (9-26-1-1) | | - | 1 | - | 2 |
| | Felon in Possession of a Firearm (35-47-4-5) | | - | 1 | - | 6 |
| | Neglect of a Dependent (35-46-1-4) | | - | 1 | - | 2 |
| | Operating Vehicle Intoxicated/Death (9-30-5-5) | | - | - | - | 3 |
| | Possession Methamphetamine (35-48-4-6.1) | | - | 1 | 1 | 1 |
| | Possession Sched IV Contrld Sub w/in 1,000 ft (35-48-4-7) | | - | - | 1 | - |
| | Possession of Cocaine or Narcotic Drug (35-48-4-6) | | - | 4 | 1 | 6 |
| | Rape (35-42-4-1) | | - | 1 | - | 3 |
| | Robbery (35-42-5-1) | | 2 | 18 | 4 | 31 |
| | Sexual Misconduct with a Minor (35-42-4-9) | | - | 3 | - | 4 |
| | Vicarious Sexual Gratification (35-42-4-5) | | - | - | - | 1 |
| Felony Total | | | 20 | 116 | 47 | 245 |

(16-1)

| | | | | 0-16 EX | Ye | alendar ear EX |
|----------------|--|-------------------|----|------------|----|----------------------|
| Felony Level | Primary Offense | Secondary Offense | F | M | F | M |
| C Felony | Assisting a Criminal (35-44-3-2) | | - | - | - | 1 |
| · | Auto Theft, Receiving Stolen Parts (35-43-4-2.5) | | - | 1 | - | 2 |
| | Battery (35-42-2-1) | | 3 | 3 | 4 | 11 |
| | Burglary (35-43-2-1) | | - | 18 | 4 | 31 |
| | Child Molesting (35-42-4-3) | | - | 4 | 1 | 10 |
| | Child Seduction (35-42-4-7) | | - | - | - | 1 |
| | Child Solicitation (35-42-4-6) | | - | 1 | - | 2 |
| | Corrupt Business Influence (35-45-6-2) | | 1 | - | 1 | 1 |
| | Criminal Confinement (35-42-3-3) | | - | - | - | 1 |
| | Dealing Marijuana, Hash Oil, or Hashish (35-48-4-10) | | - | 2 | - | 2 |
| | Dealing Sched IV Controlled Substance (35-48-4-3) | | 2 | 3 | 2 | 3 |
| | Dealing/Poss. Look-Alike Subs (35-48-4-4.6) | | - | 1 | - | 2 |
| | Driving Suspended/Death (9-24-19-4) | | - | 1 | - | 1 |
| | Failure to Register as a Sex Offender (11-8-8-17) | | - | 3 | - | 5 |
| | Felon in Possession of a Firearm (35-47-4-5) | | - | 2 | - | 2 |
| | Firearm w/in One Mile of School (35-47-2-1) | | - | 2 | - | 3 |
| | Forgery (35-43-5-2) | | 11 | 14 | 15 | 24 |
| | Fraud on Financial Institution (35-43-5-8) | | 1 | - | 3 | - |
| | Handgun Violation (35-47-2-7) | | - | 1 | - | 2 |
| | Insurance Fraud (35-43-5-4.5) | | - | - | 1 | - |
| | Intimidation (35-45-2-1) | | - | 2 | - | 3 |
| | Non-Support of Dependent Child (35-46-1-5) | | - | 6 | - | 11 |
| | Obliterating Handgun I.D. (35-47-2-18) | | - | - | - | 1 |
| | Operating Vehicle w/Lifetime Suspension (9-30-10-17) | | - | 12 | 1 | 19 |
| | Possession Methamphetamine (35-48-4-6.1) | | - | 2 | 1 | 4 |
| | Possession of Cocaine or Narcotic Drug (35-48-4-6) | | 1 | 4 | 1 | 9 |
| | Possession of Controlled Substance (35-48-4-7) | | - | 3 | 1 | 5 |
| | Possession of Precursors (35-48-4-14.5) | | - | 1 | - | 2 |
| | Reckless Homicide (35-42-1-5) | | - | - | - | 1 |
| | Robbery (35-42-5-1) | | 1 | 3 | 1 | 6 |
| | Sexual Misconduct with a Minor (35-42-4-9) | | - | 3 | - | 6 |
| | Trafficking with an Inmate (35-44-3-9) | | - | - | 2 | - |
| | Welfare Fraud (35-43-5-7) | | 1 | - | 2 | - |
| C Felony Total | | | 21 | 92 | 40 | 171 |

(16-2)

| Falara Larah | | | Feb-16 SEX | | This Calen Year SEX | |
|--------------------------|--|-------------------|---------------|----|---------------------------|----|
| | Delivery Officer | | | | | |
| Felony Level D Felony | Primary Offense Assisting a Criminal (35-44-3-2) | Secondary Offense | F 1 | M | F | М |
| Diffiony | Auto Theft, Receiving Stolen Parts (35-43-4-2.5) | | 3 | - | 5 | 2 |
| | Battery (35-42-2-1) | | 5 | - | 1 | 2 |
| | Battery by Bodily Waste (35-42-2-6) | | - 1 | - | 1 | - |
| | Check Deception (35-43-5-5) | | - | _ | 1 | _ |
| | Check Fraud (35-43-5-12) | | _ | 1 | - | 1 |
| | Child Solicitation (35-45-5-12) | | _ | 1 | _ | 1 |
| | Criminal Confinement (35-42-3-3) | | _ | 1 | _ | 1 |
| | Criminal Mischief (35-43-1-2) | | _ | 1 | _ | 1 |
| | Criminal Recklessness (35-42-2-2) | | _ | 4 | _ | 5 |
| | Dealing Marijuana, Hash Oil, or Hashish (35-48-4-10) | | _ | 1 | _ | 1 |
| | Dealing Subs. Represent as Chtrld Subs. (35-48-4-4.5) | | _ | - | | 1 |
| | Domestic Battery (35-42-2-1.3) | | _ | 7 | _ | 12 |
| | Driving While Intoxicated (9-11-2-3) | | _ | , | _ | 12 |
| | Driving While Suspended/Oper Veh HTV (9-30-10-16) | | _ | 7 | _ | 9 |
| | | | - 1 | - | 2 | 2 |
| | Fail to Stop Accident w/Injury (9-26-1-1) | | 1 | 2 | 1 | 5 |
| | Failure to Register as a Sex Offender (11-8-8-17) | | - | | | |
| | Failure to Return to Lawful Detention (35-44-3-5) | | - | 2 | - | 3 |
| | Forgery, Counterfeit (35-43-5-2) | | - | 1 | 1 | 1 |
| | Fraud (35-43-5-4) | | - | 2 | 2 | 3 |
| | Home Improvement Fraud (35-43-6-12) | | - | 1 | - | 2 |
| | Identity Deception (35-43-5-3.5) | | - | - | - | 2 |
| | Intimidation (35-45-2-1) | | - | 2 | - | 4 |
| | Maintaining a Common Nuisance (35-48-4-13) | | 1 | 1 | 1 | 2 |
| | Neglect of a Dependent (35-46-1-4) | | 1 | 2 | 2 | 2 |
| | Non-Support of a Child (35-46-1-5) | | - | 9 | - | 14 |
| | Obstruction of Justice (35-44-3-4) | | - | - | - | 1 |
| | Operating Vehicle Intox-Prior (9-30-5-3) | | 1 | 9 | 3 | 18 |
| | Operating Vehicle Intoxicated-Contrild Sub (9-30-5-1) | | - | 1 | - | 1 |
| | Operating Vehicle Intoxicated-Endanger (9-30-5-2) | | - | 3 | - | 5 |
| | Operating Vehicle Intoxicated-Serious Injury (9-30-5-4) | | - | 1 | - | 1 |
| | Poss. of Marijuana, Hash Oil, or Hashish (35-48-4-11) | | - | 4 | - | 10 |
| | Possession - Syringe/Needle (16-42-19-18) | | 2 | 2 | 2 | 4 |
| | Possession of Cocaine or Narcotic Drug (35-48-4-6) | | 1 | - | 3 | 5 |
| | Possession of Controlled Substance (35-48-4-7) | | 2 | 2 | 5 | 13 |
| | Possession of Methamphetamine (35-48-4-6.1) | | 1 | 6 | 5 | 13 |
| | Possession of Paraphernalia (35-48-4-8.3) | | - | - | 1 | 1 |
| | Possession of Precursors (35-48-4-14.5) | | - | 3 | 1 | 5 |
| | Possession/Use of Legend Drug (16-42-19-13) | | - | - | 1 | - |
| | Prescription Fraud (35-43-5-1) | | - | - | 1 | - |
| | Prostitution (35-45-4-2) | | - | - | 1 | - |
| | Residential Entry (35-43-2-1.5) | | - | 2 | - | 4 |
| | Resisting Law Enforcement (35-44-3-3) | | - | 3 | 1 | 4 |
| | Sexual Battery (35-42-4-8) | | - | - | - | 1 |
| | Sexual Misconduct with a Minor (35-42-4-9) | | - | - | - | 1 |
| | Stalking (35-45-10-5) | | - | - | - | 1 |
| | Strangulation (35-42-2-9) | | - | 1 | - | 1 |
| | Theft, Receiving Stolen Property (35-43-4-2) | | 10 | 39 | 25 | 70 |
| | Uttering Forged Prescription (16-42-19-26) | | _ | 1 | - | 1 |
| | Violation-1935 Firearms (35-47-5-4.1) | | - | 1 | - | 1 |
| | Voyeurism (35-45-4-5) | | - | - | - | 1 |
| | | | | | | 1 |

| | | | Feb-16 SEX | This Cale Yea SEX | r |
|--------------------|--|---------------------------------------|---------------|-------------------------|----|
| Felony Level | Primary Offense | Secondary Offense | F M | F | M |
| Level 1 Felony | Aggravated Battery (35-42-2-1.5) | · · · · · · · · · · · · · · · · · · · | - 1 | - | 1 |
| | Attempt to Commit a Felony (35-41-5-1) | Murder (35-42-1-1) | - 2 | - | 3 |
| | Burglary (35-43-2-1) | | | - | 1 |
| | Child Molesting (35-42-4-3) | | - 5 | - | 6 |
| | Neglect of a Dependent/Death (35-46-1-4) | | 1 1 | 1 | 1 |
| | Rape (35-42-4-1) | | - 2 | - | 2 |
| evel 1 Felony Tota | 1 | | 1 11 | 1 | 14 |

| | | | Feb-16 SEX | | This Calendar Year SEX | |
|-------------------|--|---------------------------------------|---------------|----|------------------------------|----|
| | | | | | | |
| Felony Level | Primary Offense | Secondary Offense | F | Μ | F | Μ |
| Level 2 Felony | Aiding, Inducing or Causing an Offense (35-41-2-4) | Dealing Methamphetamine (35-48-4-1.1) | - | - | - | 1 |
| | Attempt to Commit a Felony (35-41-5-1) | Robbery (35-42-5-1) | - | 1 | - | 1 |
| | Battery (35-42-2-1) | | - | - | - | 1 |
| | Burglary (35-43-2-1) | | - | 2 | - | 3 |
| | Conspiracy (35-41-5-2) | Burglary (35-43-2-1) | - | - | - | 1 |
| | Dealing Cocaine or Narcotic Drug (35-48-4-1) | | - | 2 | 1 | 8 |
| | Dealing Methamphetamine (35-48-4-1.1) | | - | 5 | 1 | 8 |
| | Dealing Sched I, II, or III Cntrld Sub (35-48-4-2) | | - | - | - | 2 |
| | Kidnapping (35-42-3-2) | | - | - | - | 1 |
| | Robbery (35-42-5-1) | | - | 1 | - | 5 |
| | Voluntary Manslaughter (35-42-1-3) | | - | 2 | - | 5 |
| vel 2 Felony Tota | 1 | | - | 13 | 2 | 36 |

| | | | Fel | b-16 | | alendar ear |
|--------------------|---|---------------------------------------|-----|-------------|-----|----------------|
| | | | SEX | | SEX | |
| Felony Level | Primary Offense | Secondary Offense | F | Μ | F | Μ |
| Level 3 Felony | Accident/Failure to Stop-Serious Inj/Death (9-26-1-1.1) | | - | 1 | - | 2 |
| | Aggravated Battery (35-42-2-1.5) | | - | 5 | - | 10 |
| | Aiding, Inducing or Causing an Offense (35-41-2-4) | Dealing Methamphetamine (35-48-4-1.1) | - | - | - | 1 |
| | Attempt to Commit a Felony (35-41-5-1) | Aggravated Battery (35-42-2-1.5) | - | - | - | 1 |
| | | Kidnapping (35-42-3-2) | - | - | - | 1 |
| | Battery (35-42-2-1) | | 1 | - | 1 | 2 |
| | Burglary (35-43-2-1) | | - | - | - | 1 |
| | Child Molesting (35-42-4-3) | | - | 2 | - | 3 |
| | Conspiracy (35-41-5-2) | Dealing Methamphetamine (35-48-4-1.1) | - | 1 | - | 2 |
| | | Dealing Cocaine/Narcotics (35-48-4-1) | 1 | - | 1 | - |
| | Criminal Confinement (35-42-3-3) | | - | 4 | - | 6 |
| | Dealing Cocaine or Narcotic Drug (35-48-4-1) | | - | 3 | 1 | 5 |
| | Dealing Methamphetamine (35-48-4-1.1) | | - | 2 | 1 | 5 |
| | Kidnapping (35-42-3-2) | | - | - | 1 | - |
| | Neglect of a Dependent/Death (35-46-1-4) | | - | - | - | 2 |
| | Possession of Cocaine or Narcotic Drug (35-48-4-6) | | - | 3 | 1 | 4 |
| | Possession of Methamphetamine (35-48-4-6.1) | | 1 | 2 | 2 | 3 |
| | Rape (35-42-4-1) | | - | 2 | - | 2 |
| | Resisting Law Enforcement (35-44.1-3-1) | | - | 1 | - | 1 |
| | Robbery (35-42-5-1) | | 2 | 14 | 4 | 29 |
| evel 3 Felony Tota | l | | 5 | 40 | 12 | 80 |

| | | | | b-16 | This Calendar Year SEX | |
|-------------------|--|--|-----|-------------|------------------------------|------------|
| | | | SEX | | | |
| Felony Level | Primary Offense | Secondary Offense | F | М | F | Μ |
| Level 4 Felony | Aiding, Inducing or Causing an Offense (35-41-2-4) | BURGLARY (35-43-2-1) | - | 1 | - | 2 |
| | | Dealing Cocaine or Narcotic Drug (35-48-4-1) | - | - | - | 1 |
| | | Felon in Possession of Firearm (35-47-4-4) | - | 1 | - | 1 |
| | Arson (35-43-1-1) | | - | 1 | - | 1 |
| | BURGLARY (35-43-2-1) | | 1 | 30 | 3 | 48 |
| | Child Molesting (35-42-4-3) | | 1 | 4 | 1 | 6 |
| | Conspiracy (35-41-5-2) | BURGLARY (35-43-2-1) | - | - | - | 1 |
| | | Dealing Cocaine or Narcotic Drug (35-48-4-1) | - | 1 | - | 1 |
| | Dealing Cocaine or Narcotic Drug (35-48-4-1) | | 2 | 15 | 2 | 2 |
| | Dealing Methamphetamine (35-48-4-1.1) | | 2 | 8 | 4 | 1 |
| | Felon in Possession of a Firearm (35-47-4-5) | | - | 6 | - | 1 |
| | POSSESSION OF DANGEROUS DEVICE (35-44.1-3-7) | | - | - | - | 2 |
| | Possession of Cocaine or Narcotic Drug (35-48-4-6) | | - | 2 | - | 3 |
| | Possession of Methamphetamine (35-48-4-6.1) | | - | 2 | - | 4 |
| | Sexual Misconduct with a Minor (35-42-4-9) | | - | 4 | - | ϵ |
| vel 4 Felony Tota | 1 | | 6 | 75 | 10 | 13 |

| | F | | Feb-16 | | This Calend Year | |
|----------------|--|--|--------|-----|---------------------|----|
| | | | | ĽΧ | SEX | |
| Felony Level | · | Secondary Offense | F | М | F | Μ |
| Level 5 Felony | Accident/Failure to Stop-Serious Inj/Death (9-26-1-8) | | - | 1 | - | 1 |
| | | BURGLARY (35-43-2-1) | - | 1 | - | 1 |
| | I | DEALING IN METHAMPHETAMINE (35-48-4-1 | - | 1 | - | 3 |
| | Attempt to Commit a Felony (35-41-5-1) | BURGLARY (35-43-2-1) | - | 1 | - | 1 |
| | | Child Exploitation (35-42-4-4) | - | - | - | 1 |
| | | Trafficking with an Inmate (35-44.1-3-6) | - | 1 | - | 1 |
| | 1 | Robbery (35-42-5-1) | - | 1 | - | 2 |
| | BATTERY (35-42-2-1) | | 1 | 18 | 8 | 29 |
| | BURGLARY (35-43-2-1) | | - | 17 | - | 35 |
| | CRIMINAL CONFINEMENT (35-42-3-3) | | - | 1 | - | 4 |
| | Child Exploitation (35-42-4-4) | | - | - | - | 1 |
| | Child Solicitation (35-42-4-6) | | - | 1 | - | 3 |
| | Conspiracy (35-41-5-2) | BURGLARY (35-43-2-1) | - | - | - | 1 |
| | I | DEALING IN METHAMPHETAMINE (35-48-4-1 | - | 1 | - | 3 |
| | J | Robbery (35-42-5-1) | - | 1 | - | 1 |
| | Corrupt Business Influence (35-45-6-2) | | 1 | - | 1 | 1 |
| | Criminal Recklessness (35-42-2-2) | | - | 6 | - | 9 |
| | DEALING IN METHAMPHETAMINE (35-48-4-1.1) | | 2 | 12 | 8 | 27 |
| | Dangerous Control of a Handgun (35-47-10-6) | | - | 1 | - | 1 |
| | Dealing Cocaine or Narcotic Drug (35-48-4-1) | | 8 | 9 | 13 | 16 |
| | Dealing Methamphetamine (35-48-4-1.1) | | 3 | 2 | 3 | 4 |
| | Dealing Sched I, II, or III Cntrld Sub (35-48-4-2) | | - | 1 | - | 1 |
| | Dealing Sched IV Cntrld Sub (35-48-4-3) | | - | - | - | 1 |
| | Dealing/Poss. Look-Alike Subs (35-48-4-4.6) | | - | 1 | - | 2 |
| | ESCAPE (35-44.1-3-4) | | 1 | 1 | 2 | 1 |
| | Failure to Register as a Sex Offender (11-8-8-17) | | - | 5 | - | 9 |
| | Firearm w/in One Mile of School (35-47-2-1) | | - | 13 | - | 28 |
| | Fraud on Financial Institution (35-43-5-8) | | - | 4 | 1 | 8 |
| | Intimidation (35-45-2-1) | | 1 | 5 | 1 | 10 |
| | Kidnapping (35-42-3-2) | | - | 1 | - | 1 |
| | Neglect of a Dependent/Death (35-46-1-4) | | - | - | _ | 1 |
| | Non-Support of Dependent Child (35-46-1-5) | | 1 | - | 1 | - |
| | OP VEH AFT LIFE SUSP (9-30-10-17) | | - | 15 | 2 | 34 |
| | Obliterating Handgun I.D. (35-47-2-18) | | _ | 1 | - | 1 |
| | Operating Vehicle Intoxicated/Death (9-30-5-5) | | _ | 1 | - | 2 |
| | Possession OF Dangerous Device (35-44.1-3-7) | | - | - | - | - |
| | Possession OF Dangerous Device (35-44.1-3-7) Possession of Cocaine or Narcotic Drug 35-48-4-6 | | - | - 5 | - | - |
| | LUSSESSION OF COCATHE OF INATCOLIC DELLS 35-48-4-0 | | - | 5 | - | 10 |

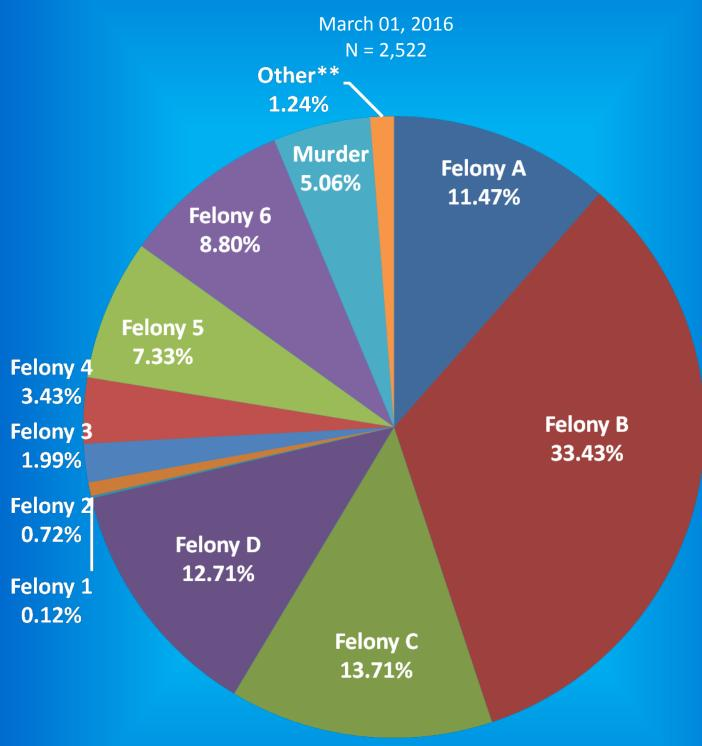
| Felony Level Prin | | | Feb-16 SEX | | This Calend Year SEX | | |
|-------------------|---|-------------------|---------------|-----|----------------------------|--|--|
| | | Secondary Offense | | | | | |
| | Primary Offense | | F | М | F | | |
| Level 5 Felony | Reckless Homicide (35-42-1-5) | | 1 | 2 | 1 | | |
| Cont. | Resisting Law Enforcement (35-44.1-3-1) | | - | - | - | | |
| | Robbery (35-42-5-1) | | - | 6 | - | | |
| | Sexual Misconduct with a Minor (35-42-4-9) | | - | 5 | - | | |
| | Stalking (35-45-10-5) | | - | 2 | - | | |
| | TRAFFICKING WITH AN INMATE (35-44.1-3-5) | | - | - | 2 | | |
| | Unlawful Transfer of Handgun Ownership (35-47-2-7(B)) | | - | - | - | | |
| vel 5 Felony Tota | 1 | | 19 | 144 | 44 | | |

| | | | | b-16 | This Calendar Year | |
|----------------------|--|--|--------|-------------|-----------------------|----|
| | | | | EX | SEX | |
| Felony Level | Primary Offense | Secondary Offense | F | М | F | Μ |
| Level 6 Felony | Aiding, Inducing or Causing an Offense (35-41-2-4) | Criminal Confinement (35-42-3-3) | - | - | - | 1 |
| | Attempt to Commit a Felony (35-41-5-1) | RESIDENTIAL ENTRY (35-43-2-1.5) | - | - | - | 1 |
| | Auto Theft, Receiving Stolen Parts (35-43-4-2.5) | | - | 2 | - | 4 |
| | BATTERY 35-42-2-1 | | 1 | 1 | 1 | 2 |
| | CRIMINAL CONFINEMENT (35-42-3-3) | | | - | - | 2 |
| | CRIMINAL RECKLESSNES (35-42-2-2) | | | - | 1 | - |
| | CRIMINAL TRESPASS (35-43-2-2) | | | 1 | - | 1 |
| | Dealing Subs. Represent as Cntrld Subs. (35-48-4-4.5) | | | 1 | - | 1 |
| | ESCAPE 35-44.1-3-4 | | | - | 5 | 1 |
| | FORGERY,COUNTERFEITING,APPLICATION FRAUD (35-43-5-2) | | | 2 | 1 | 3 |
| | INTIMIDATION (35-45-2-1) | | - | - | - | 1 |
| | Identity Deception (35-43-5-3.5) | | 1 | - | 1 | - |
| | Insurance Fraud (35-43-5-4.5) | | 1 | 1 | 1 | 1 |
| | Maintaining Common Nuisance (35-48-4-13) | | - | 1 | - | 3 |
| | Non-Support of Dependent Child (35-46-1-5) | | 1 | - | 1 | - |
| | OPER VEHICLE - INTOX - PREV CONVICTION (9-30-5-3 | | - | - | - | 1 |
| | | Habitual Offender Controlled Substance (35-50-2- | - | 2 | - | 2 |
| | Obstruction of Justice (35-44.1-2-2) | | - | - | 1 | - |
| | Operating Vehicle Intoxicated-Endanger (9-30-5-2) | | - | 1 | - | 1 |
| | Operating Vehicle-Habitual Violation (9-30-10-16) | | 1 | 1 | 2 | 2 |
| | POSSESSION OF CHILD PORNOGRAPHY (35-42-4-4(C)) | | - | 2 | - | 2 |
| | POSSESSION OF SYRINGES OR NEEDLES (16-42-19-18) | | - | - | 1 | - |
| | PROSTITUTION (35-45-4-2) | | - | - | 1 | - |
| | Possession of Cocaine or Narcotic Drug (35-48-4-6) | | 1 | 4 | 3 | 8 |
| | Possession of Methamphetamine (35-48-4-6.1) | | 1 | - | 1 | 4 |
| | RESIDENTIAL ENTRY (35-43-2-1.5) | | - | - | - | 2 |
| | RESISTING LAW ENFORC (35-44.1-3-1) | | - | 2 | - | 2 |
| | Theft, Receiving Stolen Property (35-43-4-2) | | - | 16 | 6 | 19 |
| Level 6 Felony Total | | | 11 | 37 | 26 | 6 |
| | | | | b-16 | This Calend Year | |
| | | | SEX | | SEX | |
| Felony Level | Primary Offense | Secondary Offense | F | Μ | F | Μ |
| Habitual Off | Habitual Offender (35-50-2-8) | | - | - | - | - |
| Habitual Off Total | | | - | - | - | - |
| | | | Feb-16 | | This Calend Year | |

| | | | Feb- | 16 | Year | | |
|--------------------|--------------------|-------------------|------|----|------|----|---|
| | | | SE | X | SEX | | |
| Felony Level | Primary Offense | Secondary Offense | F | Μ | F | Μ | |
| Murder (35-42-1-1) | Murder (35-42-1-1) | | 1 | 9 | 2 | 16 | _ |
| Murder Total | | | 1 | 9 | 2 | 16 | |





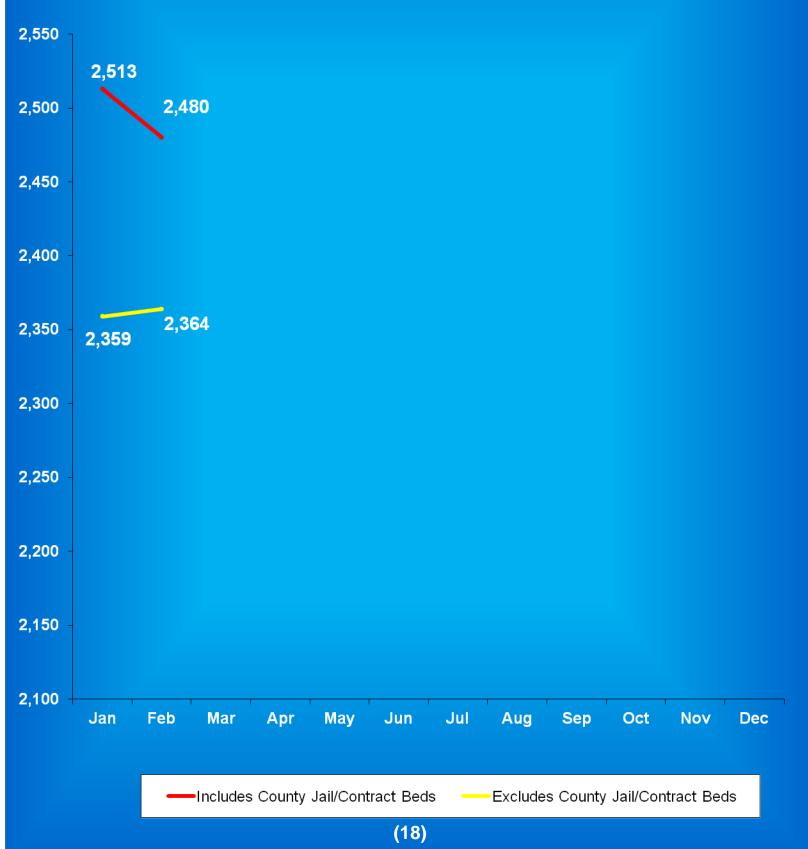


Includes Offenders Held in County Jails and Contracted Beds

** Other includes Safekeepers, Predispositions, Habitual Offenders, Misdemeanants, and Unknowns

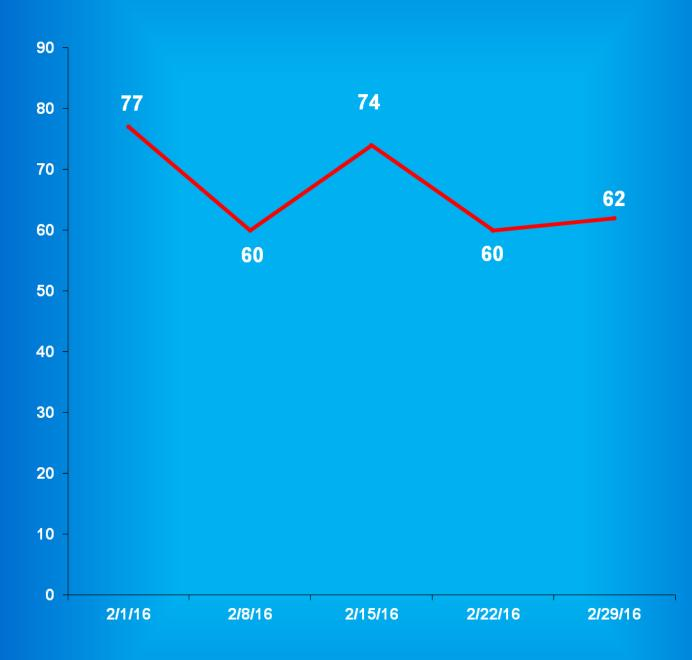
Indiana Department of Correction Graph B

Average Daily Adult Female Offender Populations Calendar Year 2016



Indiana Department of Correction Graph C

Adult Females Held in County Jails February 2016



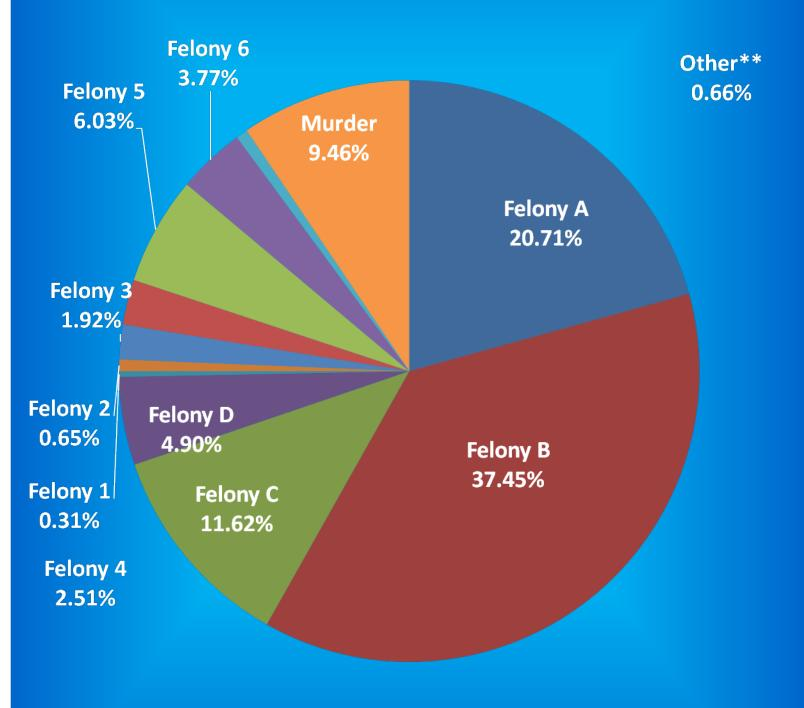
- Offenders held in county jails are newly sentenced offenders with completed court documents who are awaiting transfer to a DOC facility.

- Jail counts are a dynamic number that are affected by a variety of factors, including; sentencing trends, available DOC beds, and intake process completion.

Indiana Department of Correction

Graph D Male Population by Most Serious Offense Felony Level*

> March 01, 2016 N = 24,360



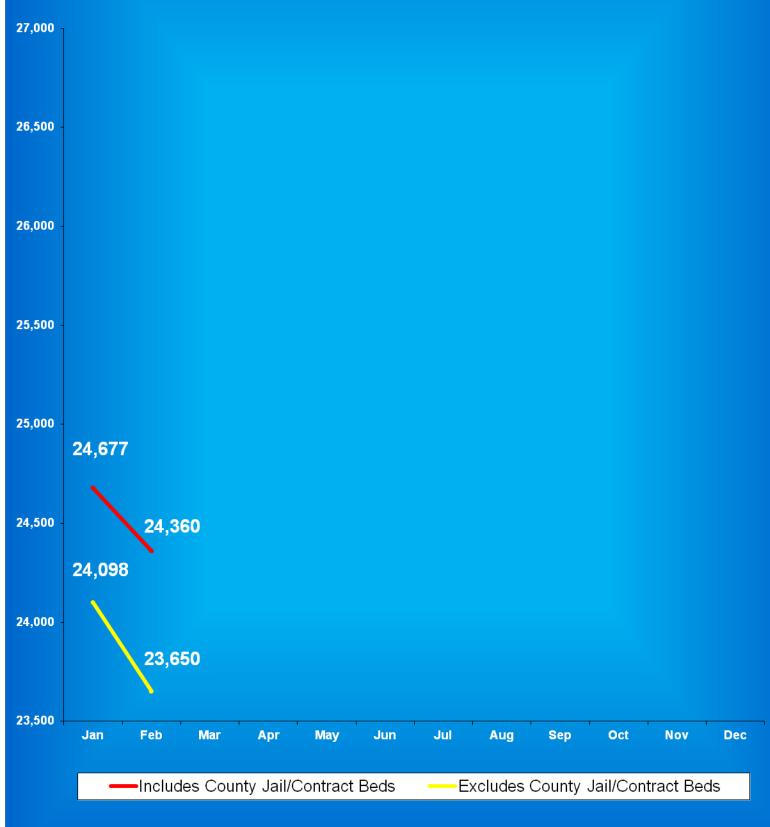
• Includes Offenders Held in County Jails and Contracted Beds

** Other includes Safekeepers, Predispositions, Habitual Offenders, Misdemeanants, and Unknowns

(20)

Indiana Department of Correction Graph E

Average Daily Adult Male Offender Populations Calendar Year 2016



(21)

Indiana Department of Correction Graph F

Adult Males Held in County Jails February 2016



- Offenders held in county jails are newly sentenced offenders with completed court documents who are awaiting transfer to a DOC facility.

(22)

- Jail counts are a dynamic number that are affected by a variety of factors, including; sentencing trends, available DOC beds, and intake process completion.

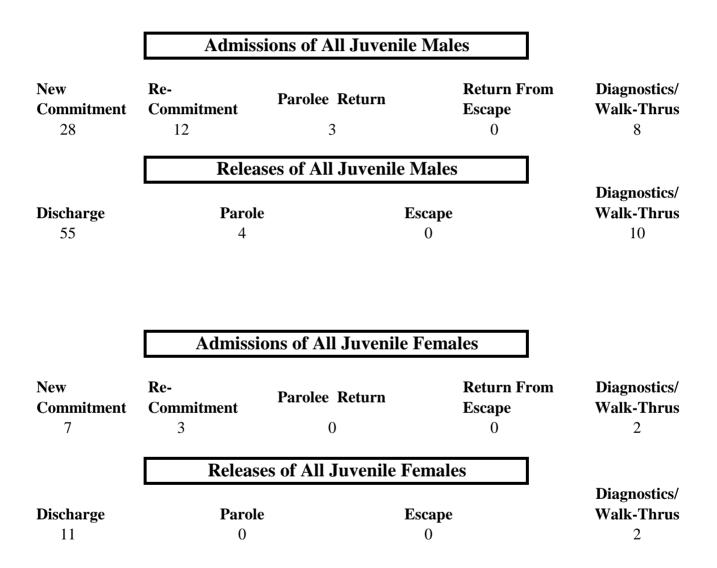


Juvenile Offender Statistics



Indiana Department Of Correction Table 13 Monthly Facility Admissions and Releases

Juvenile Offenders February 2016



Indiana Department of Correction

Table 14

New Admissions by County of Commitment - Juveniles

February 2016

| Admission Type | | | Admission Type | | | | |
|----------------|----------------|------------|----------------|-------------|----------------|------------|----------|
| County | New Commits | Re Commits | Total | County | New Commits | Re Commits | Total |
| Adams | 0 | 0 | 0 | Madison | 1 | 0 | 1 |
| Allen | 1 | 0 | 1 | Marion | 6 | 1 | 7 |
| Bartholomew | 0 | 0 | 0 | Marshall | 0 | 0 | 0 |
| Benton | 0 | 0 | 0 | Martin | 0 | 0 | 0 |
| Blackford | 0 | 0 | 0 | Miami | 0 | 0 | 0 |
| Boone | 0 | 0 | 0 | Monroe | 0 | 0 | 0 |
| Brown | 0 | 0 | 0 | Montgomery | 1 | 1 | 2 |
| Carroll | 0 | 1 | 1 | Morgan | 0 | 0 | 0 |
| Cass | 0 | 1 | 1 | Newton | 0 | 0 | 0 |
| Clark | 1 | 1 | 2 | Noble | 1 | 0 | 1 |
| Clay | 2 | 0 | 2 | Ohio | 0 | 0 | 0 |
| Clinton | 0 | 1 | 1 | Orange | 0 | 0 | 0 |
| Crawford | 0 | 0 | 0 | Owen | 0 | 0 | 0 |
| Daviess | 0 | 1 | 1 | Parke | 0 | 0 | 0 |
| Dearborn | 0 | 0 | 0 | Perry | 0 | 0 | 0 |
| Decatur | 0 | 0 | 0 | Pike | 0 | 0 | 0 |
| DeKalb | 1 | 0 | 1 | Porter | 0 | 0 | 0 |
| Delaware | 0 | 1 | 1 | Posey | 0 | 0 | 0 |
| Dubois | 0 | 0 | 0 | Pulaski | 0 | 0 | 0 |
| Elkhart | 1 | 0 | 1 | Putnam | 0 | 0 | 0 |
| Fayette | 0 | 0 | 0 | Randolph | 0 | 0 | 0 |
| Floyd | 0 | 0 | 0 | Ripley | 1 | 0 | 1 |
| Fountain | 0 | 0 | 0 | Rush | 0 | 0 | 0 |
| Franklin | 0 | 0 | 0 | St. Joseph | 2 | 2 | 4 |
| Fulton | 0 | 0 | 0 | Scott | 0 | 1 | 1 |
| Gibson | 0 | 0 | 0 | Shelby | 0 | 1 | 1 |
| Grant | 1 | 0 | 1 | Spencer | 0 | 0 | 0 |
| Greene | 0 | 0 | 0 | Starke | 0 | 0 | 0 |
| Hamilton | 0 | 0 | 0 | Steuben | 0 | 0 | 0 |
| Hancock | 1 | 0 | 1 | Sullivan | 0 | 0 | 0 |
| Harrison | 0 | 0 | 0 | Switzerland | 0 | 0 | 0 |
| Hendricks | 0 | 0 | 0 | Tippecanoe | 2 | 0 | 2 |
| Henry | 0 | 0 | 0 | Tipton | 0 | 0 | 0 |
| Howard | 1 | 0 | 1 | Union | 0 | 0 | 0 |
| Huntington | 0 | 0 | 0 | Vanderburgh | 3 | 1 | 4 |
| Jackson | 0 | 0 | 0 | Vermillion | 0 | 0 | 0 |
| Jasper | 0 | 0 | 0 | Vigo | 2 | 0 | 2 |
| Jay | 0 | 0 | 0 | Wabash | 0 | 0 | 0 |
| Jefferson | 0 | 0 | 0 | Warren | 0 | 0 | 0 |
| Jennings | 0 | 1 | 1 | Warrick | 0 | 0 | 0 |
| Johnson | 0 | 0 | 0 | Washington | 0 | 0 | 0 |
| Knox | 0 | 0 | 0 | Wayne | 1 | 0 | 1 |
| Kosciusko | 0 | 0 | 0 | Wells | 0 | 0 | 0 |
| LaGrange | 0 | 0 | 0 | White | 0 | 0 | 0 |
| Lake | 4 | 1 | 5 | Whitley | 0 | 0 | 0 |
| LaPorte | 0 | 0 | 0 | Unknown | <u>0</u> | <u>0</u> | <u>0</u> |
| Lawrence | 2 | 0 | 2 | Totals | 35 | 15 | 50 |

This data is based on most serious offense and excludes parole violations.

Source: Mnthadm4_pgm_tbl14.pgm

Indiana Department of Correction

Table 15

Monthly Releases by County of Commitment - Juveniles

February 2016

| | Relaese | туре | | | Relaese | е Туре | |
|-------------|-----------|--------|-------|-------------|-----------|----------|----------|
| County | Discharge | Parole | Total | County | Discharge | Parole | Total |
| Adams | 0 | 0 | 0 | Madison | 0 | 0 | 0 |
| Allen | 1 | 0 | 1 | Marion | 11 | 0 | 11 |
| Bartholomew | 0 | 0 | 0 | Marshall | 2 | 0 | 2 |
| Benton | 0 | 0 | 0 | Martin | 0 | 0 | 0 |
| Blackford | 1 | 0 | 1 | Miami | 0 | 0 | 0 |
| Boone | 0 | 0 | 0 | Monroe | 0 | 0 | 0 |
| Brown | 0 | 0 | 0 | Montgomery | 1 | 0 | 1 |
| Carroll | 1 | 0 | 1 | Morgan | 0 | 0 | 0 |
| Cass | 1 | 1 | 2 | Newton | 0 | 0 | 0 |
| Clark | 1 | 0 | 1 | Noble | 0 | 0 | 0 |
| Clay | 0 | 0 | 0 | Ohio | 0 | 0 | 0 |
| Clinton | 2 | 0 | 2 | Orange | 0 | 0 | 0 |
| Crawford | 0 | 0 | 0 | Owen | 1 | 0 | 1 |
| Daviess | 0 | 0 | 0 | Parke | 0 | 0 | 0 |
| Dearborn | 0 | 0 | 0 | Perry | 1 | 0 | 1 |
| Decatur | 0 | 0 | 0 | Pike | 0 | 0 | 0 |
| DeKalb | 1 | 0 | 1 | Porter | 1 | 0 | 1 |
| Delaware | 0 | 1 | 1 | Posey | 0 | 0 | 0 |
| Dubois | 1 | 0 | 1 | Pulaski | 0 | 0 | 0 |
| Elkhart | 3 | 0 | 3 | Putnam | 2 | 0 | 2 |
| Fayette | 0 | 0 | 0 | Randolph | 0 | 0 | 0 |
| Floyd | 0 | 0 | 0 | Ripley | 0 | 0 | 0 |
| Fountain | 0 | 0 | 0 | Rush | 0 | 0 | 0 |
| Franklin | 0 | 0 | 0 | St. Joseph | 3 | 0 | 3 |
| Fulton | 0 | 0 | 0 | Scott | 0 | 0 | 0 |
| Gibson | 0 | 0 | 0 | Shelby | 0 | 0 | 0 |
| Grant | 0 | 0 | 0 | Spencer | 0 | 0 | 0 |
| Greene | 0 | 0 | 0 | Starke | 0 | 0 | 0 |
| Hamilton | 1 | 0 | 1 | Steuben | 0 | 1 | 1 |
| Hancock | 1 | 0 | 1 | Sullivan | 0 | 0 | 0 |
| Harrison | 0 | 0 | 0 | Switzerland | 0 | 0 | 0 |
| Hendricks | 3 | 0 | 3 | Tippecanoe | 1 | 0 | 1 |
| Henry | 0 | 0 | 0 | Tipton | 0 | 0 | 0 |
| Howard | 1 | 0 | 1 | Union | 0 | 0 | 0 |
| Huntington | 2 | 0 | 2 | Vanderburgh | 4 | 1 | 5 |
| Jackson | 0 | 0 | 0 | Vermillion | 1 | 0 | 1 |
| Jasper | 0 | 0 | 0 | Vigo | 0 | 0 | 0 |
| Jay | 0 | 0 | 0 | Wabash | 0 | 0 | 0 |
| Jefferson | 0 | 0 | 0 | Warren | 0 | 0 | 0 |
| Jennings | 0 | 0 | 0 | Warrick | 0 | 0 | 0 |
| Johnson | 0 | 0 | 0 | Washington | 0 | 0 | 0 |
| Knox | 2 | 0 | 2 | Wayne | 0 | 0 | 0 |
| Kosciusko | 3 | 0 | 3 | Wells | 0 | 0 | 0 |
| LaGrange | 0 | 0 | 0 | White | 0 | 0 | 0 |
| Lake | 7 | 0 | 7 | Whitley | 0 | 0 | 0 |
| LaPorte | 3 | 0 | 3 | Unknown | <u>0</u> | <u>0</u> | <u>0</u> |
| Lawrence | 3 | 0 | 3 | Totals | 66 | 4 | 70 |
| | | | | | | | |

Some discharges may be releases to County Probation - data is unable to be separated.

Diagnostics and Escapes are excluded.

Source: Mnthext4_pgm_tbl15.pgm

Indiana Department of Correction Table 16 Total Number of Committing Offenses for Juveniles Committed to the Indiana Department of Correction

February 2016

| OFFENSE (Citation Code) | THE NUMBER OF OFFENSES | | | | |
|---|------------------------|------|------------------|------|--|
| | This M | onth | This Calendar Ye | | |
| LEVEL I | Female | Male | Female | Male | |
| Aggravated Battery (35-42-2-1.5) | 0 | 0 | 0 | 0 | |
| Arson (35-43-1-1) | 0 | 0 | 0 | 0 | |
| Battery (35-42-2-1) | 0 | 1 | 1 | 2 | |
| Battery by Bodily Waste (35-42-2-6) | 0 | 0 | 0 | 0 | |
| Burglary (35-43-2-1) | 0 | 5 | 0 | 12 | |
| Carjacking (35-42-5-2) | 0 | 0 | 0 | 0 | |
| Carrying Handgun w/o License (35-47-2-1) | 0 | 3 | 0 | 4 | |
| Changing, Altering, Removing, Obliterating ID | 0 | 0 | 0 | 0 | |
| of Handgun (35-47-2-18) | | | | | |
| Child Exploitation (35-42-4-4) | 0 | 0 | 0 | 0 | |
| Child in Possession of Handgun (35-47-10-5) | 0 | 3 | 0 | 3 | |
| Child Molesting (35-42-4-3) | 0 | 3 | 0 | 5 | |
| Child Seduction (35-42-4-7) | 0 | 0 | 0 | 0 | |
| Child Selling (35-46-1-4) | 0 | 0 | 0 | 0 | |
| Child Solicitation (35-42-4-6) | 0 | 0 | 0 | 0 | |
| Consumer Product Tampering (35-45-8-3) | 0 | 0 | 0 | 0 | |
| Criminal Confinement (35-42-3-3) | 0 | 0 | 0 | 0 | |
| Criminal Gang Intimidation (35-45-9-4) | 0 | 0 | 0 | 0 | |
| Criminal Deviate Conduct (35-42-4-2) | 0 | 0 | 0 | 0 | |
| Criminal Recklessness (35-42-2-2) | 0 | 0 | 0 | 1 | |
| Dealing in a Sawed-Off Shotgun (35-47-5-4.1) | 0 | 0 | 0 | 0 | |
| Distribution of a Destructive Device (IC 35-47.5-5-5) | 0 | 0 | 0 | 0 | |
| Domestic Battery (35-42-2-1.3) | 0 | 0 | 0 | 0 | |
| Driving While Intoxicated Resulting in Death (9-30-5-5) | 0 | 0 | 0 | 0 | |
| False, Altering Handgun License (35-47-2-22) | 0 | 0 | 0 | 0 | |
| False Application for Handgun (35-47-2-8) | 0 | 0 | 0 | 0 | |
| Feticide (35-42-1-6) | 0 | 0 | 0 | 0 | |
| Handgun, False ID (35-47-2-17) | 0 | 0 | 0 | 0 | |
| Incest (35-46-1-3) | 0 | 0 | 0 | 0 | |
| Interference with Custody (35-42-3-4) | 0 | 0 | 0 | 0 | |
| Intimidation (35-45-2-1) | 0 | 0 | 0 | 0 | |
| Involuntary Manslaughter (35-42-1-4) | 0 | 0 | 0 | 0 | |
| Kidnapping (35-42-3-2) | 0 | 0 | 0 | 0 | |
| Murder (35-42-1-1) | 0 | 0 | 0 | 0 | |
| Neglect of a Dependent (35-46-1-4) | 0 | 0 | 0 | 0 | |
| Operation of a Machine Gun/Hurling a Bomb (35-47-5-9) | 0 | 0 | 0 | 0 | |
| Overpass Mischief (35-42-2-5) | 0 | 0 | 0 | 0 | |
| Pointing a Firearm (35-47-4-3) | 0 | 0 | 0 | 0 | |
| Possession of Firearm on School Property (35-47-9-2) | 0 | 0 | 0 | 0 | |
| Possession of a Machine Gun or Bomb (35-47-5-9) | 0 | 0 | 0 | 0 | |
| Rape (35-42-4-1) | 0 | 0 | 0 | 0 | |
| Reckless Homicide (35-42-1-5) | 0 | 0 | 0 | 0 | |
| Resisting Law Enforcement (35-44-3-3) | 0 | 0 | 0 | 0 | |
| Robbery (35-42-5-1) | 0 | 9 | 0 | 14 | |
| | | | | | |

| LEVEL I (Cont.) | THE NUMBER OF OFFENSES | | | | |
|---|------------------------|------|--------------|---------|--|
| | This M | onth | This Calenda | ar Year | |
| | Female | Male | Female | Male | |
| Sell, Manufacture, Possess, Purchase Explosive (35-47-5-1) | 0 | 0 | 0 | 0 | |
| Sell, Transfer, HIV Blood (35-42-1-7) | 0 | 0 | 0 | 0 | |
| Selling, Transferring, Giving Handgun to Under 18 (35-47-2-7) | 0 | 0 | 0 | 0 | |
| Sexual Battery (35-42-4-8) | 0 | 0 | 0 | 0 | |
| Sexual Misconduct (35-44-1-5) | 0 | 0 | 0 | 0 | |
| Sexual Misconduct with a Minor (35-42-4-9) | 0 | 0 | 0 | 0 | |
| Stalking (35-45-10-5) | 0 | 0 | 0 | 0 | |
| Strangulation (35-42-2-9) | 0 | 0 | 0 | 0 | |
| Unlawful Delivery of Confiscated Firearm (35-47-3-4) | 0 | 0 | 0 | 0 | |
| Unlawful Use of Body Armor (35-47-5-13) | 0 | 0 | 0 | 0 | |
| Unlawful Use of Stun Gun (35-47-8-5) | 0 | 0 | 0 | 0 | |
| Vicarious Sexual Gratification (35-42-4-5) | 0 | 0 | 0 | 0 | |
| Voluntary Manslaughter (35-42-1-3) | 0 | 0 | 0 | 0 | |
| Sub-Total | 0 | 24 | 1 | 41 | |
| | | | | | |
| LEVEL II | | | | | |
| Assisting a Criminal (35-44-3-2) | 0 | 0 | 0 | 0 | |
| Chinese Throwing Star (35-47-5-12) | 0 | 0 | 0 | 0 | |
| Criminal Gang Activity (35-45-9-3) | 0 | 0 | 0 | 0 | |
| Criminal Recklessness (35-42-2-2) | 0 | 0 | 0 | 0 | |
| Dealing Anabolic Steroid (16-42-19-27) | 0 | 0 | 0 | 0 | |
| Dealing in a Schedule I, II, or III Controlled | 0 | 0 | 0 | 0 | |
| Substance (35-48-4-2) | | | | | |
| Dealing in a Schedule IV Controlled Substance (35-48-4-3) | 0 | 0 | 0 | 0 | |
| Dealing in a Schedule V Controlled Substance (35-48-4-4) | 0 | 0 | 0 | 0 | |
| Dealing in a Substance Represented to be a | 0 | 0 | 0 | 0 | |
| Controlled Substance (35-48-4-4.5) | | | | | |
| Dealing in Cocaine or Narcotic Drug (35-48-4-1) | 0 | 0 | 0 | 0 | |
| Dealing in Marijuana, Hash Oil, or Hashish (35-48-4-10) | 0 | 0 | 0 | 0 | |
| Dealing Methamphetamine (35-48-4-1.1) | 0 | 0 | 0 | 0 | |
| Delivery of Weapon to Intoxicated Person (35-47-4-1) | 0 | 0 | 0 | 0 | |
| Escape/Failure to Return to Lawful Detention (35-44-3-5) | 1 | 2 | 1 | 4 | |
| Interference with Custody (35-42-3-4) | 0 | 0 | 0 | 0 | |
| Intimidation (35-45-2-1) | 0 | 0 | 0 | 4 | |
| Knife with Automatic Blade (35-47-5-2) | 0 | 0 | 0 | 0 | |
| Loan Sharking (35-45-7-2) | 0 | 0 | 0 | 0 | |
| Maintaining a Common Nuisance (35-48-4-13) | 0 | 0 | 0 | 0 | |
| Manufacture, Distribution, Possession of a Substance | 0 | 0 | 0 | 0 | |
| Represented to be a Controlled Substance (35-48-4-4.6) | | | | | |
| Neglect of a Dependent (35-46-1-4) | 0 | 0 | 0 | 0 | |
| Possession of a Controlled Substance (35-48-4-7) | 0 | 1 | 0 | 2 | |
| Possession of a Knife on School Property (35-47-5-2.5) | 0 | 0 | 0 | 0 | |
| Poss precursors w/intent to manufacture etc. (35-48-4-14.5) | 0 | 0 | 0 | 0 | |
| Promoting Prostitution (35-45-4-4) | 0 | 0 | 0 | 0 | |
| Purchase, Possession or Sale of Stun Gun (35-47-8-5) | 0 | 0 | 0 | 0 | |
| Resisting Law Enforcement (35-44-3-3) | 0 | 2 | 0 | 3 | |
| Rioting with a Deadly Weapon (35-45-1-2) | 0 | 0 | 0 | 0 | |
| Sale, Possession, Use of Legend Drug (16-42-19-27) | 0 | 0 | 0 | 0 | |
| Sexual Misconduct with a Minor (35-42-4-9) | 0 | 0 | 0 | 0 | |
| Stalking (35-45-10-5) | 0 | 0 | 0 | 0 | |
| Trafficking with an Inmate (35-44-3-9) | 0 | 0 | 0 | 0 | |
| Use of Stun Gun in Commission of a Crime (35-47-8-5) | 0 | 0 | 0 | 0 | |
| Sub-Total | 1 | 5 | 1 | 13 | |
| 505-1001 | 1 | 5 | 1 | 15 | |

| Accident/Failure to Stop (9-26-1-8) 0 0 0 Accident, Property Damage with Injury (9-26-1-8) 0 0 0 Altering or Damaging Computer (35-43-1-4) 0 0 0 Auto Theft, Receiving Stolen Parts (35-43-4-2.5) 0 4 0 Battery (25-42-2-1) 2 2 3 Beastiality 0 0 0 0 Bribery (35-44-1-1) 0 0 0 0 Bribery (35-43-2-1) 0 0 0 0 Check Deception (35-43-5.5) 0 0 0 0 Check Deception (35-43-5.4) 0 0 0 0 Controlled Substance Registration (35-48-4-14) 0 0 0 0 Controlled Substance Registration (35-48-4-14) 0 0 0 0 Criminal Recklessness (35-43-2-2) 0 0 0 0 0 Criminal Trespas (35-43-2-2) 0 0 0 0 0 0 0 Dealing in Altered Property (35-43-42-2) 0 0 0 0 0 0 | | TH | IE NUMBER | R OF OFFENSES | |
|--|---|--------|-----------|---------------|----------|
| Accident/Failure to Stop (9-26-1-8) 0 0 0 0 Accident, Property Damage with Injury (9-26-1-8) 0 0 0 0 Altering or Damaging Computer (35-43-1-4) 0 0 0 0 Auto Theft, Receiving Stolen Parts (35-43-4-2.5) 0 4 0 9 Battery (35-42-2-1) 2 2 3 4 0 | | This M | onth | This Calend | lar Year |
| Accident, Property Damage with Injury (9-26-1-8) 0 0 0 0 Attering or Damaging Computer (35-43-1-4) 0 0 0 0 Battery (35-42-2-1) 2 2 3 6 Bratery (35-42-2-1) 0 0 0 0 0 Bratery (35-42-2-1) 0 0 0 0 0 0 Bratery (35-43-2-1) 0 | LEVEL III | Female | Male | Female | Male |
| $ \begin{array}{c} \text{Attering or Damaging Computer (35-43-14)} & 0 & 0 & 0 & 0 \\ \text{Auto Theft, Receiving Stolen Parts (35-43-12.5)} & 0 & 4 & 0 & 9 \\ \text{Auto Theft, Receiving Stolen Parts (35-43-12.5)} & 0 & 0 & 0 & 0 \\ \text{Bribery (35-44-1.1)} & 0 & 0 & 0 & 0 & 0 \\ \text{Bridgary (35-43-5.1)} & 0 & 0 & 0 & 0 & 0 \\ \text{Bridgary (35-43-5.1)} & 0 & 0 & 0 & 0 & 0 \\ \text{Check Deception (35-43-5.5)} & 0 & 0 & 0 & 0 & 0 \\ \text{Check Deception (35-43-5.1)} & 0 & 0 & 0 & 0 & 0 \\ \text{Check Deception (35-43-5.1)} & 0 & 0 & 0 & 0 & 0 \\ \text{Controlled Substance Registration (35-48-4.14)} & 0 & 0 & 0 & 0 & 0 \\ \text{Controlled Substance Registration (35-48-4.14)} & 0 & 0 & 0 & 0 & 0 \\ \text{Controlled Substance Registration (35-48-4.14)} & 0 & 0 & 0 & 0 & 0 \\ \text{Controlled Substance Registration (35-48-4.14)} & 0 & 0 & 0 & 0 & 0 \\ \text{Ciminal Recklessness (35-42-2.2)} & 0 & 0 & 0 & 0 & 0 \\ \text{Ciminal Recklessness (35-43-2.2)} & 0 & 0 & 0 & 0 & 0 \\ \text{Dealing in Marijuana, Hash Oil, or Hashish (35-48-4.10)} & 0 & 0 & 0 & 0 & 0 \\ \text{Dealing in Marijuana, Hash Oil, or Hashish (35-48-4.3)} & 0 & 0 & 0 & 0 & 0 \\ \text{Dealing in Maripuena, Hash Oil, or Hashish (35-48-4.3)} & 0 & 0 & 0 & 0 & 0 \\ \text{Dealing in Maripuent (53-43-5.3)} & 0 & 0 & 0 & 0 & 0 \\ \text{Dealing in Maripuent (53-43-5.4)} & 0 & 0 & 0 & 0 & 0 \\ \text{Dealing in Schedule IV Controlled Substance (35-48-4.3)} & 0 & 0 & 0 & 0 & 0 \\ \text{Distribution of Material Harmful to Minor (35-49-3.3)} & 0 & 0 & 0 & 0 & 0 \\ \text{Faulte to Appent (35-44-2.2)} & 0 & 0 & 0 & 0 & 0 \\ \text{Faule (10 Larger (35-44-3.5))} & 0 & 0 & 0 & 0 & 0 \\ \text{Faulte (10 Funception (35-44-2.5))} & 0 & 0 & 0 & 0 & 0 \\ \text{Home Improvement Fraud (35-43-5.4)} & 0 & 0 & 0 & 0 & 0 \\ \text{Hore Improvement Fraud (35-43-5.4)} & 0 & 0 & 0 & 0 & 0 \\ \text{Interference with Reporting (35-44-2.5)} & 0 & 0 & 0 & 0 & 0 \\ \text{Interference with Reporting (35-44-2.5)} & 0 & 0 & 0 & 0 & 0 \\ \text{Interference with Reporting (35-44-2.5)} & 0 & 0 & 0 & 0 & 0 \\ \text{Interference with Reporting (35-44-2.5)} & 0 & 0 & 0 & 0 & 0 \\ \text{Interference with Reporting (35-44-2.4)} & 0 & 0 & 0 & 0 & 0 \\ Instr$ | Accident/Failure to Stop (9-26-1-8) | 0 | 0 | 0 | 0 |
| Auto Theft, Receiving Stolen Parts $(35-43-42.5)$ 0409Battery $(35-42-2-1)$ 2232Battery $(35-42-2-1)$ 0000Bribery $(35-441-1)$ 00000Burglary $(35-43-5-1)$ 00000Check Deception $(35-43-5-5)$ 00000Check Deception $(35-43-5-12)$ 00000Controlled Substance Registration $(35-43-4-14)$ 00000Controlled Substance Registration $(35-43-4-14)$ 000000Criminal Mischief $(35-43-1-2)$ 34442Criminal Tespass $(35-43-2.2)$ 000000Dealing in Altered Property $(35-43-4-2.3)$ 000000Dealing in Marijuana, Hash Oil, or Hashish $(35-48-4.3)$ 0000000Dealing in Schedue IV Controlled Substance $(35-48-4.3)$ 0000000Dealing in Arabrenzlin $(35-48-4.3)$ 00000000Dealing in Aschedue IV Controlled Substance $(35-48-4.3)$ 0000000Dealing in Marijuana, Hash Oil, or Hashish $(35-48-4.3)$ 00000000Dealing in Marijuana, Hash Oil, or Hashish $(35-48-4.3)$ 0000 <td>Accident, Property Damage with Injury (9-26-1-8)</td> <td>0</td> <td>0</td> <td>0</td> <td>0</td> | Accident, Property Damage with Injury (9-26-1-8) | 0 | 0 | 0 | 0 |
| Battery $(35 + 22 - 1)$ 2 2 3 4 Beastiality 0 | Altering or Damaging Computer (35-43-1-4) | 0 | 0 | 0 | 0 |
| Beastiality 0 0 0 0 0 0 Bribery (35:44:1-1) 0 <td< td=""><td>Auto Theft, Receiving Stolen Parts (35-43-4-2.5)</td><td>0</td><td>4</td><td>0</td><td>9</td></td<> | Auto Theft, Receiving Stolen Parts (35-43-4-2.5) | 0 | 4 | 0 | 9 |
| Brikery (35-44-1-1) 0 0 0 0 Burglary (35-43-2-1) 0 0 0 0 Check Deception (35-43-5.5) 0 0 0 0 Check Fraud (35-43-5.5) 0 0 0 0 0 Check Fraud (35-43-5.2) 0 0 0 0 0 0 Conversion (35-43-4.3) 0 | Battery (35-42-2-1) | 2 | 2 | 3 | 4 |
| Burglay (35-43-2-1) 0 | Beastiality | 0 | 0 | 0 | 0 |
| $\begin{array}{c cccc} Check Deception (35-43-5-5) & 0 & 0 & 0 & 0 & 0 & 0 & 0 & 0 & 0 & $ | Bribery (35-44-1-1) | 0 | 0 | 0 | 0 |
| Interference000Check Fraud (35-43-5-12)000Controlled Substance Registration (35-42-4.4)000Controlled Substance Registration (35-48-4-14)000Conversion (35-43-4.3)0000Criminal Mischief (35-43-1-2)3444Criminal Recklessness (35-42-2-2)0000Dealing in Marijuana, Hash Oil, or Hashish (35-48-4-10)0000Dealing in Marijuana, Hash Oil, or Hashish (35-48-4-10)00000Dealing in Aread Porenty (35-43-4-2.3)0000000Dealing in Marijuana, Hash Oil, or Hashish (35-48-4-3)0000000Dealing in Aread Porenty (35-43-3-3)000000000Distribution of Material Harmful to Minor (35-44-3)000 <td>Burglary (35-43-2-1)</td> <td>0</td> <td>0</td> <td>0</td> <td>0</td> | Burglary (35-43-2-1) | 0 | 0 | 0 | 0 |
| Child Exploitation (35-42-4-4) 0 0 0 0 Controlled Substance Registration (35-42-4-14) 0 0 0 0 Conversion (35-43-4-3) 0 0 0 0 0 Criminal Nichief (35-43-1-2) 3 4 4 8 Criminal Recklessness (35-42-2-2) 0 0 0 0 0 Dealing in Mareed Property (35-43-4-2.3) 0 | Check Deception (35-43-5-5) | 0 | 0 | 0 | 0 |
| $\begin{array}{c} \mbox{Controlled Substance Registration (35-43-4-14)} & 0 & 0 & 0 & 0 & 0 & 0 & 0 & 0 & 0 & $ | Check Fraud (35-43-5-12) | 0 | 0 | 0 | 0 |
| Conversion $(35-43-4-3)$ 000Criminal Mischief $(35-43-1-2)$ 344Criminal Recklessness $(35-42-2-2)$ 000Criminal Trespass $(35-43-2-2)$ 020Dealing in Altered Property $(35-43-4-2.3)$ 000Dealing in Marijuana, Hash Oil, or Hashish $(35-48-4-10)$ 000Dealing in Schedule IV Controlled Substance $(35-48-4.3)$ 000Dealing in Schedule IV Controlled Substance $(35-48-4.3)$ 000Dealing in A Schedule IV Controlled Substance $(35-48-4.3)$ 000Destribution of Material Harmful to Minor $(35-49-3.3)$ 0000Distribution of Material Harmful to Minor $(35-49-3.3)$ 0000Failure to Appear $(35-44-2.2)$ 00000Failure to Appear $(35-44-2.2)$ 00000Fraud on Financial Institution $(35-45-5.8)$ 0000Fraud on Financial Institution $(35-45-5.8)$ 0000Interference with Reporting Crime $(35-42-2.5)$ 0000Invasion of Privacy $(35-46-1-5)$ 0 <t< td=""><td>Child Exploitation (35-42-4-4)</td><td>0</td><td>0</td><td>0</td><td>0</td></t<> | Child Exploitation (35-42-4-4) | 0 | 0 | 0 | 0 |
| Criminal Mischief (35-43-1-2) 3 4 4 4 Criminal Mischief (35-43-1-2) 0 0 0 0 Criminal Trespass (35-43-2-2) 0 0 0 0 Dealing in Marijuana, Hash Oil, or Hashish (35-48-4-10) 0 0 0 0 Dealing in Marijuana, Hash Oil, or Hashish (35-48-4-3) 0 0 0 0 0 Dealing in a Schedule IV Controlled Substance (35-48-4-3) 0 | Controlled Substance Registration (35-48-4-14) | 0 | 0 | 0 | 0 |
| Criminal Recklessness $(35-42-2-2)$ 0 0 0 0 Criminal Trespass $(35-43-2-2)$ 0 2 0 | Conversion (35-43-4-3) | 0 | 0 | 0 | 1 |
| Criminal Trespass $(35.43-2-2)$ 0 2 0 4 Dealing in Marijuana, Hash Oil, or Hashish $(35-48-4-10)$ 0 0 0 0 Dealing in Marijuana, Hash Oil, or Hashish $(35-48-4-10)$ 0 0 0 0 0 Dealing in Paraphemalia $(35-48-4-8.5)$ 0 | Criminal Mischief (35-43-1-2) | 3 | 4 | 4 | 8 |
| Dealing in Altered Property $(35-43-4-2.3)$ 0 0 0 0 Dealing in Marijuana, Hash Oil, or Hashish $(35-48-4-10)$ 0 0 0 0 Dealing in Paraphernalia $(35-48-4-8.5)$ 0 0 0 0 0 Dealing in a Schedule IV Controlled Substance $(35-48-4-3)$ 0 0 0 0 0 Distribution of Material Harmful to Minor $(35-49-3-3)$ 0 | Criminal Recklessness (35-42-2-2) | 0 | 0 | 0 | 1 |
| Dealing in Marijuan, Hash Oil, or Hashish (35-48-4-10) 0 0 0 0 Dealing in Marijuan, Hash Oil, or Hashish (35-48-4-3) 0 0 0 0 Dealing in a Schedule IV Controlled Substance (35-48-4-3) 0 0 0 0 Distribution of Material Harmful to Minor (35-49-3-3) 0 0 0 0 0 Escape/Failure to Return to Lawful Detention (35-44-3-5) 0 5 1 8 Failure to Appear (35-44-3-6) 0 0 0 0 0 Failure to Appear (35-44-2-2) 0 0 0 0 0 0 Fraud (35-43-5-2) 0 | Criminal Trespass (35-43-2-2) | 0 | 2 | 0 | 4 |
| Dealing in Marijuana, Hash Oil, or Hashish (35-48-4-10)00000Dealing in Araphernalia (35-48-4-8.5)00000Dealing in a Schedule IV Controlled Substance (35-48-4-3)00000Distribution of Material Harmful to Minor (35-49-3-3)000000Escape/Failure to Return to Lawful Detention (35-44-3-5)0514Failure to Appear (35-44-3-6)000000Failure to Appear (35-44-3-2)000000Forgery (35-43-5-2)0000000Fraud (35-43-5-4)0000000Fraud on Financial Institution (35-45-5-8)0000000Home Improvement Fraud (35-43-6-13)000000000Interference with Custody (35-42-3-4)000 | Dealing in Altered Property (35-43-4-2.3) | 0 | 0 | 0 | 0 |
| Dealing in Paraphernalia $(35-48-4-8.5)$ 0000Dealing in a Schedule IV Controlled Substance $(35-48-4-3)$ 0000Distribution of Material Harmful to Minor $(35-49-3-3)$ 0000Escape/Failure to Return to Lawful Detention $(35-44-3-5)$ 0518Failure to Appear $(35-44-3-6)$ 00000Failure to Appear $(35-44-2-2)$ 00000Forgery $(35-43-5-2)$ 000000Fraud $(35-43-5-2)$ 000000Fraud on Financial Institution $(35-45-5-8)$ 00000Home Improvement Fraud $(35-43-6-13)$ 00000Identity Deception $(35-42-2-3-4)$ 00000Interference with Custody $(35-42-2-5)$ 00000Interference with Reporting Crime $(35-42-2-5)$ 00000Invasion of Privacy $(35-46-1-5.1)$ 000000Nonsupport of Child $(35-46-1-5)$ 000000Nonsupport of Spouse $(35-44-3-8)$ 000000Obscene Performance $(35-49-3-1)$ 000000Obscureting Fireman $(35-44-3-4)$ 00000Obscureting Fireman $(35-44-3-4)$ 00000O | | 0 | 0 | 0 | 0 |
| Dealing in a Schedule IV Controlled Substance $(35-48-4-3)$ 0000Distribution of Material Harmful to Minor $(35-49-3-3)$ 0000Escape/Failure to Return to Lawful Detention $(35-44-3-5)$ 0518Failure to Appear $(35-44-3-6)$ 00000Failure to Appear $(35-44-2-2)$ 00000Failure to Appear $(35-44-2-2)$ 00000Forgery $(35-43-5-2)$ 00000Fraud $(35-43-5-4)$ 00000Fraud on Financial Institution $(35-45-5-8)$ 0000Home Inprovement Fraud $(35-43-6-13)$ 0000Identify Deception $(35-43-5-3.5)$ 0000Interference with Custody $(35-42-3-4)$ 0000Interference with Reporting Crime $(35-42-2-5)$ 0000Interference with Reporting Crime $(35-44-8.1)$ 0000Nonsupport of Child $(35-46-1-5)$ 00000Nonsupport of Spuse $(35-46-1-6)$ 00000Obscene Performance $(35-44-3-8)$ 00000Obscructing Fireman $(35-44-3-8)$ 00000Obstructing Traffic $(35-44-3-4)$ 00000Obstructing Traffic $(35-44-3-4)$ 0000Operating Vehicle | Dealing in Paraphernalia (35-48-4-8.5) | 0 | 0 | 0 | 0 |
| Escape/Failure to Return to Lawful Detention $(35-44-3-5)$ 0518Failure to Appear $(35-44-3-6)$ 00000Failure to Appear $(35-44-3-6)$ 00000Failure to Appear $(35-44-3-2)$ 00000Forgery $(35-43-5-2)$ 000000Fraud on Financial Institution $(35-45-5-8)$ 00000Home Improvement Fraud $(35-43-6-13)$ 00000Identity Deception $(35-43-5-3.5)$ 00000Interference with Custody $(35-42-3-4)$ 00000Interference with Reporting Crime $(35-42-2-5)$ 00000Manufacture of Paraphernalia $(35-48-48.1)$ 00000Nonsupport of Child $(35-46-1-5)$ 00000Nonsupport of Spouse $(35-49-3-1)$ 00000Obscrene Performance $(35-49-3-1)$ 00000Obstructing Traffic $(35-42-2-4)$ 00000Obstructing Traffic $(35-44-3-4)$ 00000Obstructing Traffic $(35-44-3-4)$ 00000Obstructing Traffic $(35-44-3-4)$ 00000Operating Vehicle After Lifetime Forfeiture $(9-30-10-17)$ 0000Operating Vehicle While Intoxicated $(9-$ | | 0 | 0 | 0 | 0 |
| Failure to Appear $(35-44-3-6)$ 0000Failure to Appear $(35-44-3-6)$ 0000False Reporting $(35-44-2-2)$ 0000Forgery $(35-43-5-2)$ 0000Fraud on Financial Institution $(35-45-5-8)$ 0000Home Improvement Fraud $(35-43-6-13)$ 0000Identity Deception $(35-43-5-3.5)$ 0000Interference with Custody $(35-42-3-4)$ 0000Interference with Reporting Crime $(35-42-2-5)$ 0000Invasion of Privacy $(35-46-1-15.1)$ 0000Manufacture of Paraphernalia $(35-48-48.1)$ 0000Nonsupport of Child $(35-46-1-5)$ 0000Nonsupport of Spouse $(35-49-3-1)$ 0000Obscene Performance $(35-49-3-1)$ 0000Obstructing Traffic $(35-42-2-4)$ 0000Obstructing Traffic $(35-42-2-4)$ 0000Operating Vehicle After Lifetime Forfeiture $(9-30-10-17)$ 0000Operating Vehicle While Intoxicated $(9-30-5-4)$ 0000 | Distribution of Material Harmful to Minor (35-49-3-3) | 0 | 0 | 0 | 0 |
| Failure to Appear $(35-44-3-6)$ 0000Failure to Appear $(35-44-3-6)$ 0000False Reporting $(35-44-2-2)$ 0000Forgery $(35-43-5-2)$ 0000Fraud on Financial Institution $(35-45-5-8)$ 0000Home Improvement Fraud $(35-43-6-13)$ 0000Identity Deception $(35-43-5-3.5)$ 0000Interference with Custody $(35-42-3-4)$ 0000Interference with Reporting Crime $(35-42-2-5)$ 0000Invasion of Privacy $(35-46-1-15.1)$ 0000Manufacture of Paraphernalia $(35-48-48.1)$ 0000Nonsupport of Child $(35-46-1-5)$ 0000Nonsupport of Spouse $(35-49-3-1)$ 0000Obscene Performance $(35-49-3-1)$ 0000Obstructing Traffic $(35-42-2-4)$ 0000Obstructing Traffic $(35-42-2-4)$ 0000Operating Vehicle After Lifetime Forfeiture $(9-30-10-17)$ 0000Operating Vehicle While Intoxicated $(9-30-5-4)$ 0000 | Escape/Failure to Return to Lawful Detention (35-44-3-5) | 0 | 5 | 1 | 8 |
| False Reporting $(35-44-2-2)$ 00000Forgery $(35-43-5-2)$ 00000Fraud $(35-43-5-4)$ 00000Fraud on Financial Institution $(35-45-5-8)$ 00000Home Improvement Fraud $(35-43-6-13)$ 000000Identity Deception $(35-43-5-3.5)$ 0000000Interference with Custody $(35-42-3-4)$ 0000000Interference with Reporting Crime $(35-42-2-5)$ 0000000Invasion of Privacy $(35-46-1-15.1)$ 00000000Manufacture of Paraphernalia $(35-48-4-8.1)$ 00000000Nonsupport of Child $(35-46-1-5)$ 00000000Obstructing Fireman $(35-44-3-8)$ 00000000Obstructing Traffic $(35-42-2-4)$ 00000000Obstructing Traffic $(35-42-2-4)$ 0000000Obstructing Traffic $(35-44-3-4)$ 0000000Operating Vehicle After Lifetime Forfeiture $(9-30-10-17)$ 000000Operating Vehicle While Intoxicated $(9-30-5-4)$ 00000 | Failure to Appear (35-44-3-6) | 0 | 0 | 0 | 0 |
| Fraud (35-43-5-4) 0 0 0 Fraud on Financial Institution (35-45-5-8) 0 0 0 Home Improvement Fraud (35-43-6-13) 0 0 0 Identity Deception (35-43-5-3.5) 0 0 0 Interference with Custody (35-42-3-4) 0 0 0 Interference with Reporting Crime (35-42-2-5) 0 0 0 Interference with Reporting Crime (35-42-2-5) 0 0 0 Invasion of Privacy (35-46-1-15.1) 0 0 0 0 Manufacture of Paraphernalia (35-48-4-8.1) 0 0 0 0 Nonsupport of Child (35-46-1-5) 0 0 0 0 0 Obscene Performance (35-49-3-1) 0 0 0 0 0 0 Obstructing Fireman (35-44-3-8) 0 0 0 0 0 0 0 Obstructing Traffic (35-42-2-4) 0 0 0 0 0 0 0 0 Obstructing Traffic (35-44-3-4) 0 0 0 0 0 0 0 0 | | 0 | 0 | 0 | 0 |
| Fraud on Financial Institution (35-45-5-8) 0 0 0 0 Home Improvement Fraud (35-43-6-13) 0 0 0 0 0 Identity Deception (35-43-5-3.5) 0 0 0 0 0 0 Interference with Custody (35-42-3-4) 0 < | Forgery (35-43-5-2) | 0 | 0 | 0 | 0 |
| Fraud on Financial Institution $(35-45-5-8)$ 00000Home Improvement Fraud $(35-43-6-13)$ 00000Identity Deception $(35-43-5-3.5)$ 00000Interference with Custody $(35-42-3-4)$ 00000Interference with Reporting Crime $(35-42-2-5)$ 00000Invasion of Privacy $(35-46-1-15.1)$ 00000Manufacture of Paraphernalia $(35-48-4-8.1)$ 00000Nonsupport of Child $(35-46-1-5)$ 00000Nonsupport of Spouse $(35-46-1-6)$ 00000Obscene Performance $(35-49-3-1)$ 00000Obstructing Fireman $(35-44-3-8)$ 00000Obstructing Traffic $(35-42-2-4)$ 00000Operating Vehicle After Lifetime Forfeiture $(9-30-10-17)$ 0000Operating Vehicle While Intoxicated $(9-30-5-4)$ 0000 | Fraud (35-43-5-4) | 0 | 0 | 0 | 1 |
| Identity Deception (35-43-5-3.5) 0 0 0 0 0 Interference with Custody (35-42-3-4) 0 0 0 0 0 0 Interference with Reporting Crime (35-42-2-5) 0 0 0 0 0 0 Invasion of Privacy (35-46-1-15.1) 0 0 0 0 0 0 Manufacture of Paraphernalia (35-48-4-8.1) 0 0 0 0 0 0 Nonsupport of Child (35-46-1-5) 0 0 0 0 0 0 0 0 Nonsupport of Spouse (35-46-1-6) 0 | Fraud on Financial Institution (35-45-5-8) | 0 | 0 | 0 | 0 |
| Interference with Custody (35-42-3-4) 0 | Home Improvement Fraud (35-43-6-13) | 0 | 0 | 0 | 0 |
| Interference with Reporting Crime (35-42-2-5) 0 0 0 0 Invasion of Privacy (35-46-1-15.1) 0 0 0 0 0 Manufacture of Paraphernalia (35-48-4-8.1) 0 0 0 0 0 0 Nonsupport of Child (35-46-1-5) 0 0 0 0 0 0 0 0 Nonsupport of Spouse (35-46-1-6) 0 | Identity Deception (35-43-5-3.5) | 0 | 0 | 0 | 0 |
| Invasion of Privacy (35-46-1-15.1) 0 0 0 0 Manufacture of Paraphernalia (35-48-4-8.1) 0 0 0 0 0 Nonsupport of Child (35-46-1-5) 0 0 0 0 0 0 0 Nonsupport of Spouse (35-46-1-6) 0 0 0 0 0 0 0 0 0 Obscene Performance (35-49-3-1) 0 | Interference with Custody (35-42-3-4) | 0 | 0 | 0 | 0 |
| Invasion of Privacy (35-46-1-15.1) 0 0 0 0 0 Manufacture of Paraphernalia (35-48-4-8.1) 0 0 0 0 0 0 Nonsupport of Child (35-46-1-5) 0 </td <td>Interference with Reporting Crime (35-42-2-5)</td> <td>0</td> <td>0</td> <td>0</td> <td>0</td> | Interference with Reporting Crime (35-42-2-5) | 0 | 0 | 0 | 0 |
| Manufacture of Paraphernalia (35-48-4-8.1) 0< | | 0 | 0 | 0 | 0 |
| Nonsupport of Child (35-46-1-5) 0 <t< td=""><td></td><td>0</td><td>0</td><td>0</td><td>0</td></t<> | | 0 | 0 | 0 | 0 |
| Obscene Performance (35-49-3-1) 0 <t< td=""><td></td><td>0</td><td>0</td><td>0</td><td>0</td></t<> | | 0 | 0 | 0 | 0 |
| Obscene Performance (35-49-3-1) 0 <t< td=""><td>Nonsupport of Spouse (35-46-1-6)</td><td>0</td><td>0</td><td>0</td><td>0</td></t<> | Nonsupport of Spouse (35-46-1-6) | 0 | 0 | 0 | 0 |
| Obstructing Fireman (35-44-3-8) 0 <t< td=""><td></td><td>0</td><td>0</td><td>0</td><td>0</td></t<> | | 0 | 0 | 0 | 0 |
| Obstructing Traffic (35-42-2-4) 0 <t< td=""><td></td><td>0</td><td>0</td><td>0</td><td>0</td></t<> | | 0 | 0 | 0 | 0 |
| Obstruction of Justice (35-44-3-4)0000Operating Vehicle After Lifetime Forfeiture (9-30-10-17)0000Operating Vehicle While Intoxicated (9-30-5-4)0000 | | 0 | - | | 0 |
| Operating Vehicle After Lifetime Forfeiture (9-30-10-17)0000Operating Vehicle While Intoxicated (9-30-5-4)0000 | | ţ | Ş | ÷ | 0 |
| Operating Vehicle While Intoxicated (9-30-5-4)000 | | | - | | 0 |
| | | ţ | | ÷ | 0 |
| | Operating Vehicle While Intoxicated with Prior (9-30-5-3) | 0 | 0 | 0 | 0 |

THE NUMBER OF OFFENSES This Month This Calendar V

| | This M | onth | This Calend | ar Year |
|--|--------|------|-------------|---------|
| | Female | Male | Female | Male |
| Patronizing a Prostitute (35-45-4-3) | 0 | 0 | 0 | 0 |
| Perjury (35-44-2-1) | 0 | 0 | 0 | 0 |
| Possession of Cocaine or Narcotic Drug (35-48-4-6) | 0 | 0 | 0 | 0 |
| Possession of a Controlled Substance (35-48-4-7) | 0 | 0 | 0 | 2 |
| Possession/Use of Legend Drug (16-42-19-13) | 0 | 0 | 0 | 0 |
| Possession of Marijuana, Hash Oil, or Hashish (35-48-4-11) | 0 | 0 | 0 | 0 |
| Possession of Methamphetamines (35-48-4-6.1) | 0 | 1 | 0 | 1 |
| Possession of Paraphernalia (35-48-4-8.3) | 0 | 0 | 0 | 0 |
| Possession of a Syringe (16-42-19-18) | 0 | 0 | 0 | 0 |
| Professional Gambling (35-45-5-3) | 0 | 0 | 0 | 0 |
| Profiting from Adoption (35-46-1-9) | 0 | 0 | 0 | 0 |
| Promoting Professional Gambling (35-45-5-4) | 0 | 0 | 0 | 0 |
| Promoting Prostitution (35-45-4-4) | 0 | 0 | 0 | 0 |
| Prostitution (35-45-4-2) | 0 | 0 | 0 | 0 |
| Public Indecency (35-45-4-1) | 0 | 0 | 0 | 0 |
| Public Nudity (35-45-4-1.5) | 0 | 0 | 0 | 0 |
| Railroad Mischief (35-42-2-5.5) | 0 | 0 | 0 | 0 |
| Receiving Stolen Auto Parts (35-43-4-2.5) | 0 | 0 | 0 | 0 |
| Receiving Stolen Property (35-43-4-2) | 0 | 0 | 0 | 0 |
| Residential Entry (35-43-2-1.5) | 0 | 0 | 0 | 1 |
| Resisting Law Enforcement (35-44-3-3) | 0 | 2 | 1 | 7 |
| Rioting (35-45-1-2) | 0 | 0 | 0 | 0 |
| Sale, Possession, Use of Legend Drug (16-42-19-27) | 0 | 0 | 0 | 0 |
| Selling, Distributing, Exhibiting Obscene Material (35-49-3-1) | 0 | 0 | 0 | 0 |
| Stalking (35-45-10-5) | 0 | 0 | 0 | 0 |
| Theft (35-43-4-2) | 2 | 12 | 3 | 26 |
| Torture or Mutilation of Animal (35-46-3-12) | 0 | 0 | 0 | 0 |
| Trafficking with an Inmate (35-44-3-9) | 0 | 0 | 0 | 0 |
| Unauthorized Possession of Prescription Form (35-48-4-14) | 0 | 0 | 0 | 0 |
| Unauth Entry/Vehicle (35-43-4-2.7) | 0 | 0 | 0 | 0 |
| Voyeurism (35-45-4-5) | 0 | 0 | 0 | 0 |
| Welfare Fraud (35-43-5-7) | 0 | 0 | 0 | 0 |
| Sub-Total | 7 | 32 | 12 | 73 |

LEVEL IV

| Absence From Home Detention (35-38-2.5-10) | 0 | 0 | 0 | 0 |
|---|---|---|---|---|
| Accident/Failure to Stop (9-26-1-8) | 0 | 0 | 0 | 1 |
| Animal Cruelty (35-46-3-12) | 0 | 0 | 0 | 0 |
| Assisting a Criminal (35-44-3-2) | 0 | 0 | 0 | 0 |
| BEATS VERTEBR ANIMAL (35-46-3-12) | 0 | 0 | 0 | 0 |
| Check Deception (35-43-5-5) | 0 | 0 | 0 | 0 |
| Common Nuisance (35-48-4-13) | 0 | 0 | 0 | 0 |
| Computer Trespassing (35-43-2-3) | 0 | 0 | 0 | 0 |
| Counterfeiting a Driver's License (9-24-18-7) | 0 | 0 | 0 | 0 |
| Counterfeiting Auto Registration (9-18-2-42) | 0 | 0 | 0 | 0 |
| Curfew Violation (31-37-2-5) | 0 | 1 | 0 | 1 |
| Deception (35-43-5-3) | 0 | 0 | 0 | 0 |
| Deer w/ Illegal Device (14-22-6-1) | 0 | 0 | 0 | 0 |
| Deer Outside Hours (14-22-6-1) | 0 | 0 | 0 | 0 |
| Disorderly Conduct (35-45-1-3) | 3 | 0 | 5 | 2 |
| Dissemination of Material Harmful to Minor (35-49-3-3) | 0 | 0 | 0 | 0 |
| Driving While Intoxicated (9-11-2-3) | 0 | 1 | 0 | 1 |
| Driving with Suspended License (9-24-19-2) | 0 | 0 | 0 | 0 |
| Exploitation of Dependent/Endangered Adult (35-46-1-12) | 0 | 0 | 0 | 0 |
| Failure to Appear (35-44-3-6) | 0 | 0 | 0 | 0 |
| Failure to Disclose Recruitment (35-46-4-4) | 0 | 0 | 0 | 0 |
| Failure to Respond to Summons (35-44-3-6.5) | 0 | 0 | 0 | 0 |
| False Auto Registration (9-18-2-44) | 0 | 0 | 0 | 0 |
| False Informing (35-44-2-2) | 0 | 2 | 0 | 3 |
| Flag Desecration (35-45-1-4) | 0 | 0 | 0 | 0 |
| - | | | | |

| LEVEL IV (Cont.) | | | IBER OF OFFEN | |
|--|--------|------|---------------|------|
| | This M | | This Calend | |
| | Female | Male | Female | Male |
| Glue Sniffing (35-46-6-2) | 0 | 0 | 0 | (|
| Habitual Disobedience of Parent, Guardian, or | 0 | 1 | 0 | 4 |
| Custodian (Incorrigible) (31-37-2-4) | | | | |
| Harassment (35-45-2-2) | 0 | 0 | 0 | 0 |
| Home Improvement Fraud (35-43-6-12) | 0 | 0 | 0 | 0 |
| Illegal Consumption of Alcohol (7.1-5-7-7) | 2 | 0 | 2 | 3 |
| Illegal Possession of Alcohol (7.1-5-7-7) | 0 | 1 | 2 | 1 |
| Impairment of ID Number (35-43-7-4) | 0 | 0 | 0 | 0 |
| Interference with Custody (35-42-3-4) | 0 | 0 | 0 | 0 |
| Interfering with Law Enforcement Animal (35-46-3-11) | 0 | 0 | 0 | 0 |
| Invasion of Privacy (35-46-1-15.1) | 0 | 0 | 0 | C |
| Leaving Home w/o Permission of Parent, Guardian or | 0 | 6 | 5 | 6 |
| Custodian (Runaway) (31-37-2-2) | | | | |
| Nitrous Oxide Distribution (35-46-6-3) | 0 | 0 | 0 | C |
| Obscene Performance (35-49-3-1) | 0 | 0 | 0 | C |
| Obstructing Medical Emergency (35-44-3-8.5) | 0 | 0 | 0 | C |
| Obstructing Traffic (35-42-2-4) | 0 | 0 | 0 | 0 |
| Official Misconduct (35-44.1-1-1) | 0 | 0 | 0 | 0 |
| Operating Vehicle While Intoxicated (9-30-5-2) | 0 | 0 | 0 | C |
| Operating Vehicle While Intoxicated/Cntrld Sub (9-30-5-1) | 0 | 0 | 0 | 0 |
| Operating Vehicle w/o License (9-24-18-1) | 0 | 3 | 0 | 4 |
| Operating Vehicle w/o Proof of Financial (9-25-8-2) | 0 | 0 | 0 | C |
| Operating Vehicle w/o Registration/Plates (9-18-2-43) | 0 | 0 | 0 | 0 |
| Possession of Marijuana, Hash Oil, or Hashish (35-48-4-11) | 1 | 1 | 1 | 5 |
| Possession of Paraphernalia (35-48-4-8.3) | 1 | 0 | 2 | 2 |
| Possession of Substance Represented to be a | 0 | 0 | 0 | 0 |
| Controlled Substance (35-48-4-4.6) | | - | | |
| Possession, Purchase, Accepting Tobacco (35-46-1-10.5) | 0 | 0 | 0 | 0 |
| Probation Violation | 6 | 27 | 7 | 61 |
| Public Intoxication (7.1-5-1-3) | 3 | 0 | 3 | 1 |
| Receiving Unidentified Property (35-43-7-5) | 0 | 0 | 0 | 0 |
| Reckless Driving (9-21-8-52) | 0 | 1 | 0 | 1 |
| Refusal to Aid Officer (35-44-3-7) | 0 | 0 | 0 | 0 |
| Refusal to Identify Self (34-28-5-3.5) | 0 | 0 | 0 | 0 |
| Selling, Distributing, Exhibiting Obscene Material (35-49-3-1) | 0 | 0 | 0 | 0 |
| Synthetic Drug | 0 | 0 | 0 | 0 |
| Taking Deer/Turkey (14-22-6-1) | 0 | 0 | 0 | 0 |
| Tattooing a Minor (35-42-2-7) | 0 | 0 | 0 | 0 |
| Torture, Kill, Mutilate an Animal (35-46-3-12) | 0 | 0 | 0 | 0 |
| Unauthorized Possession of Prescription (35-48-4-14) | 0 | 0 | 0 | 0 |
| Unlawful Entry of Motor Vehicle (35-43-4-2.7) | 0 | 0 | 0 | C |
| Unlawful Gambling (35-45-5-2) | 0 | 0 | 0 | 0 |
| Unlawful Use of Railroad Right of Way (8-3-15-3) | 0 | 0 | 0 | 0 |
| Vending Machine Vandalism (35-43-4-7) | 0 | 0 | 0 | 0 |
| Violation of Compulsory School | 0 | 2 | 0 | 2 |
| Attendence Law (Truancy) (31-37-2-3) | | | | |
| Violation Home Detention | 0 | 0 | 0 | 0 |
| Violation Suspended Commitment to DOC | 0 | 0 | 0 | 0 |
| Voyeurism (35-45-4-5) | 0 | 0 | 0 | 0 |
| | 0 | 0 | 0 | 0 |
| Welfare Fraud (35-45-5-7) Sub-Tot: | - | 46 | 27 | 98 |

GRAND TOTAL NUMBER OF OFFENSES

Source: SAS - mnthadm4_by_offense.pgm

Indiana Department of Correction Table 17 Number of Juvenile Offenders by Most Serious Offense Committed to the Indiana Department of Correction

February 2016

| MOST SERIOUS OFFENSE (Citation Code) | THE NUMBER OF JUVENILES | | | | |
|---|-------------------------|------|-------------|----------|--|
| | This M | onth | This Calenc | lar Year | |
| LEVEL I | Female | Male | Female | Male | |
| Aggravated Battery (35-42-2-1.5) | 0 | 0 | 0 | 0 | |
| Arson (35-43-1-1) | 0 | 0 | 0 | 0 | |
| Battery (35-42-2-1) | 0 | 0 | 1 | 1 | |
| Battery by Bodily Waste (35-42-2-6) | 0 | 0 | 0 | 0 | |
| Burglary (35-43-2-1) | 0 | 5 | 0 | 10 | |
| Carjacking (35-42-5-2) | 0 | 0 | 0 | 0 | |
| Carrying Handgun w/o License (35-47-2-1) | 0 | 2 | 0 | 3 | |
| Changing, Altering, Removing, Obliterating ID | 0 | 0 | 0 | 0 | |
| of Handgun (35-47-2-18) | | | | | |
| Child Exploitation (35-42-4-4) | 0 | 0 | 0 | 0 | |
| Child in Possession of Handgun (35-47-10-5) | 0 | 2 | 0 | 2 | |
| Child Molesting (35-42-4-3) | 0 | 2 | 0 | 4 | |
| Child Seduction (35-42-4-7) | 0 | 0 | 0 | 0 | |
| Child Selling (35-46-1-4) | 0 | 0 | 0 | 0 | |
| Child Solicitation (35-42-4-6) | 0 | 0 | 0 | 0 | |
| Consumer Product Tampering (35-45-8-3) | 0 | 0 | 0 | 0 | |
| Criminal Confinement (35-42-3-3) | 0 | 0 | 0 | 0 | |
| Criminal Gang Intimidation (35-45-9-4) | 0 | 0 | 0 | 0 | |
| Criminal Deviate Conduct (35-42-4-2) | 0 | 0 | 0 | 0 | |
| Criminal Recklessness (35-42-2-2) | 0 | 0 | 0 | 1 | |
| Dealing in a Sawed-Off Shotgun (35-47-5-4.1) | 0 | 0 | 0 | 0 | |
| Distribution of a Destructive Device (IC 35-47.5-5-5) | 0 | 0 | 0 | 0 | |
| Domestic Battery (35-42-2-1.3) | 0 | 0 | 0 | 0 | |
| Driving While Intoxicated Resulting in Death (9-30-5-5) | 0 | 0 | 0 | 0 | |
| False, Altering Handgun License (35-47-2-22) | 0 | 0 | 0 | 0 | |
| False Application for Handgun (35-47-2-8) | 0 | 0 | 0 | 0 | |
| Feticide (35-42-1-6) | 0 | 0 | 0 | 0 | |
| Handgun, False Information (35-47-2-17) | 0 | 0 | 0 | 0 | |
| Incest (35-46-1-3) | 0 | 0 | 0 | 0 | |
| Interference with Custody (35-42-3-4) | 0 | 0 | 0 | 0 | |
| Intimidation (35-45-2-1) | 0 | 0 | 0 | 0 | |
| Involuntary Manslaughter (35-42-1-4) | 0 | 0 | 0 | 0 | |
| Kidnapping (35-42-3-2) | 0 | 0 | 0 | 0 | |
| Murder (35-42-1-1) | 0 | 0 | 0 | 0 | |
| Neglect of a Dependent (35-46-1-4) | 0 | 0 | 0 | 0 | |
| Operation of a Machine Gun/Hurling a Bomb (35-47-5-9) | 0 | 0 | 0 | 0 | |
| Overpass Mischief (35-42-2-5) | 0 | 0 | 0 | 0 | |
| Pointing a Firearm (35-47-4-3) | 0 | 0 | 0 | 0 | |
| Possession of Firearm on School Property (35-47-9-2) | 0 | 0 | 0 | 0 | |
| Possession of a Machine Gun or Bomb (35-47-5-9) | 0 | 0 | 0 | 0 | |
| Rape (35-42-4-1) | 0 | 0 | 0 | 0 | |
| Reckless Homicide (35-42-1-5) | 0 | 0 | 0 | 0 | |
| Resisting Law Enforcement (35-44-3-3) | 0 | 0 | 0 | 0 | |
| Robbery (35-42-5-1) | 0 | 6 | 0 | 10 | |
| | 0 | 0 | 0 | 10 | |

| LEVEL I (Cont.) | THE NUMBER OF JUVENILES | | | |
|---|-------------------------|-------|-------------|----------|
| | This M | Ionth | This Calend | lar Year |
| | Female | Male | Female | Male |
| Sell, Manufacture, Possess, Purchase Explosive (35-47-5-1) | 0 | 0 | 0 | 0 |
| Sell, Transfer, HIV Blood (35-42-1-7) | 0 | 0 | 0 | 0 |
| Selling, Transferring, Giving Handgun to Under 18 (35-47-2-7) | 0 | 0 | 0 | 0 |
| Sexual Battery (35-42-4-8) | 0 | 0 | 0 | 0 |
| Sexual Misconduct (35-44-1-5) | 0 | 0 | 0 | 0 |
| Sexual Misconduct with a Minor (35-42-4-9) | 0 | 0 | 0 | 0 |
| Stalking (35-45-10-5) | 0 | 0 | 0 | 0 |
| Strangulation (35-42-2-9) | 0 | 0 | 0 | 0 |
| Unlawful Delivery of Confiscated Firearm (35-47-3-4) | 0 | 0 | 0 | 0 |
| Unlawful Use of Body Armor (35-47-5-13) | 0 | 0 | 0 | 0 |
| Unlawful Use of Stun Gun (35-47-8-5) | 0 | 0 | 0 | 0 |
| Vicarious Sexual Gratification (35-42-4-5) | 0 | 0 | 0 | 0 |
| Voluntary Manslaughter (35-42-1-3) | 0 | 0 | 0 | 0 |
| Sub-Total | 0 | 17 | 1 | 31 |
| | | | | |
| LEVEL II | | | | |
| Assisting a Criminal (35-44-3-2) | 0 | 0 | 0 | 0 |
| Chinese Throwing Star (35-47-5-12) | 0 | 0 | 0 | 0 |
| Criminal Gang Activity (35-45-9-3) | 0 | 0 | 0 | 0 |
| Criminal Recklessness (35-42-2-2) | 0 | 0 | 0 | 0 |
| Dealing Anabolic Steroid (16-42-19-27) | 0 | 0 | 0 | 0 |
| Dealing in a Schedule I, II, or III Controlled | 0 | 0 | 0 | 0 |
| Substance (35-48-4-2) | | | | |
| Dealing in a Schedule IV Controlled Substance (35-48-4-3) | 0 | 0 | 0 | 0 |
| Dealing in a Schedule V Controlled Substance (35-48-4-4) | 0 | 0 | 0 | 0 |
| Dealing in a Substance Represented to be a | 0 | 0 | 0 | 0 |
| Controlled Substance (35-48-4-4.5) | | | | |
| Dealing in Cocaine or Narcotic Drug (35-48-4-1) | 0 | 0 | 0 | 0 |
| Dealing in Marijuana, Hash Oil, or Hashish (35-48-4-10) | 0 | 0 | 0 | 0 |
| Dealing Methamphetamine (35-48-4-1.1) | 0 | 0 | 0 | 0 |
| Delivery of Weapon to Intoxicated Person (35-47-4-1) | 0 | 0 | 0 | 0 |
| Escape/Failure to Return to Lawful Detention (35-44-3-5) | 1 | 1 | 1 | 3 |
| Interference with Custody (35-42-3-4) | 0 | 0 | 0 | 0 |
| Intimidation (35-45-2-1) | 0 | 0 | 0 | 4 |
| Knife with Automatic Blade (35-47-5-2) | 0 | 0 | 0 | 0 |
| Loan Sharking (35-45-7-2) | 0 | 0 | 0 | 0 |
| Maintaining a Common Nuisance (35-48-4-13) | 0 | 0 | 0 | 0 |
| Manufacture, Distribution, Possession of a Substance | 0 | 0 | 0 | 0 |
| Represented to be a Controlled Substance (35-48-4-4.6) | | | | |
| Neglect of a Dependent (35-46-1-4) | 0 | 0 | 0 | 0 |
| Possession of a Controlled Substance (35-48-4-7) | 0 | 1 | 0 | 1 |
| Possession of a Knife on School Property (35-47-5-2.5) | 0 | 0 | 0 | 0 |
| Poss precursors w/intent to manufacture etc. (35-48-4-14.5) | 0 | 0 | 0 | 0 |
| Promoting Prostitution (35-45-4-4) | 0 | 0 | 0 | 0 |
| Purchase, Possession or Sale of Stun Gun (35-47-8-5) | 0 | 0 | 0 | 0 |
| Resisting Law Enforcement (35-44-3-3) | 0 | 2 | 0 | 3 |
| Rioting with a Deadly Weapon (35-45-1-2) | 0 | 0 | 0 | 0 |
| Sale, Possession, Use of Legend Drug (16-42-19-27) | 0 | 0 | 0 | 0 |
| Sexual Misconduct with a Minor (35-42-4-9) | 0 | 0 | 0 | 0 |
| Stalking (35-45-10-5) | 0 | 0 | 0 | 0 |
| Trafficking with an Inmate (35-44-3-9) | 0 | 0 | 0 | 0 |
| Use of Stun Gun in Commission of a Crime (35-47-8-5) | 0 | 0 | 0 | 0 |
| Sub-Total | 1 | 4 | 1 | 11 |
| Sub-10tai | 1 | - | I | 11 |

| THE NUMBER OF | JUVENILES |
|---------------|-----------|
|---------------|-----------|

| | | | OF JUVENILE. | |
|---|--------|------|--------------|----------|
| | This M | onth | This Calence | lar Year |
| LEVEL III | Female | Male | Female | Male |
| Accident/Failure to Stop (9-26-1-8) | 0 | 0 | 0 | 0 |
| Accident, Property Damage with Injury (9-26-1-8) | 0 | 0 | 0 | 0 |
| Altering or Damaging Computer (35-43-1-4) | 0 | 0 | 0 | 0 |
| Auto Theft, Receiving Stolen Parts (35-43-4-2.5) | 0 | 3 | 0 | 6 |
| Battery (35-42-2-1) | 2 | 1 | 3 | 2 |
| Beastiality | 0 | 0 | 0 | 0 |
| Bribery (35-44-1-1) | 0 | 0 | 0 | 0 |
| Burglary (35-43-2-1) | 0 | 0 | 0 | 0 |
| Check Deception (35-43-5-5) | 0 | 0 | 0 | 0 |
| Check Fraud (35-43-5-12) | 0 | 0 | 0 | 0 |
| Child Exploitation (35-42-4-4) | 0 | 0 | 0 | 0 |
| Controlled Substance Registration (35-48-4-14) | 0 | 0 | 0 | 0 |
| Conversion (35-43-4-3) | 0 | 0 | 0 | 0 |
| Criminal Mischief (35-43-1-2) | 2 | 2 | 3 | 2 |
| Criminal Recklessness (35-42-2-2) | 0 | 0 | 0 | 0 |
| Criminal Trespass (35-43-2-2) | 0 | 1 | 0 | 3 |
| Dealing in Altered Property (35-43-4-2.3) | 0 | 0 | 0 | 0 |
| Dealing in Marijuana, Hash Oil, or Hashish (35-48-4-10) | 0 | 0 | 0 | 0 |
| Dealing in Paraphernalia (35-48-4-8.5) | 0 | 0 | 0 | 0 |
| Distribution of Material Harmful to Minor (35-49-3-3) | 0 | 0 | 0 | 0 |
| Escape/Failure to Return to Lawful Detention (35-44-3-5) | 0 | 2 | 1 | 4 |
| Failure to Appear (35-44-3-6) | 0 | 0 | 0 | 0 |
| False Reporting (35-44-2-2) | 0 | 0 | 0 | 0 |
| Forgery (35-43-5-2) | 0 | 0 | 0 | 0 |
| Fraud (35-43-5-4) | 0 | 0 | 0 | 1 |
| Fraud on Financial Institution (35-45-5-8) | 0 | 0 | 0 | 0 |
| Home Improvement Fraud (35-43-6-13) | 0 | 0 | 0 | 0 |
| Identity Deception (35-43-5-3.5) | 0 | 0 | 0 | 0 |
| Interference with Custody (35-42-3-4) | 0 | 0 | 0 | 0 |
| Interference with Reporting Crime (35-45-2-5) | 0 | 0 | 0 | 0 |
| Invasion of Privacy (35-46-1-15.1) | 0 | 0 | 0 | 0 |
| Manufacture of Paraphernalia (35-48-4-8.1) | 0 | 0 | 0 | 0 |
| Nonsupport of Child (35-46-1-5) | 0 | 0 | 0 | 0 |
| Nonsupport of Spouse (35-46-1-6) | 0 | 0 | 0 | 0 |
| Obscene Performance (35-49-3-1) | 0 | 0 | 0 | 0 |
| Obstructing Fireman (35-44-3-8) | 0 | 0 | 0 | 0 |
| Obstructing Traffic (35-42-2-4) | 0 | 0 | 0 | 0 |
| Obstruction of Justice (35-44-3-4) | 0 | 0 | 0 | 0 |
| Operating Vehicle After Lifetime Forfeiture (9-30-10-17) | 0 | 0 | 0 | 0 |
| Operating Vehicle While Intoxicated (9-30-5-4) | 0 | 0 | 0 | 0 |
| Operating Vehicle While Intoxicated with Prior (9-30-5-3) | 0 | 0 | 0 | 0 |

THE NUMBER OF JUVENILES

| LEVEL III (Cont.) | THE NUMBER OF JUVENILES | | | | |
|--|-------------------------|------|--------------------|------|--|
| | This M | onth | This Calendar Year | | |
| | Female | Male | Female | Male | |
| Patronizing a Prostitute (35-45-4-3) | 0 | 0 | 0 | 0 | |
| Perjury (35-44-2-1) | 0 | 0 | 0 | 0 | |
| Possession of Cocaine or Narcotic Drug (35-48-4-6) | 0 | 0 | 0 | 0 | |
| | | | | | |
| Possession of a Controlled Substance (35-48-4-7) | 0 | 0 | 0 | 0 | |
| Possession of Marijuana, Hash Oil, or Hashish (35-48-4-11) | 0 | 0 | 0 | 0 | |
| Possession of Methamphetamine (35-48-4-6.1) | 0 | 1 | 0 | 1 | |
| Possession of Paraphernalia (35-48-4-8.3) | 0 | 0 | 0 | 0 | |
| Possession/Use of Legend Drug (16-42-19-13) | 0 | 0 | 0 | 0 | |
| Possession of a Syringe (16-42-19-18) | 0 | 0 | 0 | 0 | |
| Professional Gambling (35-45-5-3) | 0 | 0 | 0 | 0 | |
| Profiting from Adoption (35-46-1-9) | 0 | 0 | 0 | 0 | |
| Promoting Professional Gambling (35-45-5-4) | 0 | 0 | 0 | 0 | |
| Promoting Prostitution (35-45-4-4) | 0 | 0 | 0 | 0 | |
| Prostitution (35-45-4-2) | 0 | 0 | 0 | 0 | |
| Public Indecency (35-45-4-1) | 0 | 0 | 0 | 0 | |
| Public Nudity (35-45-4-1.5) | 0 | 0 | 0 | 0 | |
| Railroad Mischief (35-42-2-5.5) | 0 | 0 | 0 | 0 | |
| Receiving Stolen Property (35-43-4-2) | 0 | 0 | 0 | 0 | |
| Residential Entry (35-43-2-1.5) | 0 | 0 | 0 | 0 | |
| Resisting Law Enforcement (35-44-3-3) | 0 | 1 | 0 | 2 | |
| Rioting (35-45-1-2) | 0 | 0 | 0 | 0 | |
| Sale, Possession, Use of Legend Drug (16-42-19-27) | 0 | 0 | 0 | 0 | |
| | | - | | | |
| Selling, Distributing, Exhibiting Obscene Material (35-49-3-1) | 0 | 0 | 0 | 0 | |
| Stalking (35-45-10-5) | 0 | 0 | 0 | 0 | |
| Theft (35-43-4-2) | 2 | 5 | 3 | 9 | |
| Torture or Mutilation of Animal (35-46-3-12) | 0 | 0 | 0 | 0 | |
| Trafficking with an Inmate (35-44-3-9) | 0 | 0 | 0 | 0 | |
| Unauth Entry/Vehicle (35-43-4-2.7) | 0 | 0 | 0 | 0 | |
| Unauthorized Possession of Prescription Form (35-48-4-14) | 0 | 0 | 0 | 0 | |
| Voyeurism (35-45-4-5) | 0 | 0 | 0 | 0 | |
| Welfare Fraud (35-43-5-7) | 0 | 0 | 0 | 0 | |
| Sub-Total | 6 | 16 | 10 | 30 | |
| | | | | | |
| LEVEL IV | | | | | |
| Absence From Home Detention (35-38-2.5-10) | 0 | 0 | 0 | 0 | |
| Accident/Failure to Stop (9-26-1-8) | 0 | 0 | 0 | 0 | |
| Assisting a Criminal (35-44-3-2) | 0 | 0 | 0 | 0 | |
| BEATS VERTEBR ANIMAL (35-46-3-12) | 0 | 0 | 0 | 0 | |
| Check Deception (35-43-5-5) | 0 | 0 | 0 | 0 | |
| Common Nuisance (35-48-4-13) | 0 | 0 | 0 | 0 | |
| Computer Trespassing (35-43-2-3) | 0 | 0 | 0 | 0 | |
| Counterfeiting a Driver's License (9-24-18-7) | 0 | 0 | 0 | 0 | |
| Counterfeiting Auto Registration (9-18-2-42) | 0 | 0 | 0 | 0 | |
| Curfew Violation (31-37-2-5) | 0 | 0 | 0 | 0 | |
| Deception (35-43-5-3) | 0 | 0 | 0 | 0 | |
| Disorderly Conduct (35-45-1-3) | 1 | 0 | 1 | 0 | |
| Dissemination of Material Harmful to Minor (35-49-3-3) | 0 | 0 | 0 | 0 | |
| Driving with Suspended License (9-24-19-2) | 0 | 0 | 0 | 0 | |
| Exploitation of Dependent/Endangered Adult (35-46-1-12) | 0 | 0 | 0 | | |
| | - | - | | 0 | |
| Failure to Appear (35-44-3-6) | 0 | 0 | 0 | 0 | |
| Failure to Disclose Recruitment (35-46-4-4) | 0 | 0 | 0 | 0 | |
| Failure to Respond to Summons (35-44-3-6.5) | 0 | 0 | 0 | 0 | |
| False Auto Registration (9-18-2-44) | 0 | 0 | 0 | 0 | |
| False Informing (35-44-2-2) | 0 | 0 | 0 | 0 | |
| Flag Desecration (35-45-1-4) | 0 | 0 | 0 | 0 | |
| | | | | | |

| LEVEL IV (Cont.) THE | | | HE NUMBER OF JUVENILES | | |
|--|--------|------------|------------------------|--------------------|--|
| | This M | This Month | | This Calendar Year | |
| | Female | Male | Female | Male | |
| Glue Sniffing (35-46-6-2) | 0 | 0 | 0 | 0 | |
| Habitual Disobedience of Parent, Guardian, or | 0 | 0 | 0 | 0 | |
| Custodian (Incorrigible) (31-37-2-4) | | | | | |
| Harassment (35-45-2-2) | 0 | 0 | 0 | 0 | |
| Home Improvement Fraud (35-43-6-12) | 0 | 0 | 0 | 0 | |
| Illegal Consumption of Alcohol (7.1-5-7-7) | 0 | 0 | 0 | 0 | |
| Illegal Possession of Alcohol (7.1-5-7-7) | 0 | 0 | 0 | 0 | |
| Impairment of ID Number (35-43-7-4) | 0 | 0 | 0 | 0 | |
| Interference with Custody (35-42-3-4) | 0 | 0 | 0 | 0 | |
| Interfering with Law Enforcement Animal (35-46-3-11) | 0 | 0 | 0 | 0 | |
| Invasion of Privacy (35-46-1-15.1) | 0 | 0 | 0 | 0 | |
| Leaving Home w/o Permission of Parent, Guardian or | 0 | 0 | 0 | 0 | |
| Custodian (Runaway) (31-37-2-2) | | | | | |
| Nitrous Oxide Distribution (35-46-6-3) | 0 | 0 | 0 | 0 | |
| Obscene Performance (35-49-3-1) | 0 | 0 | 0 | 0 | |
| Obstructing Medical Emergency (35-44-3-8.5) | 0 | 0 | 0 | 0 | |
| Obstructing Traffic (35-42-2-4) | 0 | 0 | 0 | 0 | |
| Operating Vehicle While Intoxicated (9-30-5-2) | 0 | 1 | 0 | 1 | |
| Operating Vehicle While Intoxicated/Cntrld Sub (9-30-5-1) | 0 | 0 | 0 | 0 | |
| Operating Vehicle w/o License (9-24-18-1) | 0 | 0 | 0 | 0 | |
| Operating Vehicle w/o Proof of Financial (9-25-8-2) | 0 | 0 | 0 | 0 | |
| Operating Vehicle w/o Registration/Plates (9-18-2-43) | 0 | 0 | 0 | 0 | |
| Possession of Marijuana, Hash Oil, or Hashish (35-48-4-11) | 1 | 1 | 1 | 4 | |
| Possession of Paraphernalia (35-48-4-8.3) | 1 | 0 | 2 | 0 | |
| Possession of Substance Represented to be a | 0 | 0 | 0 | 0 | |
| Controlled Substance (35-48-4-4.6) | | - | - | | |
| Possession, Purchase, Accepting Tobacco (35-46-1-10.5) | 0 | 0 | 0 | 0 | |
| Probation Violation | 0 | 0 | 0 | 0 | |
| Public Intoxication (7.1-5-1-3) | 0 | 0 | 0 | 1 | |
| Receiving Unidentified Property (35-43-7-5) | 0 | 0 | 0 | 0 | |
| Reckless Driving (9-21-8-52) | 0 | 1 | 0 | 1 | |
| Refusal to Aid Officer (35-44-3-7) | 0 | 0 | 0 | 0 | |
| Refusal to Identify Self (34-28-5-3.5) | 0 | 0 | 0 | 0 | |
| Selling, Distributing, Exhibiting Obscene Material (35-49-3-1) | 0 | 0 | 0 | 0 | |
| Synthetic Drug | 0 | 0 | 0 | 0 | |
| Torture, Kill, Mutilate an Animal (35-46-3-12) | 0 | 0 | 0 | 0 | |
| Unauthorized Possession of Prescription (35-48-4-14) | 0 | 0 | 0 | 0 | |
| Unlawful Entry of Motor Vehicle (35-43-4-2.7) | 0 | 0 | 0 | 0 | |
| Unlawful Gambling (35-45-5-2) | 0 | 0 | 0 | 0 | |
| Unlawful Use of Railroad Right of Way (8-3-15-3) | 0 | 0 | 0 | 0 | |
| Vending Machine Vandalism (35-43-4-7) | 0 | 0 | 0 | 0 | |
| Violation of Compulsory School | 0 | 0 | 0 | 0 | |
| Attendance Law (Truancy) (31-37-2-3) | 0 | 0 | 0 | 0 | |
| Violation Home Detention | 0 | 0 | 0 | 0 | |
| Violation Suspended Commitment to DOC | 0 | 0 | 0 | 0 | |
| Volution Suspended Communent to DOC Voyeurism (35-45-4-5) | 0 | 0 | 0 | 0 | |
| Welfare Fraud (35-45-5-7) | 0 | 0 | 0 | 0 | |
| NO SENTENCE DATA | 0 | 0 | 0 | 0 | |
| | - | | | - | |
| Sub-Te | otal 3 | 3 | 4 | 7 | |

GRAND TOTAL NUMBER OF JUVENILES

10

16 Source: SAS - mnthadm4.mso

79

Indiana Department of Correction Table 18 Juvenile Female New Commitments

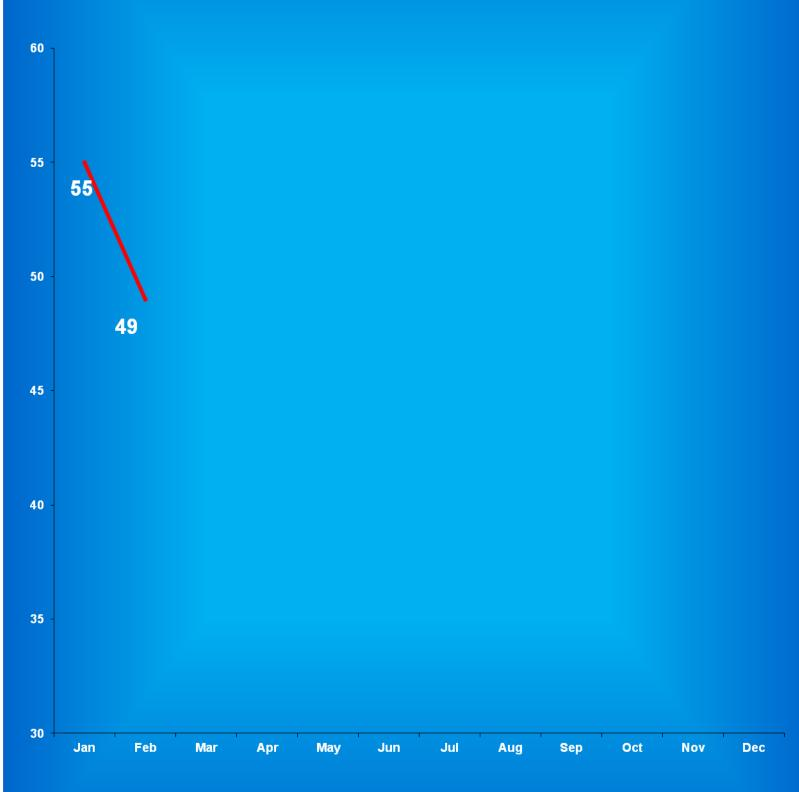
| <u>Month</u> January | <u>2012</u> 10 | <u>2013</u> 18 | <u>2014</u> 10 | <u>2015</u> 3 | <u>2016</u> 6 |
|-------------------------|-------------------|-------------------|--------------------------|------------------|------------------|
| February | 13 | 13 | 9 | 8 | 10 |
| March | 15 | 11 | 7 | 4 | |
| April | 12 | 13 | 15 | 10 | |
| May | 14 | 13 | 11 | 12 | |
| June | 9 | 13 | 8 | 6 | |
| July | 12 | 20 | 14 | 5 | |
| August | 16 | 23 | 10 | 10 | |
| September | 8 | 6 | 5 | 13 | |
| October | 18 | 10 | 8 | 0 | |
| November | 7 | 5 | 5 | 11 | |
| December | <u>7</u> | <u>12</u> | <u>13</u> | <u>11</u> | |
| TOTALS | 141 | 157 | 115 | 93 | 16 |

Source:

SAS - mnthadm4.pgm

Indiana Department of Correction Graph G

Average Daily Juvenile Female Offender Populations Calendar Year 2016



(29)

Indiana Department of Correction Table 19 Juvenile Male New Commitments

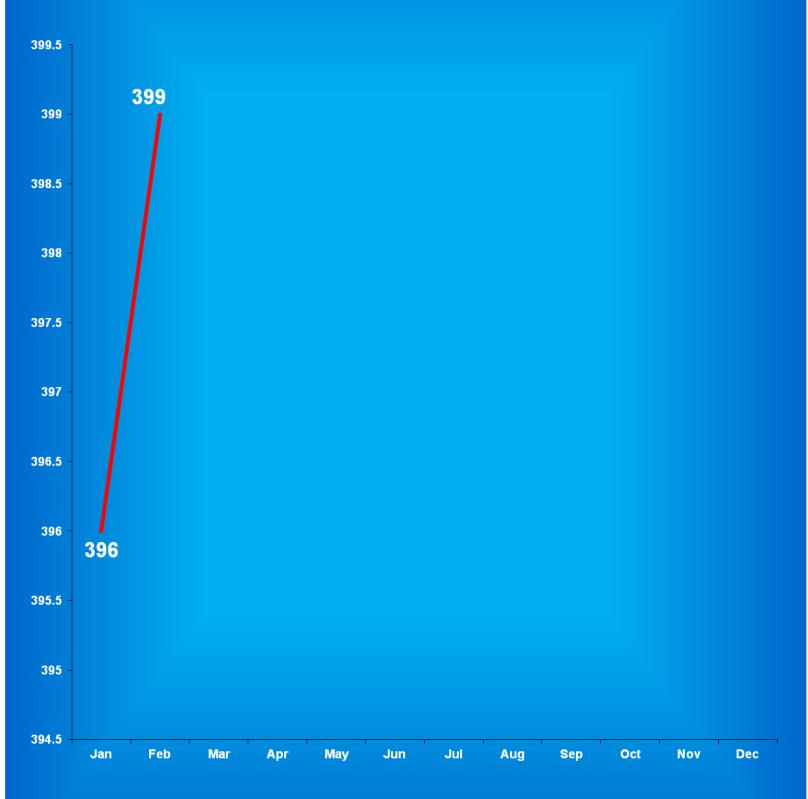
| <u>Month</u> January | <u>2012</u> 63 | <u>2013</u> 76 | <u>2014</u> 58 | <u>2015</u> 35 | <u>2016</u> 39 |
|-------------------------|-------------------|-------------------|-------------------|-------------------|-------------------|
| February | 71 | 45 | 46 | 26 | 40 |
| March | 75 | 82 | 30 | 32 | |
| April | 56 | 47 | 53 | 43 | |
| May | 69 | 74 | 47 | 37 | |
| June | 77 | 45 | 55 | 41 | |
| July | 48 | 68 | 46 | 50 | |
| August | 90 | 44 | 42 | 31 | |
| September | 66 | 31 | 43 | 42 | |
| October | 85 | 74 | 48 | 45 | |
| November | 47 | 59 | 40 | 41 | |
| December | <u>44</u> | <u>40</u> | <u>40</u> | <u>40</u> | |
| TOTALS | 791 | 685 | 548 | 463 | 79 |

Source:

SAS - mnthadm4.pgm

Indiana Department of Correction Graph H

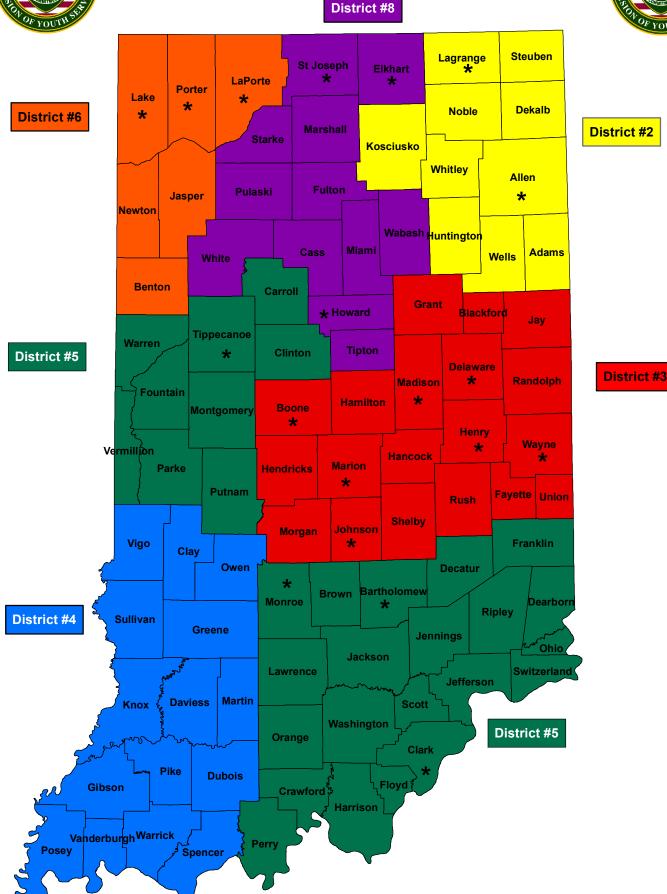
Average Daily Juvenile Male Offender Populations Calendar Year 2016











Created August 18, 2014

Indiana Department of Correction Table 20 Juvenile Parole Caseload on March 01, 2016

| | Indian | a Parolees | Other Jurisdiction |
|--|----------|---------------|---|
| | Juvenile | Juvenile | Juvenile Juvenile |
| Juvenile Reintergration Districts | Male | Female | <u>Male Female Tota</u> |
| Interstate Compact (RD0)* | 0 | 0 | 9 2 11 |
| | | | District Supervision Breakdown as follows: |
| Juv Reintergration District 2 | 13 | 0 | 0 1 14 |
| Juv Reintergration District 3 | 10 | 0 | 5 0 15 |
| Juv Reintergration District 4 | 6 | 1 | 3 1 11 |
| Juv Reintergration District 5 | 3 | 0 | 0 0 3 |
| Juv Reintergration District 6 | 3 | 0 | 1 0 4 |
| Juv Reintergration District 8 | 5 | 1 | 0 0 6 |
| Total | 40 | 2 | 9 2 53 |

Total Juvenile Parole Population on the First Day of Each Month

| | Indian | a Parolees | Other Jurisdiction | | |
|---------------------------|----------|---------------|--------------------|---------------|--------------|
| | Juvenile | Juvenile | Juvenile | Juvenile | |
| <u>Calendar Year 2016</u> | Male | Female | Male | Female | <u>Total</u> |
| January | 46 | 1 | 10 | 2 | 59 |
| February | 44 | 2 | 9 | 2 | 57 |
| March | 40 | 2 | 9 | 2 | 53 |

* Includes Indiana parolees who are serving their parole in another state, as well as offenders from other States being supervised in Indiana (Interstate Compact)

Sources: Juvenile Services Parole Division SAS - juvparl2.pgm Indiana Department of Correction Indiana Government Center South, Room E334 302 W. Washington Street Indianapolis, IN 46204

> Prepared by: Josh Spear, Research Analyst (317) 234-4417 jspear2@idoc.IN.gov

This report and previous reports may be found at:

http://www.in.gov/idoc/2376.htm





The Indiana Department of Correction advances public safety and successful re-entry through dynamic supervision, programming, and partnerships.