Indiana Department of Correction

Division of Research & Technology





Offender Population Statistical Report
- January 2016 -

Bruce Lemmon, Commissioner

Indiana Department of Correction Indiana Government Center South, Room E334 302 W. Washington Street Indianapolis, IN 46204

Prepared by:
Josh Spear, Research Analyst
(317) 234-4417
jspear2@idoc.in.gov

This report and previous reports may be found at:

http://www.in.gov/idoc/2376.htm



Definitions

For the purpose of this report, the following definitions apply:

<u>Admission</u> – The means by which an offender enters the custody or jurisdiction of the Indiana Department of Correction. For this report, with the exception of the return of an escapee, this does not include a return from a temporary absence.

<u>Average Daily Population</u> – The sum of the daily beginning counts for a month, divided by that month's number of daily beginning counts.

<u>Beginning Count</u> – The number of offenders physically present at the beginning of the day (ie, 0000:01 hours). <u>Class A Felony</u> – An offense whereby a person convicted of this felony shall be imprisoned for a fixed term of thirty years, with not more than twenty years added for aggravating circumstances, or not more than ten years subtracted for mitigating circumstances.

<u>Class B Felony</u> – An offense whereby a person convicted of this felony shall be imprisoned for a fixed term of ten years, with not more than ten years added for aggravating circumstances, or not more than four years subtracted for mitigating circumstances.

<u>Class C Felony</u> – An offense whereby a person convicted of this felony shall be imprisoned for a fixed term of four years, with not more than four years added for aggravating circumstances, or not more than two years subtracted for mitigating circumstances.

<u>Class D Felony</u> – An offense whereby a person convicted of this felony shall be imprisoned for a fixed term of one and one-half years, with not more than one and one-half years added for aggravating circumstances, or not more than one year subtracted for mitigating circumstances.

<u>Class 1 Felony</u> – An offense whereby a person convicted of this felony shall be imprisoned with a sentence range of 20-40 years, with not more than twenty years added as a habitual offender enhancement.

<u>Class 2 Felony</u> – An offense whereby a person convicted of this felony shall be imprisoned with a sentence range of 10-30 years, with not more than twenty years added as a habitual offender enhancement.

<u>Class 3 Felony</u> – An offense whereby a person convicted of this felony shall be imprisoned with a sentence range of 3-16 years, with not more than twenty years added as a habitual offender enhancement.

<u>Class 4 Felony</u> – An offense whereby a person convicted of this felony shall be imprisoned with a sentence range of 2-12 years, with not more than twenty years added as a habitual offender enhancement.

<u>Class 5 Felony</u> – An offense whereby a person convicted of this felony shall be imprisoned with a sentence range of 1-6 years, with not more than six years added as a habitual offender enhancement.

<u>Class 6 Felony</u> – An offense whereby a person convicted of this felony shall be imprisoned with a sentence range of 0.5-2.5 years, with not more than six years added as a habitual offender enhancement.

<u>Contracted Beds</u> - Those offenders who have been committed to the Indiana Department of Correction, but are housed in a local work release facility under contract of a 3rd party provider.

<u>County Jail "Back-ups" (Jail Bed Count)</u> – Those offenders who have been committed to the Indiana Department of Correction, but are housed in a county jail until they can be transferred to a Department of Correction intake facility. The county receives \$35.00 per day, per offender, to house these offenders.

Ending Count – The number of offenders physically present at the end of the day (ie, 2400:00 hours).

Felon – A person convicted in any jurisdiction who might have been imprisoned for more than one year.

<u>Murder</u> - An offense whereby a person convicted of this felony shall be imprisoned for a fixed term of fifty-five years, with not more than ten years added for aggravating circumstances, or not more than ten years subtracted for mitigating circumstances.

Definitions Continued

<u>Operational Capacity</u> – The total bed capacity of the facility. The capacity of a facility is the number of beds authorized for safe and efficient operation of the facility.

<u>Pre-Dispositional</u> – An individual ordered by the Court to the Indiana Department of Correction for evaluation prior to sentencing.

<u>Release</u> – The means by which an offender leaves the custody or jurisdiction of the Indiana Department of Correction. For this report, with the exception of an escape, this does not include a temporary absence.

<u>Safekeeper</u> – An individual whom the Court has determined to be in imminent danger of serious bodily injury or death, or who represents a substantial threat to the safety of others, and whom the Court has ordered to the Indiana Department of Correction for custody and security control.

<u>Maximum Level Facilities</u> – Maximum security facilities have very restrictive security measures and housing is celled space.


<u>Medium Level Facilities</u> – Medium security facilities have moderate degree of security measures and housing consists of dormitories and celled space.

<u>Minimum Level Facilities</u> – Minimum Security Facilities have the least restrictive security measures and housing is dormitory style. Also included as minimum security are work release program offenders who leave the facility for outside employment but return nightly.

<u>Intake Facilities</u> – Intake facilities are designated to receive newly committed adult offenders. During the intake process each offender is evaluated through interviews, reports and diagnostic tests. This evaluation forms the basis of the offenders' facility and program assignment.

<u>Secure Housing Units</u> – Denotes maximum control with the most restrictive security measures in place. **Vacancy** – The number of beds available for assignment.

<u>Juvenile Diagnostic/Walkthrough</u> – A Juvenile court can order a youth to the Department of Correction to be temporarily committed for not more than 14 days (excluding Saturdays, Sundays and Legal holidays) for the purpose of an evaluation. The youth must be adjudicated delinquent and the order has to be prior to disposition. The department will send a report to the court of the written findings.



Indiana Department of Correction Population Summary

- ➤ There were 24,600 adult male offenders (including 497 county jail "back-ups" and 83 in contracted beds) on February 1, 2016.

 This population is 5% below operational bed capacity for general population.
- ➤ There were 2,522 adult female offenders (including 77 county jail "back-ups" and 70 in contracted beds) on February 1, 2016.

 This population is 11% below the operational bed capacity.
- ➤ There were 403 juvenile male offenders in the Department's facilities on February 1, 2016. This population is 43% below the operational bed capacity.
- ➤ There were 50 juvenile female offenders in the Department's facilities on February 1, 2016. This population is 69% below the operational bed capacity.
- ➤ There were 8,354 adult males on parole in Indiana (7,795 Indiana parolees and 559 other jurisdiction parolees) on February 1, 2016.
- ➤ There were 1,012 adult females on parole in Indiana (940 Indiana parolees and 72 other jurisdiction parolees) on February 1, 2016.
- ➤ There were 970 adults admitted to IDOC (801 male and 169 female) and 1,228 adults released from IDOC (1,053 male and 175 female) in January 2016.
- ➤ There were 57 juveniles admitted to IDOC (49 male and 8 female) and 59 juveniles released from IDOC (44 male and 15 female) in January 2016.

Indiana Department of Correction Human Resource Report

December 31, 2015

ADULT FACILITIES

	Total	Custody	Non-	Vacanies	Retired -	ter-Agen	C	ontract/Ven	dor
Facility	Staff*	Staff	Custody	vacames	Terminated	Out	Aramark	Health	Education
Branchville Correctional Facility	252	180	72	20	7	0	7	38	6
Chain O'Lakes Correctional Facility	29	22	7	3	1	1	5	2	0
Correctional Industrial Facility	316	250	66	53	10	0	15	31	9
Edinburgh Correctional Facility	64	48	16	4	4	0	4	3	0
Henryville Correctional Facility	38	32	6	2	0	0	4	2	0
Indiana State Prison/Lakeside	516	411	105	57	9	0	21	72	4
Indiana Women's Prison	165	114	51	26	7	1	6	27	3
Indianapolis Re-Entry Educational Fac.	103	68	35	22	5	1	5	8	5
Madison Correctional Facility	148	103	45	8	3	0	7	36	5
Miami Correctional Facility	500	398	102	57	4	0	34	47	15
New Castle Correctional Facility**	479	345	134	70	0	0	31	89	0
Pendleton Correctional Facility	456	342	114	71	9	0	19	43	4
Plainfield Correctional Facility	333	252	81	59	5	0	19	56	11
Putnamville Correctional Facility	469	350	119	57	10	2	20	50	10
Reception-Diagnostic Center	211	162	49	30	4	0	8	35	0
Rockville Correctional Facility	241	172	69	27	7	0	11	38	7
South Bend Comm. Re-Entry Center	33	24	9	6	4	2	4	2	0
Heritage Trail DOC Staff	16	0	16	1	0	0	0	0	0
Heirtage Trail GEO Staff**	133	96	37	37	0	0	7	11	0
Wabash Valley Correctional Facility	588	469	119	63	8	0	40	63	9
Westville Correctional Facility	656	499	157	116	14	0	43	73	14
Total	5,746	4,337	1,409	789	111	7	310	726	102

JUVENILE FACILITIES

		Total	Custody	Non-	Vacanies	Retired - ter-Ager Contract/Vendor		dor		
Facility		Staff*	Staff	Custody	v acames	Terminated	Out	Aramark	Health	Education
Camp Summit		48	32	16	13	1	1	3	2	3
Logansport Intake/North Centra	al	165	114	51	18	3	0	8	7	0
Madison Juvenile Correctional		77	60	17	22	2	0	4	0	12
Pendleton Juvenile Correctiona	ıl	261	186	75	33	5	0	10	22	4
	Total	551	392	159	83	11	1	25	31	19
Central Office***	Total	461	165	296	68	0	0	0	0	2
			•							
STATE EMPLOYEE TO	TAL	6,146	4,453	1,693	833	122	8	0	0	0
CONTRACT EMPLOYEE T	OTAL	1,827	441	1,386	107	0	0	335	757	123
GRAND TOTAL		7,973	4,894	3,079	940	122	8	335	757	123

^{*} Total Active Staff does not include those on disability, suspension, or leave with pay.

Note: Total staff, custody staff, non-custody staff, and vacancy data are as of the end of the month.

Hires and re-hires, retirements and terminations, intra-agency transfer in and transfer out are the total number of actions for the month.

^{**} New Castle Correctional Facility and Heritage Trail are privately contracted institutions. Their hire/rehire and termination/reitre data is not provided to DOC.

^{***} Includes Technology Services Division, PEN Products, Staff Development and Training, and the Parole Division (counted as Custody Staff)



Offender Statistics



Indiana Department of Correction Table 1 Offender Population & Vacancy Numbers, by Facility Security Level February 1, 2016

Minimum Security - Adult MALE										
		January Ending Count	General Population Vacancies	Programs & Treatment Vacancies	Segregation & Infirmary Vacancies	Down Beds	Held Beds			
Chain O'Lakes		124	9	0	0	0	0			
Edinburgh		270	49	0	0	0	1			
Henryville		132	36	0	0	0	0			
Miami - MCA		196	8	0	0	0	0			
New Castle - NCA		201	2	0	0	0	1			
Pendleton - IRO		212	6	0	0	1	1			
Westville - WCA		351	22	0	0	2	4			
Wabash Valley - WVA		131	67	0	0	0	0			
Indianapolis Re-Entry		296	91	29	0	4	0			
	Total	1,913	290	29	0	7	7			
	Re-Entry &	Work Rele	ase - Adult I	MALE						
Bartholomew Co. Re-Entry		7	18	0	0	0	0			
Chain O'Lakes Re-Entry		3	0	0	0	0	0			
Clark Co. Re-Entry		9	16	0	0	0	0			
Duvall Center Re-Entry		35	15	0	0	0	0			
Elkhart Co. Re-Entry		0	20	0	0	0	0			
Lake Co. Re-Entry		1	19	0	0	0	0			
Liberty Hall Re-Entry		9	126	0	0	0	0			
South Bend Re-Entry		165	2	3	0	0	2			
Tippecanoe County Re-Entry		3	17	0	0	0	0			
VOA/Hope Hall Re-Entry		16	14	0	0	0	0			
Starke Co. PI - TC		0	N/A	48	0	0	0			
	Total	248	247	51	0	0	2			

Table 1	

Medium	Security	- Adult	MALE

		January Ending Count	General Population Vacancies	0	Segregation & Infirmary Vacancies	Down Beds	Held Beds
Branchville		1262	136	75	12	0	0
Correctional Industrial		1419	16	6	0	0	8
Indiana State Prison ISO		295	84	0	0	3	3
Plainfield		1673	12	0	11	0	0
Putnamville		2268	88	0	2	144	2
Heritage Trail		853	11	0	0	0	4
Westville		2545	96	60	64	131	45
New Castle		2404	1	3	15	0	8
	Total	12,719	444	144	104	278	70

Maximum Security - Adult MALE

		January Ending Count	General Population Vacancies	Programs & Treatment Vacancies	Segregation & Infirmary Vacancies	Down Beds	Held Beds
Miami		2873	91	6	4	0	10
Indiana State Prison		1946	17	20	52	4	19
Pendleton		1279	6	1	50	8	9
Pendleton Treatment Unit		192	N/A	82	0	22	2
ISR Secure Housing Unit		53	N/A	0	16	0	0
Reception Diag. Center		389	244	0	0	62	0
New Castle Annex		442	21	3	9	4	1
New Castle Mental Health		123	N/A	4	0	0	1
WCU Secure Housing Unit		104	N/A	0	2	4	0
Wabash Valley		1673	8	68	18	5	14
WVS Secure Housing Unit		149	N/A	0	49	16	2
-	Total	9,223	387	184	200	125	58

Minumum Security & Re-Entry - Adult FEMALE

		January	General	Programs &	Segregation &		
		Ending	Population	Treatment	Infirmary	Down	Held
		Count	Vacancies	Vacancies	Vacancies	Beds	Beds
Madison		551	111	0	0	0	0
Brandon Hall Re-Entry		0	24	0	0	0	0
Crane House		24	1	0	0	0	0
Elkhart Co. Re-Entry		0	0	0	0	0	0
Jefferson Co. Re-Entry		39	19	0	0	0	0
Liberty Hall Re-Entry		26	74	0	0	0	0
Theodora House		8	0	0	0	0	0
VOA/Evansville/Female		12	8	0	0	0	0
Т	otal	660	237	0	0	0	0
M	ledium S	Security - A	dult FEMA	LE			
Rockville		943	58	5	10	0	0
T	otal	943	58	5	10	0	0
Ma	ximum	Security - A	Adult FEMA	LE			
W I D		***					
Women's Prison		612	6	9	4	0	0
Rockville Intake		230	58	0	0	0	0
11	otal	842	64	9	4	0	0
	J	AIL BED C	OUNT				
Adult Male		497	N/A	N/A	N/A	N/A	N/A
Adult Female		<u>77</u>	N/A	N/A	N/A	N/A	N/A
T	otal	574					

(2)

JUVENILE OFFENDERS

Juvenile Male						
	January	General	Programs &	Segregation &		
	Ending	Population	Treatment	Infirmary	Down	Held
	Count	Vacancies	Vacancies	Vacancies	Beds	Beds
Camp Summit	74	20	0	1	0	0
Logansport Juvenile Intake/Diagnostic Facility	31	53	0	8	0	0
North Central Juvenile Correctional Facility	116	58	0	0	0	0
Pendleton Juvenile Correctional Facility	182	173	0	28	0	8
Total	403	304	0	37	0	8
Juvenile Female						
Madison Juvenile Correctional Facility	50	109	0	13	0	0

TOTALS

	January Ending Count	General Population Vacancies	Programs & Treatment Vacancies	Segregation & Infirmary Vacancies	Down Beds	Held Beds
GRAND TOTAL FOR ALL ADULT MALES (Includes Jail Bed Count and Contracted Beds)	24,600	1,368	408	304	410	137
TOTAL FOR ADULT MALES IDOC FACILITIES ONLY	23,855	1,121	357	304	410	135
GRAND TOTAL FOR ALL ADULT FEMALES (Includes Jail Bed Count and Contracted Beds)	2,522	359	14	14	0	0
TOTAL FOR ADULT FEMALES IDOC FACILITIES ONLY	2,375	233	14	14	0	0
TOTAL FOR JUVENILE MALES	403	304	0	37	0	8
TOTAL FOR JUVENILE FEMALES	50	109	0	13	0	0
GRAND TOTAL FOR THE DEPARTMENT (Includes Jail Bed Count and Contracted Beds)	27,575	2,140	422	368	410	145
GRAND TOTAL FOR THE DEPARTMENT (Excludes Jail Bed Count and Contracted Beds)	26,683	1,767	371	368	410	143

Sources: Planning Division Facility Body Count Report

Planning Division Juvenile Daily Count Report

OIS - Jail Bed Count

Operational Support Services - Vacancy Report

Indiana Department of Correction Table 2 Operational Capacity Compared to Population, by Facility February 1, 2016

	141111111111111	Security - Adul	UNALE	T		
		ъ .		January		
		December	January	Adjusted	January	D 4
		Operational	Operational		Ending	Percent +/
		Capacity	Capacity	Capacity*	Count	Capacity
Chain O'Lakes		133	133	133	124	-7%
Edinburgh		320	320	319	270	-15%
Henryville		168	168	168	132	-21%
Miami - MCA		204	204	204	196	-4%
New Castle - NCA		204	204	203	201	-1%
Pendleton - IRO		220	220	218	212	-3%
Westville - WCA		379	379	373	351	-6%
Wabash Valley - WVA		198	198	198	131	-34%
Indianapolis Re-Entry		<u>420</u>	<u>420</u>	<u>387</u>	<u>296</u>	-24%
	Total	2,246	2,246	2,203	1,913	-13%
	Re-Entry & V	Vork Release - A	Adult MALI	E		
		27				
Bartholomew Co. Re-Entry		25	25	25	7	-72%
*		3	25 3	25 3	7 3	-72% 0%
Chain O'Lakes Re-Entry						
Chain O'Lakes Re-Entry Clark Co. Re-Entry		3	3	3	3	0%
Chain O'Lakes Re-Entry Clark Co. Re-Entry Duvall Center Re-Entry		3 25	3 25	3 25	3	0% -64%
Chain O'Lakes Re-Entry Clark Co. Re-Entry Duvall Center Re-Entry Elkhart Co. Re-Entry		3 25 50	3 25 50	3 25 50	3 9 35	0% -64% -30%
Chain O'Lakes Re-Entry Clark Co. Re-Entry Duvall Center Re-Entry Elkhart Co. Re-Entry Lake Co. Re-Entry		3 25 50 20	3 25 50 20	3 25 50 20	3 9 35 0	0% -64% -30% -100%
Chain O'Lakes Re-Entry Clark Co. Re-Entry Duvall Center Re-Entry Elkhart Co. Re-Entry Lake Co. Re-Entry Liberty Hall Re-Entry		3 25 50 20 20	3 25 50 20 20	3 25 50 20 20	3 9 35 0 1	0% -64% -30% -100% -95%
Chain O'Lakes Re-Entry Clark Co. Re-Entry Duvall Center Re-Entry Elkhart Co. Re-Entry Lake Co. Re-Entry Liberty Hall Re-Entry South Bend Re-Entry		3 25 50 20 20 135	3 25 50 20 20 135	3 25 50 20 20 135	3 9 35 0 1 9	0% -64% -30% -100% -95% -93%
Chain O'Lakes Re-Entry Clark Co. Re-Entry Duvall Center Re-Entry Elkhart Co. Re-Entry Lake Co. Re-Entry Liberty Hall Re-Entry South Bend Re-Entry Tippecanoe County Re-Entry		3 25 50 20 20 135 172	3 25 50 20 20 135 172	3 25 50 20 20 135 167	3 9 35 0 1 9	0% -64% -30% -100% -95% -93% -1%
Bartholomew Co. Re-Entry Chain O'Lakes Re-Entry Clark Co. Re-Entry Duvall Center Re-Entry Elkhart Co. Re-Entry Lake Co. Re-Entry Liberty Hall Re-Entry South Bend Re-Entry Tippecanoe County Re-Entry VOA/Hope Hall Re-Entry Starke Co. PI - TC		3 25 50 20 20 135 172 20	3 25 50 20 20 135 172 20	3 25 50 20 20 135 167 20	3 9 35 0 1 9 165 3	0% -64% -30% -100% -95% -93% -1% -85%

	Medium S	Security - Adul	t MALE			
		December Operational	January Operational	January Adjusted Operational	January Ending	Percent +/-
		Capacity	Capacity	Capacity*	Count	Capacity
Branchville		1,485	1,485	1398	1262	-10%
Correctional Industrial		1,449	1,449	1435	1419	-1%
Indiana State Prison ISO		385	385	379	295	-22%
Plainfield		1,696	1,696	1685	1673	-1%
Putnamville		2,504	2,504	2356	2268	-4%
Heritage Trail		868	868	864	853	-1%
Westville		2,941	2,941	2641	2545	-4%
New Castle		2,431	2,431	<u>2405</u>	2404	0%
	Total	13,759	13,759	13163	12,719	-3%
	Maximum	Security - Adu	lt MALE			
	Widamidii			January		
		December	January	Adjusted	January	
		Operational	Operational	•	Ending	Percent +/-
		Capacity	Capacity	Capacity*	Count	Capacity
Miami		2,984	2,984	2964	2873	-3%
Indiana State Prison		2,067	2,067	1963	1946	-1%
Pendleton		1,353	1,353	1285	1279	0%
Pendleton Treatment Unit		298	298	192	192	0%
ISR Secure Housing Unit		69	69	53	53	0%
Reception Diag. Center		695	695	633	389	-39%
New Castle Annex		480	480	463	442	-5%
New Castle Mental Health		128	128	123	123	0%
WCU Secure Housing Unit		110	110	104	104	0%
Wabash Valley		1,786	1,786	1681	1673	0%
WVS Secure Housing Unit		<u>216</u>	216	<u>149</u>	149	0%
	Total	10,186	10,186	9,610	9,223	-4%
	Minumum Securit	y & Re-Entry -	Adult FEM			
				January		
		December	January	Adjusted	January	
		Operational	Operational	Operational	Ending	Percent +/-
		Capacity	Capacity	Capacity*	Count	Capacity
Madison		662	662	662	551	-17%
Brandon Hall Re-Entry		24	24	24	0	-100%
Crane House		25	25	25	24	-4%
Elkhart Co. Re-Entry		0	0	0	0	0%
Jefferson Co. Re-Entry		58	58	58	39	-33%
Liberty Hall Re-Entry		100	100	100	26	-74%
Theodora House		8	8	8	8	0%
VOA/Evansville/Female		<u>20</u>	<u>20</u>	<u>20</u>	<u>12</u>	-40%
	Total	897	897	897	660	-26%
	Medium Se	curity - Adult	FEMALE			
Rockville	Total	981 981	981 981	<u>966</u> 966	943 943	<u>0%</u> -2%
				900	743	-2 /0
	Maximum S	ecurity - Adult	FEMALE			
Women's Prison		631	631	618	612	-1%
Rockville Intake	Total	288 919	288 919	288 906	230 842	<u>0%</u> -7%
						- , •
Adult Mala	JAII	L BED COUNT		407	407	Ω0/
Adult Male Adult Female		505 91	497 77	497 77	497 77	0%
Addit Pellate	Total	<u>91</u> 596	574		574	<u>0%</u> 0%
	1 Otal	370	3/4	574	3/4	0%

JUVENILE OFFENDERS

Juvenile Male

			January		
	December	January	Adjusted	January	
	Operational	Operational	Operational	Ending	Percent +/-
	Capacity	Capacity	Capacity*	Count	Capacity
Camp Summit	95	95	94	74	-21%
Logansport Juvenile Intake/Diagnostic Facility	92	92	84	31	-63%
North Central Juvenile Correctional Facility	174	174	174	116	-33%
Pendleton Juvenile Correctional Facility	<u>391</u>	<u>391</u>	<u>355</u>	182	<u>-49%</u>
Total	752	752	707	403	-43%
Juv	enile Female				
Madison Juvenile Correctional Facility	172	172	159	50	-69%

	TOTALS				
	December Operational Capacity	January Operational Capacity	January Adjusted Operational Capacity*	January Ending Count	Percent +/- Capacity
GRAND TOTAL FOR ALL ADULT MALES (Includes Jail Bed Count and Contracted Beds)	27,244	27,236	25,968	24,600	-5%
TOTAL FOR ADULT MALES IDOC FACILITIES ONLY	26,191	26,191	24,976	23,855	-4%
GRAND TOTAL FOR ALL ADULT FEMALES (Includes Jail Bed Count and Contracted Beds)	2,888	2,874	2,846	2,522	-11%
TOTAL FOR ADULT FEMALES IDOC FACILITIES ONLY	2,620	2,620	2,592	2,375	-8%
TOTAL FOR JUVENILE MALES	752	752	707	403	-43%
TOTAL FOR JUVENILE FEMALES	172	172	159	50	-69%
GRAND TOTAL FOR THE DEPARTMENT (Includes Jail Bed Count** and Contracted Beds)	31,056	31,034	29,680	27,575	-7%
GRAND TOTAL FOR THE DEPARTMENT (Excludes Jail Bed Count and Contracted Beds)	29,735	29,735	28,434	26,683	-6%

^{*}Adjusted Operational Capacity includes Intake Beds and excludes Down, Held, and Segregation/Infirmary, and Program/Treatment Hold Beds

Planning Division Facility Body Count Report Sources:

Planning Division Juvenile Daily Count Report OIS - Jail Bed Count

Operational Support Services - Vacancy Report

^{**}Jail Bed Counts - IDOC offender Jail Bed holding is demand-based, therefore Jail Bed Percent Capacity is always 0%. Jail Bed Operational Capacity is determined by each county's availability and fluctuates from month to month.

Indiana Department of Correction

Table 3

Facility Population on the First Day of Each Month
(Excludes County Jail "Back-ups" & Contracted Beds)

	Adult	Adult	Juvenile	Juvenile	
<u>2015</u>	Male	Female	Male	Female	Total
January	24,666	2,502	393	46	27,607
February	24,744	2,481	397	44	27,666
March	24,870	2,495	380	42	27,787
April	24,863	2,489	365	35	27,752
May	24,759	2,473	371	42	27,645
June	24,633	2,440	379	55	27,507
July	24,550	2,422	375	56	27,403
August	24,507	2,429	374	44	27,354
September	24,376	2,369	384	51	27,180
October	24,325	2,362	402	61	27,150
November	24,330	2,339	432	51	27,152
December	24,170	2,329	419	52	26,970
	Adult	Adult	Juvenile	Juvenile	
•••					-
<u>2016</u>	<u>Male</u>	<u>Female</u>	<u>Male</u>	<u>Female</u>	<u>Total</u>
January	24,222	2,364	399	57	27,042
February	23,855	2,375	403	50	26,683

Indiana Department of Correction Table 4 Parole Caseload on February 1, 2016

		Indiana Parolees	(Other Jurisdic	tion	
	Adult	Adult	 Adult	Adult		
Parole District	Male	<u>Female</u>	Male	Female		Total
Interstate Compact (PD0)*	585	80	559	72		1,296
			District S	upervision Breakdov	wn as follows:	
Re-Entry Parole (PD1)	443	89	37	4		573
Fort Wayne (PD2)	857	89	47	4		997
Indianapolis (PD3)	2051	187	107	9		2,354
Evansville (P4A)	527	51	37	6		621
Terre Haute (P4B)	546	79	31	3		659
Bloomington (PD5)	439	64	23	3		529
Gary (PD6)	689	53	87	9		838
New Castle (PD7)	843	146	45	6		1,040
South Bend (PD8)	1013	112	88	15		1,228
Madison (PD9)	387	70	57	13		527
Total	8,380	1,020	559	72		10,031

Total Parole Population on the First Day of Each Month

		Indiana Parolees		Other Jurisdiction	n
	Adult	Adult	Adul	t Adult	
Calendar Year 2016	Male	Female	Male	<u>Female</u>	Total
January	8,400	1,046	549	71	10,066
February	8,380	1,020	559	72	10,031

Sources: Juvenile Services

Parole Division

^{*} Includes Indiana parolees who are serving their parole in another state, as well as offenders from other States being supervised in Indiana (Interstate Compact)



Adult Offender Statistics



Indiana Department of Correction Table 5

Monthly Admissions and Releases - Adult Offenders

(Includes County Jail "Back-ups" & Contracted Beds)

January 2016

ADMISSIONS	Male	Female
New Commitments	338	64
Parole Violators - New Commits	22	5
Parole Violators - Technical	113	17
Unsentenced (Safekeepers)	2	1
Return from Escape - Secure Facility	0	0
Return from Escape - Non-Secure Facility	2	0
Return from Escape - CTP Absconds	0	0
Court Supervision Violators - New Commits	89	21
Court Supervision Violators - Technical	218	61
Return from CTP - New Commits	1	0
Return from CTP - Technical	15	0
Unknown (Missing Data)	1	0
TOTAL ADMISSIONS	801	169
RELEASES		
Parole	577	62
Probation	251	52
Escape - Secure Facility	0	0
Walk-Away - Non-Secure Facility	6	3
Discharged	96	34
Unsentenced Discharged	3	1
Other (i.e. Death)	8	0
Community Transition Program (CTP)	107	22
CTP Absconds	5	1
Unknown (Missing Data)	0	0
TOTAL RELEASES	1,053	175

Of the 338 new commitments of male felons, 181 (53.6%) had a prior commitment. Of the 64 new commitments of female felons, 23 (35.9%) had a prior commitment.

Effective July 1, 1999, misdemeanants are to be committed to DOC only under special circumstances (IC 11-12-6)

${\bf Indiana\ Department\ of\ Correction}$ ${\bf Table\ 6}$ New Admissions by County of Commitment - Adult Offenders

January 2016

													Jan	uary 2016													
						Fe	elony L	evel												Felon	y Leve	l					
County	Murder	FA	FB	FC	FD	F1	F2	F3	F4	F5	F6	Other*	Total	County	Murder	FA	FB	FC	FD	F1	F2	F3	F4	F5	F6	Other*	Total
Adams	0	0	0	0	0	0	0	0	0	0	0	0	0	Madison	0	0	5	6	11	0	1	2	3	5	2	0	35
Allen	0	0	7	4	12	0	1	0	1	10	1	0	36	Marion	1	3	40	11	7	1	11	10	11	33	7	0	135
Bartholomew	0	0	2	0	0	0	0	0	0	3	3	0	8	Marshall	0	0	0	1	0	0	0	0	1	1	0	0	3
Benton	0	0	0	0	0	0	0	0	0	0	1	0	1	Martin	0	0	1	0	0	0	0	0	1	1	0	0	3
Blackford	0	0	0	0	0	0	0	0	0	1	0	0	1	Miami	0	0	1	0	0	0	0	0	0	0	0	0	1
Boone	0	0	1	2	1	0	0	0	0	0	0	0	4	Monroe	0	0	3	2	2	0	0	2	1	1	0	0	11
Brown	0	0	0	1	0	0	1	0	0	0	0	0	2	Montgomery	0	0	0	1	3	0	0	2	0	1	1	0	8
Carroll	0	0	0	0	4	0	0	0	0	1	0	0	5	Morgan	0	1	1	0	0	0	0	0	1	1	1	0	5
Cass	0	0	2	0	1	0	0	1	1	4	0	0	9	Newton	0	0	0	0	0	0	0	0	1	1	0	0	2
	0		3	0	1	0	0	0	-		0		-			0	-	1				1	-	2	0		
Clark		1		1	1	-	-	0	1	0	0	0	6	Noble	0	0	0	0	2	0	0	•	0	0	0	0	6 1
Clay	0	0	0	•	•	0	0		0	0		0	2	Ohio	0		0	0	1	0	0	0	0	0		0	1
Clinton	0	0	1	3	1	0	0	0	0	4	0	0	9	Orange	0	0	0	-	1	0	0	0	0	0	0	0	1
Crawford	0	0	1	1	0	1	0	0	0	0	0	0	3	Owen	0	0	0	0	0	0	0	0	0	1	0	0	1
Daviess	0	0	2	2	1	0	0	0	0	1	0	0	6	Parke	0	0	1	0	1	0	0	0	0	0	0	0	2
Dearborn	0	0	5	3	3	0	1	1	2	7	1	0	23	Perry	0	0	1	0	1	0	0	0	0	0	0	0	2
Decatur	0	0	0	1	0	0	0	1	0	0	1	0	3	Pike	0	0	0	0	0	0	0	0	0	0	0	0	0
DeKalb	0	1	0	0	0	0	0	0	0	0	0	0	1	Porter	0	0	1	1	2	0	0	0	0	2	0	0	6
Delaware	0	0	0	0	1	0	0	0	0	2	0	0	3	Posey	0	0	0	0	0	0	0	0	1	1	0	0	2
Dubois	0	0	0	0	0	0	0	0	0	1	0	0	1	Pulaski	0	0	0	0	0	0	0	0	0	0	0	0	0
Elkhart	1	2	5	6	6	0	1	2	0	9	5	0	37	Putnam	0	0	0	1	2	0	0	1	0	1	1	0	6
Fayette	0	0	0	2	2	0	0	1	1	2	0	0	8	Randolph	0	0	1	1	0	0	0	0	0	1	0	0	3
Floyd	0	0	2	1	0	0	0	0	0	1	0	0	4	Ripley	0	0	0	0	4	0	0	0	0	2	0	0	6
Fountain	0	0	1	0	0	0	0	0	0	0	0	0	1	Rush	0	0	1	0	0	0	0	1	0	3	0	0	5
Franklin	0	0	0	0	7	0	0	0	0	1	0	0	8	St. Joseph	1	1	1	3	5	0	1	2	2	4	0	0	20
Fulton	0	0	1	0	4	0	0	0	0	0	0	0	5	Scott	0	0	3	2	2	0	1	2	1	4	1	0	16
Gibson	0	0	0	0	0	0	0	0	0	1	0	0	1	Shelby	0	0	4	1	4	0	0	0	1	1	0	0	11
Grant	0	1	3	2	4	0	1	0	2	2	1	0	16	Spencer	0	0	0	0	1	0	0	0	0	0	0	0	1
Greene	0	0	1	1	0	0	0	2	0	1	0	0	5	Starke	0	0	0	0	1	0	0	0	1	0	0	0	2
Hamilton	0	1	3	4	11	0	0	2	1	2	1	0	25	Steuben	0	0	0	2	1	0	1	1	2	1	0	0	8
Hancock	0	0	1	0	1	0	0	0	0	3	0	0	5	Sullivan	0	0	0	0	0	0	0	0	0	1	0	0	1
Harrison	0	0	1	0	0	0	0	0	0	0	0	0	1	Switzerland	0	0	0	0	1	0	0	0	0	0	1	0	2
Hendricks	0	0	2	2	2	0	0	0	0	2	1	0	9	Tippecanoe	0	1	9	6	8	0	0	4	0	8	1	0	37
Henry	0	1	2	3	0	0	0	0	0	0	1	0	7	Tipton	0	0	0	0	0	0	0	0	0	0	0	0	0
Howard	0	0	4	2	1	0	0	0	0	1	0	0	8	Union	1	0	0	0	0	0	0	0	0	0	0	0	1
Huntington	0	1	1	0	0	0	0	0	1	0	1	0	4	Vanderburgh	1	1	9	1	6	0	2	3	6	4	1	0	34
Jackson	0	0	1	0	1	0	0	1	0	2	0	0	5	Vermillion	0	0	í	0	1	0	0	1	0	0	0	0	3
Jasper	0	0	0	0	0	0	0	0	1	1	0	0	2	Vigo	0	0	1	2	1	1	0	0	1	0	0	0	6
Jay	0	0	3	1	1	0	0	0	0	5	0	0	10	Wabash	0	0	0	1	2	0	0	0	1	1	1	0	6
•	0	1	1	0	1	0	0	0	1	0	1	0	5		0	0	0	0	0	0	0	0	0	0	0	0	0
Jefferson	0	0	0	0	-	0	0	0	0		0			Warren Warrick	0	0		0	0	0			0	2	0		
Jennings					6	-				0	1	0	6			-	1		-		0	0				0	3
Johnson	0	1	0	3	10	0	1	0	1	1	1	0	18	Washington	0	0	0	0	0	0	0	0	1	0	1	0	2
Knox	0	0	0	0	1	0	0	0	0	0	0	0	1	Wayne	0	0	5	2	0	0	0	0	0	4	0	0	11
Kosciusko	0	0	1	1	1	0	2	0	2	4	0	0	11	Wells	0	0	1	1	2	0	0	0	1	5	2	0	12
LaGrange	0	0	0	0	0	0	0	0	1	0	0	0	1	White	0	0	0	0	0	0	0	1	0	1	0	0	2
Lake	2	0	3	2	0	0	0	0	1	3	1	0	12	Whitley	0	0	1	0	0	0	0	0	0	0	0	0	1
LaPorte	0	0	3	2	0	0	0	3	4	2	0	0	14	Unknown	0	0	0	0	0	0	0	0	0	0	0	6	6
Lawrence	0	0	1	2	1	0	0	0	3	1	2	0	10	Totals	7	17	156	98	158	3	25	47	61	171	42	6	791

Data based on Most Serious Offense and includes only New- and Recommitments.

Parole violators are not included.

^{*&}quot;Other" may include missing, habitual offense, contempt of court, or misdemeanor.

^{**&}quot;Unknown" represents offenders who were sentenced to DOC, but County of Commitment data was unavailable.

Source: Prsadm7.pgm

Indiana Department of Correction Table 7

Release Type by County of Commitment - Adult Offenders

January 2016

		Release	e Type		oun	uary 2010		Release	e Type		
County	Parole	Probation	Discharged	СТР	Total	County	Parole	Probation	Discharged	CTP	Total
Adams	2	2	0	1	5	Madison	26	9	1	11	47
Allen	45	14	9	8	76	Marion	133	37	38	15	223
Bartholomew	6	2	2	8	18	Marshall	4	2	2	0	8
Benton	0	0	1	0	1	Martin	2	0	1	1	4
Blackford	1	1	0	0	2	Miami	4	0	2	0	6
Boone	0	3	0	0	3	Monroe	10	2	2	0	14
Brown	1	0	0	0	1	Montgomery	4	1	0	1	6
Carroll	3	1	0	0	4	Morgan	7	6	1	1	15
Cass	5	3	0	2	10	Newton	1	1	0	0	2
Clark	2	11	0	1	14	Noble	5	2	0	3	10
Clay	2	1	1	0	4	Ohio	0	1	0	0	1
Clinton	7	3	1	1	12	Orange	1	1	0	3	5
Crawford	0	1	0	1	2	Owen	0	0	0	0	0
Daviess	0	1	0	1	2	Parke	2	3	0	0	5
Dearborn	11	17	2	0	30	Perry	4	1	2	0	7
Decatur	1	2	2	2	7	Pike	0	0	0	0	0
DeKalb	3	1	0	2	6	Porter	11	0	0	1	12
Delaware	10	4	0	0	14	Posey	3	2	1	0	6
Dubois	2	0	0	0	2	Pulaski	1	0	0	0	1
Elkhart	23	13	4	8	48	Putnam	2	3	0	0	5
Fayette	9	3	0	5	17	Randolph	0	0	0	1	1
Floyd	5	5	2	3	15	Ripley	2	2	2	3	9
Fountain	2	0	0	0	2	Rush	4	0	0	0	4
Franklin	0	7	0	0	7	St. Joseph	23	12	3	1	39
Fulton	0	2	1	0	3	Scott	8	1	4	0	13
Gibson	1	2	0	0	3	Shelby	14	6	2	0	22
Grant	12	4	1	1	18	Spencer	0	0	0	0	0
Greene	3	6	0	0	9	Starke	3	2	0	1	6
Hamilton	12	10	7	0	29	Steuben	3	2	0	1	6
Hancock	3	0	0	2	5	Sullivan	1	3	1	0	5
Harrison	3	2	1	1	7	Switzerland	0	1	0	0	1
Hendricks	7	3	4	0	14	Tippecanoe	12	17	1	0	30
Henry	2	4	1	0	7	Tipton	0	0	0	0	0
Howard	7	7	4	3	21	Union	2	1	0	0	3
Huntington	6	4	2	1	13	Vanderburgh	34	1	3	6	44
Jackson	7	1	0	1	9	Vermillion	2	0	0	0	2
Jasper	1	1	0	0	2	Vigo	5	4	1	3	13
Jay	2	3	1	0	6	Wabash	5	2	3	2	12
Jefferson	9	3	0	1	13	Warren	2	0	0	0	2
Jennings	7	1	0	0	8	Warrick	4	1	1	2	8
Johnson	11	6	6	1	24	Washington	2	1	0	1	4
Knox	4	0	0	3	7	Wayne	20	6	3	2	31
Kosciusko	3	2	0	3	8	Wells	2	1	0	0	3
LaGrange	1	1	0	0	2	White	0	0	1	0	1
Lake	20	3	1	5	29	Whitley	3	2	0	2	7
LaPorte	4	6	1	0	11	Unknown	0	0	4	0	4
Lawrence	3	1	1	3	8	Totals	639	303	134	129	1205
	2	-	•	5	-	2000		- 00			

This data excludes Temporary Moves, Safekeepers, Predispositions, Escapes, Deaths, releases from CTP and releases from Out of State Parole.

Source: prisrel7.pgm

 $^{*&}quot;Unknown" \ represents \ of fenders \ who \ were \ sentenced \ to \ DOC, \ but \ County \ of \ Commitment \ data \ was \ unavailable.$

Indiana Department of Correction Table 8

The Number of Department of Correction Offenders Held in County Jails*

February 01, 2016

	Adult	Adult		Adult	Adult		Adult	Adult
County	<u>Male</u>	Female	County	<u>Male</u>	Female	County	<u>Male</u>	Female
Adams	0	0	Hendricks	8	2	Pike	0	0
Allen	14	4	Henry**	0	0	Porter	0	1
Bartholomew	1	0	Howard	23	2	Posey	3	0
Benton	1	0	Huntington	2	0	Pulaski**	1	0
Blackford**	2	0	Jackson	7	1	Putnam**	17	4
Boone	0	0	Jasper	0	0	Randolph	2	0
Brown	2	0	Jay	0	1	Ripley	3	2
Carroll	5	0	Jefferson	2	0	Rush	2	1
Cass	3	0	Jennings	3	0	St. Joseph	22	10
Clark	4	0	Johnson	3	1	Scott	4	1
Clay	12	1	Knox**	0	0	Shelby	2	5
Clinton	0	0	Kosciusko	9	3	Spencer**	2	1
Crawford**	1	0	LaGrange	3	0	Starke	12	0
Daviess	4	1	Lake	22	2	Steuben	1	0
Dearborn	8	1	LaPorte	10	2	Sullivan	0	0
Decatur	4	1	Lawrence	4	0	Switzerland	2	0
DeKalb	1	0	Madison	5	2	Tippecanoe	11	0
Delaware	7	0	Marion	42	7	Tipton	0	0
Dubois	1	0	Marshall	3	2	Union	0	0
Elkhart	24	4	Martin	0	1	Vanderburgh	23	0
Fayette	4	0	Miami	3	0	Vermillion	5	0
Floyd	12	0	Monroe	1	1	Vigo	18	0
Fountain	0	0	Montgomery	4	0	Wabash	2	0
Franklin	5	0	Morgan	5	2	Warren	16	2
Fulton	4	0	Newton	1	0	Warrick	6	1
Gibson	3	0	Noble	3	1	Washington	0	0
Grant	16	3	Ohio	0	0	Wayne	25	4
Greene	1	0	Orange**	0	0	Wells**	9	0
Hamilton	0	0	Owen	0	0	White	1	0
Hancock	3	0	Parke	1	0	<u>Whitley</u>	0	0
Harrison**	1	0	Perry	1	0	Total	497	77

Source: Offender Movement

^{*} Data is based on known frequencies reported by the counties, some county data may be missing

^{**} County Jail Substance Abuse Programs

Indiana Department of Correction
Table 9
Community Transition Program
Average Daily Populations

Month January	2012 483	2013 493	2014 521	2015 457	2016 518
February	474	475	511	442	
March	483	511	492	468	
April	586	510	470	529	
May	514	509	496	549	
June	506	522	504	539	
July	520	533	494	539	
August	511	495	475	559	
September	502	513	479	538	
October	501	527	484	564	
November	498	558	482	528	
December	<u>492</u>	<u>544</u>	<u>475</u>	<u>522</u>	
YEARLY AVERAGE	506	516	490	519	518

Source: CTP Database and OIS Warmbody

Indiana Department Of Correction Table 10

Community Transition Program January 2016 Release Information (Felony Level A-D)

Total nu	mber of offenders eligible to be r	eleased during January 2016 =	529
	Felony A and B total =	297	
	Felony C total =	150	
	Felony D total =	78	
	Murder =	4	
Total nu	mber of offenders transitioned to		118
	By default (lack of response from	judge)	
	Felony A or $B =$	2	
	Felony $C =$	11	
	Felony D =	8	
	By approval by court order from j	iudge	
	Felony A or B $=$	77	
	Felony $C =$	15	
	Felony D =	5	
	Murder =	0	
Total n	umber of offenders transitioned (to counties then returned to DOC due to	
	refusal (court ordered denia	l upon receipt of offender) =	0
Total nu	mber of court ordered denials =		299
Total nu	mber of court ordered denials = Felony A or B =	135	299
Total nu			299
Total nu	Felony A or B $=$	135	299
Total nu	Felony A or B = Felony C =	135 112	299
	Felony A or B = Felony C = Felony D = Murder =	135 112 50 2	299
	Felony A or B = Felony C = Felony D = Murder = Il number of Felony A or B, or M	135 112 50	
	Felony A or B = Felony C = Felony D = Murder =	135 112 50 2	299 65
Tota	Felony A or B = Felony C = Felony D = Murder = Il number of Felony A or B, or M from judge) =	135 112 50 2	
Tota	Felony A or B = Felony C = Felony D = Murder = Il number of Felony A or B, or M from judge) = mber of offenders who became in	135 112 50 2 urder denials by default (no response	
Tota	Felony A or B = Felony C = Felony D = Murder = Il number of Felony A or B, or M from judge) = mber of offenders who became in to CTP commencement date (re	135 112 50 2 furder denials by default (no response neligible after eligibility determined but prior	
Tota	Felony A or B = Felony C = Felony D = Murder = Il number of Felony A or B, or M from judge) = mber of offenders who became in to CTP commencement date (re	135 112 50 2 urder denials by default (no response neligible after eligibility determined but prior easons include change in Earliest Possible	
Tota	Felony A or B = Felony C = Felony D = Murder = Il number of Felony A or B, or M from judge) = mber of offenders who became in to CTP commencement date (re Release Date, change in warran	135 112 50 2 urder denials by default (no response neligible after eligibility determined but prior easons include change in Earliest Possible	65
Tota	Felony A or B = Felony C = Felony D = Murder = Il number of Felony A or B, or M from judge) = mber of offenders who became in to CTP commencement date (re Release Date, change in warran other miscellaneous) =	135 112 50 2 furder denials by default (no response deligible after eligibility determined but prior easons include change in Earliest Possible at status, released to probation or to parole,	65
Tota	Felony A or B = Felony C = Felony D = Murder = Il number of Felony A or B, or M from judge) = mber of offenders who became in to CTP commencement date (re Release Date, change in warran other miscellaneous) = Felony A or B =	135 112 50 2 urder denials by default (no response neligible after eligibility determined but prior easons include change in Earliest Possible at status, released to probation or to parole,	65
Tota	Felony A or B = Felony C = Felony D = Murder = Il number of Felony A or B, or M from judge) = mber of offenders who became in to CTP commencement date (re Release Date, change in warran other miscellaneous) = Felony A or B = Felony C =	135 112 50 2 Surder denials by default (no response neligible after eligibility determined but prior easons include change in Earliest Possible at status, released to probation or to parole, 18 12	65

Source: SAS - CTP2 Adms

Indiana Department Of Correction Table 10

Community Transition Program January 2016 Release Information (Felony Level 1-6)

Total number of offenders eligible to be rel	eased during January 2016 =	53
Felony 1 and 2 total =	0	
Felony 3 and 4 total $=$	6	
Felony 5 and 6 total $=$	47	
Total number of offenders transitioned to o	counties for CTP =	13
By default (lack of response from j	udge)	
Felony 1 and 2 total	0	
Felony 3 and 4 total	0	
Felony 5 and 6 total	2	
By approval by court order from ju	dge	
Felony 1 and 2 total	0	
Felony 3 and 4 total	3	
Felony 5 and 6 total	8	
Total number of offenders transitioned to	counties then returned to DOC due to	
	countries then returned to b o e due to	
refusal (court ordered denial t	upon receipt of offender) =	0
	upon receipt of offender) =	
Total number of court ordered denials =	upon receipt of offender) =	32
Total number of court ordered denials = Felony 1 and 2 total =	0	
Total number of court ordered denials =		
Total number of court ordered denials = Felony 1 and 2 total =	0	
Total number of court ordered denials = Felony 1 and 2 total = Felony 3 and 4 total =	0 2	
Total number of court ordered denials = Felony 1 and 2 total = Felony 3 and 4 total =	0 2 30	
Total number of court ordered denials = Felony 1 and 2 total = Felony 3 and 4 total = Felony 5 and 6 total =	0 2 30	
Total number of court ordered denials = Felony 1 and 2 total = Felony 3 and 4 total = Felony 5 and 6 total = Total number of Felony 1 or 2, or Mun from judge) =	0 2 30 rder denials by default (no response	32
Total number of court ordered denials = Felony 1 and 2 total = Felony 3 and 4 total = Felony 5 and 6 total = Total number of Felony 1 or 2, or Mun from judge) = Total number of offenders who became ine	0 2 30	32
Total number of court ordered denials = Felony 1 and 2 total = Felony 3 and 4 total = Felony 5 and 6 total = Total number of Felony 1 or 2, or Mun from judge) = Total number of offenders who became ine to CTP commencement date (real	0 2 30 rder denials by default (no response	32
Total number of court ordered denials = Felony 1 and 2 total = Felony 3 and 4 total = Felony 5 and 6 total = Total number of Felony 1 or 2, or Mun from judge) = Total number of offenders who became ine to CTP commencement date (real	0 2 30 rder denials by default (no response eligible after eligibility determined but prior sons include change in Earliest Possible	32
Total number of court ordered denials = Felony 1 and 2 total = Felony 3 and 4 total = Felony 5 and 6 total = Total number of Felony 1 or 2, or Mun from judge) = Total number of offenders who became ine to CTP commencement date (rea Release Date, change in warrant	0 2 30 rder denials by default (no response eligible after eligibility determined but prior sons include change in Earliest Possible	32
Total number of court ordered denials = Felony 1 and 2 total = Felony 3 and 4 total = Felony 5 and 6 total = Total number of Felony 1 or 2, or Mun from judge) = Total number of offenders who became ine to CTP commencement date (rea Release Date, change in warrant other miscellaneous) =	0 2 30 rder denials by default (no response ligible after eligibility determined but prior sons include change in Earliest Possible status, released to probation or to parole,	32
Total number of court ordered denials = Felony 1 and 2 total = Felony 3 and 4 total = Felony 5 and 6 total = Total number of Felony 1 or 2, or Murfrom judge) = Total number of offenders who became ine to CTP commencement date (rea Release Date, change in warrant other miscellaneous) = Felony 1 and 2 total =	0 2 30 rder denials by default (no response eligible after eligibility determined but prior sons include change in Earliest Possible status, released to probation or to parole,	32

Source: SAS - CTP2 Adms

Indiana Department of Correction

Table 11

Total Number of Felony Offenses

Committed to the Indiana Department of Correction

January 2016

			Jan-16		This Calenda Year	
			SEX		SEX	
Felony Level	Primary Offense	Secondary Offense	F	M	F	M
Murder	Murder (35-42-1-1)		1	7	1	7
Murder Total			1	7	1	7
			Ja	n-16		Calenda Tear
			S	EX	S	EX
Felony Level	Primary Offense	Secondary Offense	F	M	F	M
A Felony	Child Molesting (35-42-4-3)		-	6	-	6
	Dealing Cocaine or Narcotic Drug (35-48-4-1)		1	6	1	6
	Dealing Methamphetamine (35-48-4-1.1)		1	2	1	2
	Dealing Sched I, II, or III Cntrld Sub (35-48-4-2)		1	1	1	1
	Robbery (35-42-5-1)		-	2	-	2
A Felony Total			3	17	3	17
Edony Lovel	Daine and Officer	Consideration Officers	s	n-16 SEX	S	ear EX
Felony Level	Primary Offense	Secondary Offense	F	M	F	M
B Felony	Aggravated Battery (35-42-2-1.5)		-	1	-	1
	Arson (35-43-1-1)		2	1	2	1
	Burglary (35-43-2-1)	TI ((D	5	51	5	51
	C 1 11 - (25 42 5 2)	Theft, Receiving Stolen Property (35-43-4-2)	-	1	-	1
	Carjacking (35-42-5-2)		-	1	-	1
	Child Molesting (35-42-4-3)		-	8	-	8
	Criminal Confinement (35-42-3-3)		-	1	-	1
	Dealing Cocaine or Narcotic Drug (35-48-4-1)		8	23	8	23
	Dealing Methamphetamine (35-48-4-1.1)		5	12	5	12
	Dealing Sched I, II, or III Cntrld Sub (35-48-4-2)		7	15	7	15
	Dealing Sched IV Cntrld Sub (35-48-4-3)		1	-	1	-
	Escape/Failure to Return (35-44-3-5)		-	1	-	1
	Fail to Stop Accident w/Injury (9-26-1-1)		-	1	-	1
	Felon in Possession of a Firearm (35-47-4-5)		-	5	-	5
	Neglect of a Dependent (35-46-1-4)		-	1	-	1
	Operating Vehicle Intoxicated/Death (9-30-5-5)		-	5	-	5
	Possession Methamphetamine (35-48-4-6.1)		1	-	1	-
	Possession Sched IV Contrld Sub w/in 1,000 ft (35-48-4-7)		1	-	1	-
	Possession of Cocaine or Narcotic Drug (35-48-4-6)		1	2	1	2
	Rape (35-42-4-1)		-	3	-	3
	Robbery (35-42-5-1)		2	15	2	15

Sexual Misconduct with a Minor (35-42-4-9) Vicarious Sexual Gratification (35-42-4-5)

B Felony Total

				n-16 SEX	Y	Calendar ear EX
Felony Level	Primary Offense	Secondary Offense	F	M	F	M
C Felony	Assisting a Criminal (35-44-3-2)		-	1	-	1
	Auto Theft, Receiving Stolen Parts (35-43-4-2.5)		-	1	-	1
	Battery (35-42-2-1)		1	10	1	10
	Burglary (35-43-2-1)		5	23	5	23
	Child Exploitation (35-42-4-4)		-	2	-	2
	Child Molesting (35-42-4-3)		1	10	1	10
	Child Seduction (35-42-4-7)		-	1	_	1
	Child Solicitation (35-42-4-6)		-	1	_	1
	Corrupt Business Influence (35-45-6-2)		-	2	-	2
	Criminal Confinement (35-42-3-3)		_	1	_	1
	Dealing Marijuana, Hash Oil, or Hashish (35-48-4-10)		1	_	1	_
	Dealing Sched IV Controlled Substance (35-48-4-3)		-	2	_	2
	Dealing/Poss. Look-Alike Subs (35-48-4-4.6)		-	1	_	1
	Failure to Register as a Sex Offender (11-8-8-17)		_	4	_	4
	Firearm w/in One Mile of School (35-47-2-1)		_	2	_	2
	Forgery (35-43-5-2)		8	16	8	16
	Fraud on Financial Institution (35-43-5-8)		2	_	2	_
	Handgun Violation (35-47-2-7)		-	1	_	1
	Insurance Fraud (35-43-5-4.5)		1	_	1	_
	Intimidation (35-45-2-1)		_	3	_	3
	Neglect of a Dependent (35-46-1-4)		1	1	1	1
	Non-Support of Dependent Child (35-46-1-5)		-	7	_	7
	Obliterating Handgun I.D. (35-47-2-18)		_	1	_	1
	Operating Vehicle w/Lifetime Suspension (9-30-10-17)		2	9	2	9
	Possession Methamphetamine (35-48-4-6.1)		1	4	1	4
	Possession of Cocaine or Narcotic Drug (35-48-4-6)		_	7	_	7
	Possession of Controlled Substance (35-48-4-7)		2	2	2	2
	Possession of Precursors (35-48-4-14.5)		_	1	_	1
	Reckless Homicide (35-42-1-5)		_	1	_	1
	Robbery (35-42-5-1)		-	5	-	5
	Sexual Misconduct with a Minor (35-42-4-9)		-	3	_	3
	Trafficking with an Inmate (35-44-3-9)		2	-	2	-
	Welfare Fraud (35-43-5-7)		2	_	2	_
C Felony Total			29	122	29	122

				n-16	This Calendar Year		
-l Tl	Deimony Office	Caran Jama Office	F S	EX M	F S	SEX M	
Telony Level D Felony	Primary Offense Assisting a Criminal (35-44-3-2)	Secondary Offense	<u>r</u> 1	- IVI	1		
	Attempt to Commit a Felony (35-41-5-1)	Auto Theft, Receiving Stolen Parts (35-43-4-2.5)	-	1	-	1	
	Auto Theft, Receiving Stolen Parts (35-43-4-2.5)	ratio racio, receiving protein ratio (ee to 1210)	2	4	2	4	
	Battery (35-42-2-1)		1	4	1	4	
	Check Deception (35-43-5-5)		1	+	1	7	
	Child Exploitation (35-42-4-4)		1	1	1	1	
	Child Solicitation (35-42-4-6)		-	1	-	1	
	Controlled Substance Registration (35-48-4-14)		1	1	1	1	
	Criminal Confinement (35-42-3-3)		1	1	1	1	
	Criminal Recklessness (35-42-2-2)		-	1	-		
			-	1	-	1	
	Dealing Marijuana, Hash Oil, or Hashish (35-48-4-10)		-	•	-	1	
	Dealing Subs. Represent as Cntrld Subs. (35-48-4-4.5)		-	1	-	1	
	Dissemination of Matter Harmful to Minor (35-49-3-3)		1	-	1	-	
	Domestic Battery (35-42-2-1.3)		-	5	-	5	
	Driving While Intoxicated (9-11-2-3)		-	1	-	1	
	Driving While Suspended/Oper Veh HTV (9-30-10-16)		-	2	-	2	
	Dump Controlled Substance Waste (38-48-4-4.1)		-	1	-	1	
	Fail to Stop Accident w/Injury (9-26-1-1)		1	-	1	-	
	Failure to Register as a Sex Offender (11-8-8-17)		1	3	1	3	
	Failure to Return to Lawful Detention (35-44-3-5)		1	2	1	2	
	Forgery, Counterfeit (35-43-5-2)		1	-	1	-	
	Fraud (35-43-5-4)		2	1	2	1	
	Home Improvement Fraud (35-43-6-12)		-	1	-	1	
	Identity Deception (35-43-5-3.5)		-	2	-	2	
	Intimidation (35-45-2-1)		_	2	_	2	
	Maintaining a Common Nuisance (35-48-4-13)		2	3	2	3	
	Neglect of a Dependent (35-46-1-4)		1	1	1	1	
	Non-Support of a Child (35-46-1-5)		_	6	_	ϵ	
	Obstruction of Justice (35-44-3-4)		_	2	_	2	
	Operating Vehicle Intox-Prior (9-30-5-3)		3	11	3	1	
	Operating Vehicle Intoxicated-Endanger (9-30-5-2)		_	2	_	2	
	Operating Vehicle Intoxicated-Serious Injury (9-30-5-4)			2	_	2	
	Perjury (35-44-2-1)		1	_	1	-	
	Pointing a Firearm (35-47-4-3)		1		-	1	
	Poss. of Marijuana, Hash Oil, or Hashish (35-48-4-11)		- 1	1			
	, , , , , , , , , , , , , , , , , , , ,		1	10	1	1	
	Possession - Syringe/Needle (16-42-19-18)		1	2	1	2	
	Possession of Cocaine or Narcotic Drug (35-48-4-6)		3	7	3	7	
	Possession of Controlled Substance (35-48-4-7)		5	18	5	1	
	Possession of Methamphetamine (35-48-4-6.1)		6	11	6	1	
	Possession of Paraphernalia (35-48-4-8.3)		1	1	1	1	
	Possession of Precursors (35-48-4-14.5)		3	5	3	5	
	Possession/Use of Legend Drug (16-42-19-13)		1	-	1	-	
	Prescription Fraud (35-43-5-1)		1	-	1		
	Prostitution (35-45-4-2)		1	-	1		
	Residential Entry (35-43-2-1.5)		-	5	-	4	
	Resisting Law Enforcement (35-44-3-3)		1	5	1	5	
	Sexual Battery (35-42-4-8)		-	2	-	2	
	Sexual Misconduct with a Minor (35-42-4-9)		-	2	-	2	
	Stalking (35-45-10-5)		-	1	-		
	Strangulation (35-42-2-9)		-	1	-	1	
	Theft, Receiving Stolen Property (35-43-4-2)		23	57	23	5	
	inclusive contraction of the con		23	51	20		

		J:		n-16		Calendar Tear
			S	EX	\mathbf{S}	EX
Felony Level	Primary Offense	Secondary Offense	\mathbf{F}	M	F	M
Level 1 Felony	Attempt to Commit a Felony (35-41-5-1)	Murder (35-42-1-1)	-	2	-	2
	Burglary (35-43-2-1)		-	1	-	1
	Child Molesting (35-42-4-3)		-	1	-	1
Level 1 Felony Tota	1		-	4	-	4

			Jan-16 SEX		This Calenda Year SEX	
Felony Level	Primary Offense	Secondary Offense	F	M	F	M
Level 2 Felony	Aiding, Inducing or Causing an Offense (35-41-2-4)	Dealing Methamphetamine (35-48-4-1.1)	-	1	-	1
	Battery (35-42-2-1)		-	1	-	1
	Burglary (35-43-2-1)		-	2	-	2
	Conspiracy (35-41-5-2)	Burglary (35-43-2-1)	-	1	-	1
	Dealing Cocaine or Narcotic Drug (35-48-4-1)		1	7	1	7
	Dealing Methamphetamine (35-48-4-1.1)		1	3	1	3
	Dealing Sched I, II, or III Cntrld Sub (35-48-4-2)		_	2	-	2
	Kidnapping (35-42-3-2)		_	1	_	1
	Robbery (35-42-5-1)		-	4	_	4
	Voluntary Manslaughter (35-42-1-3)		_	3	_	3
evel 2 Felony Tota	1		2	25	2	25

			Jan-16 SEX			Calendar Year
					S	EX
Felony Level	Primary Offense	Secondary Offense	F	M	F	M
Level 3 Felony	Accident/Failure to Stop-Serious Inj/Death (9-26-1-1.1)		-	1	-	1
	Aggravated Battery (35-42-2-1.5)		-	7	-	7
	Aiding, Inducing or Causing an Offense (35-41-2-4)	Dealing Methamphetamine (35-48-4-1.1)	-	1	-	1
	Attempt to Commit a Felony (35-41-5-1)	Aggravated Battery (35-42-2-1.5)	-	2	-	2
		Kidnapping (35-42-3-2)	_	1	-	1
	Battery (35-42-2-1)		_	2	-	2
	Burglary (35-43-2-1)		_	1	-	1
	Child Molesting (35-42-4-3)		_	1	-	1
	Conspiracy (35-41-5-2)	Criminal Confinement (35-42-3-3)	-	1	-	1
		Dealing Methamphetamine (35-48-4-1.1)	-	1	-	1
	Criminal Confinement (35-42-3-3)		-	2	-	2
	Dealing Cocaine or Narcotic Drug (35-48-4-1)		2	2	2	2
	Dealing Methamphetamine (35-48-4-1.1)		1	4	1	4
	Kidnapping (35-42-3-2)		1	-	1	-
	Neglect of a Dependent/Death (35-46-1-4)		-	2	-	2
	Possession of Cocaine or Narcotic Drug (35-48-4-6)		2	1	2	1
	Possession of Methamphetamine (35-48-4-6.1)		1	1	1	1
	Robbery (35-42-5-1)		2	16	2	16
Level 3 Felony Total			9	46	9	46

,	Timaly offense	secondary oriense		171		171
Level 4 Felony	Aiding, Inducing or Causing an Offense (35-41-2-4)	BURGLARY (35-43-2-1)	-	1	-	1
		Dealing Cocaine or Narcotic Drug (35-48-4-1)	-	1	-	1
	Arson (35-43-1-1)		-	1	-	1
	BURGLARY (35-43-2-1)		2	22	2	22
	Child Molesting (35-42-4-3)		_	2	-	2
	Conspiracy (35-41-5-2)	BURGLARY (35-43-2-1)	_	1	_	1
	Dealing Cocaine or Narcotic Drug (35-48-4-1)	,	_	9	_	9
	Dealing Methamphetamine (35-48-4-1.1)		4	11	4	11
	Felon in Possession of a Firearm (35-47-4-5)			13	-	13
	POSSESSION OF DANGEROUS DEVICE (35-44.1-3-7)		-	2	_	2
			-			
	Possession of Cocaine or Narcotic Drug (35-48-4-6)		-	1	-	1
	Possession of Methamphetamine (35-48-4-6.1)		-	2	-	2
	Sexual Misconduct with a Minor (35-42-4-9)		-	3	-	3
Level 4 Felony Total			6	69	6	69
			т	an-16	This (Calendar
			J	an-10	Y	7ear
				SEX	S	SEX
Felony Level	Primary Offense	Secondary Offense	F	M	F	M
Level 5 Felony	ASSISTING A CRIMINAL (35-44.1-2-5)		_	1		1
	Aiding, Inducing or Causing an Offense (35-41-2-4)	DEALING IN METHAMPHETAMINE (35-48-4-1.1)	_	2	_	2
	Attempt to Commit a Felony (35-41-5-1)	BATTERY (35-42-2-1)		1		1
	Attempt to Commit a Pelony (55-41-5-1)	Child Exploitation (35-42-4-4)	_	1	_	
			-			1
	D. (2000)	Robbery (35-42-5-1)	_	1	-	1
	BATTERY (35-42-2-1)		7	12	7	12
	BURGLARY (35-43-2-1)		1	25	1	25
	CRIMINAL CONFINEMENT (35-42-3-3)		-	4	-	4
	Child Exploitation (35-42-4-4)		-	2	-	2
	Child Solicitation (35-42-4-6)		-	2	-	2
	Conspiracy (35-41-5-2)	BURGLARY (35-43-2-1)	-	1	-	1
		DEALING IN METHAMPHETAMINE (35-48-4-1.1)	_	2	-	2
		Dealing Cocaine or Narcotic Drug (35-48-4-1)	_	1	_	1
		Fraud on Financial Institution (35-43-5-8)	_	1	_	1
	Corrupt Business Influence (35-45-6-2)		_	2	_	2
	Criminal Recklessness (35-42-2-2)		_	3	_	3
	DEALING IN METHAMPHETAMINE (35-48-4-1.1)		6	16	6	16
			7	10	7	
	Dealing Cocaine or Narcotic Drug (35-48-4-1)		,			10
	Dealing Methamphetamine (35-48-4-1.1)		-	4	-	4
	Dealing Sched IV Cntrld Sub (35-48-4-3)		-	1	-	1
	Dealing/Poss. Look-Alike Subs (35-48-4-4.6)		-	2	-	2
	ESCAPE (35-44.1-3-4)		1	-	1	-
	Failure to Register as a Sex Offender (11-8-8-17)		-	6	-	6
	Firearm w/in One Mile of School (35-47-2-1)		-	20	-	20
	Fraud on Financial Institution (35-43-5-8)		1	8	1	8
	Intimidation (35-45-2-1)		_	6	-	6
	Neglect of a Dependent/Death (35-46-1-4)		1	3	1	3
	OP VEH AFT LIFE SUSP (9-30-10-17)		2	19	2	19
	Operating Vehicle Intoxicated/Death (9-30-5-5)		_	1	-	1
	POSSESSION OF SYRINGES OR NEEDLES 16-42-19-18		1	1	1	1
	Possession OF Dangerous Device (35-44.1-3-7)		1	1	1	1
	_		1	-	1	-
	Possession of Cocaine or Narcotic Drug 35-48-4-6		-	6	-	6
	Possession of Precursors (35-48-4-14.5)		-	2	-	2
	Reckless Homicide (35-42-1-5)		-	1	-	1
	Resisting Law Enforcement (35-44.1-3-1)		-	1	-	1
	Robbery (35-42-5-1)		1	12	1	12
	Sexual Misconduct with a Minor (35-42-4-9)		-	4	-	4
	Stalking (35-45-10-5)		-	3	-	3
	~ · · · · · · · · · · · · · · · · · · ·					
	TRAFFICKING WITH AN INMATE (35-44.1-3-5)		2	-	2	-
	_ '		2	- 1	2	- 1

Secondary Offense

Felony Level

Primary Offense

This Calendar

Year

SEX

M

F

Jan-16

SEX

M

			Jan-16		This Calenda Year	
Felony Level	D.:	Carandam Office		EX		EX
Level 6 Felony	Primary Offense AIDING IN MANUFACTURE OF SCH II CONT SUB (3	Secondary Offense	F	M	F	M
Devel of clony	Aiding, Inducing or Causing an Offense (35-41-2-4)	Criminal Confinement (35-42-3-3)	_	1	_	1
	ritaling, inducing of Causing an Official (55 41 2 4)	Theft, Receiving Stolen Property (35-43-4-2)	1	_	1	-
	Attempt to Commit a Felony (35-41-5-1)	RESIDENTIAL ENTRY (35-43-2-1.5)	-	1	-	1
	Auto Theft, Receiving Stolen Parts (35-43-4-2.5)		_	10	_	10
	BATTERY 35-42-2-1		1	3	1	3
	CRIMINAL CONFINEMENT (35-42-3-3)		_	3	_	3
	CRIMINAL RECKLESSNES (35-42-2-2)		_	6	_	6
	Check Fraud (35-43-5-12)		1	_	1	_
	Dealing Marijuana, Hash Oil, or Hashish (35-48-4-10)		_	1	_	1
	Dealing Sched V Cntrld Sub (35-48-4-4)		1	_	1	_
	Dealing/Poss. Look-Alike Subs (35-48-4-11.5)		1	_	1	_
	ESCAPE 35-44.1-3-4		5	1	5	1
	FORGERY, COUNTERFEITING, APPLICATION FRAU	JD (35-43-5-2)	1	8	1	8
	INTIMIDATION (35-45-2-1)		1	1	1	1
	Identity Deception (35-43-5-3.5)		1	-	1	_
	Maintaining Common Nuisance (35-48-4-13)		1	8	1	8
	Neglect of a Dependent/Death (35-46-1-4)		-	1	-	1
	Non-Support of Dependent Child (35-46-1-5)		-	1	-	1
	OPER VEHICLE - INTOX - PREV CONVICTION (9-30	J-5-3)	1	3	1	3
	Obstruction of Justice (35-44.1-2-2)		1	1	1	1
	Operating Vehicle Intoxicated-Contrlld Sub (9-30-5-1)		-	1	-	1
	Operating Vehicle-Habitual Violation (9-30-10-16)		1	1	1	1
	POSSESS PRECURSORS (35-48-4-14.5)		1	3	1	3
	POSSESSION OF CHILD PORNOGRAPHY (35-42-4-4)	C))	-	2	-	2
	POSSESSION OF SYRINGES OR NEEDLES (16-42-19-	18)	3	3	3	3
	PROSTITUTION (35-45-4-2)		1	-	1	-
	Pointing a Firearm (35-47-4-3)		-	1	-	1
	Possession of Cocaine or Narcotic Drug (35-48-4-6)		4	8	4	8
	Possession of Marijuana (35-48-4-11)		-	2	-	2
	Possession of Methamphetamine (35-48-4-6.1)		2	14	2	14
	RESIDENTIAL ENTRY (35-43-2-1.5)		-	4	-	4
	RESISTING LAW ENFORC (35-44.1-3-1)		1	7	1	7
	Strangulation (35-42-2-9)		-	1	-	1
	Theft, Receiving Stolen Property (35-43-4-2)		12	11	12	11
evel 6 Felony Total			42	107	42	107
				n-16 EX		alend ear EX

			Jan-16 SEX	This Calendar Year SEX
Felony Level	elony Level Primary Offense	Secondary Offense	F M	F M
	FIREARM ENHANCEMENT (35-50-2-13)		- 1	- 1
	Habitual Offender (35-50-2-8)		- 3	- 3
Habitual Off			- 4	- 4
			Jan-16	This Calenda Year
			SEX	SEX
Felony Level	Primary Offense	Secondary Offense	F M	F M
Grand Total			223 930	223 930

Note: Offense data may not be available for all offenders at the time this table was prepared.

Only new commitments and probation violations are reported on this table.

Parole and Community Transition Program violators are excluded on this table.

Source: SAS - all.citations_mso.pgm

Indiana Department of Correction Table 12 Number of New Admissions by Most Serious Offense Committed to the Indiana Department of Correction

January 2016

				n-16 SEX	Y	Calendar Year SEX
Felony Level	Primary Offense	Secondary Offense	F	M	F	M
A Felony	Child Molesting (35-42-4-3)		-	5	-	5
	Dealing Cocaine or Narcotic Drug (35-48-4-1)		1	5	1	5
	Dealing Methamphetamine (35-48-4-1.1)		1	1	1	1
	Dealing Sched I, II, or III Cntrld Sub (35-48-4-2)		1	1	1	1
	Robbery (35-42-5-1)		-	1	-	1
A Felony Total			3	13	3	13

				Jan-16 SEX		This Calendar Year SEX	
Felony Level	Primary Offense	Secondary Offense	F .	EA M	F	ел М	
B Felony	Aggravated Battery (35-42-2-1.5)	Secondary Greense	-	1	-	1	
·	Arson (35-43-1-1)		2	1	2	1	
	Burglary (35-43-2-1)		5	42	5	42	
	Carjacking (35-42-5-2)		-	1	-	1	
	Child Molesting (35-42-4-3)		-	6	-	6	
	Criminal Confinement (35-42-3-3)		-	1	-	1	
	Dealing Cocaine or Narcotic Drug (35-48-4-1)		5	22	5	22	
	Dealing Methamphetamine (35-48-4-1.1)		3	11	3	11	
	Dealing Sched I, II, or III Cntrld Sub (35-48-4-2)		6	14	6	14	
	Dealing Sched IV Cntrld Sub (35-48-4-3)		1	-	1	-	
	Escape/Failure to Return (35-44-3-5)		-	1	-	1	
	Fail to Stop Accident w/Injury (9-26-1-1)		-	1	-	1	
	Felon in Possession of a Firearm (35-47-4-5)		-	5	-	5	
	Neglect of a Dependent (35-46-1-4)		-	1	-	1	
	Operating Vehicle Intoxicated/Death (9-30-5-5)		-	3	-	3	
	Possession Methamphetamine (35-48-4-6.1)		1	-	1	-	
	Possession Sched IV Contrld Sub w/in 1,000 ft (35-48-4-7)		1	-	1	-	
	Possession of Cocaine or Narcotic Drug (35-48-4-6)		1	2	1	2	
	Rape (35-42-4-1)		-	2	-	2	
	Robbery (35-42-5-1)		2	13	2	13	
	Sexual Misconduct with a Minor (35-42-4-9)		-	1	-	1	
	Vicarious Sexual Gratification (35-42-4-5)		-	1	-	1	
Felony Total			27	129	27	129	

				n-16	This Calenda Year	
				SEX		EX
Felony Level	Primary Offense	Secondary Offense	F	M	F	M
C Felony	Assisting a Criminal (35-44-3-2)		-	1	-	1
	Auto Theft, Receiving Stolen Parts (35-43-4-2.5)		-	1	-	1
	Battery (35-42-2-1)		1	8	1	8
	Burglary (35-43-2-1)		4	13	4	13
	Child Molesting (35-42-4-3)		1	6	1	6
	Child Seduction (35-42-4-7)		-	1	-	1
	Child Solicitation (35-42-4-6)		-	1	-	1
	Corrupt Business Influence (35-45-6-2)		-	1	-	1
	Criminal Confinement (35-42-3-3)		-	1	-	
	Dealing/Poss. Look-Alike Subs (35-48-4-4.6)		-	1	-	
	Failure to Register as a Sex Offender (11-8-8-17)		-	2	-	
	Firearm w/in One Mile of School (35-47-2-1)		-	1	-	
	Forgery (35-43-5-2)		4	10	4	1
	Fraud on Financial Institution (35-43-5-8)		2	-	2	
	Handgun Violation (35-47-2-7)		-	1	-	
	Insurance Fraud (35-43-5-4.5)		1	-	1	
	Intimidation (35-45-2-1)		-	1	-	
	Non-Support of Dependent Child (35-46-1-5)		-	5	-	:
	Obliterating Handgun I.D. (35-47-2-18)		-	1	-	
	Operating Vehicle w/Lifetime Suspension (9-30-10-17)		1	7	1	•
	Possession Methamphetamine (35-48-4-6.1)		1	2	1	2
	Possession of Cocaine or Narcotic Drug (35-48-4-6)		-	5	-	:
	Possession of Controlled Substance (35-48-4-7)		1	2	1	:
	Possession of Precursors (35-48-4-14.5)		-	1	-	
	Reckless Homicide (35-42-1-5)		-	1	-	
	Robbery (35-42-5-1)		-	3	-	
	Sexual Misconduct with a Minor (35-42-4-9)		-	3	-	3
	Trafficking with an Inmate (35-44-3-9)		2	-	2	
	Welfare Fraud (35-43-5-7)		1	-	1	
Felony Total			19	79	19	7

				n-16 SEX		alend ear EX
Felony Level	Primary Offense	Secondary Offense	F	M	F	M
D Felony	Assisting a Criminal (35-44-3-2)	·	1	-	1	-
	Auto Theft, Receiving Stolen Parts (35-43-4-2.5)		2	2	2	2
	Battery (35-42-2-1)		1	3	1	3
	Check Deception (35-43-5-5)		1	-	1	
	Criminal Recklessness (35-42-2-2)		-	1	-	
	Dealing Subs. Represent as Cntrld Subs. (35-48-4-4.5)		-	1	-	
	Domestic Battery (35-42-2-1.3)		-	5	-	
	Driving While Intoxicated (9-11-2-3)		-	1	-	
	Driving While Suspended/Oper Veh HTV (9-30-10-16)		-	2	-	
	Fail to Stop Accident w/Injury (9-26-1-1)		1	-	1	
	Failure to Register as a Sex Offender (11-8-8-17)		1	3	1	
	Failure to Return to Lawful Detention (35-44-3-5)		-	1	-	
	Forgery, Counterfeit (35-43-5-2)		1	-	1	
	Fraud (35-43-5-4)		2	1	2	
	Home Improvement Fraud (35-43-6-12)		_	1	-	
	Identity Deception (35-43-5-3.5)		_	2	_	
	Intimidation (35-45-2-1)		_	2	_	
	Maintaining a Common Nuisance (35-48-4-13)		_	1	_	
	Neglect of a Dependent (35-46-1-4)		1	_	1	
	Non-Support of a Child (35-46-1-5)		_	5	_	
	Obstruction of Justice (35-44-3-4)		-	1	_	
	Operating Vehicle Intox-Prior (9-30-5-3)		2	9	2	
	Operating Vehicle Intoxicated-Endanger (9-30-5-2)		-	2	_	
	Poss. of Marijuana, Hash Oil, or Hashish (35-48-4-11)		-	6	_	
	Possession - Syringe/Needle (16-42-19-18)		_	2	_	
	Possession of Cocaine or Narcotic Drug (35-48-4-6)		2	5	2	
	Possession of Controlled Substance (35-48-4-7)		3	11	3	
	Possession of Methamphetamine (35-48-4-6.1)		4	7	4	
	Possession of Paraphernalia (35-48-4-8.3)		1	1	1	
	Possession of Precursors (35-48-4-14.5)		1	2	1	
	Possession/Use of Legend Drug (16-42-19-13)		1	_	1	
	Prescription Fraud (35-43-5-1)		1	_	1	
	Prostitution (35-45-4-2)		1	_	1	
	Residential Entry (35-43-2-1.5)		_	2	-	
	Resisting Law Enforcement (35-44-3-3)		1	1	1	
	Sexual Battery (35-42-4-8)		-	1	-	
	Sexual Misconduct with a Minor (35-42-4-9)		- -	1	_	
	Stalking (35-45-10-5)		_	1	_	
	Theft, Receiving Stolen Property (35-43-4-2)		15	31	15	
	Voyeurism (35-45-4-5)		13	1	-	
Felony Total	Oyourishi (33-43-4-3)		43	115	43	1

			Ja	n-16		Calendar 'ear
			S	EX	S	EX
Felony Level	Primary Offense	Secondary Offense	F	M	F	M
Level 1 Felony	Attempt to Commit a Felony (35-41-5-1)	Murder (35-42-1-1)	-	1	-	1
	Burglary (35-43-2-1)		-	1	-	1
	Child Molesting (35-42-4-3)		-	1	-	1
Level 1 Felony Tota	1		-	3	-	3

			Ja	n-16		Calendar Tear
			S	EX	S	EX
Felony Level	Primary Offense	Secondary Offense	F	M	F	M
Level 2 Felony	Aiding, Inducing or Causing an Offense (35-41-2-4)	Dealing Methamphetamine (35-48-4-1.1)	-	1	-	1
	Battery (35-42-2-1)		-	1	-	1
	Burglary (35-43-2-1)		-	1	-	1
	Conspiracy (35-41-5-2)	Burglary (35-43-2-1)	-	1	-	1
	Dealing Cocaine or Narcotic Drug (35-48-4-1)		1	6	1	6
	Dealing Methamphetamine (35-48-4-1.1)		1	3	1	3
	Dealing Sched I, II, or III Cntrld Sub (35-48-4-2)		-	2	-	2
	Kidnapping (35-42-3-2)		_	1	-	1
	Robbery (35-42-5-1)		-	4	-	4
	Voluntary Manslaughter (35-42-1-3)		-	3	-	3
Level 2 Felony Total	1		2	23	2	23

			Ja	n-16		Calenda 'ear
			S	EX	S	EX
Felony Level	Primary Offense	Secondary Offense	F	M	F	M
Level 3 Felony	Accident/Failure to Stop-Serious Inj/Death (9-26-1-1.1)		-	1	-	1
	Aggravated Battery (35-42-2-1.5)		-	5	-	5
	Aiding, Inducing or Causing an Offense (35-41-2-4)	Dealing Methamphetamine (35-48-4-1.1)	-	1	-	1
	Attempt to Commit a Felony (35-41-5-1)	Aggravated Battery (35-42-2-1.5)	-	1	-	1
		Kidnapping (35-42-3-2)	-	1	-	1
	Battery (35-42-2-1)		-	2	-	2
	Burglary (35-43-2-1)		-	1	-	1
	Child Molesting (35-42-4-3)		-	1	-	1
	Conspiracy (35-41-5-2)	Dealing Methamphetamine (35-48-4-1.1)	-	1	-	1
	Criminal Confinement (35-42-3-3)		-	2	-	2
	Dealing Cocaine or Narcotic Drug (35-48-4-1)		1	2	1	2
	Dealing Methamphetamine (35-48-4-1.1)		1	3	1	3
	Kidnapping (35-42-3-2)		1	_	1	_
	Neglect of a Dependent/Death (35-46-1-4)		-	2	-	2
	Possession of Cocaine or Narcotic Drug (35-48-4-6)		1	1	1	1
	Possession of Methamphetamine (35-48-4-6.1)		1	1	1	1
	Robbery (35-42-5-1)		2	15	2	1.
evel 3 Felony Total			7	40	7	4

				m-16	Y	Calendar Tear
E-1 I1	D Off	S 1 000		EX		EX
Felony Level Level 4 Felony	Primary Offense Aiding, Inducing or Causing an Offense (35-41-2-4)	Secondary Offense BURGLARY (35-43-2-1)	F	<u>M</u>	F	<u>M</u>
Level 4 Felolly	Alding, inducing of Causing an Offense (35-41-2-4)	Dealing Cocaine or Narcotic Drug (35-48-4-1)	-	1 1	-	1 1
	BURGLARY (35-43-2-1)	Dealing Cocaine of Natcotic Drug (33-40-4-1)	2	18	2	18
	Child Molesting (35-42-4-3)		2	2	_	2
	Conspiracy (35-41-5-2)	BURGLARY (35-43-2-1)	_	1	_	1
	Dealing Cocaine or Narcotic Drug (35-48-4-1)	DURGE/IRT (33-43-2-1)	_	7	-	7
	Dealing Methamphetamine (35-48-4-1.1)		2	10	2	10
	Felon in Possession of a Firearm (35-47-4-5)		2	10	_	10
	POSSESSION OF DANGEROUS DEVICE (35-44.1-3-7)		_	2	_	2
	Possession of Cocaine or Narcotic Drug (35-48-4-6)			1	_	1
	Possession of Methamphetamine (35-48-4-6.1)			2	_	2
	Sexual Misconduct with a Minor (35-42-4-9)		_	2	-	2
Level 4 Felony Total	Sexual Misconduct with a Millor (33-42-4-7)		4	57	4	57
Level 4 Felony Total			•	31	•	31
				16	This (Calendar
			Ja	m-16	Y	ear
			\mathbf{S}	EX	S	EX
Felony Level	Primary Offense	Secondary Offense	F	M	F	M
Level 5 Felony	Aiding, Inducing or Causing an Offense (35-41-2-4)	DEALING IN METHAMPHETAMINE (35-48-4-1.1)	-	2	-	2
	Attempt to Commit a Felony (35-41-5-1)	Child Exploitation (35-42-4-4)	-	1	-	1
		Robbery (35-42-5-1)	-	1	-	1
	BATTERY (35-42-2-1)		7	11	7	11
	BURGLARY (35-43-2-1)		_	18	_	18
	CRIMINAL CONFINEMENT (35-42-3-3)		_	3	_	3
	Child Exploitation (35-42-4-4)		_	1	_	1
	Child Solicitation (35-42-4-6)		_	2	_	2
	Conspiracy (35-41-5-2)	BURGLARY (35-43-2-1)	_	1	_	1
		DEALING IN METHAMPHETAMINE (35-48-4-1.1)	_	2	_	2
	Corrupt Business Influence (35-45-6-2)		_	1	_	1
	Criminal Recklessness (35-42-2-2)		_	3	_	3
	DEALING IN METHAMPHETAMINE (35-48-4-1.1)		6	15	6	15
	Dealing Cocaine or Narcotic Drug (35-48-4-1)		5	7	5	7
	Dealing Methamphetamine (35-48-4-1.1)		_	2	_	2
	Dealing Sched IV Cntrld Sub (35-48-4-3)		_	1	_	1
	Dealing/Poss. Look-Alike Subs (35-48-4-4.6)		_	1	_	1
	ESCAPE (35-44.1-3-4)		1	_	1	_
	Failure to Register as a Sex Offender (11-8-8-17)		_	4	_	4
	Firearm w/in One Mile of School (35-47-2-1)		_	15	_	15
	Fraud on Financial Institution (35-43-5-8)		1	4	1	4
	Intimidation (35-45-2-1)		_	5	_	5
	Neglect of a Dependent/Death (35-46-1-4)		_	1	_	1
	OP VEH AFT LIFE SUSP (9-30-10-17)		2	19	2	19
	Operating Vehicle Intoxicated/Death (9-30-5-5)		-	1	-	1
	Possession OF Dangerous Device (35-44.1-3-7)		1	_	1	_
	Possession of Cocaine or Narcotic Drug 35-48-4-6		_	5	_	5
	Possession of Precursors (35-48-4-14.5)		_	2	_	2
	Reckless Homicide (35-42-1-5)		_	1	_	1
	Resisting Law Enforcement (35-44.1-3-1)		_	1	_	1
	Robbery (35-42-5-1)		_	8	_	8
	Sexual Misconduct with a Minor (35-42-4-9)		_	4	_	4
	Stalking (35-45-10-5)		_	3	_	3
	TRAFFICKING WITH AN INMATE (35-44.1-3-5)		2	-	2	-
	Unlawful Transfer of Handgun Ownership (35-47-2-7(B))		-	1	-	1
Level 5 Felony Total			25	146	25	146
20,010 Felony Total		(16.5)	20	170	20	170

Felony Level Level 6 Felony	Primary Offense Aiding, Inducing or Causing an Offense (35-41-2-4) Attempt to Commit a Felony (35-41-5-1) Auto Theft, Receiving Stolen Parts (35-43-4-2.5)	Secondary Offense Criminal Confinement (35-42-3-3)	F F	D 87		ear
·	Aiding, Inducing or Causing an Offense (35-41-2-4) Attempt to Commit a Felony (35-41-5-1) Auto Theft, Receiving Stolen Parts (35-43-4-2.5)	·		EX M	F	EX M
·	Attempt to Commit a Felony (35-41-5-1) Auto Theft, Receiving Stolen Parts (35-43-4-2.5)		-	1	-	1
	Auto Theft, Receiving Stolen Parts (35-43-4-2.5)	RESIDENTIAL ENTRY (35-43-2-1.5)	-	1	-	1
			-	2	_	2
	BATTERY 35-42-2-1		_	1	_	1
	CRIMINAL CONFINEMENT (35-42-3-3)		-	2	-	2
	ESCAPE 35-44.1-3-4		2	1	2	1
	FORGERY, COUNTERFEITING, APPLICATION FRAU	UD (35-43-5-2)	1	1	1	1
	INTIMIDATION (35-45-2-1)		-	1	-	1
	Maintaining Common Nuisance (35-48-4-13)		-	2	-	2
	OPER VEHICLE - INTOX - PREV CONVICTION (9-30	0-5-3)	-	1	-	1
	Obstruction of Justice (35-44.1-2-2)		1	-	1	-
	Operating Vehicle-Habitual Violation (9-30-10-16)		1	1	1	1
	POSSESSION OF SYRINGES OR NEEDLES (16-42-19-	18)	1	-	1	-
	PROSTITUTION (35-45-4-2)		1	-	1	-
	Possession of Cocaine or Narcotic Drug (35-48-4-6)		2	4	2	4
	Possession of Methamphetamine (35-48-4-6.1)		-	4	-	4
	RESIDENTIAL ENTRY (35-43-2-1.5)		-	2	-	2
	Theft, Receiving Stolen Property (35-43-4-2)		6	3	6	3
			15	27	15	2
				n-16	This C	
			Jai		This C	alend
Felony Level	Primary Offense	Secondary Offense	Jai	n-16	This C	'alend ear EX
Felony Level Habitual Off	Primary Offense Habitual Offender (35-50-2-8)	Secondary Offense	Jai Sl	n-16 EX	This C Y S	alend ear EX
Habitual Off	·	Secondary Offense	Jai Sl	n-16 EX M	This C Y S: F	'alend ear EX
	·	Secondary Offense	Jai Sl F - - Jai	n-16 EX <u>M</u> - -	This C Y S: F - This C Y	'alendear EX M
Habitual Off Habitual Off Total	Habitual Offender (35-50-2-8)		Jai SI F - - Jai SI	n-16 EX M	This C	ear EX M
Habitual Off	Habitual Offender (35-50-2-8) Primary Offense	Secondary Offense Secondary Offense	Jai Sl F - - Jai	n-16 EX <u>M</u> - -	This C Y S: F - This C Y	'alend ear EX - - - 'alend ear

Note: Offense data may not be available for all offenders at the time this table was prepared.

Only new commitments and probation violations are reported on this table.

Parole and Community Transition Program violators are excluded on this table.

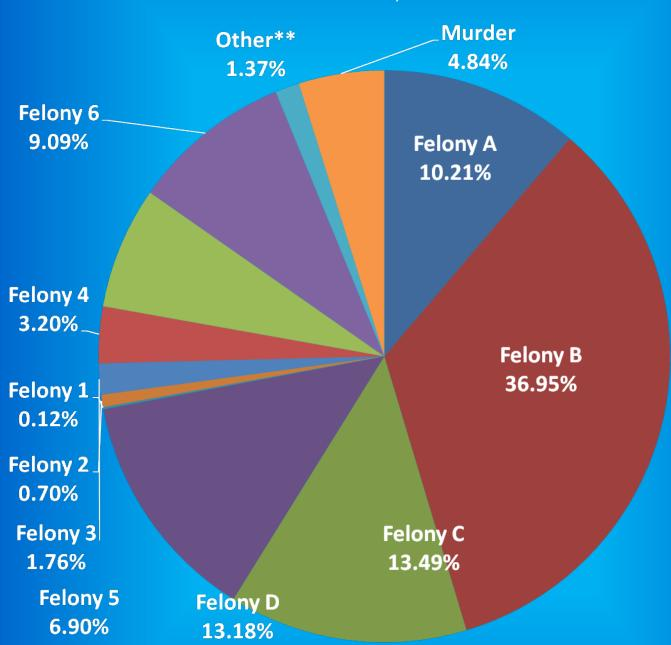
Source: SAS - all.citations_mso.pgm

Grand Total

Graph A

Female Population by Most Serious Offense Felony Level*

February 01, 2016 N = 2,522



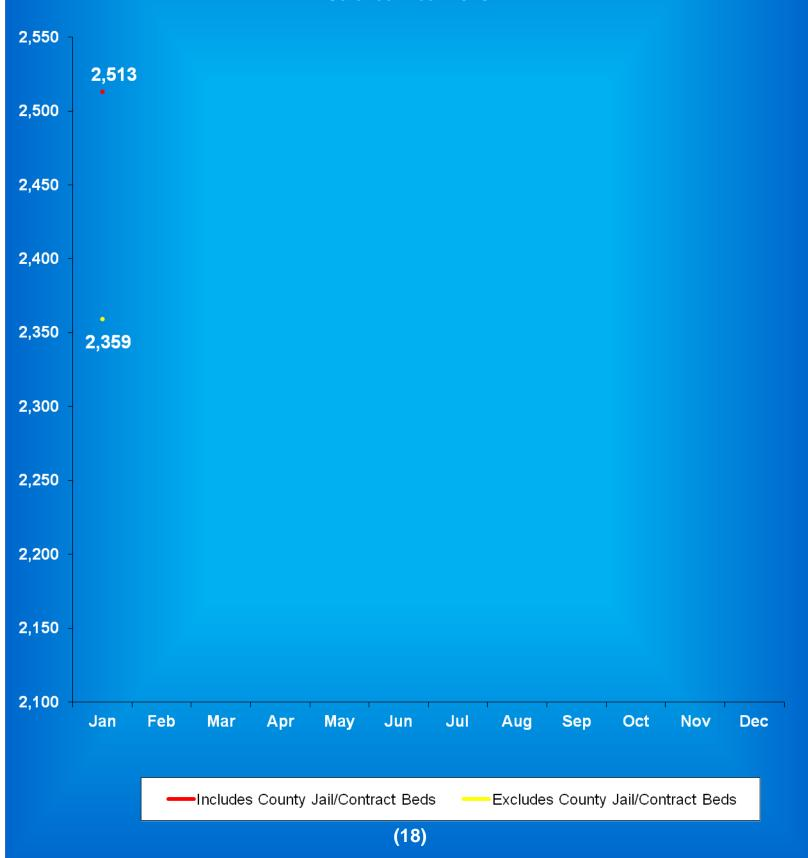
[•] Includes Offenders Held in County Jails and Contracted Beds

^{**} Other includes Safekeepers, Predispositions, Habitual Offenders, Misdemeanants, and Unknowns

Graph B

Average Daily Adult Female Offender Populations

Calendar Year 2016



Graph C

Adult Females Held in County Jails January 2016

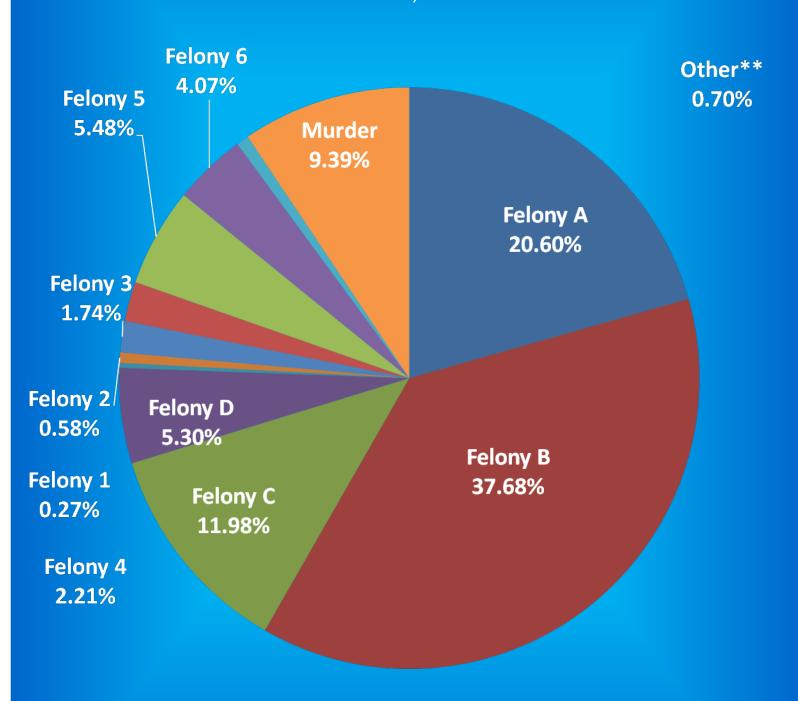


- Offenders held in county jails are newly sentenced offenders with completed court documents who are awaiting transfer to a DOC facility.
- Jail counts are a dynamic number that are affected by a variety of factors, including; sentencing trends, available DOC beds, and intake process completion.

Graph D

Male Population by Most Serious Offense Felony Level*

February 01, 2016 N = 24,600

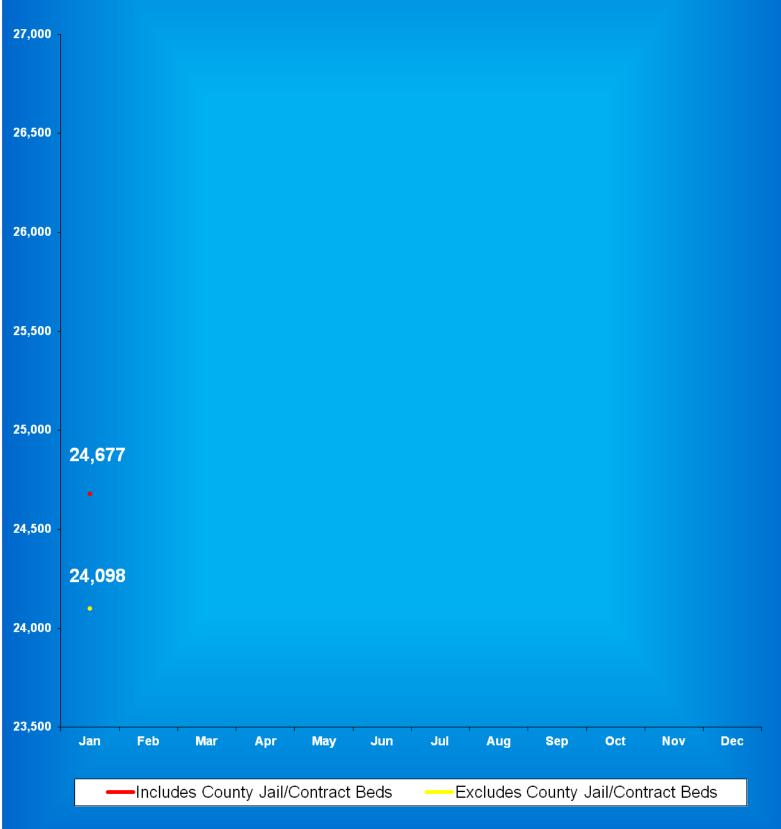


[•] Includes Offenders Held in County Jails and Contracted Beds

^{**} Other includes Safekeepers, Predispositions, Habitual Offenders, Misdemeanants, and Unknowns

Graph E

Average Daily Adult Male Offender Populations
Calendar Year 2016



Graph F

Adult Males Held in County Jails January 2016



- Offenders held in county jails are newly sentenced offenders with completed court documents who are awaiting transfer to a DOC facility.
- Jail counts are a dynamic number that are affected by a variety of factors, including; sentencing trends, available DOC beds, and intake process completion.



Juvenile Offender Statistics



Indiana Department Of Correction Table 13 **Monthly Facility Admissions and Releases**

Juvenile Offenders January 2016

	Admissi	ions of All Juven	ile Males]
New Commitment 30	Re- Commitment	Parolee Return	Return Escape	From Diagnostics/ Walk-Thrus
	Releas	ses of All Juvenil	e Males	7
Discharge 33	Parole 7		Escape 0	Diagnostics/ Walk-Thrus 4
	Admissio	ons of All Juveni	le Females]
New Commitment 4	Re- Commitment 2	Parolee Return	Return Escape	From Diagnostics/ Walk-Thrus
	Release	s of All Juvenile	Females	7
Discharge	Parole		Escape 0	Diagnostics/ Walk-Thrus

Sources:

SAS - mnthadm4_pgm_tbl13.pgm SAS - mnthext4_pgm_tbl13.pgm

Table 14

New Admissions by County of Commitment - Juveniles

January 2016

	Admiss	sion Type			Admiss	sion Type	
County	New Commits	Re Commits	Total	County	New Commits	Re Commits	Total
Adams	0	0	0	Madison	0	0	0
Allen	0	0	0	Marion	7	1	8
Bartholomew	1	1	2	Marshall	1	1	2
Benton	0	0	0	Martin	0	0	0
Blackford	0	0	0	Miami	0	0	0
Boone	0	0	0	Monroe	0	0	0
Brown	0	0	0	Montgomery	0	0	0
Carroll	1	0	1	Morgan	0	1	1
Cass	0	0	0	Newton	0	0	0
Clark	1	0	1	Noble	1	0	1
Clay	0	0	0	Ohio	0	0	0
Clinton	2	1	3	Orange	0	0	0
Crawford	0	0	0	Owen	0	0	0
Daviess	0	0	0	Parke	0	0	0
Dearborn	1	0	1	Perry	0	0	0
Decatur	0	0	0	Pike	0	0	0
DeKalb	0	0	0	Porter	1	0	1
Delaware	1	0	1	Posey	0	0	0
Dubois	0	0	0	Pulaski	0	0	0
Elkhart	2	1	3	Putnam	0	0	0
Fayette	0	0	0	Randolph	0	0	0
Floyd	0	0	0	Ripley	0	0	0
Fountain	0	0	0	Rush	0	0	0
Franklin	1	0	1	St. Joseph	2	1	3
Fulton	0	0	0	Scott	0	0	0
Gibson	0	0	0	Shelby	0	0	0
Grant	0	0	0	Spencer	0	0	0
Greene	0	0	0	Starke	0	0	0
Hamilton	0	0	0	Steuben	0	0	0
Hancock	0	1	1	Sullivan	0	0	0
Harrison	0	0	0	Switzerland	0	0	0
Hendricks	1	1	2	Tippecanoe	0	0	0
Henry	0	0	0	Tipton	0	0	0
Howard	2	1	3	Union	0	0	0
Huntington	0	0	0	Vanderburgh	0	0	0
Jackson	0	0	0	Vermillion	0	0	0
Jasper	0	0	0	Vigo	1	0	1
Jay	0	0	0	Wabash	0	0	0
Jefferson	0	0	0	Warren	0	0	0
Jennings	0	0	0	Warrick	0	0	0
Johnson	0	0	0	Washington	1	0	1
Knox	0	0	0	Wayne	0	0	0
Kosciusko	1	0	1	Wells	0	0	0
LaGrange	1	0	1	White	0	0	0
Lake	5	1	6	Whitley	0	0	0
LaPorte	0	0	0	Unknown	0	0	0
Lawrence	0	0	0	Totals	34	11	45

This data is based on most serious offense and excludes parole violations.

 $Source: Mnthadm4_pgm_tbl14.pgm$

Table 15

Monthly Releases by County of Commitment - Juveniles

January 2016

	Relaese	Туре		•	Relaese	Туре	
County	Discharge	Parole	Total	County	Discharge	Parole	Total
Adams	0	0	0	Madison	0	0	0
Allen	7	0	7	Marion	3	0	3
Bartholomew	0	0	0	Marshall	0	0	0
Benton	0	0	0	Martin	0	0	0
Blackford	0	0	0	Miami	0	0	0
Boone	0	0	0	Monroe	0	0	0
Brown	0	0	0	Montgomery	1	0	1
Carroll	0	0	0	Morgan	0	0	0
Cass	0	0	0	Newton	0	0	0
Clark	0	0	0	Noble	0	2	2
Clay	0	0	0	Ohio	0	0	0
Clinton	1	0	1	Orange	0	0	0
Crawford	0	0	0	Owen	1	0	1
Daviess	0	0	0	Parke	0	0	0
Dearborn	2	0	2	Perry	0	0	0
Decatur	2	0	2	Pike	0	0	0
DeKalb	0	0	0	Porter	0	0	0
Delaware	0	0	0	Posey	0	0	0
Dubois	2	0	2	Pulaski	0	0	0
Elkhart	3	1	4	Putnam	0	0	0
Fayette	0	0	0	Randolph	0	0	0
Floyd	0	0	0	Ripley	2	0	2
Fountain	0	0	0	Rush	0	0	0
Franklin	0	0	0	St. Joseph	5	2	7
Fulton	1	0	1	Scott	0	0	0
Gibson	0	0	0	Shelby	1	0	1
Grant	0	0	0	Spencer	0	0	0
Greene	0	0	0	Starke	0	0	0
Hamilton	0	0	0	Steuben	0	0	0
Hancock	0	0	0	Sullivan	0	0	0
Harrison	1	0	1	Switzerland	0	1	1
Hendricks	2	0	2	Tippecanoe	0	0	0
Henry	2	0	2	Tipton	0	0	0
Howard	0	0	0	Union	0	0	0
Huntington	0	0	0	Vanderburgh	1	1	2
Jackson	0	0	0	Vermillion	0	0	0
Jasper	0	0	0	Vigo	0	1	1
Jay	0	0	0	Wabash	0	0	0
Jefferson	0	0	0	Warren	0	0	0
Jennings	0	0	0	Warrick	0	0	0
Johnson	0	0	0	Washington	0	0	0
Knox	0	0	0	Wayne	0	0	0
Kosciusko	0	0	0	Wells	0	0	0
LaGrange	1	0	1	White	0	0	0
LaGrange	5	0	5	Whitley	1	0	1
LaPorte	1	0	1	Unknown	0	0	0
	1	0	1	Totals	4 6	8	5 4
Lawrence	1	U	1	1 otais	40	o	34

Some discharges may be releases to County Probation - data is unable to be separated.

Diagnostics and Escapes are excluded.

Source: Mnthext4_pgm_tbl15.pgm

Total Number of Committing Offenses for Juveniles Committed to the Indiana Department of Correction

January 2016

OFFENSE (Citation Code) THE NUMBER OF OFFENSES This Month This Calendar Year LEVEL I **Female** Male **Female** Male Aggravated Battery (35-42-2-1.5) Arson (35-43-1-1) Battery (35-42-2-1) Battery by Bodily Waste (35-42-2-6) Burglary (35-43-2-1) Carjacking (35-42-5-2) Carrying Handgun w/o License (35-47-2-1) Changing, Altering, Removing, Obliterating ID of Handgun (35-47-2-18) Child Exploitation (35-42-4-4) Child in Possession of Handgun (35-47-10-5) Child Molesting (35-42-4-3) Child Seduction (35-42-4-7) Child Selling (35-46-1-4) Child Solicitation (35-42-4-6) Consumer Product Tampering (35-45-8-3) Criminal Confinement (35-42-3-3) Criminal Gang Intimidation (35-45-9-4) Criminal Deviate Conduct (35-42-4-2) Criminal Recklessness (35-42-2-2) Dealing in a Sawed-Off Shotgun (35-47-5-4.1) Distribution of a Destructive Device (IC 35-47.5-5-5) Domestic Battery (35-42-2-1.3) Driving While Intoxicated Resulting in Death (9-30-5-5) False, Altering Handgun License (35-47-2-22) False Application for Handgun (35-47-2-8) Feticide (35-42-1-6) Handgun, False ID (35-47-2-17) Incest (35-46-1-3) Interference with Custody (35-42-3-4) Intimidation (35-45-2-1) Involuntary Manslaughter (35-42-1-4) Kidnapping (35-42-3-2) Murder (35-42-1-1) Neglect of a Dependent (35-46-1-4) Operation of a Machine Gun/Hurling a Bomb (35-47-5-9) Overpass Mischief (35-42-2-5) Pointing a Firearm (35-47-4-3) Possession of Firearm on School Property (35-47-9-2) Possession of a Machine Gun or Bomb (35-47-5-9) Rape (35-42-4-1) Reckless Homicide (35-42-1-5) Resisting Law Enforcement (35-44-3-3) Robbery (35-42-5-1)

LEVEL I (Cont.)

THE NUMBER OF OFFENSES

LEVEL I (Cont.)			OF OFFENSES		
	This Mo		This Calenda		
	Female	Male	Female	Male	
Sell, Manufacture, Possess, Purchase Explosive (35-47-5-1)	0	0	0	0	
Sell, Transfer, HIV Blood (35-42-1-7)	0	0	0	0	
Selling, Transferring, Giving Handgun to Under 18 (35-47-2-7)	0	0	0	0	
Sexual Battery (35-42-4-8)	0	0	0	0	
Sexual Misconduct (35-44-1-5)	0	0	0	0	
Sexual Misconduct with a Minor (35-42-4-9)	0	0	0	0	
Stalking (35-45-10-5)	0	0	0	0	
Strangulation (35-42-2-9)	0	0	0	0	
Unlawful Delivery of Confiscated Firearm (35-47-3-4)	0	0	0	0	
Unlawful Use of Body Armor (35-47-5-13)	0	0	0	0	
Unlawful Use of Stun Gun (35-47-8-5)	0	0	0	0	
Vicarious Sexual Gratification (35-42-4-5)	0	0	0	0	
Voluntary Manslaughter (35-42-1-3)	0	0	0	0	
Sub-Total	1	17	1	17	
LEVEL II					
Assisting a Criminal (35-44-3-2)	0	0	0	0	
Chinese Throwing Star (35-47-5-12)	0	0	0	0	
Criminal Gang Activity (35-45-9-3)	0	0	0	0	
Criminal Recklessness (35-42-2-2)	0	0	0	0	
Dealing Anabolic Steroid (16-42-19-27)	0	0	0	0	
Dealing in a Schedule I, II, or III Controlled	0	0	0	0	
Substance (35-48-4-2)					
Dealing in a Schedule IV Controlled Substance (35-48-4-3)	0	0	0	0	
Dealing in a Schedule V Controlled Substance (35-48-4-4)	0	0	0	0	
Dealing in a Substance Represented to be a	0	0	0	0	
Controlled Substance (35-48-4-4.5)					
Dealing in Cocaine or Narcotic Drug (35-48-4-1)	0	0	0	0	
Dealing in Marijuana, Hash Oil, or Hashish (35-48-4-10)	0	0	0	0	
Dealing Methamphetamine (35-48-4-1.1)	0	0	0	0	
Delivery of Weapon to Intoxicated Person (35-47-4-1)	0	0	0	0	
Escape/Failure to Return to Lawful Detention (35-44-3-5)	0	2	0	2	
Interference with Custody (35-42-3-4)	0	0	0	0	
Intimidation (35-45-2-1)	0	4	0	4	
Knife with Automatic Blade (35-47-5-2)	0	0	0	0	
Loan Sharking (35-45-7-2)	0	0	0	0	
Maintaining a Common Nuisance (35-48-4-13)	0	0	0	0	
Manufacture, Distribution, Possession of a Substance	0	0	0	0	
Represented to be a Controlled Substance (35-48-4-4.6)	O	O	V	Ü	
Neglect of a Dependent (35-46-1-4)	0	0	0	0	
Possession of a Controlled Substance (35-48-4-7)	0	1	0	1	
Possession of a Knife on School Property (35-47-5-2.5)	0	0	0	0	
Poss precursors w/intent to manufacture etc. (35-48-4-14.5)	0	0	0	0	
Promoting Prostitution (35-45-4-4)	0	0	0	0	
Purchase, Possession or Sale of Stun Gun (35-47-8-5)	0	0	0	0	
	0	1	0	1	
Resisting Law Enforcement (35-44-3-3)					
Rioting with a Deadly Weapon (35-45-1-2) Sale, Possession, Use of Legend Drug (16-42-19-27)	0	0	0	0	
	0	0	0	0	
Sexual Misconduct with a Minor (35-42-4-9)					
Stalking (35-45-10-5) Teefficieng with an Immete (35-44-2-0)	0	0	0	0	
Trafficking with an Inmate (35-44-3-9)	0	0	0	0	
Use of Stun Gun in Commission of a Crime (35-47-8-5)	0	0	0	0	
Sub-Total	0	8	0	8	

THE NUMBER OF OFFENSES

			OF OFFENSES	X 7
* ******	This Mo		This Calend	
LEVEL III	Female	Male	Female	Male
Accident/Failure to Stop (9-26-1-8)	0	0	0	0
Accident, Property Damage with Injury (9-26-1-8)	0	0	0	0
Altering or Damaging Computer (35-43-1-4)	0	0	0	0
Auto Theft, Receiving Stolen Parts (35-43-4-2.5)	0	5	0	5
Battery (35-42-2-1)	1	2	1	2
Beastiality	0	0	0	0
Bribery (35-44-1-1)	0	0	0	0
Burglary (35-43-2-1)	0	0	0	0
Check Deception (35-43-5-5)	0	0	0	0
Check Fraud (35-43-5-12)	0	0	0	0
Child Exploitation (35-42-4-4)	0	0	0	0
Controlled Substance Registration (35-48-4-14)	0	0	0	0
Conversion (35-43-4-3)	0	1	0	1
Criminal Mischief (35-43-1-2)	1	4	1	4
Criminal Recklessness (35-42-2-2)	0	1	0	1
Criminal Trespass (35-43-2-2)	0	2	0	2
Dealing in Altered Property (35-43-4-2.3)	0	0	0	0
Dealing in Marijuana, Hash Oil, or Hashish (35-48-4-10)	0	0	0	0
Dealing in Paraphernalia (35-48-4-8.5)	0	0	0	0
Dealing in a Schedule IV Controlled Substance (35-48-4-3)	0	0	0	0
Distribution of Material Harmful to Minor (35-49-3-3)	0	0	0	0
Escape/Failure to Return to Lawful Detention (35-44-3-5)	1	3	1	3
Failure to Appear (35-44-3-6)	0	0	0	0
False Reporting (35-44-2-2)	0	0	0	0
Forgery (35-43-5-2)	0	0	0	0
Fraud (35-43-5-4)	0	1	0	1
Fraud on Financial Institution (35-45-5-8)	0	0	0	0
Home Improvement Fraud (35-43-6-13)	0	0	0	0
Identity Deception (35-43-5-3.5)	0	0	0	0
Interference with Custody (35-42-3-4)	0	0	0	0
Interference with Reporting Crime (35-42-2-5)	0	0	0	0
Invasion of Privacy (35-46-1-15.1)	0	0	0	0
Manufacture of Paraphernalia (35-48-4-8.1)	0	0	0	0
Nonsupport of Child (35-46-1-5)	0	0	0	0
Nonsupport of Spouse (35-46-1-6)	0	0	0	0
Obscene Performance (35-49-3-1)	0	0	0	0
Obstructing Fireman (35-44-3-8)	0	0	0	0
Obstructing Traffic (35-42-2-4)	0	0	0	0
Obstruction of Justice (35-44-3-4)	0	0	0	0
Operating Vehicle After Lifetime Forfeiture (9-30-10-17)	0	0	0	0
Operating Vehicle While Intoxicated (9-30-5-4)	0	0	0	0
Operating Vehicle While Intoxicated with Prior (9-30-5-3)	0	0	0	0
operating remote trime intoxicated with Filor (2-30-3-3)		U	U	

THE NUMBER OF OFFENSES

LEVEL III (Cont.)		THE NUMBER OF OFFENSES				
	This M	lonth	This Calend	dar Year		
	Female	Male	Female	Male		
Patronizing a Prostitute (35-45-4-3)	0	0	0	0		
Perjury (35-44-2-1)	0	0	0	0		
Possession of Cocaine or Narcotic Drug (35-48-4-6)	0	0	0	0		
Possession of a Controlled Substance (35-48-4-7)	0	2	0	2		
Possession/Use of Legend Drug (16-42-19-13)	0	0	0	0		
Possession of Marijuana, Hash Oil, or Hashish (35-48-4-11)	0	0	0	0		
Possession of Methamphetamines (35-48-4-6.1)	0	0	0	0		
	0	0	0	0		
Possession of Paraphernalia (35-48-4-8.3)						
Possession of a Syringe (16-42-19-18)	0	0	0	0		
Professional Gambling (35-45-5-3)	0	0	0	0		
Profiting from Adoption (35-46-1-9)	0	0	0	0		
Promoting Professional Gambling (35-45-5-4)	0	0	0	0		
Promoting Prostitution (35-45-4-4)	0	0	0	0		
Prostitution (35-45-4-2)	0	0	0	0		
Public Indecency (35-45-4-1)	0	0	0	0		
Public Nudity (35-45-4-1.5)	0	0	0	0		
Railroad Mischief (35-42-2-5.5)	0	0	0	0		
Receiving Stolen Auto Parts (35-43-4-2.5)	0	0	0	0		
Receiving Stolen Property (35-43-4-2)	0	0	0	0		
Residential Entry (35-43-2-1.5)	0	1	0	1		
Resisting Law Enforcement (35-44-3-3)	1	5	1	5		
Rioting (35-45-1-2)	0	0	0	0		
Sale, Possession, Use of Legend Drug (16-42-19-27)	0	0	0	0		
	0	0	0			
Selling, Distributing, Exhibiting Obscene Material (35-49-3-1)				0		
Stalking (35-45-10-5)	0	0	0	0		
Theft (35-43-4-2)	1	14	1	14		
Torture or Mutilation of Animal (35-46-3-12)	0	0	0	0		
Trafficking with an Inmate (35-44-3-9)	0	0	0	0		
Unauthorized Possession of Prescription Form (35-48-4-14)	0	0	0	0		
Unauth Entry/Vehicle (35-43-4-2.7)	0	0	0	0		
Voyeurism (35-45-4-5)	0	0	0	0		
Welfare Fraud (35-43-5-7)	0	0	0	0		
Sub-Tot	tal 5	41	5	41		
LEVEL IV						
Absence From Home Detention (35-38-2.5-10)	0	0	0	0		
Accident/Failure to Stop (9-26-1-8)	0	1	0	1		
Animal Cruelty (35-46-3-12)	0	0	0	0		
Assisting a Criminal (35-44-3-2)	0	0	0	0		
BEATS VERTEBR ANIMAL (35-46-3-12)	0	0	0	0		
Check Deception (35-43-5-5)	0	0	0	0		
Common Nuisance (35-48-4-13)	0	0	0	0		
Computer Trespassing (35-43-2-3)	0	0	0	0		
Counterfeiting a Driver's License (9-24-18-7)	0	0	0	0		
Counterfeiting Auto Registration (9-18-2-42)	0	0	0	0		
Curfew Violation (31-37-2-5)	0	0	0	0		
Deception (35-43-5-3)	0	0	0	0		
Deer w/ Illegal Device (14-22-6-1)	0	0	0	0		
Deer Outside Hours (14-22-6-1)	0	0	0	0		
Disorderly Conduct (35-45-1-3)	2	2	2	2		
Dissemination of Material Harmful to Minor (35-49-3-3)	0	0	0	0		
Driving While Intoxicated (9-11-2-3)	0	0	0	0		
Driving with Suspended License (9-24-19-2)	0	0	0	0		
Exploitation of Dependent/Endangered Adult (35-46-1-12)	0	0	0	0		
Failure to Appear (35-44-3-6)	0	0	0	0		
Failure to Disclose Recruitment (35-46-4-4)	0	0	0	0		
	0		0	0		
Failure to Respond to Summons (35-44-3-6.5)		0				
False Auto Registration (9-18-2-44)	0	0	0	0		
False Informing (35-44-2-2)	0	1	0	1		
Flag Desecration (35-45-1-4)	0	0	0	0		

(26.4)

THE NUMBER OF OFFENSES

22,22, (0011)	This Mo	onth	This Calend	lar Year
	Female	Male	Female	Male
Glue Sniffing (35-46-6-2)	0	0	0	0
Habitual Disobedience of Parent, Guardian, or	0	3	0	3
Custodian (Incorrigible) (31-37-2-4)				
Harassment (35-45-2-2)	0	0	0	0
Home Improvement Fraud (35-43-6-12)	0	0	0	0
Illegal Consumption of Alcohol (7.1-5-7-7)	0	3	0	3
Illegal Possession of Alcohol (7.1-5-7-7)	2	0	2	0
Impairment of ID Number (35-43-7-4)	0	0	0	0
Interference with Custody (35-42-3-4)	0	0	0	0
Interfering with Law Enforcement Animal (35-46-3-11)	0	0	0	0
Invasion of Privacy (35-46-1-15.1)	0	0	0	0
Leaving Home w/o Permission of Parent, Guardian or	5	0	5	0
Custodian (Runaway) (31-37-2-2)				
Nitrous Oxide Distribution (35-46-6-3)	0	0	0	0
Obscene Performance (35-49-3-1)	0	0	0	0
Obstructing Medical Emergency (35-44-3-8.5)	0	0	0	0
Obstructing Traffic (35-42-2-4)	0	0	0	0
Official Misconduct (35-44.1-1-1)	0	0	0	0
Operating Vehicle While Intoxicated (9-30-5-2)	0	0	0	0
Operating Vehicle While Intoxicated/Cntrld Sub (9-30-5-1)	0	0	0	0
Operating Vehicle w/o License (9-24-18-1)	0	1	0	1
Operating Vehicle w/o Proof of Financial (9-25-8-2)	0	0	0	0
Operating Vehicle w/o Registration/Plates (9-18-2-43)	0	0	0	0
Possession of Marijuana, Hash Oil, or Hashish (35-48-4-11)	0	4	0	4
Possession of Paraphernalia (35-48-4-8.3)	1	2	1	2
Possession of Substance Represented to be a	0	0	0	0
Controlled Substance (35-48-4-4.6)				
Possession, Purchase, Accepting Tobacco (35-46-1-10.5)	0	0	0	0
Probation Violation	1	34	1	34
Public Intoxication (7.1-5-1-3)	0	1	0	1
Receiving Unidentified Property (35-43-7-5)	0	0	0	0
Reckless Driving (9-21-8-52)	0	0	0	0
Refusal to Aid Officer (35-44-3-7)	0	0	0	0
Refusal to Identify Self (34-28-5-3.5)	0	0	0	0
Selling, Distributing, Exhibiting Obscene Material (35-49-3-1)	0	0	0	0
Synthetic Drug	0	0	0	0
Taking Deer/Turkey (14-22-6-1)	0	0	0	0
Tattooing a Minor (35-42-2-7)	0	0	0	0
Torture, Kill, Mutilate an Animal (35-46-3-12)	0	0	0	0
Unauthorized Possession of Prescription (35-48-4-14)	0	0	0	0
Unlawful Entry of Motor Vehicle (35-43-4-2.7)	0	0	0	0
Cinawith Entry of Motor Vehicle (33-43-4-2.7)	0			0
Unlawful Gambling (35-45-5-2)	0	0	0	U
Unlawful Gambling (35-45-5-2) Unlawful Use of Railroad Right of Way (8-3-15-3)		0	0	0
Unlawful Gambling (35-45-5-2)	0			
Unlawful Gambling (35-45-5-2) Unlawful Use of Railroad Right of Way (8-3-15-3)	0	0	0	0
Unlawful Gambling (35-45-5-2) Unlawful Use of Railroad Right of Way (8-3-15-3) Vending Machine Vandalism (35-43-4-7) Violation of Compulsory School Attendence Law (Truancy) (31-37-2-3)	0 0 0	0	0	0
Unlawful Gambling (35-45-5-2) Unlawful Use of Railroad Right of Way (8-3-15-3) Vending Machine Vandalism (35-43-4-7) Violation of Compulsory School	0 0 0	0	0	0
Unlawful Gambling (35-45-5-2) Unlawful Use of Railroad Right of Way (8-3-15-3) Vending Machine Vandalism (35-43-4-7) Violation of Compulsory School Attendence Law (Truancy) (31-37-2-3)	0 0 0	0 0	0 0 0	0 0
Unlawful Gambling (35-45-5-2) Unlawful Use of Railroad Right of Way (8-3-15-3) Vending Machine Vandalism (35-43-4-7) Violation of Compulsory School Attendence Law (Truancy) (31-37-2-3) Violation Home Detention Violation Suspended Commitment to DOC Voyeurism (35-45-4-5)	0 0 0 0	0 0 0	0 0 0	0 0 0
Unlawful Gambling (35-45-5-2) Unlawful Use of Railroad Right of Way (8-3-15-3) Vending Machine Vandalism (35-43-4-7) Violation of Compulsory School Attendence Law (Truancy) (31-37-2-3) Violation Home Detention Violation Suspended Commitment to DOC	0 0 0 0	0 0 0	0 0 0 0	0 0 0 0 0 0
Unlawful Gambling (35-45-5-2) Unlawful Use of Railroad Right of Way (8-3-15-3) Vending Machine Vandalism (35-43-4-7) Violation of Compulsory School Attendence Law (Truancy) (31-37-2-3) Violation Home Detention Violation Suspended Commitment to DOC Voyeurism (35-45-4-5)	0 0 0 0 0	0 0 0 0 0	0 0 0 0 0 0	0 0 0 0
Unlawful Gambling (35-45-5-2) Unlawful Use of Railroad Right of Way (8-3-15-3) Vending Machine Vandalism (35-43-4-7) Violation of Compulsory School Attendence Law (Truancy) (31-37-2-3) Violation Home Detention Violation Suspended Commitment to DOC Voyeurism (35-45-4-5) Welfare Fraud (35-45-5-7)	0 0 0 0 0 0 0	0 0 0 0 0 0	0 0 0 0 0 0 0	0 0 0 0 0 0

 $Source: \ SAS - mnthadm4_by_offense.pgm$

Number of Juvenile Offenders by Most Serious Offense Committed to the Indiana Department of Correction

January 2016

MOST SERIOUS OFFENSE (Citation Code)	THE NUMBER OF JUVENILES				
	This M	onth	This Calend	lar Year	
LEVEL I	Female	Male	Female	Male	
Aggravated Battery (35-42-2-1.5)	0	0	0	0	
Arson (35-43-1-1)	0	0	0	0	
Battery (35-42-2-1)	1	1	1	1	
Battery by Bodily Waste (35-42-2-6)	0	0	0	0	
Burglary (35-43-2-1)	0	5	0	5	
Carjacking (35-42-5-2)	0	0	0	0	
Carrying Handgun w/o License (35-47-2-1)	0	1	0	1	
Changing, Altering, Removing, Obliterating ID	0	0	0	0	
of Handgun (35-47-2-18)					
Child Exploitation (35-42-4-4)	0	0	0	0	
Child in Possession of Handgun (35-47-10-5)	0	0	0	0	
Child Molesting (35-42-4-3)	0	2	0	2	
Child Seduction (35-42-4-7)	0	0	0	0	
Child Selling (35-46-1-4)	0	0	0	0	
Child Solicitation (35-42-4-6)	0	0	0	0	
Consumer Product Tampering (35-45-8-3)	0	0	0	0	
Criminal Confinement (35-42-3-3)	0	0	0	0	
Criminal Gang Intimidation (35-45-9-4)	0	0	0	0	
Criminal Deviate Conduct (35-42-4-2)	0	0	0	0	
Criminal Recklessness (35-42-2-2)	0	1	0	1	
Dealing in a Sawed-Off Shotgun (35-47-5-4.1)	0	0	0	0	
Distribution of a Destructive Device (IC 35-47.5-5-5)	0	0	0	0	
Domestic Battery (35-42-2-1.3)	0	0	0	0	
Driving While Intoxicated Resulting in Death (9-30-5-5)	0	0	0	0	
False, Altering Handgun License (35-47-2-22)	0	0	0	0	
False Application for Handgun (35-47-2-8)	0	0	0	0	
Feticide (35-42-1-6)	0	0	0	0	
Handgun, False Information (35-47-2-17)	0	0	0	0	
Incest (35-46-1-3)	0	0	0	0	
Interference with Custody (35-42-3-4)	0	0	0	0	
Intimidation (35-45-2-1)	0	0	0	0	
Involuntary Manslaughter (35-42-1-4)	0	0	0	0	
Kidnapping (35-42-3-2)	0	0	0	0	
Murder (35-42-1-1)	0	0	0	0	
Neglect of a Dependent (35-46-1-4)	0	0	0	0	
Operation of a Machine Gun/Hurling a Bomb (35-47-5-9)	0	0	0	0	
Overpass Mischief (35-42-2-5)	0	0	0	0	
Pointing a Firearm (35-47-4-3)	0	0	0	0	
Possession of Firearm on School Property (35-47-9-2)	0	0	0	0	
Possession of a Machine Gun or Bomb (35-47-5-9)	0	0	0	0	
Rape (35-42-4-1)	0	0	0	0	
Reckless Homicide (35-42-1-5)	0	0	0	0	
Resisting Law Enforcement (35-44-3-3)	0	0	0	0	
Robbery (35-42-5-1)	0	4	0	4	

LEVEL I (Cont.)	THI	E NUMBER	OF JUVENILES)
	This Mo	onth	This Calend	ar Year
	Female	Male	Female	Male
Sell, Manufacture, Possess, Purchase Explosive (35-47-5-1)	0	0	0	0
Sell, Transfer, HIV Blood (35-42-1-7)	0	0	0	0
Selling, Transferring, Giving Handgun to Under 18 (35-47-2-7)	0	0	0	0
Sexual Battery (35-42-4-8)	0	0	0	0
Sexual Misconduct (35-44-1-5)	0	0	0	0
Sexual Misconduct with a Minor (35-42-4-9)	0	0	0	0
Stalking (35-45-10-5)	0	0	0	0
Strangulation (35-42-2-9)	0	0	0	0
Unlawful Delivery of Confiscated Firearm (35-47-3-4)	0	0	0	0
Unlawful Use of Body Armor (35-47-5-13)	0	0	0	0
Unlawful Use of Stun Gun (35-47-8-5)	0	0	0	0
Vicarious Sexual Gratification (35-42-4-5)	0	0	0	0
Voluntary Manslaughter (35-42-1-3)	0	0	0	0
Sub-Total	1	14	1	14
Sub-10tal	1	14	1	17
LEVEL II				
Assisting a Criminal (35-44-3-2)	0	0	0	0
Chinese Throwing Star (35-47-5-12)	0	0	0	0
Criminal Gang Activity (35-45-9-3)	0	0	0	0
Criminal Recklessness (35-42-2-2)	0	0	0	0
Dealing Anabolic Steroid (16-42-19-27)	0	0	0	0
Dealing in a Schedule I, II, or III Controlled	0	0	0	0
Substance (35-48-4-2)		<u> </u>		
Dealing in a Schedule IV Controlled Substance (35-48-4-3)	0	0	0	0
Dealing in a Schedule V Controlled Substance (35-48-4-4)	0	0	0	0
Dealing in a Substance Represented to be a	0	0	0	0
Controlled Substance (35-48-4-4.5)		<u> </u>	<u> </u>	
Dealing in Cocaine or Narcotic Drug (35-48-4-1)	0	0	0	0
Dealing in Marijuana, Hash Oil, or Hashish (35-48-4-10)	0	0	0	0
Dealing Methamphetamine (35-48-4-1.1)	0	0	0	0
Delivery of Weapon to Intoxicated Person (35-47-4-1)	0	0	0	0
Escape/Failure to Return to Lawful Detention (35-44-3-5)	0	2		2
			0	
Interference with Custody (35-42-3-4)	0	<u>0</u> 4	0	0 4
Intimidation (35-45-2-1)				<u>-</u>
Knife with Automatic Blade (35-47-5-2)	0	0	0	0
Loan Sharking (35-45-7-2)	0	0	0	0
Maintaining a Common Nuisance (35-48-4-13)	0	0	0	0
Manufacture, Distribution, Possession of a Substance	0	0	0	0
Represented to be a Controlled Substance (35-48-4-4.6)				
Neglect of a Dependent (35-46-1-4)	0	0	0	0
Possession of a Controlled Substance (35-48-4-7)	0	0	0	0
Possession of a Knife on School Property (35-47-5-2.5)	0	0	0	0
Poss precursors w/intent to manufacture etc. (35-48-4-14.5)	0	0	0	0
Promoting Prostitution (35-45-4-4)	0	0	0	0
Purchase, Possession or Sale of Stun Gun (35-47-8-5)	0	0	0	0
Resisting Law Enforcement (35-44-3-3)	0	1	0	1
Rioting with a Deadly Weapon (35-45-1-2)	0	0	0	0
Sale, Possession, Use of Legend Drug (16-42-19-27)	0	0	0	0
Sexual Misconduct with a Minor (35-42-4-9)	0	0	0	0
Stalking (35-45-10-5)	Λ	Ω	0	0

(27.2)

Sub-Total

Stalking (35-45-10-5)

Trafficking with an Inmate (35-44-3-9)

Use of Stun Gun in Commission of a Crime (35-47-8-5)

THE NUMBER OF JUVENILES

	This Me		This Calend	
LEVEL III	Female	Male	Female	Male
Accident/Failure to Stop (9-26-1-8)	0	0	0	0
Accident, Property Damage with Injury (9-26-1-8)	0	0	0	0
Altering or Damaging Computer (35-43-1-4)	0	0	0	0
Auto Theft, Receiving Stolen Parts (35-43-4-2.5)	0	3	0	3
Battery (35-42-2-1)	1	1	1	1
Beastiality	0	0	0	0
Bribery (35-44-1-1)	0	0	0	0
Burglary (35-43-2-1)	0	0	0	0
Check Deception (35-43-5-5)	0	0	0	0
Check Fraud (35-43-5-12)	0	0	0	0
Child Exploitation (35-42-4-4)	0	0	0	0
Controlled Substance Registration (35-48-4-14)	0	0	0	0
Conversion (35-43-4-3)	0	0	0	0
Criminal Mischief (35-43-1-2)	1	0	1	0
Criminal Recklessness (35-42-2-2)	0	0	0	0
Criminal Trespass (35-43-2-2)	0	2	0	2
Dealing in Altered Property (35-43-4-2.3)	0	0	0	0
Dealing in Marijuana, Hash Oil, or Hashish (35-48-4-10)	0	0	0	0
Dealing in Paraphernalia (35-48-4-8.5)	0	0	0	0
Distribution of Material Harmful to Minor (35-49-3-3)	0	0	0	0
Escape/Failure to Return to Lawful Detention (35-44-3-5)	1	2	1	2
Failure to Appear (35-44-3-6)	0	0	0	0
False Reporting (35-44-2-2)	0	0	0	0
Forgery (35-43-5-2)	0	0	0	0
Fraud (35-43-5-4)	0	1	0	1
Fraud on Financial Institution (35-45-5-8)	0	0	0	0
Home Improvement Fraud (35-43-6-13)	0	0	0	0
Identity Deception (35-43-5-3.5)	0	0	0	0
Interference with Custody (35-42-3-4)	0	0	0	0
Interference with Reporting Crime (35-45-2-5)	0	0	0	0
Invasion of Privacy (35-46-1-15.1)	0	0	0	0
Manufacture of Paraphernalia (35-48-4-8.1)	0	0	0	0
Nonsupport of Child (35-46-1-5)	0	0	0	0
Nonsupport of Spouse (35-46-1-6)	0	0	0	0
Obscene Performance (35-49-3-1)	0	0	0	0
Obstructing Fireman (35-44-3-8)	0	0	0	0
Obstructing Traffic (35-42-2-4)	0	0	0	0
Obstruction of Justice (35-44-3-4)	0	0	0	0
Operating Vehicle After Lifetime Forfeiture (9-30-10-17)	0	0	0	0
Operating Vehicle While Intoxicated (9-30-5-4)	0	0	0	0
Operating Vehicle While Intoxicated with Prior (9-30-5-3)	0	0	0	0

THE NUMBER OF JUVENILES

	This Month		This Calendar Year		
	Female	Male	Female	Male	
Patronizing a Prostitute (35-45-4-3)	0	0	0	0	
Perjury (35-44-2-1)	0	0	0	0	
Possession of Cocaine or Narcotic Drug (35-48-4-6)	0	0	0	0	
Possession of a Controlled Substance (35-48-4-7)	0	0	0	0	
Possession of Marijuana, Hash Oil, or Hashish (35-48-4-11)	0	0	0	0	
Possession of Methamphetamine (35-48-4-6.1)	0	0	0	0	
Possession of Paraphernalia (35-48-4-8.3)	0	0	0	0	
Possession/Use of Legend Drug (16-42-19-13)	0	0	0	0	
Possession of a Syringe (16-42-19-18)	0	0	0	0	
Professional Gambling (35-45-5-3)	0	0	0	0	
Profiting from Adoption (35-46-1-9)	0	0	0	0	
Promoting Professional Gambling (35-45-5-4)	0	0	0	0	
Promoting Prostitution (35-45-4-4)	0	0	0	0	
Prostitution (35-45-4-2)	0	0	0	0	
Public Indecency (35-45-4-1)	0	0	0	0	
Public Nudity (35-45-4-1.5)	0	0	0	0	
Railroad Mischief (35-42-2-5.5)	0	0	0	0	
Receiving Stolen Property (35-43-4-2)	0	0	0	0	
Residential Entry (35-43-2-1.5)	0	0	0	0	
Resisting Law Enforcement (35-44-3-3)	0	1	0	1	
Rioting (35-45-1-2)	0	0	0	0	
Sale, Possession, Use of Legend Drug (16-42-19-27)	0	0	0	0	
Selling, Distributing, Exhibiting Obscene Material (35-49-3-1)	0	0	0	0	
Stalking (35-45-10-5)	0	0	0	0	
Theft (35-43-4-2)	1	4	1	4	
Torture or Mutilation of Animal (35-46-3-12)	0	0	0	0	
Trafficking with an Inmate (35-44-3-9)	0	0	0	0	
Unauth Entry/Vehicle (35-43-4-2.7)	0	0	0	0	
Unauthorized Possession of Prescription Form (35-48-4-14)	0	0	0	0	
Voyeurism (35-45-4-5)	0	0	0	0	
Welfare Fraud (35-43-5-7)	0	0	0	0	
Sub-Total	4	14	4	14	
LEVEL IV					
Absence From Home Detention (35-38-2.5-10)	0	0	0	0	
Accident/Failure to Stop (9-26-1-8)	0	0	0	0	
Assisting a Criminal (35-44-3-2)	0	0	0	0	
BEATS VERTEBR ANIMAL (35-46-3-12)	0	0	0	0	
Check Deception (35-43-5-5)	0	0	0	0	
Common Nuisance (35-48-4-13)	0	0	0	0	
Computer Trespassing (35-43-2-3)	0	0	0	0	
Counterfeiting a Driver's License (9-24-18-7)	0	0	0	0	
Counterfeiting Auto Registration (9-18-2-42)	0	0	0	0	
Curfew Violation (31-37-2-5)	0	0	0	0	
Deception (35-43-5-3)	0	0	0	0	
Disorderly Conduct (35-45-1-3)	0	0	0	0	
Dissemination of Material Harmful to Minor (35-49-3-3)	0	0	0	0	
Driving with Suspended License (9-24-19-2)	0	0	0	0	
Exploitation of Dependent/Endangered Adult (35-46-1-12)	0	0	0	0	
Failure to Appear (35-44-3-6)	0	0	0	0	
Failure to Disclose Recruitment (35-46-4-4)	0	0	0	0	
Failure to Respond to Summons (35-44-3-6.5)	0	0	0	0	
False Auto Registration (9-18-2-44)	0	0	0	0	
False Informing (35-44-2-2)	0	0	0	0	
Flag Desecration (35-45-1-4)	0	0	0	0	

(27.4)

THE NUMBER OF JUVENILES

	This M	onth	This Calendar Year	
	Female	Male	Female	Male
Glue Sniffing (35-46-6-2)	0	0	0	0
Habitual Disobedience of Parent, Guardian, or	0	0	0	0
Custodian (Incorrigible) (31-37-2-4)			0	0
Harassment (35-45-2-2)	0	0	0	0
Home Improvement Fraud (35-43-6-12)	0	0	0	0
Illegal Consumption of Alcohol (7.1-5-7-7)	0	0	0	0
Illegal Possession of Alcohol (7.1-5-7-7)	0	0	0	0
Impairment of ID Number (35-43-7-4)	0	0	0	0
Interference with Custody (35-42-3-4)	0	0	0	0
Interfering with Law Enforcement Animal (35-46-3-11)	0	0	0	0
Invasion of Privacy (35-46-1-15.1)	0	0	0	0
Leaving Home w/o Permission of Parent, Guardian or	0	0	0	0
Custodian (Runaway) (31-37-2-2)				
Nitrous Oxide Distribution (35-46-6-3)	0	0	0	0
Obscene Performance (35-49-3-1)	0	0	0	0
Obstructing Medical Emergency (35-44-3-8.5)	0	0	0	0
Obstructing Traffic (35-42-2-4)	0	0	0	0
Operating Vehicle While Intoxicated (9-30-5-2)	0	0	0	0
Operating Vehicle While Intoxicated/Cntrld Sub (9-30-5-1)	0	0	0	0
Operating Vehicle w/o License (9-24-18-1)	0	0	0	0
Operating Vehicle w/o Proof of Financial (9-25-8-2)	0	0	0	0
Operating Vehicle w/o Registration/Plates (9-18-2-43)	0	0	0	0
Possession of Marijuana, Hash Oil, or Hashish (35-48-4-11)	0	3	0	3
Possession of Paraphernalia (35-48-4-8.3)	1	0	1	0
Possession of Substance Represented to be a	0	0	0	0
Controlled Substance (35-48-4-4.6)				
Possession, Purchase, Accepting Tobacco (35-46-1-10.5)	0	0	0	0
Probation Violation	0	0	0	0
Public Intoxication (7.1-5-1-3)	0	1	0	1
Receiving Unidentified Property (35-43-7-5)	0	0	0	0
Reckless Driving (9-21-8-52)	0	0	0	0
Refusal to Aid Officer (35-44-3-7)	0	0	0	0
Refusal to Identify Self (34-28-5-3.5)	0	0	0	0
Selling, Distributing, Exhibiting Obscene Material (35-49-3-1)	0	0	0	0
Synthetic Drug	0	0	0	0
Torture, Kill, Mutilate an Animal (35-46-3-12)	0	0	0	0
Unauthorized Possession of Prescription (35-48-4-14)	0	0	0	0
Unlawful Entry of Motor Vehicle (35-43-4-2.7)	0	0	0	0
Unlawful Gambling (35-45-5-2)	0	0	0	0
Unlawful Use of Railroad Right of Way (8-3-15-3)	0	0	0	0
Vending Machine Vandalism (35-43-4-7)	0	0	0	0
Violation of Compulsory School	0	0	0	0
Attendance Law (Truancy) (31-37-2-3)				
Violation Home Detention	0	0	0	0
Violation Suspended Commitment to DOC	0	0	0	0
Voyeurism (35-45-4-5)	0	0	0	0
Welfare Fraud (35-45-5-7)	0	0	0	0
NO SENTENCE DATA	0	0	0	0
Sub-Te		4	1	4
2.	-	-	_	-

Source: SAS - mnthadm4.mso

39

6

39

GRAND TOTAL NUMBER OF JUVENILES

Indiana Department of Correction
Table 18
Juvenile Female New Commitments

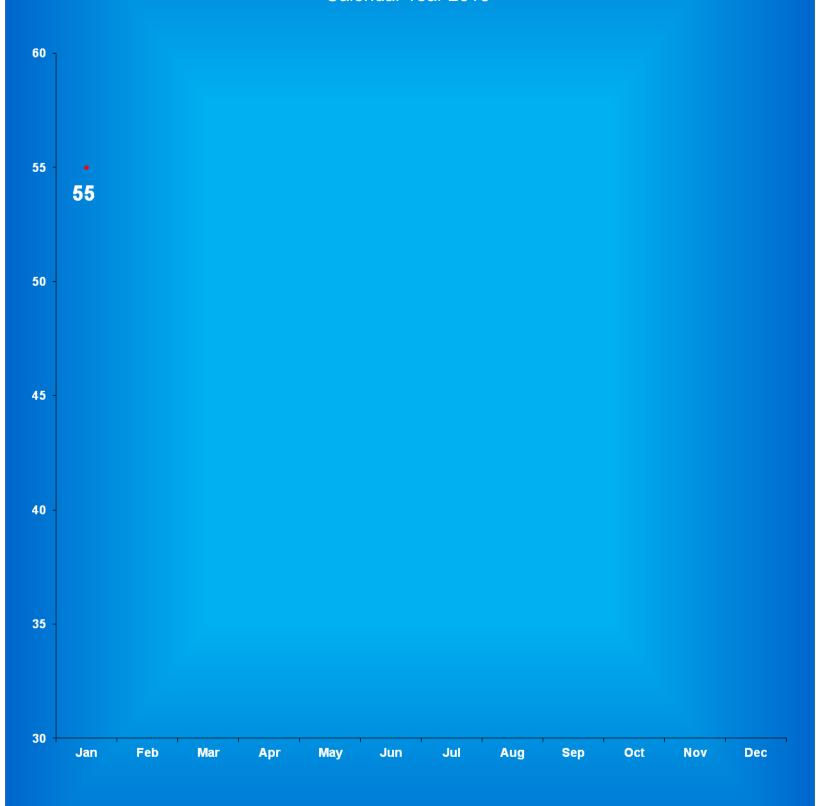
Month January	2012 10	2013 18	2014 10	2015 3	2016 6
February	13	13	9	8	
March	15	11	7	4	
April	12	13	15	10	
May	14	13	11	12	
June	9	13	8	6	
July	12	20	14	5	
August	16	23	10	10	
September	8	6	5	13	
October	18	10	8	0	
November	7	5	5	11	
December	<u>7</u>	<u>12</u>	<u>13</u>	<u>11</u>	
TOTALS	141	157	115	93	6

Source:

SAS - mnthadm4.pgm

Graph G

Average Daily Juvenile Female Offender Populations
Calendar Year 2016



Indiana Department of Correction Table 19 Juvenile Male New Commitments

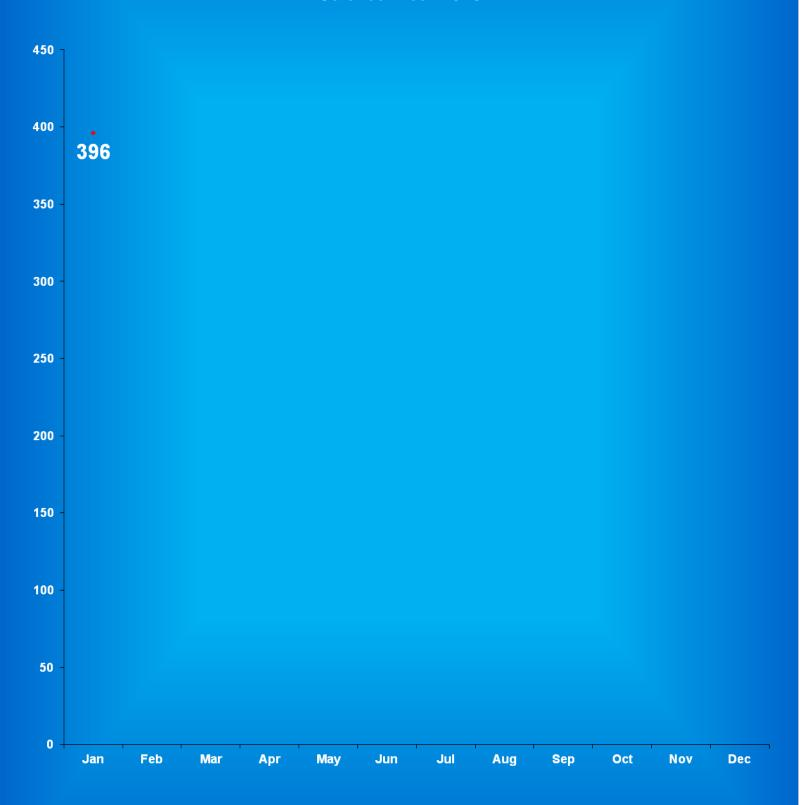
Month January	2012 63	2013 76	2014 58	2015 35	2016 39
February	71	45	46	26	
March	75	82	30	32	
April	56	47	53	43	
May	69	74	47	37	
June	77	45	55	41	
July	48	68	46	50	
August	90	44	42	31	
September	66	31	43	42	
October	85	74	48	45	
November	47	59	40	41	
December	<u>44</u>	<u>40</u>	<u>40</u>	<u>40</u>	
TOTALS	791	685	548	463	39

Source:

SAS - mnthadm4.pgm

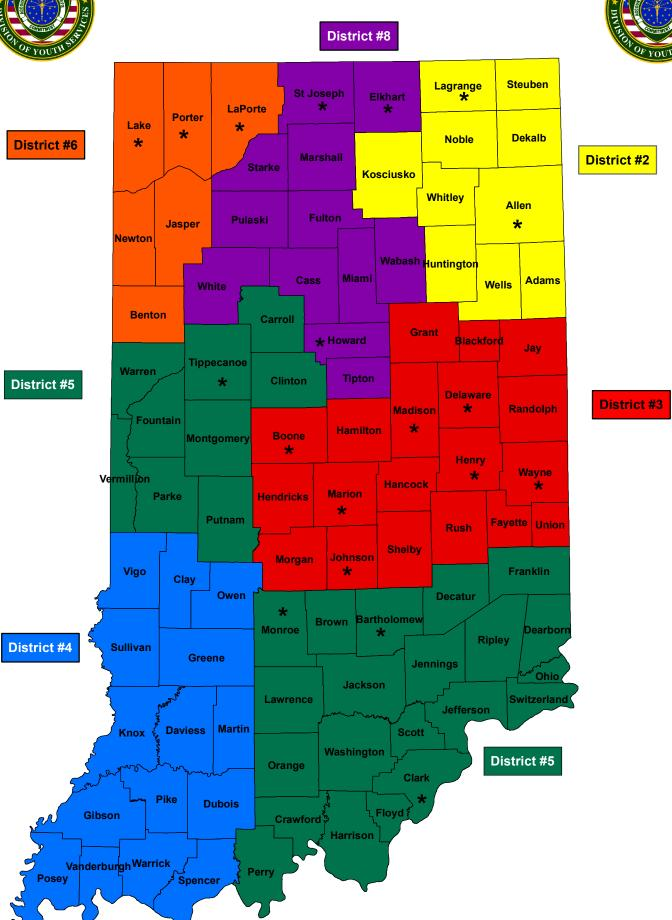
Graph H

Average Daily Juvenile Male Offender Populations Calendar Year 2016



Juvenile Reintegration Districts





***JDAI Site**

Indiana Department of Correction Table 20 Juvenile Parole Caseload on February 01, 2016

	Indiana Parolees		Ot	Other Jurisdiction		
	Juvenile	Juvenile	Juv	enile	Juvenile	
Juvenile Reintergration Districts	Male	Female	$\underline{\mathbf{N}}$	<u>[ale</u>	Female	Total
Interstate Compact (RD0)*	0	0		9	2	11
			Distri	<u>District Supervision Breakdown as</u> follows:		
Juv Reintergration District 2	13	0		0 <u>17</u>	<u> 1</u>	14
Juv Reintergration District 3	12	0		4	0	16
Juv Reintergration District 4	7	1		4	1	13
Juv Reintergration District 5	4	0		0	0	4
Juv Reintergration District 6	3	0		1	0	4
Juv Reintergration District 8	5	1		0	0	6
Total	44	2		9	2	57

Total Juvenile Parole Population on the First Day of Each Month

	Indian	Indiana Parolees		Other Jurisdiction		
	Juvenile	Juvenile		Juvenile	Juvenile	
Calendar Year 2016	<u>Male</u>	Female		<u>Male</u>	<u>Female</u>	<u>Total</u>
January	46	1		10	2	59
February	44	2		9	2	57

Sources: Juvenile Services

Parole Division SAS - juvparl2.pgm

^{*} Includes Indiana parolees who are serving their parole in another state, as well as offenders from other States being supervised in Indiana (Interstate Compact)

Indiana Department of Correction Indiana Government Center South, Room E334 302 W. Washington Street Indianapolis, IN 46204

Prepared by:
Josh Spear, Research Analyst
(317) 234-4417
jspear2@idoc.IN.gov

This report and previous reports may be found at:

http://www.in.gov/idoc/2376.htm





The Indiana Department of Correction advances public safety and successful re-entry through dynamic supervision, programming, and partnerships.