

able Of Contents

Indiana Racetracks & OTB's 3
Commissioners and Senior Staff
Commission Race Track Staff
Live Racing at Tracks
Simulcast Handle
Total In-State Handle
Distribution of the Wagering Dollar
State Revenues
Occupational Licensing
Equine and Human Drug Testing
Competitive Status Comparison - Standardbred
Competitive Status Comparison - Thoroughbred
Competitive Status Comparison - Quarter Horse
Handle Comparison
Breed Development Programs, Awards and Revenues
Breed Development Committees

Indiana Racetracks & OTB's



Indiana Horse Racing Commission

Commissioners



Tom Weatherwax
Chairman

Thomas Weatherwax	Chairman
Greg Schenkel	Vice Chairman
George Pillow	Member
Susie Lightle	Member
Bill McCarty	Member

Commission Senior Staff

Joe Gorajec Executive Director
Deena Pitman Assistant Executive Director
Lea Ellingwood
Wendi Samuelson-Dull
Terry Richwine Director of Security
Jessica Barnes Director of Racing & Breed Development
Angela Demaree, DVM Equine Medical Director
Holly Newell Deputy General Counsel
Debria Brown Administrative Assistant

Coordinating Support Staff



Joe Gorajec Executive Director

Donna Aitken Accountant Rachel Rosenberg . Standardbred Breed Development Coordinator Tabitha Saltzman . . . TB and QH Breed Development Coordinator Frankie Edmonds Standardbred Breed Development Clerk Sarah Sobieski Breed Development Residency Coordinator

Race Track	Mike McKinley
Staff	Abi Meister Abi Me

Standardbred Judges

Timothy Schmitz, Presiding Judge Richard (Dick) DiSantis, Associate Judge Renee Sheward, Associate Judge

Veterinary Technicians

Stephanie Adams, RVT Yvonne Stephens, RVT Abigal Whitaker, RVT

Thoroughbred Stewards

Stanley Bowker, Sr. State Steward Tim Day, Associate Steward William Troilo, Associate Steward

Laboratory Technicians

Lou Ann Barnett Janet Curran Bobbi Hazelbaker

Commission Veterinarians

Katy Ivester, DVM Rick Lyons, DVM Anthony Dalessandro, DVM Brittany Hall, DVM

Racing Inspectors

Karla Vaughn Shelley Rania

Live Racing at Tracks

Live Handle		
Hoosier Park - Standardbred Racing	Number of Dates Total Handle Average Daily Handle	160 \$3,766,486 \$23,541
Indiana Downs - Thoroughbred Racing	Number of Dates Total Handle Average Daily Handle	113 \$3,334,710 \$29,511
Indiana Downs - Quarter Horse Racing	Number of Races Total Handle Average Per-Race Handle	195 \$684,624 \$3,511
Total Live Handle	:	\$7,785,820

Simulcast Handle

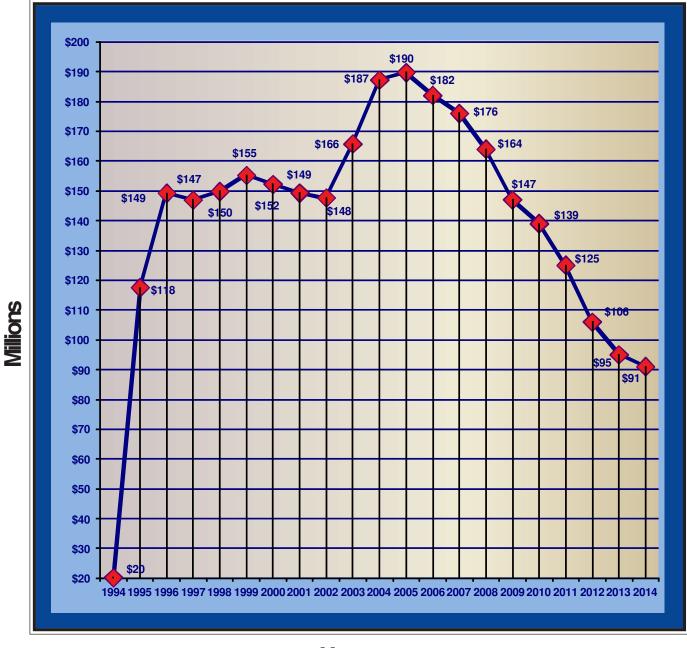
Export Handle (1)		Average Daily Export Handle	
	Total		Total
Standardbred	\$80,788,444	Standardbred	\$504,928
Thoroughbred	86,511,229	Thoroughbred	765,586
Quarter Horse	10,116,574	Quarter Horse*	51,880
Total Simulcast Handle	\$177,416,247	*Quarter Horse handle is calculated on a per race	basis, not daily.

In-State Handle (2)

	Hoosier Park	Indiana Downs	Total
Standardbred	\$11,859,506	\$4,457,044	\$16,316,550
Thoroughbred/Quarter Horses	40,806,789	25,772,598	66,579,387
Total In-State Handle	\$52,666,295	\$30,229,642	\$82,895,937

- (1) Hoosier Park wagered \$1,144,483 on Indiana Downs' Thoroughbred and Quarter Horse simulcast signal. Indiana Downs wagered \$760,615 on Hoosier Park's Standardbred simulcast signal. These handle numbers are included in the "Export Handle" above by source of signal and in "In-State Handle" by location of wager.
- (2) Handle at Indiana OTB's on racing originating in-state is accounted for in **"In-State Handle"** source of wager (i.e. Hooiser Park's OTB handle on Hoosier Park's live racing is attributed to Hoosier Park).

Total In-State Handle

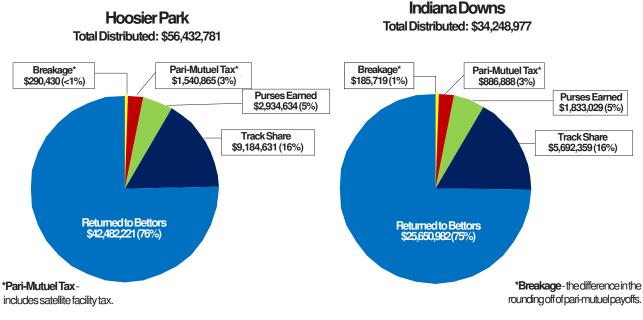


Years

(Handle - money wagered by the betting public on pari-mutuel races.)

Distribution of the Wagering Dollar

The following is a breakdown of the distribution of all monies wagered at both Hoosier Park and Indiana Downs and their satellite facilities:



State Revenues

The following revenue is collected in accordance with pari-mutuel statute IC 4-31, and is directed to the general fund unless otherwise noted:

Pari-Mutuel Tax	\$1.334.760
Track Reimbursement for Officials	292,707
Occupational License Fees	111,240
Satellite Facility Tax* (1/2% on OTB handle)	206,105
Fines and Civil Penalties Paid	
Track Permit and License Fees	8,000
Total	· \$1,980,462

*50% to livestock industry promotion and development fund and 50% to State Fair Commission

inularia Granu
Pari-Mutuel Tax
Track Reimbursement for Officials
Occupational License Fees
Satellite Facility Tax* (1/2% on OTB handle)
Fines and Civil Penalties Paid
Track Permit and License Fees
Total

Indiana Grand

Total State Revenue \$3,340,723

The direct revenue received by the State of Indiana exceeded the cost of regulation. Indiana Horse Racing Commission operating expenditures for calendar year 2014 were \$1,502,372.

Occupational Licensing

Pursuant to IC 4-31-6 and 71 IAC 5-1-1, all persons participating in pari-mutuel racing under the jurisdiction of the Commission are required to be licensed. The licensing process is the backbone of the Commission's regulatory efforts. Each prospective licensee is fingerprinted.

- Licenses Refused

- Licenses Issued

16 10 29

26 21

2 9 16 13 9

The Federal Bureau of Investigation (FBI) provides the Commission with criminal histories of all applicants. The Commission may refuse or deny the application for licensure of any person whose criminal or racing violation record is contrary to the public's best interest.

Owner, Standardbred 1,791 Owner/Trainer, Quarter Horse 3 Track Employee 1,463 Racing Official 3 Groom 1,243 Pony Rider 3 Stable Name 882 Owner, TB/QH 3 Vendor Employee 358 Vet. Helper 2 Track Security 325 Practicing Veterinarian 2 Owner, Quarter Horse 292 Authorized Agent, Thoroughbred 2 Owner/Trainer, Standardbred 257 Jockey Agent 2 Owner/Trainer, Thoroughbred 225 Trainer, Quarter Horse 1 Owner/Trainer, Thoroughbred 225 Owner/Trainer, TB/QH 1 Trainer, Thoroughbred 225 Trainer, TB/QH 1 Trainer, Standardbred 134 Valet 1 Jockey 130 Owner/Driver 1 Asst. Trainer, TB/QH 1 1 Exercise Rider 84 Asst. Trainer, Standardbred 1 Commission Staff 84 Asst. Trainer, Standardbred 1 Driver 60 Outrider 1			2014						
Owner, Standardbred 1,791 Track Employee 1,463 Groom 1,243 Pony Rider 3 Stable Name 882 Owner, TB/OH 3 Vendor Employee 358 Vet. Helper 2 Track Security 325 Practicing Veterinarian 2 Owner, Quarter Horse 292 Authorized Agent, Thoroughbred 289 Owner/Trainer, Standardbred 257 Owner/Trainer, Standardbred 257 Owner/Trainer, TB/OH 1 Trainer, Standardbred 255 Owner/Trainer, TB/OH 1 Trainer, Standardbred 255 Owner/Trainer, TB/OH 1 Trainer, Standardbred 134 Valet 1 Jockey 1 Jockey 1 Trainer, Thoroughbred 112 Commission Staff 84 Commission Staff 84 Commi	Category	Count		Category	,		Οοι	unt	
300 200 200 200 200 200 200 200	Owner, Standardbred Track Employee Groom Stable Name Vendor Employee Track Security Owner, Quarter Horse Owner/Trainer, Thoroughbred Owner/Trainer, Standardbred Owner/Trainer/Driver Trainer, Thoroughbred Pari-Mutuel Clerk Trainer, Standardbred Jockey Asst. Trainer, Thoroughbred Exercise Rider Commission Staff Driver/Trainer Track Management Driver Other Farrier	$ 1,791 \\ 1,463 \\ 1,243 \\ 882 \\ 358 \\ 325 \\ 292 \\ 289 \\ 257 \\ 250 \\ 225 \\ 173 \\ 134 \\ 130 \\ 112 \\ 84 \\ 84 \\ 74 \\ 70 \\ 60 \\ 56 \\ 47 \\ $		Owner/Tr Racing O Pony Rid Owner, TI Vet. Help Practicing Authorize Gate Cree Jockey A Owner/Tr Trainer, C Apprentio Valet Owner/Dr Trainer, T Asst. Trai Asst. Trai Farrier As Track Vet Outrider Horseme Authorize	rainer, Qu official er B/QH oer g Veterin d Agent, w gent ainer, TB, Quarter H ce Jocke iver B/QH iner, Star iner, Star iner, TB/ ssistant terinariar	arian Thoroug /QH lorse y ndardbre QH n keeper Standar	yhbred ed	44 37 35 33 24 20 20 19 14 11 11 96 65 4 32 2	
20 20 20 20 10 10 10 10 10 10 10 10 10 1	Total Lic	censes	ssued in	2014:	10,64	8			
160 140 Drobotionomy Liconomo	280 280 240 220					Lice	enses Is	sued	
120 Probationary Licenses /	160								
	120	tionary Licen	ses /						•
Licenses Refused	60		Licenses	Refused	4				
								2 2013	2014

12 25

1,922 5,269 6,222 7,152 7,806 7,877 7,808 8,191 9,365 9,037 8,910 9,195 8,689 8,750 9,544 9,066 9,333 10,261 9,691 10,443 10,648

37 30 19 32 30 20 19 21 22

Equine Drug Testing

Pari-mutuel horse racing can succeed as a legitimate major league sport only if its races are perceived by the wagering public to be honest, competitive contests, free from manipulation by man or drugs. The Commission's drug detection

Breed	Race Dates	Urine	Blood	Positive Tests
Standardbred	160	2121	2389	59
Thoroughbred/Quarter Horse	119	1680	1754	64
Total	279	3801	4143	123

program is one of the nation's most comprehensive in the racing industry.

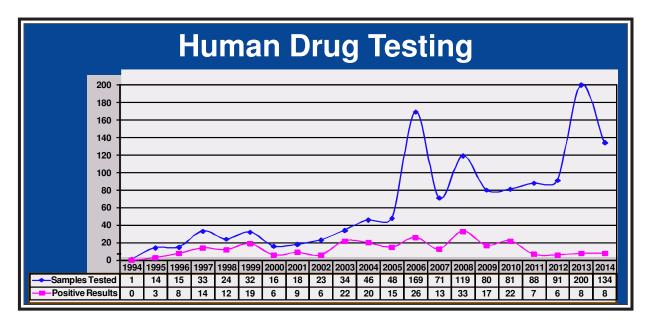
In 2014 after going through an open bid process LGC Science, in Lexington, Kentucky, was awarded and served as the primary testing laboratory for the Indiana Horse Racing Commission. Due to an unprecidented LGC testing backlog, the Commis-

sion chose to move sample testing in August to Industrial Laboratories in Denver, Colorado. Both laboratories used in 2014 have been leaders in racing chemistry and drug-related research. For each positive test, the offending horse was disqualified and placed last. In accordance with the pari-mutuel statute, all purse money earned is ordered returned and redistributed.

The following table represents a further breakdown, by breed, of the name and types of drugs reported by the laboratory.

Number of Violations by Breed ARCI Drug SB TB QH Classification		Breed ARCI Drug	Drug Type	Drug Class	Penalty Class	
1			Darbepoetin Alpha	blood doping agent	2	A
2			Caffeine	stimulant	2	В
14			Tripelennamine	antihistamine	3	В
10			Testosterone (overage)	anabolic steroid	3	В
8	1	1	Cobalt	N/A	3	В
	1	15	Clenbuterol	bronchodilator	3	В
2			Carbazochrome	antihemorrhagic (bleeder	4	C
9	4	7	Methylprednisolone	adjunct) corticosteroid	4	C
3			Isoflupredone	corticosteroid	4	C
1	2		Triamcinolone Acetonide	corticosteroid	4	C
1		1	Betamethasone	corticosteroid	4	С
1	16	5	Dexamethasone	corticosteroid	4	C
	5		Hydrocortisone Succinate	corticosteroid	4	C
1	1		Dantrolene	muscle relaxant	4	С
3	2		Flunixin (overage)	non-steroidal anti-inflammatory	4	C
	1		Ibuprofen	non-steroidal anti-inflammatory	4	С
3	2		Bute (overage)	non-steroidal anti-inflammatory	4	С

(SB = Standardbred; TB = Thoroughbred; QH = Quarter Horse)



Competitive Status

The competitive status of Indiana's horse racing industry can best be determined by comparing purses offered by Indiana tracks with tracks racing the same breed in adjacent states. The average daily purse distribution is the best indicator, followed by the track's total purse distribution. The average daily purse distribution is a better indicator because a track's total purse offerings can be diluted by an over abundance of race dates which can lead to inferior or low quality racing. Also included in this report are yearling sale figures for standardbreds and thoroughbreds.

Standardbred Racing

Comparison of Indiana with its Neighboring States

Average Daily Purse Distribution Total Purse Money				
1. Hoosier Park, IN (160)	\$ 178,865	1. Hoosier Park, IN (160)	\$28,618,36	
2. Scioto Downs, OH (90)	\$ 176,119	2. Northfield Park, OH (213)	\$16,276,08	
3. The Red Mile, KY (16)*	\$ 147,959	3. Scioto Downs, OH (90)	\$15,850,72	
4. Balmoral Park, IL (114)	\$ 90,774	4. Balmoral Park, IL (114)	\$10,348,22	
5. Northfield, Park, OH (213)	\$ 76,414	5. Maywood Park, IL (78)	\$ 5,075,72	
6. Hollywood Gaming Dayton, OH (57)	\$ 69,456	6. Hollywood Gaming Dayton, OH (57)	\$ 3,958,99	
7. Maywood Park, IL (78)	\$ 65,073	7. Miami Valley Racing, OH (65)	\$ 3,780,39	
8. Miami Valley Racing, OH (65)	\$ 58,160	8. The Red Mile, KY (16)*	\$ 2,367,33	
9. Players Bluegrass Downs, KY (15)	\$ 12,909	9. Thunder Ridge Racing, KY (21)	\$ 198,38	
10. Thunder Ridge Racing, KY (21)	\$ 9,447	10. Players Bluegrass Downs, KY (15)	,	

Yearlings Sold at Public Auction in 2014

State Sired	Horses Sold	Average Price	Total				
la d'an a		.					
Indiana	689	\$ 8,063	\$ 5,555,150				
Ohio	417	\$11,012	\$ 4,592,000				
Illinois	260	\$ 5,771	\$ 1,580,371				
Kentucky	14	\$17,193	\$ 240,700				
Michigan	0	\$ 0	\$ 0				
Source:	Source: United States Trotting Association (USTA)						

Competitive Status

Thoroughbred Racing

Comparison of Indiana with its Neighboring States

Average Deily Dures Distribution Total Dures Menoy							
Average Daily Purse D	Istribution	Total Purse Money					
1. Keeneland, KY (32)	\$ 631,724	1. Churchill Downs, KY (74)	\$33,087,398				
2. Churchill Downs, KY (74)	\$ 447,127	2. Indiana Grand Race Course, IN	(113) \$24,393,08				
3. Arlington Park, IL (89)	\$ 265,320	3. Arlington Park, IL (89)	\$23,613,48				
4. Indiana Grand Race Course, IN	(113)\$ 215,868	4. Keenland, KY (32)	\$20,215,16				
5. Ellis Park, KY (28)	\$ 158,900	5. ThistleDown, OH (121)	\$14,099,52				
6. Hawthorne, IL (85)	\$ 157,890	6. Hawthorne, IL (85)	\$13,420,65				
7. Turfway Park, KY (47)	\$ 123,458	7. Belterra Park, OH (100)	\$ 8,313,60				
8. ThistleDown, OH (121)	\$ 116,525	8. Turfway Park, KY (47)	\$ 5,802,52				
9. Mahoning Valley Race Course, OH	H (21)\$ 85,625	9. Ellis Park, KY (28)	\$ 4,449,20				
0. Belterra Park, OH (100)	\$ 83,136	10. Hazel Park, MI (38)	\$ 3,055,99				
11. Hazel Park, MI (38)	\$ 80,421	11. Fairmount Park, IL (52)	\$ 2,937,68				

Notes: The number of race days at each track are indicated in parentheses. Race meets with fewer than 15 race dates are not included.

Yearlings Sold at Public Auction in 2014

State Bred	Horses Sold	Average Price	Total				
Kentucky	3,770	\$85,477	\$322,956,116				
Indiana	97	\$14,696	\$ 1,425,500				
Ohio	61	32,384	\$ 1,975,400				
Illinois	24	26,167	\$ 628,000				
Michigan	1	10,000	\$ 10,000				
	Source: The Jockey Club						

Competitive Status



Comparison of Indiana Nationally

Indiana's Quarter Horse racing industry is unique in both its size and location. Indiana Downs averages slightly under 200 races per year, which makes its Quarter Horse racing program relatively small. But it offers one of the most lucrative stakes and overnight purse programs in the country. There are few racing opportunities in the Midwest, as Quarter Horse racing in the United States is concentrated primarily in the West and Southwest. Consequently, the comparisons made below are with all U.S. tracks.

Average Daily Purse Distribution

1.	Ruidoso Downs, NM (365)	\$34,226	1.	Los Alimitos Race Course, (CA) (844) \$1
2.	Remington Park, OK (481)	\$27,875	2.	Remington Park, OK (481)	\$1
3.	Zia Park, NM (275)	\$26,965	3.	Ruidoso Downs, NM (365)	\$1
4.	Sunland Park, NM (338)	\$23,661	4.	Delta Downs, LA (470)	\$1
5.	Fair Grounds, LA (117)	\$22,982	5.	Sunland Park, NM (338)	\$
6.	Delta Downs, LA (470)	\$22,018	6.	Zia Park, NM (275)	\$
7.	Indiana Downs, IN (195)	\$21,441	7.	Evangeline Downs, LA (429)	\$
8.	The Downs @ Albuquerque, NM (183)	\$19,296	8.	Prairie Meadows, IA (237)	\$
9.	Prairie Meadows, IA (237)	\$19,149	9.	Indiana Downs, IN (195)	\$
10.	Los Alimitos Race Course, (CA) (844)	\$18,432	10	Lousiana Downs, LA (389)	\$

Notes: Horsemen's contributions are not included. Tracks with fewer than 100 races are not included. The number of races at each track are indicated in parentheses.

Pari-Mutuel Handle

Fifty years ago, track attendance and pari-mutuel handle were the primary metrics followed by the horse racing industry. Beginning with the advent of off-track betting in the 1970's and excellerating in the 1980's and 1990's, bettors were in increasing number, wagering away from the track. Track attendance numbers became less meaningful. Some tracks stopped publicly reporting daily attendance. Other tracks stopped charging an admission fee, and as a consequence, stopped even counting visiting patrons.

Pari-mutuel handle in states with racinos, like Indiana, have ceded its importance to adjusted gross receipts (AGR) of slot play. Most of Indiana track's revenue and purses are now derived from slot machines. Comparing pari-mutuel handle between states yield little by the way of competitive status or the underlying health of a state's racing industry. The 2012 handle listed in this box is the latest national data available from the ARCI.

State	Handle		
1. Illinois	\$550,735,046		
2. Kentucky	\$350,073,335		
3. Ohio	\$217,920,696		
4. Michigan	\$138,181,284		
5. Indiana	\$106,236,690		

Total Purse Money

Source: Association of Racing Commissioners International (ARCI)

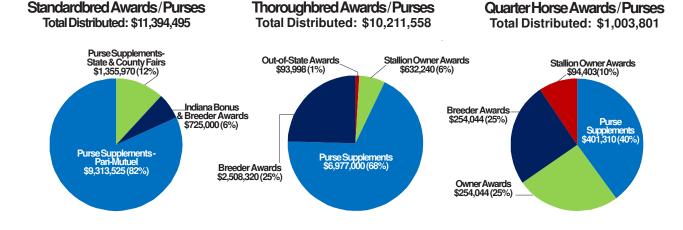
Breed Development

Overview

Pursuant to IC 4-31-11, breed development funds have been established to promote the breeding of horses while stimulating the agri-business sector of the state's economy.

Historically, breed development funds have consisted of breakage (the difference in the rounding off of parimutuel payoffs), outs (all uncashed tickets), and riverboat admissions tax allocation. This same funding mechanism has been in place until racinos opened at Indiana's two racetracks in June of 2008. At this time, riverboat allocation was replaced by an allocation from slot machine wagering at racinos in accordance with 71 IAC 4-35-7-12.

By visiting the commission website (<u>www.in.gov/hrc</u>), information can be obtained regarding eligibility requirements for racing awards such as those described in the charts below. There are detailed instructions on how to register a foal/horse, what applications to use and what type of deadlines apply.



2014 Award / Purse Distributions

2014 Breed Development Fund Revenues

Breed	Breakage	Outstanding Tickets *	Slot Revenue	Total
Standardbred	219,028	245,306	11,080,331	11,544,665
Thoroughbred	219,028	245,306	9,264,264	9,728,598
Quarter Horse	38,092	42,663	1,208,382	1,289,137
Total	\$476,148	\$533,275	\$21,552,977	\$22,562,400

Outstanding ticket revenue is based on tickets purchased in 2013 which expired in 2014.

2014 Breed Development Committee Members

Standardbred Breed Development Advisory Committee

Michael Christner, *Chair* Don Eash Scott Snyder

Standardbred Advisory Board

Dwayne Rhule, *Chair* Tim Graber Pam Cross Byron Hooley Faron Parr Jessica Barnes, *ExOfficio Member*

Thoroughbred Breed Development Advisory Committee

Wendy Brown, *Chair* Steve Stults Paul Tinkle

Quarter Horse Breed Development Advisory Committee

Mike Gross, *Chair* Randy Thompson

Indianapolis Office

Indiana Horse Racing Commission 1302 N Meridian St., Suite 175 Indianapolis, IN 46202 Phone: (317) 233-3119 Fax: (317) 233-4470

www.in.gov/hrc

Field Offices

Indiana Horse Racing Commission c/o Hoosier Park Racing & Casino 4500 Dan Patch Circle Anderson, IN 46013 Phone: (765) 609-4855 Fax: (765) 683-2568

Indiana Horse Racing Commission c/o Indiana Downs 4425 N 200 W Shelbyville, IN 46176 Phone: (317)-713-3350 Fax: (317)-713-3355