

MONTHLY MANAGEMENT REPORT

Division of Family Resources
December 2005

December 2005

State of Indiana Mitchell E. Daniels, Jr. Governor

Family and Social Services
Administration

E. Mitchell Roob Jr. Secretary

Division of Family Resources

James F. Robertson Director

For question or to obtain a hard copy of this report contact: DMRA@fssa.state.in.us





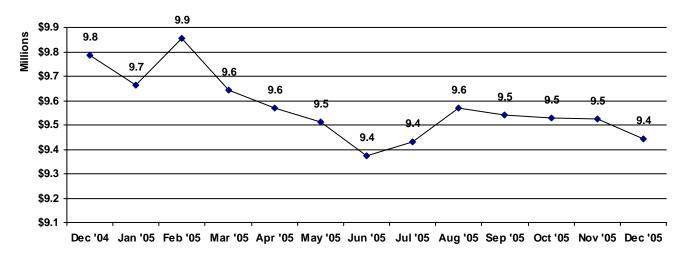
TANF - REGULAR	December 2005	November 2005	December 2004	Annual Change
Number of families receiving TANF grants	43,119	43,308	44,343	-2.76%
Total number of grant recipients	116,210	117,052	120,525	-3.58%
Number of adult grant recipients	35,359	35,562	36,629	-3.47%
Number of child grant recipients	80,851	81,490	83,896	-3.63%
Total payments	\$8,883,293	\$8,975,129	\$9,208,570	-3.53%
Average payment per case	\$206.02	\$207.24	\$207.67	-0.79%
Average payment per person	\$76.44	\$76.68	\$76.40	0.05%
Number of TANF cases with benefits reduced to zero	4,991	4,955	5,124	-2.60%
Number of TANF recipients with benefits reduced to zero	14,848	14,703	15,362	-3.35%
Number of adult recipients	4,920	4,884	5,032	-2.23%
Number of child recipients	9,928	9,819	10,330	-3.89%
TANF - UNEMPLOYED PARENT				
Number of families receiving TANF-UP grants	2,078	2,038	2,123	-2.12%
Number of recipients receiving TANF-UP grants	9,108	8,924	9,341	-2.49%
Number of adult grant recipients	4,153	4,072	4,243	-2.12%
Number of child grant recipients	4,955	4,852	5,098	-2.81%
Total payments	\$560,169	\$550,835	\$575,248	-2.62%
Average payment per case	\$269.57	\$270.28	\$270.96	-0.51%
Average payment per person	\$61.50	\$61.73	\$61.58	-0.13%
Number of TANF-UP cases with benefits reduced to zero	337	340	338	-0.30%
Number of TANF-UP recipients with benefits reduced to zero	1,491	1,514	1,488	0.20%
Number of adult recipients	673	680	673	0.00%
Number of child recipients	818	834	815	0.37%



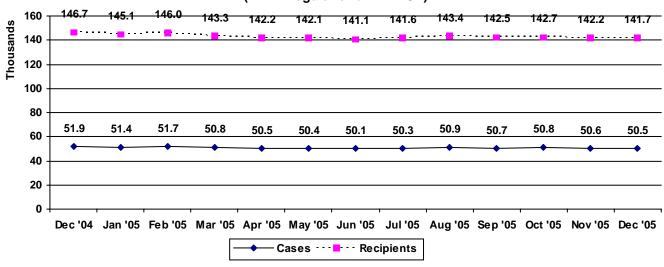
TEMPORARY ASSISTANCE FOR NEEDY FAMILIES (TANF)

Source: FSSA Reports _Statistics, ICES

TANF Regular And TANF UP Cash Assistance



TANF Cases and Recipients (TANF Regular and TANF UP)





FOOD STAMPS Source: FSSA Reports _Statistics, ICE				_Statistics, ICES
	December 2005	November 2005	December 2004	Annual % Change
Total stamps issued	\$54,462,489	\$54,498,648	\$52,034,759	4.67%
Number of households receiving stamps	248,965	247,332	237,633	4.77%
Number of recipients	573,516	570,242	552,835	3.74%
Average stamps per household	\$218.76	\$220.35	\$218.97	-0.10%
Average stamps per recipient	\$94.96	\$95.57	\$94.12	0.89%

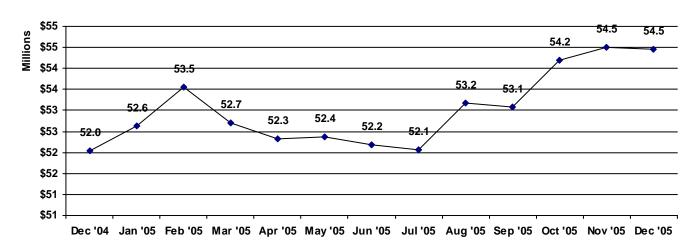
OOD STAMPS ERROR RATES		5	Source: FSSA Reports	s Statistics, ICES
	September 2005	August 2005	July 2005	Cumulative FFY 2004
FFY Cumulative Positive Error Rate	6.44%	6.18%	6.31%	5.74%
Monthly Positive Error Rate	9.59%	5.17%	11.36%	NA
FFY Cumulative Negative Error Rate	4.07%	3.98%	3.88%	5.19%
Monthly Negative Error Rate	5.00%	4.76%	7.59%	NA

Error Rate data is reported by the state before the federal agency has accepted and finalized the results. This rate is subject to revision.

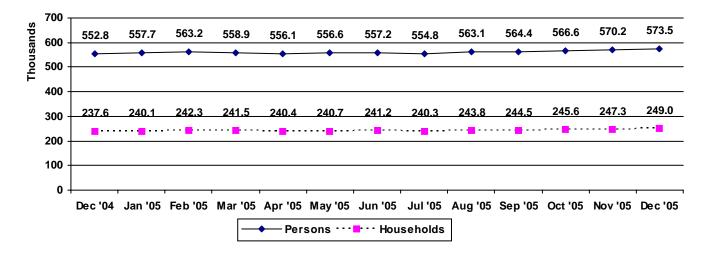


FOOD STAMPS Source: FSSA Reports _Statistics, ICES

Food Stamps Issued



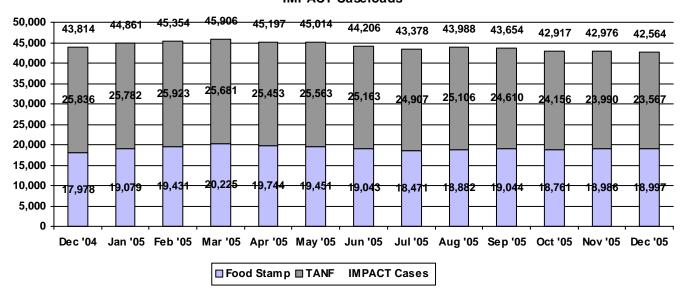
Food Stamps Households and Recipients





MPACT	Source: FSSA Report	s _Statistics; FSSA Da	ta Warehouse Project	(Employed data)
	December 2005	November 2005	December 2004	Annual % Change
Number of IMPACT cases (See IMPACT note)	42,564	42,976	43,814	-2.85%
Number of TANF IMPACT Cases	23,567	23,990	25,836	-8.78%
Number of Food Stamp Cases	18,997	18,986	17,978	5.67%
Total number of adults employed	2,609	3,309	2,152	21.24%
Number of TANF IMPACT adults employed	1,163	1,606	1,328	-12.42%
Number of Food Stamp adults employed	1,446	1,703	824	75.49%
Total number of adults ineligible due to employment	1,087	1,037	965	12.64%
Number of TANF adults	320	310	322	-0.62%
Number of Food Stamp adults	767	727	643	19.28%

IMPACT Caseloads



Prior to October 2003, IMPACT caseloads did not include Employed or Sanction clients. Beginning October 2003, ICES programming changes allowed the capturing of this data.



HILD CARE Source: DFR Child Development, CCDF-Production			, CCDF-Prodnew	
	December 2005	November 2005	December 2004	Annual % Change
Total Subsidized Child Care Payments	\$9,586,913	\$9,585,519	\$9,377,244	2.24%
CCDF Child Care Voucher Payments	\$9,190,558	\$9,196,046	\$8,976,613	2.38%
CCDF Child Care Contract Payments	\$396,355	\$389,473	\$400,631	-1.07%
Number of CCDF Children	30,258	30,030	30,409	-0.50%
Number of Licensed Child Care Homes	2,962	2,970	3,111	-4.79%
Licensed Capacity of Child Care Homes	35,972	36,038	37,344	-3.67%
Number of Licensed Child Care Centers	598	600	617	-3.08%
Licensed Capacity of Child Care Centers	60,614	60,589	61,423	-1.32%
Number of Registered Ministries (Capacity not regulated)	659	664	652	1.07%

Child Care Contract Payment data is pulled approximately 17days after the end of the month and may not reflect all late payments and adjustments.

The Child Support and Child Services Sections previously appearing in this report will now be published by the Department of Child Services.



December 2005

State of Indiana
Family and Social Services Administration

Monthly Management Report Definitions of Elements

TANF

The Temporary Assistance for Needy Families (TANF) Program provides cash payments to eligible families with children.

TANF Regular Number of Families

Total number of households or family units participating in TANF- Regular and TANF-I (Incapacitated Parent). It does not include TANF - UP (Unemployed Parent).

Recipient

A person receiving TANF benefits. There may be more than one recipient in a TANF case.

"Adult" recipient is a person 21 years or older or a person 18 or over with at least one child.

"Child" recipient is an unmarried person under 18 deprived of parental support and living with a specified relative.

Payments

Total cash assistance dollars paid to TANF recipients during the month.

Average payment per Case

Total TANF payments divided by the number of TANF cases receiving a grant. A "case" is a household or family unit participating in TANF- Regular and TANF-I (Incapacitated Parent). It does not include TANF - UP (Unemployed Parent).

Average payment per Recipient

Total TANF payments divided by the number of TANF recipients receiving a grant.

Cases with benefits reduced to zero

TANF families whose cash assistance has been reduced to zero due to income or penalty.

TANF UP (Unemployed Parent Program)

Number of Families

Total number of households or family units participating in TANF UP.

Recipient

A person receiving TANF benefits. There may be more than one recipient in a TANF case.

"Adult" recipient is a person 21 years or older or a person 18 or over with at least one child.

"Child" recipient is an unmarried person under 18 deprived of parental support and living with a specified relative.

Payments

Total cash assistance dollars paid to TANF recipients during the month.

Average payment per Case

Total TANF payments divided by the number of TANF cases receiving a grant. A "case" is a household or family unit participating in TANF UP.

Average payment per Recipient

Total TANF payments divided by the number of TANF recipients receiving a grant.

Cases with benefits reduced to zero

TANF families whose cash assistance has been reduced to zero due to income or penalty.



State of Indiana Family and Social Services Administration

Monthly Management Report Definitions of Elements

Food Stamps (FS)

Indiana's Food Stamp Program helps eligible low income families supplement their food purchasing dollars with food stamp coupons.

Total Stamps Issued

Dollar value of total food stamps issued during the month.

Total Households

The number of households participating in the FS program.

Total Persons

The number of persons participating in the FS program.

Average Stamps per Household

The total value of food stamps divided by the number of households.

Average Stamps per Person

The total value of food stamps divided by the total number of recipients.

Positive Error Rate

Dollars paid in error divided by total dollars.

Negative Error Rate

Number of erroneously closed or denied cases divided by total number of cases in sample.

Unregre ssed

Error rate reported by the state before the federal agency has accepted and finalized the results. This rate is subject to revision.

Employment and Training

IMPACT assists TANF/Food Stamp families to become self-sufficient by helping to provide education, training, and job opportunities and overcoming personal barriers to employment.

Total IMPACT Cases

The total number of active cases with IMPACT activities during the month.

IMPACT-TANF

The number of active TANF cases with IMPACT activities during the month.

IMPACT-Food Stamp

The number of active Food Stamp cases with IMPACT activities during the month.

Total Adults Employed

The total number of IMPACT adults employed during the month.

TANF Adults Employed

The total number of TANF-IMPACT participants that were reported employed during the month.

Food Stamp Adults Employed

The total number of FS-IMPACT participants that were reported employed during the month.

Total Adults ineligible due to employment

The total number of IMPACT adults cases closed during the month because of income from employment.



State of Indiana Family and Social Services Administration

Monthly Management Report Definitions of Elements

Child Care

Indiana's child care program provides child caring services reimbursement to eligible families participating in IMPACT, transitioning out of the TANF program, or are low income families at risk of becoming eligible for TANF.

Total Subsidized Child Care Payments

The total value of Child Care Development Fund (CCDF) Child Care Voucher Payments and CCDF Child Care Contract Payments. **Licensed Capacity of Child Care Homes** The number and licensed capacity of licensed day care homes.

Licensed Capacity of Child Care Centers

The number and licensed capacity of licensed day care centers.

Registered Ministries

The number of registered ministries with child caring facilities. The capacity of registered ministries is not regulated.



State of Indiana Family and Social Services Administration

Monthly Management Report Definitions of Elements

Data Source Systems

CCDF - Prodnew

State and contractor developed database collecting child care services data.

FSSA Data Warehouse

A data coordinating entity established to

prepare federal TANF reports.

ICES

Indiana Client Eligibility System is a federally certified online, integrated, eligibility system that supports the administration of TANF, Food Stamps, IMPACT, and Medicaid Eligibility.