

MONTHLY MANAGEMENT REPORT

Division of Family Resources August 2008

August 2008

State of IndianaMitchell E. Daniels, Jr.
Governor

Family and Social Services
Administration

E. Mitchell Roob Jr. Secretary

Division of Family Resources

Zach Main Director

For question or to obtain a hard copy of this report contact: DFRReportsandStatistics@fssa.IN.gov





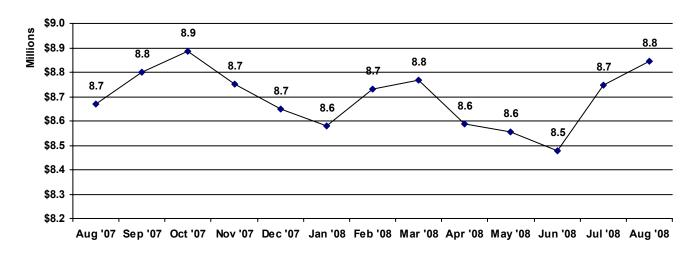
TEMPORARY ASSISTANCE FOR NEEDY FAMILIES (TANF) Source: FSSA Reports_Statistics			S_Statistics, ICES	
TANF - REGULAR	August 2008	July 2008	August 2007	Annual Change
Number of families receiving TANF grants	37,003	36,736	39,763	-6.94%
Total number of grant recipients	97,777	97,065	106,676	-8.34%
Number of adult grant recipients	29,648	29,430	32,456	-8.65%
Number of child grant recipients	68,129	67,635	74,220	-8.21%
Total payments	\$7,668,690	\$7,626,334	\$8,157,707	-5.99%
Average payment per case	\$207.25	\$207.60	\$205.16	1.02%
Average payment per person	\$78.43	\$78.57	\$76.47	2.56%
Number of TANF cases with benefits reduced to zero	3,723	3,596	4,487	-17.03%
Number of TANF recipients with benefits reduced to zero	10,744	10,438	13,264	-19.00%
Number of adult recipients	3,554	3,423	4,422	-19.63%
Number of child recipients	7,190	7,015	8,842	-18.68%
TANF - UNEMPLOYED PARENT				
Number of families receiving TANF-UP grants	4,268	4,097	1,879	127.14%
Number of recipients receiving TANF-UP grants	17,292	16,519	8,070	114.28%
Number of adult grant recipients	7,707	7,369	3,758	105.08%
Number of child grant recipients	9,585	9,150	4,312	122.29%
Total payments	\$1,174,541	\$1,120,119	\$513,266	128.84%
Average payment per case	\$275.20	\$273.40	\$273.16	0.75%
Average payment per person	\$67.92	\$67.81	\$63.60	6.80%
Number of TANF-UP cases with benefits reduced to zero	472	441	307	53.75%
Number of TANF-UP recipients with benefits reduced to zero	1,952	1,806	1,362	43.32%
Number of adult recipients	903	844	614	47.07%
Number of child recipients	1,049	962	748	40.24%



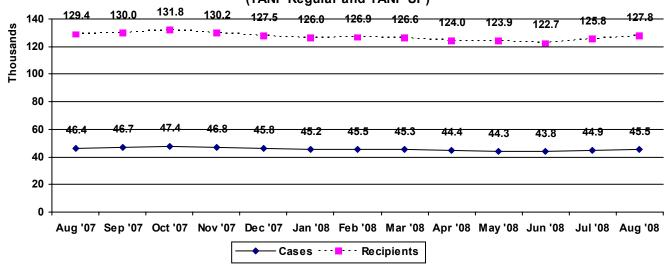
TEMPORARY ASSISTANCE FOR NEEDY FAMILIES (TANF)

Source: FSSA Reports Statistics, ICES

TANF Regular And TANF UP Cash Assistance



TANF Cases and Recipients (TANF Regular and TANF UP)





FOOD STAMPS		;	Source: FSSA Reports	s Statistics, ICES
	August 2008	July 2008	August 2007	Annual % Change
Total stamps issued	\$67,553,582	\$66,788,662	\$58,331,329	15.81%
Number of households receiving stamps	279,700	275,272	257,232	8.73%
Number of recipients	652,769	641,216	596,507	9.43%
Average stamps per household	\$241.52	\$242.63	\$226.77	6.51%
Average stamps per recipient	\$103.49	\$104.16	\$97.79	5.83%

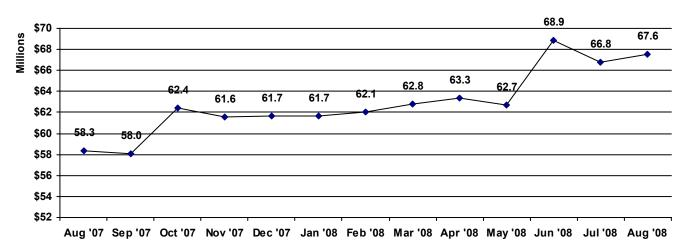
OD STAMPS ERROR RATES			Source: FSSA Report	s _Statistics, ICES
	May 2008	April 2008	March 2008	Cumulative FFY 2007
FFY Cumulative Positive Error Rate	5.40%	5.36%	5.57%	6.84%
Monthly Positive Error Rate	5.92%	4.22%	3.33%	NA
FFY Cumulative Negative Error Rate	12.98%	12.45%	11.19%	5.78%
Monthly Negative Error Rate	17.91%	19.44%	16.42%	NA

Error Rate data is reported by the state before the federal agency has accepted and finalized the results. This rate is subject to revision. Monthly numbers are taken from the end of the month totals. Error status of cases may be changed by either State or Federal Review process, which would cause a change that might not be reflected in the previous monthly numbers.

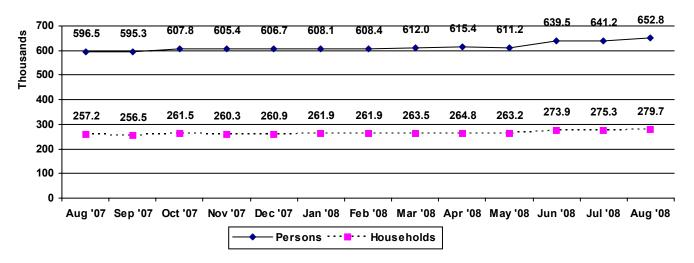


FOOD STAMPS Source: FSSA Reports Statistics, ICES

Food Stamps Issued



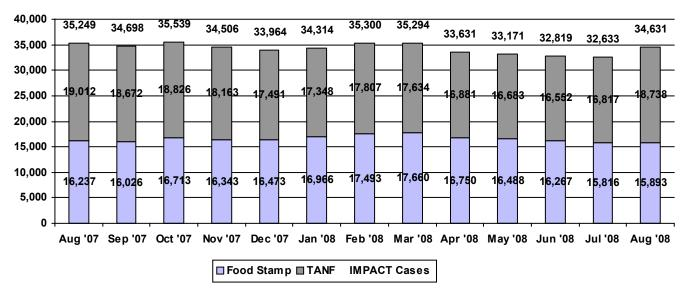
Food Stamps Households and Recipients





Source: FSSA Repor	ts Statistics; FSSA Da	ata Warehouse Projec	t (Employed data
August 2008	July 2008	August 2007	Annual % Change
34,631	32,633	35,249	-1.75%
18,738	16,817	19,012	-1.44%
15,893	15,816	16,237	-2.12%
1,382	1,166	3,880	-64.38%
593	433	1,713	-65.38%
789	733	2,167	-63.59%
756	667	939	-19.49%
175	141	214	-18.22%
581	526	725	-19.86%
	August 2008 34,631 18,738 15,893 1,382 593 789 756 175	August 2008 July 2008 34,631 32,633 18,738 16,817 15,893 15,816 1,382 1,166 593 433 789 733 756 667 175 141	34,631 32,633 35,249 18,738 16,817 19,012 15,893 15,816 16,237 1,382 1,166 3,880 593 433 1,713 789 733 2,167 756 667 939 175 141 214

IMPACT Caseloads



Prior to October 2003, IMPACT caseloads did not include Employed or Sanction clients. Beginning October 2003, ICES programming changes allowed the capturing of thi data. April 2007 there was a change in the data collection procedure causing the employed numbers to be low for that month.



CHILD CARE		Source: D	FR Child Developmen	t, CCDF-Prodnew
	August 2008	July 2008	August 2007	Annual % Change
Total Subsidized Child Care Payments	\$12,864,527	\$12,864,527	\$11,680,040	10.14%
Number of CCDF Children	34,301	34,301	33,184	3.37%
Number of Licensed Child Care Homes	3,075	3,071	3,011	2.13%
Licensed Capacity of Child Care Homes	37,855	37,829	36,968	2.40%
Number of Licensed Child Care Centers	602	598	604	-0.33%
Licensed Capacity of Child Care Centers	61,871	61,693	61,386	0.79%
Number of Registered Ministries (Capacity not regulated)	681	667	655	3.97%



August 2008

State of Indiana Family and Social Services Administration

Monthly Management Report Definitions of Elements

TANF

The Temporary Assistance for Needy Families (TANF) Program provides cash payments to eligible families with children.

TANF Regular Number of Families

Total number of households or family units participating in TANF- Regular and TANF-I (Incapacitated Parent). It does not include TANF - UP (Unemployed Parent).

Recipient

A person receiving TANF benefits. There may be more than one recipient in a TANF case.

"Adult" recipient is a person 21 years or older or a person 18 or over with at least one child.

"Child" recipient is an unmarried person under 18 deprived of parental support and living with a specified relative.

Payments

Total cash assistance dollars paid to TANF recipients during the month.

Average payment per Case

Total TANF payments divided by the number of TANF cases receiving a grant. A "case" is a household or family unit participating in TANF- Regular and TANF-I (Incapacitated Parent). It does not include TANF - UP (Unemployed Parent).

Average payment per Recipient

Total TANF payments divided by the number of TANF recipients receiving a grant.

Cases with benefits reduced to zero

TANF families whose cash assistance has been reduced to zero due to income or penalty.

TANF UP (Unemployed Parent Program)

Number of Families

Total number of households or family units participating in TANF UP.

Recipient

A person receiving TANF benefits. There may be more than one recipient in a TANF case.

"Adult" recipient is a person 21 years or older or a person 18 or over with at least one child.

"Child" recipient is an unmarried person under 18 deprived of parental support and living with a specified relative.

Payments

Total cash assistance dollars paid to TANF recipients during the month.

Average payment per Case

Total TANF payments divided by the number of TANF cases receiving a grant. A "case" is a household or family unit participating in TANF UP.

Average payment per Recipient

Total TANF payments divided by the number of TANF recipients receiving a grant.

Cases with benefits reduced to zero

TANF families whose cash assistance has been reduced to zero due to income or penalty.



State of Indiana
Family and Social Services Administration

Monthly Management Report Definitions of Elements

Food Stamps (FS)

Indiana's Food Stamp Program helps eligible low income families supplement their food purchasing dollars with food stamp coupons.

Total Stamps Issued

Dollar value of total food stamps issued during the month.

Total Households

The number of households participating in the FS program.

Total Persons

The number of persons participating in the FS program.

Average Stamps per Household

The total value of food stamps divided by the number of households.

Average Stamps per Person

The total value of food stamps divided by the total number of recipients.

Positive Error Rate

Dollars paid in error divided by total dollars.

Negative Error Rate

Number of erroneously closed or denied cases divided by total number of cases in sample.

Unregre ssed

Error rate reported by the state before the federal agency has accepted and finalized the results. This rate is subject to revision.

Employment and Training

IMPACT assists TANF/Food Stamp families to become self-sufficient by helping to provide education, training, and job opportunities and overcoming personal barriers to employment.

Total IMPACT Cases

The total number of active cases with IMPACT activities during the month.

IMPACT-TANF

The number of active TANF cases with IMPACT activities during the month.

IMPACT-Food Stamp

The number of active Food Stamp cases with IMPACT activities during the month.

Total Adults Employed

The total number of IMPACT adults employed during the month.

TANF Adults Employed

The total number of TANF-IMPACT participants that were reported employed during the month.

Food Stamp Adults Employed

The total number of FS-IMPACT participants that were reported employed during the month.

Total Adults ineligible due to employment

The total number of IMPACT adults cases closed during the month because of income from employment.

Published:

October 2008



State of Indiana Family and Social Services Administration

Monthly Management Report Definitions of Elements

Child Care

Indiana's child care program provides child caring services reimbursement to eligible families participating in IMPACT, transitioning out of the TANF program, or are low income families at risk of becoming eligible for TANF.

Total Subsidized Child Care Payments

The total value of Child Care Development Fund (CCDF) Child Care Voucher Payments and CCDF Child Care Contract Payments. **Licensed Capacity of Child Care Homes** The number and licensed capacity of licensed day care homes.

Licensed Capacity of Child Care Centers

The number and licensed capacity of licensed day care centers.

Registered Ministries

The number of registered ministries with child caring facilities. The capacity of registered ministries is not regulated.



State of Indiana
Family and Social Services Administration

Monthly Management Report Definitions of Elements

Data Source Systems

CCDF - Prodnew

State and contractor developed database collecting child care services data.

FSSA Data Warehouse

A data coordinating entity established to

prepare federal TANF reports.

ICES

Indiana Client Eligibility System is a federally certified online, integrated, eligibility system that supports the administration of TANF, Food Stamps, IMPACT, and Medicaid Eligibility.