

MONTHLY MANAGEMENT REPORT

Division of Family Resources May 2008

May 2008

State of IndianaMitchell E. Daniels, Jr.
Governor

Family and Social Services
Administration

E. Mitchell Roob Jr. Secretary

Division of Family Resources

Zach Main Director

For question or to obtain a hard copy of this report contact: DFRReportsandStatistics@fssa.IN.gov





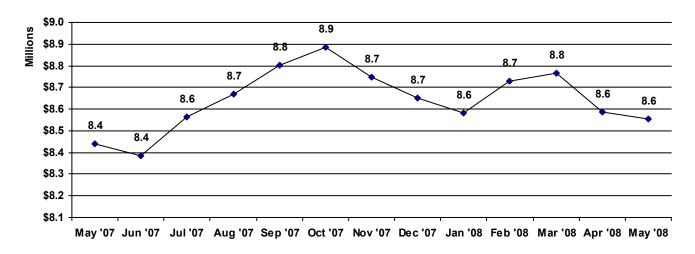
TEMPORARY ASSISTANCE FOR NEEDY FAMILIES (TANF) Source: FSSA Reports _Statistics.				S_Statistics, ICES
TANF - REGULAR	May 2008	April 2008	May 2007	Annual Change
Number of families receiving TANF grants	36,153	36,378	38,921	-7.11%
Total number of grant recipients	95,488	95,865	104,193	-8.35%
Number of adult grant recipients	28,832	28,982	31,528	-8.55%
Number of child grant recipients	66,656	66,883	72,665	-8.27%
Total payments	\$7,474,454	\$7,545,559	\$7,940,290	-5.87%
Average payment per case	\$206.75	\$207.42	\$204.01	1.34%
Average payment per person	\$78.28	\$78.71	\$76.21	2.71%
Number of TANF cases with benefits reduced to zero	3,748	3,807	4,557	-17.75%
Number of TANF recipients with benefits reduced to zero	10,861	11,051	13,605	-20.17%
Number of adult recipients	3,571	3,646	4,509	-20.80%
Number of child recipients	7,290	7,405	9,096	-19.85%
TANF - UNEMPLOYED PARENT				
Number of families receiving TANF-UP grants	3,926	3,795	1,846	112.68%
Number of recipients receiving TANF-UP grants	15,786	15,327	7,933	98.99%
Number of adult grant recipients	7,054	6,832	3,690	91.17%
Number of child grant recipients	8,732	8,495	4,243	105.80%
Total payments	\$1,078,638	\$1,041,713	\$498,349	116.44%
Average payment per case	\$274.74	\$274.50	\$269.96	1.77%
Average payment per person	\$68.33	\$67.97	\$62.82	8.77%
Number of TANF-UP cases with benefits reduced to zero	425	416	342	24.27%
Number of TANF-UP recipients with benefits reduced to zero	1,758	1,736	1,520	15.66%
Number of adult recipients	821	802	684	20.03%
Number of child recipients	937	934	836	12.08%



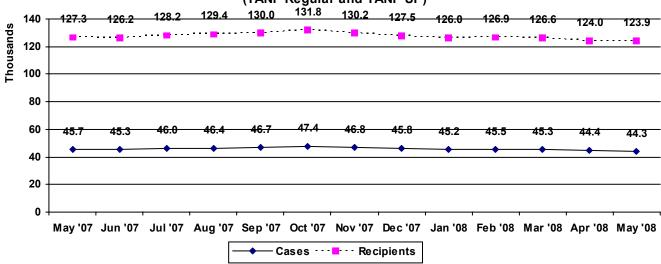
TEMPORARY ASSISTANCE FOR NEEDY FAMILIES (TANF)

Source: FSSA Reports Statistics, ICES

TANF Regular And TANF UP Cash Assistance



TANF Cases and Recipients (TANF Regular and TANF UP)





FOOD STAMPS		:	Source: FSSA Reports	s Statistics, ICES
	May 2008	April 2008	May 2007	Annual % Change
Total stamps issued	\$62,748,307	\$63,326,005	\$57,164,321	9.77%
Number of households receiving stamps	263,188	264,786	253,233	3.93%
Number of recipients	611,239	615,421	585,245	4.44%
Average stamps per household	\$238.42	\$239.16	\$225.74	5.62%
Average stamps per recipient	\$102.66	\$102.90	\$97.68	5.10%

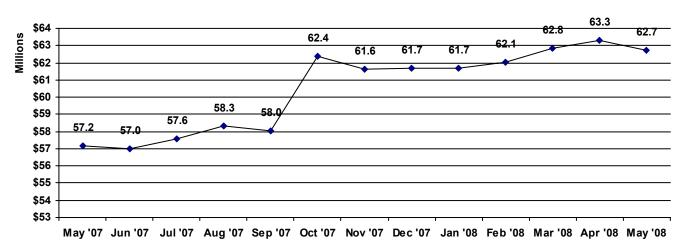
FOOD STAMPS ERROR RATES Source: FSSA Reports _Statistics, IC				S_Statistics, ICES
	February 2008	January 2008	December 2007	Cumulative FFY 2007
FFY Cumulative Positive Error Rate	6.03%	5.77%	6.38%	6.84%
Monthly Positive Error Rate	7.13%	4.11%	6.98%	NA
FFY Cumulative Negative Error Rate	10.24%	9.40%	7.92%	5.78%
Monthly Negative Error Rate	14.06%	14.06%	11.86%	NA

Error Rate data is reported by the state before the federal agency has accepted and finalized the results. This rate is subject to revision. Monthly numbers are taken from the end of the month totals. Error status of cases may be changed by either State or Federal Review process, which would cause a change that might not be reflected in the previous monthly numbers.

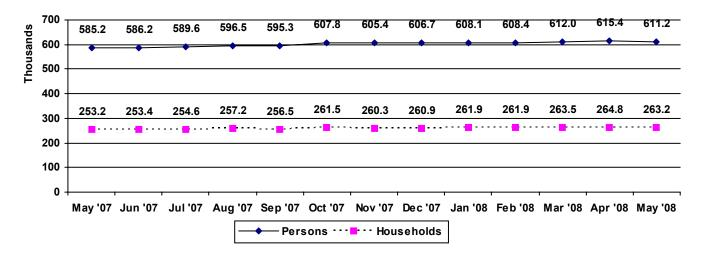


FOOD STAMPS Source: FSSA Reports Statistics, ICES

Food Stamps Issued



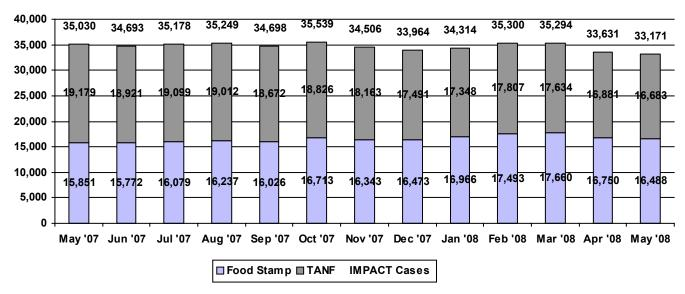
Food Stamps Households and Recipients





MPACT		Source: FSSA Repor	ts Statistics; FSSA Da	ata Warehouse Projec	ct (Employed data)
		May 2008	April 2008	May 2007	Annual % Change
Number o	of IMPACT cases (See IMPACT note)	33,171	33,631	35,030	-5.31%
Nu	umber of TANF IMPACT Cases	16,683	16,881	19,179	-13.01%
Nι	umber of Food Stamp Cases	16,488	16,750	15,851	4.02%
Total num	ber of adults employed	3,137	1,496	3,562	-11.93%
Νι	umber of TANF IMPACT adults employed	1,319	565	1,609	-18.02%
Nu	umber of Food Stamp adults employed	1,818	931	1,953	-6.91%
Total num	ber of adults ineligible due to employment	1,019	896	827	23.22%
Nu	umber of TANF adults	218	216	197	10.66%
Nι	umber of Food Stamp adults	801	680	630	27.14%

IMPACT Caseloads



Prior to October 2003, IMPACT caseloads did not include Employed or Sanction clients. Beginning October 2003, ICES programming changes allowed the capturing of this data. April 2007 there was a change in the data collection procedure causing the employed numbers to be low for that month.



CHILD CARE Source: DFR Child Development, CCDF-Pi			t, CCDF-Prodnew	
	May 2008	April 2008	May 2007	Annual % Change
Total Subsidized Child Care Payments	\$12,925,557	\$12,522,714	\$11,506,934	12.33%
Number of CCDF Children	36,166	36,151	34,818	3.87%
Number of Licensed Child Care Homes	3,052	3,041	2,996	1.87%
Licensed Capacity of Child Care Homes	37,613	37,498	36,698	2.49%
Number of Licensed Child Care Centers	599	604	610	-1.80%
Licensed Capacity of Child Care Centers	60,949	61,422	61,662	-1.16%
Number of Registered Ministries (Capacity not regulated)	674	668	653	3.22%



May 2008

State of Indiana
Family and Social Services Administration

Monthly Management Report Definitions of Elements

TANF

The Temporary Assistance for Needy Families (TANF) Program provides cash payments to eligible families with children.

TANF Regular Number of Families

Total number of households or family units participating in TANF- Regular and TANF-I (Incapacitated Parent). It does not include TANF - UP (Unemployed Parent).

Recipient

A person receiving TANF benefits. There may be more than one recipient in a TANF case.

"Adult" recipient is a person 21 years or older or a person 18 or over with at least one child.

"Child" recipient is an unmarried person under 18 deprived of parental support and living with a specified relative.

Payments

Total cash assistance dollars paid to TANF recipients during the month.

Average payment per Case

Total TANF payments divided by the number of TANF cases receiving a grant. A "case" is a household or family unit participating in TANF- Regular and TANF-I (Incapacitated Parent). It does not include TANF - UP (Unemployed Parent).

Average payment per Recipient

Total TANF payments divided by the number of TANF recipients receiving a grant.

Cases with benefits reduced to zero

TANF families whose cash assistance has been reduced to zero due to income or penalty.

TANF UP (Unemployed Parent Program)

Number of Families

Total number of households or family units participating in TANF UP.

Recipient

A person receiving TANF benefits. There may be more than one recipient in a TANF case.

"Adult" recipient is a person 21 years or older or a person 18 or over with at least one child.

"Child" recipient is an unmarried person under 18 deprived of parental support and living with a specified relative.

Payments

Total cash assistance dollars paid to TANF recipients during the month.

Average payment per Case

Total TANF payments divided by the number of TANF cases receiving a grant. A "case" is a household or family unit participating in TANF UP.

Average payment per Recipient

Total TANF payments divided by the number of TANF recipients receiving a grant.

Cases with benefits reduced to zero

TANF families whose cash assistance has been reduced to zero due to income or penalty.



State of Indiana Family and Social Services Administration

Monthly Management Report Definitions of Elements

Food Stamps (FS)

Indiana's Food Stamp Program helps eligible low income families supplement their food purchasing dollars with food stamp coupons.

Total Stamps Issued

Dollar value of total food stamps issued during the month.

Total Households

The number of households participating in the FS program.

Total Persons

The number of persons participating in the FS program.

Average Stamps per Household

The total value of food stamps divided by the number of households.

Average Stamps per Person

The total value of food stamps divided by the total number of recipients.

Positive Error Rate

Dollars paid in error divided by total dollars.

Negative Error Rate

Number of erroneously closed or denied cases divided by total number of cases in sample.

Unregre ssed

Error rate reported by the state before the federal agency has accepted and finalized the results. This rate is subject to revision.

Employment and Training

IMPACT assists TANF/Food Stamp families to become self-sufficient by helping to provide education, training, and job opportunities and overcoming personal barriers to employment.

Total IMPACT Cases

The total number of active cases with IMPACT activities during the month.

IMPACT-TANF

The number of active TANF cases with IMPACT activities during the month.

IMPACT-Food Stamp

The number of active Food Stamp cases with IMPACT activities during the month.

Total Adults Employed

The total number of IMPACT adults employed during the month.

TANF Adults Employed

The total number of TANF-IMPACT participants that were reported employed during the month.

Food Stamp Adults Employed

The total number of FS-IMPACT participants that were reported employed during the month.

Total Adults ineligible due to employment

The total number of IMPACT adults cases closed during the month because of income from employment.



State of Indiana
Family and Social Services Administration

Monthly Management Report Definitions of Elements

Child Care

Indiana's child care program provides child caring services reimbursement to eligible families participating in IMPACT, transitioning out of the TANF program, or are low income families at risk of becoming eligible for TANF.

Total Subsidized Child Care Payments

The total value of Child Care Development Fund (CCDF) Child Care Voucher Payments and CCDF Child Care Contract Payments. **Licensed Capacity of Child Care Homes** The number and licensed capacity of licensed day care homes.

Licensed Capacity of Child Care Centers

The number and licensed capacity of licensed day care centers.

Registered Ministries

The number of registered ministries with child caring facilities. The capacity of registered ministries is not regulated.



State of Indiana
Family and Social Services Administration

Monthly Management Report Definitions of Elements

Data Source Systems

CCDF - Prodnew

State and contractor developed database collecting child care services data.

FSSA Data Warehouse

A data coordinating entity established to

prepare federal TANF reports.

ICES

Indiana Client Eligibility System is a federally certified online, integrated, eligibility system that supports the administration of TANF, Food Stamps, IMPACT, and Medicaid Eligibility.