

MONTHLY MANAGEMENT REPORT Division of Family Resources March 2008

March 2008

State of Indiana Mitchell E. Daniels, Jr. Governor

Family and Social Services Administration

> E. Mitchell Roob Jr. Secretary

Division of Family Resources

Zach Main Director

For question or to obtain a hard copy of this report contact: DFRReportsandStatistics@fssa.IN.gov





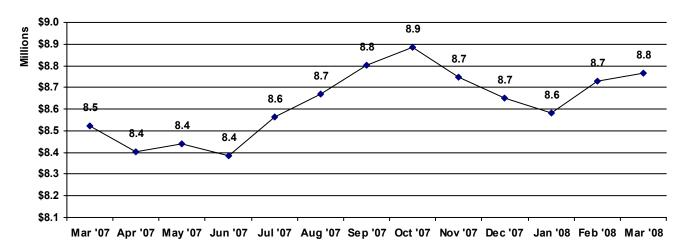
TEMPORARY ASSISTANCE FOR NEEDY FAMILIES (TANF)			Source: FSSA Reports	Statistics, ICES
TANF - REGULAR	March 2008	February 2008	March 2007	Annual Change
Number of families receiving TANF grants	37,218	37,526	39,166	-4.97%
Total number of grant recipients	98,288	99,288	104,869	-6.28%
Number of adult grant recipients	29,762	30,064	31,748	-6.26%
Number of child grant recipients	68,526	69,224	73,121	-6.28%
Total payments	\$7,737,326	\$7,776,727	\$8,002,703	-3.32%
Average payment per case	\$207.89	\$207.24	\$204.33	1.74%
Average payment per person	\$78.72	\$78.32	\$76.31	3.16%
Number of TANF cases with benefits reduced to zero	4,007	4,126	4,486	-10.68%
Number of TANF recipients with benefits reduced to zero	11,625	12,057	13,484	-13.79%
Number of adult recipients	3,851	3,982	4,431	-13.09%
Number of child recipients	7,774	8,075	9,053	-14.13%
TANF - UNEMPLOYED PARENT				
Number of families receiving TANF-UP grants	3,700	3,435	1,895	95.25%
Number of recipients receiving TANF-UP grants	14,979	13,973	8,135	84.13%
Number of adult grant recipients	6,704	6,263	3,788	76.98%
Number of child grant recipients	8,275	7,710	4,347	90.36%
Total payments	\$1,028,821	\$954,115	\$518,483	98.43%
Average payment per case	\$278.06	\$277.76	\$273.61	1.63%
Average payment per person	\$68.68	\$68.28	\$63.73	7.77%
Number of TANF-UP cases with benefits reduced to zero	417	380	324	28.70%
Number of TANF-UP recipients with benefits reduced to zero	1,737	1,596	1,447	20.04%
Number of adult recipients	805	734	648	24.23%
Number of child recipients	932	862	799	16.65%

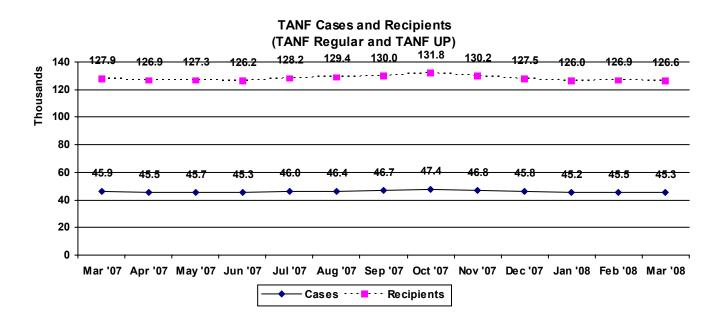


TEMPORARY ASSISTANCE FOR NEEDY FAMILIES (TANF)

Source: FSSA Reports Statistics, ICES









OD STAMPS			Source: FSSA Reports	s Statistics, ICES
	March 2008	February 2008	March 2007	Annual % Change
Total stamps issued	\$62,822,559	\$62,056,828	\$56,126,306	11.93%
Number of households receiving stamps	263,483	261,927	254,254	3.63%
Number of recipients	611,969	608,404	587,152	4.23%
Average stamps per household	\$238.43	\$236.92	\$220.75	8.01%
Average stamps per recipient	\$102.66	\$102.00	\$95.59	7.39%

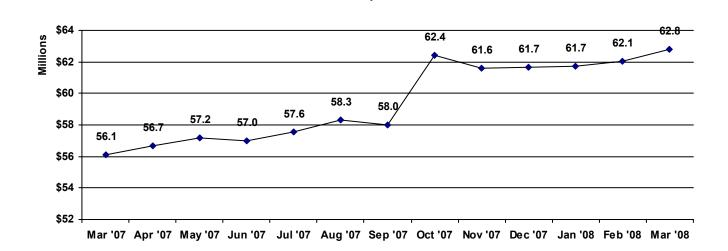
FOOD STAMPS ERROR RATES			Source: FSSA Reports	S_Statistics, ICES
	December 2007	November 2007	October 2007	Cumulative FFY 2007
FFY Cumulative Positive Error Rate	6.38%	6.12%	3.65%	6.84%
Monthly Positive Error Rate	6.98%	8.45%	3.65%	NA
FFY Cumulative Negative Error Rate	7.92%	6.29%	6.94%	5.78%
Monthly Negative Error Rate	11.86%	5.63%	6.94%	NA

Error Rate data is reported by the state before the federal agency has accepted and finalized the results. This rate is subject to revision. Monthly numbers are taken from the end of the month totals. Error status of cases may be changed by either State or Federal Review process, which would cause a change that might not be reflected in the previous monthly numbers.

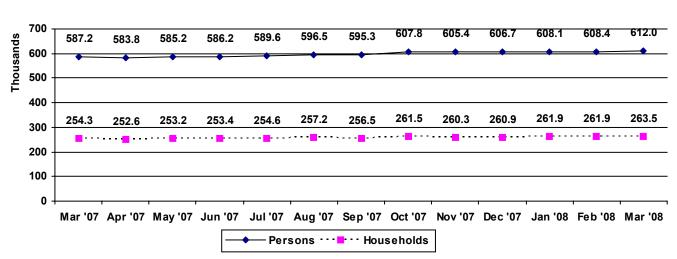


FOOD STAMPS

Source: FSSA Reports Statistics, ICES



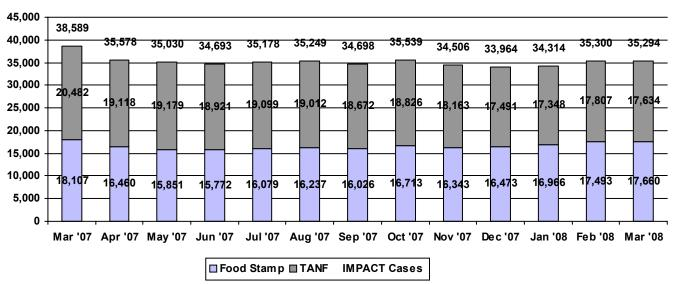
Food Stamps Issued



Food Stamps Households and Recipients



IMPACT	Source: FSSA Report	ts Statistics; FSSA Da	ata Warehouse Projec	t (Employed data)
	March 2008	February 2008	March 2007	Annual % Change
Number of IMPACT cases (See IMPACT note)	35,294	35,300	38,589	-8.54%
Number of TANF IMPACT Cases	17,634	17,807	20,482	-13.90%
Number of Food Stamp Cases	17,660	17,493	18,107	-2.47%
Total number of adults employed	3,348	3,005	3,596	-6.90%
Number of TANF IMPACT adults employed	1,396	1,237	1,541	-9.41%
Number of Food Stamp adults employed	1,952	1,768	2,055	-5.01%
Total number of adults ineligible due to employment	832	791	766	8.62%
Number of TANF adults	168	203	208	-19.23%
Number of Food Stamp adults	664	588	558	19.00%



IMPACT Caseloads

Prior to October 2003, IMPACT caseloads did not include Employed or Sanction clients. Beginning October 2003, ICES programming changes allowed the capturing of thi data. April 2007 there was a change in the data collection procedure causing the employed numbers to be low for that month.



LD CARE	Source: DFR Child Development, CCDF-Prodney			
	March 2008	February 2008	March 2007	Annual % Change
Total Subsidized Child Care Payments	\$18,264,046	\$12,184,239	\$11,017,824	65.77%
Number of CCDF Children	36,338	35,725	33,952	7.03%
Number of Licensed Child Care Homes	3,035	3,048	2,975	2.02%
Licensed Capacity of Child Care Homes	37,323	37,445	36,396	2.55%
Number of Licensed Child Care Centers	604	604	609	-0.82%
Licensed Capacity of Child Care Centers	61,495	61,500	61,411	0.14%
Number of Registered Ministries (Capacity not regulated)	664	662	636	4.40%



March 2008

State of Indiana Family and Social Services Administration

Monthly Management Report Definitions of Elements

TANF

The Temporary Assistance for Needy Families (TANF) Program provides cash payments to eligible families with children.

TANF Regular

Number of Families

Total number of households or family units participating in TANF- Regular and TANF-I (Incapacitated Parent). It does not include TANF - UP (Unemployed Parent).

Recipient

A person receiving TANF benefits. There may be more than one recipient in a TANF case.

"Adult" recipient is a person 21 years or older or a person 18 or over with at least one child.

"Child" recipient is an unmarried person under 18 deprived of parental support and living with a specified relative.

Payments

Total cash assistance dollars paid to TANF recipients during the month.

Average payment per Case

Total TANF payments divided by the number of TANF cases receiving a grant. A "case" is a household or family unit participating in TANF- Regular and TANF-I (Incapacitated Parent). It does not include TANF - UP (Unemployed Parent).

Average payment per Recipient

Total TANF payments divided by the number of TANF recipients receiving a grant.

Cases with benefits reduced to zero

TANF families whose cash assistance has been reduced to zero due to income or penalty.

TANF UP (Unemployed Parent Program)

Number of Families

Total number of households or family units participating in TANF UP.

Recipient

A person receiving TANF benefits. There may be more than one recipient in a TANF case.

"Adult" recipient is a person 21 years or older or a person 18 or over with at least one child.

"Child" recipient is an unmarried person under 18 deprived of parental support and living with a specified relative.

Payments

Total cash assistance dollars paid to TANF recipients during the month.

Average payment per Case

Total TANF payments divided by the number of TANF cases receiving a grant. A "case" is a household or family unit participating in TANF UP.

Average payment per Recipient

Total TANF payments divided by the number of TANF recipients receiving a grant.

Cases with benefits reduced to zero

TANF families whose cash assistance has been reduced to zero due to income or penalty.



State of Indiana Family and Social Services Administration

Monthly Management Report Definitions of Elements

Food Stamps (FS)

Indiana's Food Stamp Program helps eligible low income families supplement their food purchasing dollars with food stamp coupons.

Total Stamps Issued

Dollar value of total food stamps issued during the month.

Total Households

The number of households participating in the FS program.

Total Persons

The number of persons participating in the FS program.

Average Stamps per Household

The total value of food stamps divided by the number of households.

Average Stamps per Person

The total value of food stamps divided by the total number of recipients.

Positive Error Rate

Dollars paid in error divided by total dollars. **Negative Error Rate**

Number of erroneously closed or denied cases divided by total number of cases in sample.

Unregre ssed

Error rate reported by the state before the federal agency has accepted and finalized the results. This rate is subject to revision.

Employment and Training

IMPACT assists TANF/Food Stamp families to become self-sufficient by helping to provide education, training, and job opportunities and overcoming personal barriers to employment.

Total IMPACT Cases

The total number of active cases with IMPACT activities during the month. **IMPACT-TANF**

The number of active TANF cases with IMPACT activities during the month.

IMPACT-Food Stamp

The number of active Food Stamp cases with IMPACT activities during the month.

Total Adults Employed The total number of IMPACT adults employed during the month.

TANF Adults Employed

The total number of TANF-IMPACT participants that were reported employed during the month.

Food Stamp Adults Employed

The total number of FS-IMPACT participants that were reported employed during the month.

Total Adults ineligible due to employment

The total number of IMPACT adults cases closed during the month because of income from employment.



State of Indiana Family and Social Services Administration

Monthly Management Report Definitions of Elements

Child Care

Indiana's child care program provides child caring services reimbursement to eligible families participating in IMPACT, transitioning out of the TANF program, or are low income families at risk of becoming eligible for TANF.

Total Subsidized Child Care Payments

The total value of Child Care Development Fund (CCDF) Child Care Voucher Payments and CCDF Child Care Contract Payments. **Licensed Capacity of Child Care Homes** The number and licensed capacity of licensed day care homes. **Licensed Capacity of Child Care Centers** The number and licensed capacity of licensed day care centers.

Registered Ministries

The number of registered ministries with child caring facilities. The capacity of registered ministries is not regulated.



State of Indiana Family and Social Services Administration

Monthly Management Report Definitions of Elements

Data Source Systems

CCDF – Prodnew

State and contractor developed database collecting child care services data. **FSSA Data Warehouse** A data coordinating entity established to

prepare federal TANF reports. **ICES**

Indiana Client Eligibility System is a federally certified online, integrated, eligibility system that supports the administration of TANF, Food Stamps, IMPACT, and Medicaid Eligibility.