

### **MONTHLY MANAGEMENT REPORT**

Division of Family Resources
<a href="November 2006">November 2006</a>

### November 2006

State of Indiana Mitchell E. Daniels, Jr. Governor

Family and Social Services Administration

E. Mitchell Roob Jr. Secretary

**Division of Family Resources** 

Zach Main Director

For question or to obtain a hard copy of this report contact: DMRA@fssa.state.in.us





TEMPORARY ASSISTANCE FOR NEEDY FAMILIES (TANF)			Source: FSSA Reports _Statistics, ICES		
	N 0000	0-1-10000	N 0007	Annual Change	

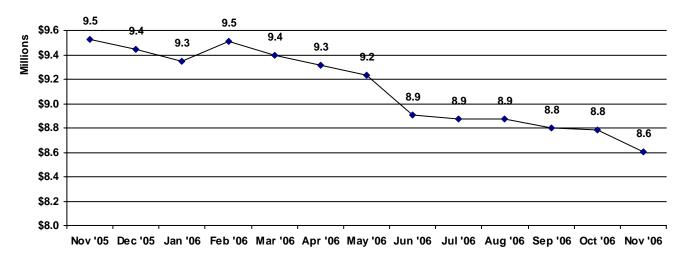
TANF - REGULAR	November 2006	October 2006	November 2005	Annual Change
Number of families receiving TANF grants	39,974	40,685	43,308	-7.70%
Total number of grant recipients	107,021	109,317	117,052	-8.57%
Number of adult grant recipients	32,373	33,088	35,562	-8.97%
Number of child grant recipients	74,648	76,229	81,490	-8.40%
Total payments	\$8,140,055	\$8,307,047	\$8,975,129	-9.30%
Average payment per case	\$203.63	\$204.18	\$207.24	-1.74%
Average payment per person	\$76.06	\$75.99	\$76.68	-0.80%
Number of TANF cases with benefits reduced to zero	4,907	4,864	4,955	-0.97%
Number of TANF recipients with benefits reduced to zero	14,584	14,411	14,703	-0.81%
Number of adult recipients	4,834	4,774	4,884	-1.02%
Number of child recipients	9,750	9,637	9,819	-0.70%
TANF - UNEMPLOYED PARENT				
Number of families receiving TANF-UP grants	1,739	1,780	2,038	-14.67%
Number of recipients receiving TANF-UP grants	7,610	7,757	8,924	-14.72%
Number of adult grant recipients	3,475	3,557	4,072	-14.66%
Number of child grant recipients	4,135	4,200	4,852	-14.78%
Total payments	\$462,010	\$473,129	\$550,835	-16.13%
Average payment per case	\$265.68	\$265.80	\$270.28	-1.70%
Average payment per person	\$60.71	\$60.99	\$61.73	-1.64%
Number of TANF-UP cases with benefits reduced to zero	371	350	340	9.12%
Number of TANF-UP recipients with benefits reduced to zero	1,631	1,583	1,514	7.73%
Number of adult recipients	739	700	680	8.68%
Number of child recipients	892	883	834	6.95%



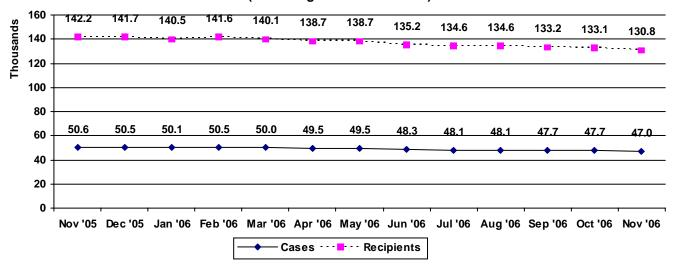
**TEMPORARY ASSISTANCE FOR NEEDY FAMILIES (TANF)** 

Source: FSSA Reports \_Statistics, ICES

#### TANF Regular And TANF UP Cash Assistance



### TANF Cases and Recipients (TANF Regular and TANF UP)





FOOD STAMPS Source: FSSA Reports _Statistics, ICE				_Statistics, ICES
	November 2006	October 2006	November 2005	Annual % Change
Total stamps issued	\$55,377,981	\$55,858,728	\$54,498,648	1.61%
Number of households receiving stamps	251,533	252,238	247,332	1.70%
Number of recipients	581,657	582,652	570,242	2.00%
Average stamps per household	\$220.16	\$221.45	\$220.35	-0.08%
Average stamps per recipient	\$95.21	\$95.87	\$95.57	-0.38%

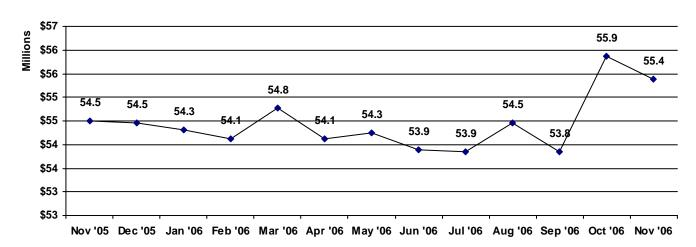
OOD STAMPS ERROR RATES		•	Source: FSSA Reports	Statistics, ICES
	August 2006	July 2006	June 2006	Cumulative FFY 2005
FFY Cumulative Positive Error Rate	6.77%	6.78%	6.66%	6.44%
Monthly Positive Error Rate	6.77%	7.93%	8.40%	NA
FFY Cumulative Negative Error Rate	5.74%	5.52%	5.64%	4.17%
Monthly Negative Error Rate	7.69%	4.48%	2.27%	NA

Error Rate data is reported by the state before the federal agency has accepted and finalized the results. This rate is subject to revision. Monthly numbers are taken from the end of the month totals. Error status of cases may be changed by either State or Federal Review process, which would cause a change that might not be reflected in the previous monthly numbers.

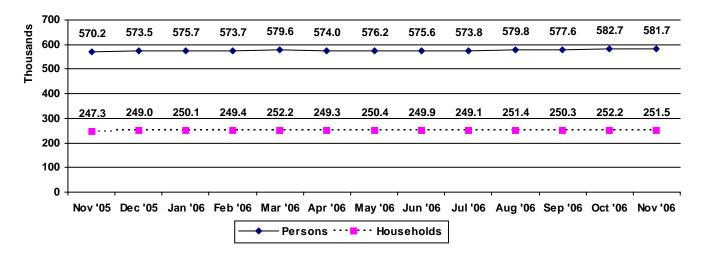


FOOD STAMPS Source: FSSA Reports \_Statistics, ICES

#### Food Stamps Issued



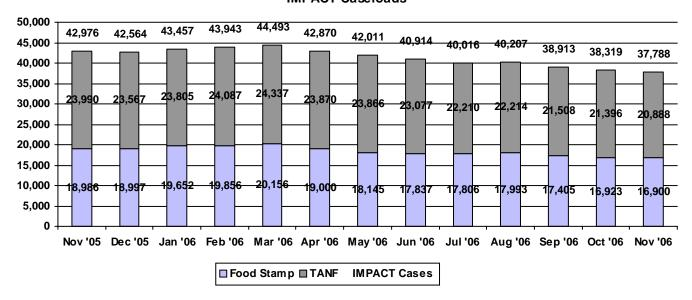
#### Food Stamps Households and Recipients





MPACT	Source: FSSA Reports	s _Statistics; FSSA Da	ta Warehouse Project	(Employed data)
	November 2006	October 2006	November 2005	Annual % Change
Number of IMPACT cases (See IMPACT note)	37,788	38,319	42,976	-12.07%
Number of TANF IMPACT Cases	20,888	21,396	23,990	-12.93%
Number of Food Stamp Cases	16,900	16,923	18,986	-10.99%
Total number of adults employed	3,362	3,782	3,309	1.60%
Number of TANF IMPACT adults employed	1,582	1,786	1,606	-1.49%
Number of Food Stamp adults employed	1,780	1,996	1,703	4.52%
Total number of adults ineligible due to employment	1,148	1,072	1,037	10.70%
Number of TANF adults	294	283	310	-5.16%
Number of Food Stamp adults	854	789	727	17.47%

#### **IMPACT Caseloads**



Prior to October 2003, IMPACT caseloads did not include Employed or Sanction clients. Beginning October 2003, ICES programming changes allowed the capturing of this data.



HILD CARE Source: DFR Child Development, CCDF-Prodr				, CCDF-Prodnew
	November 2006	October 2006	November 2005	Annual % Change
Total Subsidized Child Care Payments	\$11,321,063	\$16,678,724	\$9,585,519	18.11%
Number of CCDF Children	34,345	36,280	30,030	14.37%
Number of Licensed Child Care Homes	2,952	2,937	2,970	-0.61%
Licensed Capacity of Child Care Homes	36,149	35,911	36,038	0.31%
Number of Licensed Child Care Centers	606	605	600	1.00%
Licensed Capacity of Child Care Centers	61,020	61,003	60,589	0.71%
Number of Registered Ministries (Capacity not regulated)	636	639	664	-4.22%



#### November 2006

State of Indiana Family and Social Services Administration

#### Monthly Management Report Definitions of Elements

#### **TANF**

The Temporary Assistance for Needy Families (TANF) Program provides cash payments to eligible families with children.

#### TANF Regular Number of Families

Total number of households or family units participating in TANF- Regular and TANF-I (Incapacitated Parent). It does not include TANF - UP (Unemployed Parent).

#### Recipient

A person receiving TANF benefits. There may be more than one recipient in a TANF case.

"Adult" recipient is a person 21 years or older or a person 18 or over with at least one child.

"Child" recipient is an unmarried person under 18 deprived of parental support and living with a specified relative.

#### **Payments**

Total cash assistance dollars paid to TANF recipients during the month.

#### Average payment per Case

Total TANF payments divided by the number of TANF cases receiving a grant. A "case" is a household or family unit participating in TANF- Regular and TANF-I (Incapacitated Parent). It does not include TANF - UP (Unemployed Parent).

#### Average payment per Recipient

Total TANF payments divided by the number of TANF recipients receiving a grant.

#### Cases with benefits reduced to zero

TANF families whose cash assistance has been reduced to zero due to income or penalty.

#### **TANF UP (Unemployed Parent Program)**

#### **Number of Families**

Total number of households or family units participating in TANF UP.

#### Recipient

A person receiving TANF benefits. There may be more than one recipient in a TANF case.

"Adult" recipient is a person 21 years or older or a person 18 or over with at least one child.

"Child" recipient is an unmarried person under 18 deprived of parental support and living with a specified relative.

#### **Payments**

Total cash assistance dollars paid to TANF recipients during the month.

#### Average payment per Case

Total TANF payments divided by the number of TANF cases receiving a grant. A "case" is a household or family unit participating in TANF UP.

#### Average payment per Recipient

Total TANF payments divided by the number of TANF recipients receiving a grant.

#### Cases with benefits reduced to zero

TANF families whose cash assistance has been reduced to zero due to income or penalty.



State of Indiana
Family and Social Services Administration

#### Monthly Management Report Definitions of Elements

#### Food Stamps (FS)

Indiana's Food Stamp Program helps eligible low income families supplement their food purchasing dollars with food stamp coupons.

#### **Total Stamps Issued**

Dollar value of total food stamps issued during the month.

#### Total Households

The number of households participating in the FS program.

#### **Total Persons**

The number of persons participating in the FS program.

#### Average Stamps per Household

The total value of food stamps divided by the number of households.

#### Average Stamps per Person

The total value of food stamps divided by the total number of recipients.

#### Positive Error Rate

Dollars paid in error divided by total dollars.

#### **Negative Error Rate**

Number of erroneously closed or denied cases divided by total number of cases in sample.

#### Unregre ssed

Error rate reported by the state before the federal agency has accepted and finalized the results. This rate is subject to revision.

#### **Employment and Training**

IMPACT assists TANF/Food Stamp families to become self-sufficient by helping to provide education, training, and job opportunities and overcoming personal barriers to employment.

#### Total IMPACT Cases

The total number of active cases with IMPACT activities during the month.

#### **IMPACT-TANF**

The number of active TANF cases with IMPACT activities during the month.

#### **IMPACT-Food Stamp**

The number of active Food Stamp cases with IMPACT activities during the month.

#### **Total Adults Employed**

The total number of IMPACT adults employed during the month.

#### **TANF Adults Employed**

The total number of TANF-IMPACT participants that were reported employed during the month.

#### Food Stamp Adults Employed

The total number of FS-IMPACT participants that were reported employed during the month.

### Total Adults ineligible due to employment

The total number of IMPACT adults cases closed during the month because of income from employment.



State of Indiana Family and Social Services Administration

### Monthly Management Report Definitions of Elements

#### **Child Care**

Indiana's child care program provides child caring services reimbursement to eligible families participating in IMPACT, transitioning out of the TANF program, or are low income families at risk of becoming eligible for TANF.

#### **Total Subsidized Child Care Payments**

The total value of Child Care Development Fund (CCDF) Child Care Voucher Payments and CCDF Child Care Contract Payments. **Licensed Capacity of Child Care Homes** The number and licensed capacity of licensed day care homes.

#### **Licensed Capacity of Child Care Centers**

The number and licensed capacity of licensed day care centers.

#### **Registered Ministries**

The number of registered ministries with child caring facilities. The capacity of registered ministries is not regulated.



State of Indiana Family and Social Services Administration

### Monthly Management Report Definitions of Elements

#### **Data Source Systems**

**CCDF - Prodnew** 

State and contractor developed database collecting child care services data.

**FSSA Data Warehouse** 

A data coordinating entity established to

prepare federal TANF reports.

**ICES** 

Indiana Client Eligibility System is a federally certified online, integrated, eligibility system that supports the administration of TANF, Food Stamps, IMPACT, and Medicaid Eligibility.