

MONTHLY MANAGEMENT REPORT Division of Family Resources October 2009

October 2009

State of Indiana Mitchell E. Daniels, Jr. Governor

Family and Social Services Administration

> Anne Murphy Secretary

Division of Family Resources

Cathy Boggs Director

For question or to obtain a hard copy of this report contact: DFRReportsandStatistics@fssa.IN.gov





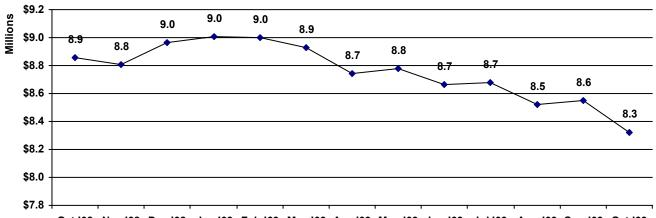
TEMPORARY ASSISTANCE FOR NEEDY FAMILIES (TANF)		\$	Source: FSSA Reports	S_Statistics, ICES
TANF - REGULAR	October 2009	September 2009	October 2008	Annual Change
Number of families receiving TANF grants	33,006	33,348	36,592	-9.80%
Total number of grant recipients	85,130	86,385	96,351	-11.65%
Number of adult grant recipients	25,528	25,978	29,208	-12.60%
Number of child grant recipients	59,602	60,407	67,143	-11.23%
Total payments	\$6,985,156	\$7,152,453	\$7,661,187	-8.82%
Average payment per case	\$211.63	\$214.48	\$209.37	1.08%
Average payment per person	\$82.05	\$82.80	\$79.51	3.19%
Number of TANF cases with benefits reduced to zero	2,878	2,714	3,729	-22.82%
Number of TANF recipients with benefits reduced to zero	8,126	7,660	10,703	-24.08%
Number of adult recipients	2,697	2,543	3,550	-24.03%
Number of child recipients	5,429	5,117	7,153	-24.10%
TANF - UNEMPLOYED PARENT				
Number of families receiving TANF-UP grants	4,800	4,952	4,263	12.60%
Number of recipients receiving TANF-UP grants	19,296	19,878	17,221	12.05%
Number of adult grant recipients	8,742	9,057	7,697	13.58%
Number of child grant recipients	10,554	10,821	9,524	10.81%
Total payments	\$1,335,677	\$1,397,780	\$1,195,504	11.73%
Average payment per case	\$278.27	\$282.27	\$280.44	-0.77%
Average payment per person	\$69.22	\$70.32	\$69.42	-0.29%
Number of TANF-UP cases with benefits reduced to zero	533	454	467	14.13%
Number of TANF-UP recipients with benefits reduced to zero	2,213	1,867	1,941	14.01%
Number of adult recipients	1,027	866	889	15.52%
Number of child recipients	1,186	1,001	1,052	12.74%



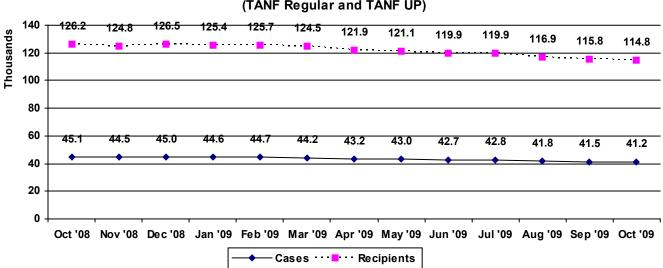
TEMPORARY ASSISTANCE FOR NEEDY FAMILIES (TANF)

Source: FSSA Reports Statistics, ICES





Oct '08 Nov '08 Dec '08 Jan '09 Feb '09 Mar '09 Apr '09 May '09 Jun '09 Jul '09 Aug '09 Sep '09 Oct '09




TANF Cases and Recipients (TANF Regular and TANF UP)



DD STAMPS		;	Source: FSSA Reports	s Statistics, ICES
	October 2009	September 2009	October 2008	Annual % Change
Total stamps issued	\$103,480,403	\$102,297,689	\$90,725,379	14.06%
Number of households receiving stamps	329,544	322,539	312,104	5.59%
Number of recipients	774,776	757,360	740,347	4.65%
Average stamps per household	\$314.01	\$317.16	\$290.69	8.02%
Average stamps per recipient	\$133.56	\$135.07	\$122.54	8.99%

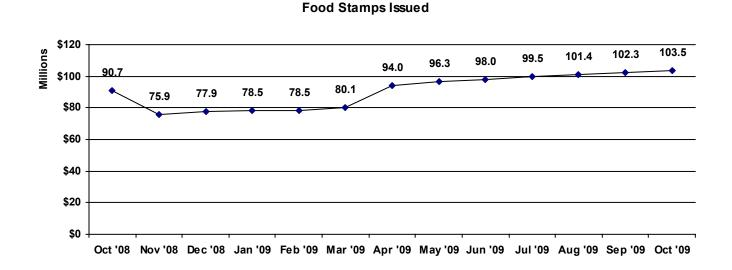
FOOD STAMPS ERROR RATES			Source: FSSA Reports	s_Statistics, ICES
	July 2009	June 2009	May 2009	Cumulative FFY 2008
FFY Cumulative Positive Error Rate	8.21%	9.23%	9.40%	7.24%
Monthly Positive Error Rate	0.75%	8.25%	6.55%	NA
FFY Cumulative Negative Error Rate	15.10%	14.57%	14.54%	12.18%
Monthly Negative Error Rate	19.51%	14.81%	14.47%	NA

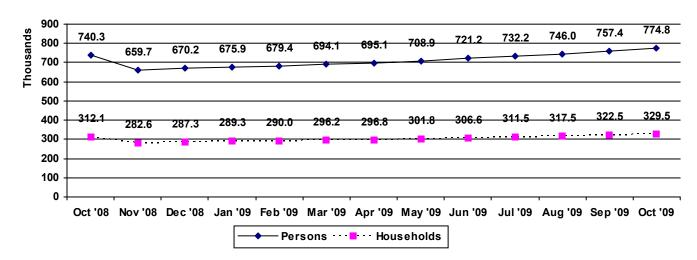
Error Rate data is reported by the state before the federal agency has accepted and finalized the results. This rate is subject to revision. Monthly numbers are taken from the end of the month totals. Error status of cases may be changed by either State or Federal Review process, which would cause a change that might not be reflected in the previous monthly numbers.



FOOD STAMPS

Source: FSSA Reports Statistics, ICES

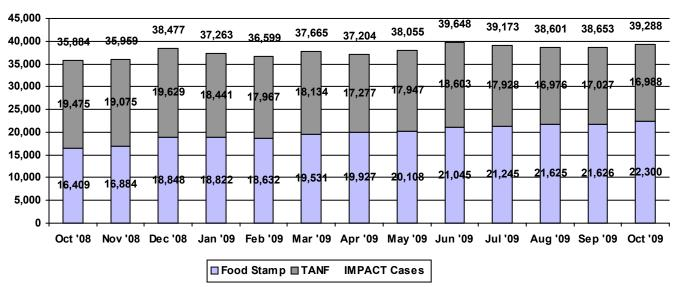




Food Stamps Households and Recipients



IMPACT	Source: FSSA Reports Statistics; FSSA Data Warehouse Project (Employed data)			
	October 2009	September 2009	October 2008	Annual % Change
Number of IMPACT cases (See IMPACT note)	39,288	38,653	35,884	9.49%
Number of TANF IMPACT Cases	16,988	17,027	19,475	-12.77%
Number of Food Stamp Cases	22,300	21,626	16,409	35.90%
Total number of adults employed	3,416	3,384	3,585	-4.71%
Number of TANF IMPACT adults employed	1,277	1,307	1,590	-19.69%
Number of Food Stamp adults employed	2,139	2,077	1,995	7.22%
Total number of adults ineligible due to employment	963	783	964	-0.10%
Number of TANF adults	141	117	201	-29.85%
Number of Food Stamp adults	822	666	763	7.73%



IMPACT Caseloads

Prior to October 2003, IMPACT caseloads did not include Employed or Sanction clients. Beginning October 2003, ICES programming changes allowed the capturing of this data. April 2007 there was a change in the data collection procedure causing the employed numbers to be low for that month.



ILD CARE	Source: DFR Child Development, CCDF-Prodner			
	October 2009	September 2009	October 2008	Annual % Change
Total Subsidized Child Care Payments	\$12,350,541	\$12,217,602	\$12,288,039	0.51%
Number of CCDF Children	35,140	35,020	35,225	-0.24%
Number of Licensed Child Care Homes	3,057	3,058	3,071	-0.46%
Licensed Capacity of Child Care Homes	38,038	38,034	37,928	0.29%
Number of Licensed Child Care Centers	586	591	607	-3.46%
Licensed Capacity of Child Care Centers	62,225	62,511	62,684	-0.73%
Number of Registered Ministries (Capacity not regulated)	709	708	707	0.28%



October 2009

State of Indiana Family and Social Services Administration

Monthly Management Report Definitions of Elements

TANF

The Temporary Assistance for Needy Families (TANF) Program provides cash payments to eligible families with children.

TANF Regular

Number of Families

Total number of households or family units participating in TANF- Regular and TANF-I (Incapacitated Parent). It does not include TANF - UP (Unemployed Parent).

Recipient

A person receiving TANF benefits. There may be more than one recipient in a TANF case.

"Adult" recipient is a person 21 years or older or a person 18 or over with at least one child.

"Child" recipient is an unmarried person under 18 deprived of parental support and living with a specified relative.

Payments

Total cash assistance dollars paid to TANF recipients during the month.

Average payment per Case

Total TANF payments divided by the number of TANF cases receiving a grant. A "case" is a household or family unit participating in TANF- Regular and TANF-I (Incapacitated Parent). It does not include TANF - UP (Unemployed Parent).

Average payment per Recipient

Total TANF payments divided by the number of TANF recipients receiving a grant.

Cases with benefits reduced to zero

TANF families whose cash assistance has been reduced to zero due to income or penalty.

TANF UP (Unemployed Parent Program)

Number of Families

Total number of households or family units participating in TANF UP.

Recipient

A person receiving TANF benefits. There may be more than one recipient in a TANF case.

"Adult" recipient is a person 21 years or older or a person 18 or over with at least one child.

"Child" recipient is an unmarried person under 18 deprived of parental support and living with a specified relative.

Payments

Total cash assistance dollars paid to TANF recipients during the month.

Average payment per Case

Total TANF payments divided by the number of TANF cases receiving a grant. A "case" is a household or family unit participating in TANF UP.

Average payment per Recipient

Total TANF payments divided by the number of TANF recipients receiving a grant.

Cases with benefits reduced to zero

TANF families whose cash assistance has been reduced to zero due to income or penalty.



State of Indiana Family and Social Services Administration

Monthly Management Report Definitions of Elements

Food Stamps (FS)

Indiana's Food Stamp Program helps eligible low income families supplement their food purchasing dollars with food stamp coupons.

Total Stamps Issued

Dollar value of total food stamps issued during the month.

Total Households

The number of households participating in the FS program.

Total Persons

The number of persons participating in the FS program.

Average Stamps per Household

The total value of food stamps divided by the number of households.

Average Stamps per Person

The total value of food stamps divided by the total number of recipients.

Positive Error Rate

Dollars paid in error divided by total dollars. **Negative Error Rate**

Number of erroneously closed or denied cases divided by total number of cases in sample.

Unregre ssed

Error rate reported by the state before the federal agency has accepted and finalized the results. This rate is subject to revision.

Employment and Training

IMPACT assists TANF/Food Stamp families to become self-sufficient by helping to provide education, training, and job opportunities and overcoming personal barriers to employment.

Total IMPACT Cases

The total number of active cases with IMPACT activities during the month. **IMPACT-TANF**

The number of active TANF cases with IMPACT activities during the month.

IMPACT-Food Stamp

The number of active Food Stamp cases with IMPACT activities during the month.

Total Adults Employed The total number of IMPACT adults employed during the month.

TANF Adults Employed

The total number of TANF-IMPACT participants that were reported employed during the month.

Food Stamp Adults Employed

The total number of FS-IMPACT participants that were reported employed during the month.

Total Adults ineligible due to employment

The total number of IMPACT adults cases closed during the month because of income from employment.



State of Indiana Family and Social Services Administration

Monthly Management Report Definitions of Elements

Child Care

Indiana's child care program provides child caring services reimbursement to eligible families participating in IMPACT, transitioning out of the TANF program, or are low income families at risk of becoming eligible for TANF.

Total Subsidized Child Care Payments

The total value of Child Care Development Fund (CCDF) Child Care Voucher Payments and CCDF Child Care Contract Payments. **Licensed Capacity of Child Care Homes** The number and licensed capacity of licensed day care homes. **Licensed Capacity of Child Care Centers** The number and licensed capacity of licensed day care centers.

Registered Ministries

The number of registered ministries with child caring facilities. The capacity of registered ministries is not regulated.



State of Indiana Family and Social Services Administration

Monthly Management Report Definitions of Elements

Data Source Systems

CCDF – Prodnew

State and contractor developed database collecting child care services data. **FSSA Data Warehouse** A data coordinating entity established to

prepare federal TANF reports. **ICES**

Indiana Client Eligibility System is a federally certified online, integrated, eligibility system that supports the administration of TANF, Food Stamps, IMPACT, and Medicaid Eligibility.