

### **MONTHLY MANAGEMENT REPORT**

Division of Family Resources September 2009

# September 2009

**State of Indiana**Mitchell E. Daniels, Jr.
Governor

Family and Social Services Administration

Anne Murphy Secretary **Division of Family Resources** 

Cathy Boggs Director

For question or to obtain a hard copy of this report contact: DFRReportsandStatistics@fssa.IN.gov





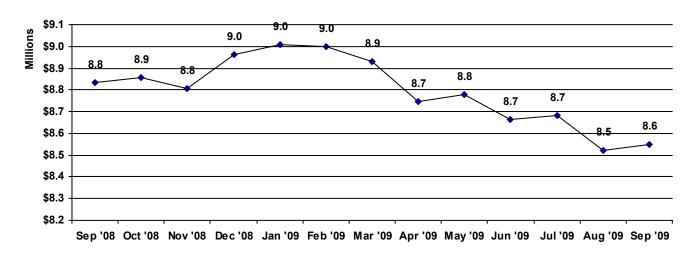
TEMPORARY ASSISTANCE FOR NEEDY FAMILIES (TANF)  Source: FSSA Reports _Statistics,			S_Statistics, ICES	
TANF - REGULAR	September 2009	August 2009	September 2008	Annual Change
Number of families receiving TANF grants	33,348	33,629	36,866	-9.54%
Total number of grant recipients	86,385	87,378	97,347	-11.26%
Number of adult grant recipients	25,978	26,304	29,482	-11.89%
Number of child grant recipients	60,407	61,074	67,865	-10.99%
Total payments	\$7,152,453	\$7,142,807	\$7,650,610	-6.51%
Average payment per case	\$214.48	\$212.40	\$207.52	3.35%
Average payment per person	\$82.80	\$81.75	\$78.59	5.35%
Number of TANF cases with benefits reduced to zero	2,714	2,765	3,787	-28.33%
Number of TANF recipients with benefits reduced to zero	7,660	7,809	10,847	-29.38%
Number of adult recipients	2,543	2,590	3,609	-29.54%
Number of child recipients	5,117	5,219	7,238	-29.30%
TANF - UNEMPLOYED PARENT				
Number of families receiving TANF-UP grants	4,952	4,899	4,279	15.73%
Number of recipients receiving TANF-UP grants	19,878	19,719	17,326	14.73%
Number of adult grant recipients	9,057	8,975	7,738	17.05%
Number of child grant recipients	10,821	10,744	9,588	12.86%
Total payments	\$1,397,780	\$1,378,311	\$1,181,138	18.34%
Average payment per case	\$282.27	\$281.35	\$276.03	2.26%
Average payment per person	\$70.32	\$69.90	\$68.17	3.15%
Number of TANF-UP cases with benefits reduced to zero	454	486	517	-12.19%
Number of TANF-UP recipients with benefits reduced to zero	1,867	1,992	2,145	-12.96%
Number of adult recipients	866	925	995	-12.96%
Number of child recipients	1,001	1,067	1,150	-12.96%



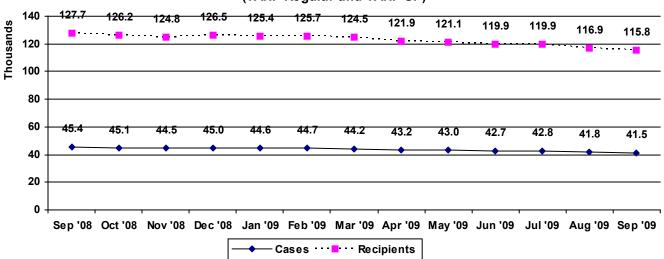
**TEMPORARY ASSISTANCE FOR NEEDY FAMILIES (TANF)** 

Source: FSSA Reports Statistics, ICES

### TANF Regular And TANF UP Cash Assistance



### TANF Cases and Recipients (TANF Regular and TANF UP)





FOOD STAMPS			Source: FSSA Reports	Statistics, ICES
	September 2009	August 2009	September 2008	Annual % Change
Total stamps issued	\$102,297,689	\$101,364,920	\$73,790,762	38.63%
Number of households receiving stamps	322,539	317,502	286,726	12.49%
Number of recipients	757,360	745,955	672,551	12.61%
Average stamps per household	\$317.16	\$319.26	\$257.36	23.24%
Average stamps per recipient	\$135.07	\$135.89	\$109.72	23.11%

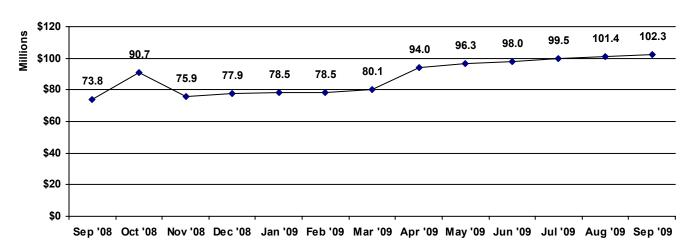
FOOD STAMPS ERROR RATES		;	Source: FSSA Reports	s ₋Statistics, ICES
	June 2009	May 2009	April 2009	Cumulative FFY 2008
FFY Cumulative Positive Error Rate	9.23%	9.40%	9.88%	7.24%
Monthly Positive Error Rate	8.25%	6.55%	12.86%	NA
FFY Cumulative Negative Error Rate	14.57%	14.54%	14.58%	12.18%
Monthly Negative Error Rate	14.81%	14.47%	4.71%	NA

Error Rate data is reported by the state before the federal agency has accepted and finalized the results. This rate is subject to revision. Monthly numbers are taken from the end of the month totals. Error status of cases may be changed by either State or Federal Review process, which would cause a change that might not be reflected in the previous monthly numbers.

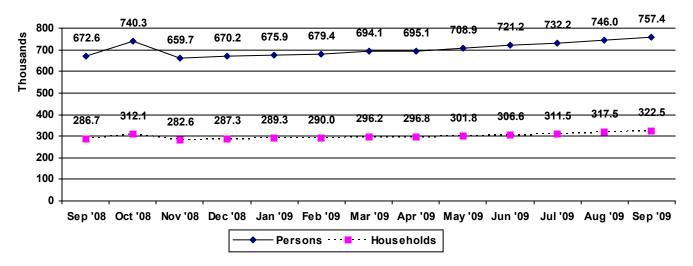


FOOD STAMPS Source: FSSA Reports Statistics, ICES

### Food Stamps Issued



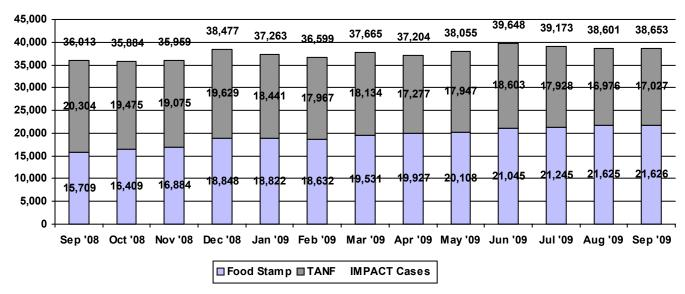
### Food Stamps Households and Recipients





MPACT	Source: FSSA Report	ts Statistics; FSSA D	ata Warehouse Projec	t (Employed data)
	September 2009	August 2009	September 2008	Annual % Change
Number of IMPACT cases (See IMPACT note)	38,653	38,601	36,013	7.33%
Number of TANF IMPACT Cases	17,027	16,976	20,304	-16.14%
Number of Food Stamp Cases	21,626	21,625	15,709	37.67%
Total number of adults employed	3,384	3,335	1,310	158.32%
Number of TANF IMPACT adults employed	1,307	1,240	518	152.32%
Number of Food Stamp adults employed	2,077	2,095	792	162.25%
Total number of adults ineligible due to employment	783	627	868	-9.79%
Number of TANF adults	117	99	164	-28.66%
Number of Food Stamp adults	666	528	704	-5.40%

#### **IMPACT Caseloads**



Prior to October 2003, IMPACT caseloads did not include Employed or Sanction clients. Beginning October 2003, ICES programming changes allowed the capturing of thi data. April 2007 there was a change in the data collection procedure causing the employed numbers to be low for that month.



CHILD CARE		Source: D	FR Child Developmen	t, CCDF-Prodnew
	September 2009	August 2009	September 2008	Annual % Change
Total Subsidized Child Care Payments	\$12,217,602	\$13,925,462	\$11,634,967	5.01%
Number of CCDF Children	35,020	36,466	34,895	0.36%
Number of Licensed Child Care Homes	3,058	3,052	3,071	-0.42%
Licensed Capacity of Child Care Homes	38,034	37,754	37,842	0.51%
Number of Licensed Child Care Centers	591	590	607	-2.64%
Licensed Capacity of Child Care Centers	62,511	62,391	62,404	0.17%
Number of Registered Ministries (Capacity not regulated)	708	706	698	1.43%



### September 2009

State of Indiana Family and Social Services Administration

### Monthly Management Report Definitions of Elements

### **TANF**

The Temporary Assistance for Needy Families (TANF) Program provides cash payments to eligible families with children.

### TANF Regular Number of Families

Total number of households or family units participating in TANF- Regular and TANF-I (Incapacitated Parent). It does not include TANF - UP (Unemployed Parent).

### Recipient

A person receiving TANF benefits. There may be more than one recipient in a TANF case.

"Adult" recipient is a person 21 years or older or a person 18 or over with at least one child.

"Child" recipient is an unmarried person under 18 deprived of parental support and living with a specified relative.

#### **Payments**

Total cash assistance dollars paid to TANF recipients during the month.

### Average payment per Case

Total TANF payments divided by the number of TANF cases receiving a grant. A "case" is a household or family unit participating in TANF- Regular and TANF-I (Incapacitated Parent). It does not include TANF - UP (Unemployed Parent).

### Average payment per Recipient

Total TANF payments divided by the number of TANF recipients receiving a grant.

#### Cases with benefits reduced to zero

TANF families whose cash assistance has been reduced to zero due to income or penalty.

### **TANF UP (Unemployed Parent Program)**

### **Number of Families**

Total number of households or family units participating in TANF UP.

#### Recipient

A person receiving TANF benefits. There may be more than one recipient in a TANF case.

"Adult" recipient is a person 21 years or older or a person 18 or over with at least one child.

"Child" recipient is an unmarried person under 18 deprived of parental support and living with a specified relative.

### **Payments**

Total cash assistance dollars paid to TANF recipients during the month.

### Average payment per Case

Total TANF payments divided by the number of TANF cases receiving a grant. A "case" is a household or family unit participating in TANF UP.

### Average payment per Recipient

Total TANF payments divided by the number of TANF recipients receiving a grant.

### Cases with benefits reduced to zero

TANF families whose cash assistance has been reduced to zero due to income or penalty.



State of Indiana Family and Social Services Administration

### Monthly Management Report Definitions of Elements

### Food Stamps (FS)

Indiana's Food Stamp Program helps eligible low income families supplement their food purchasing dollars with food stamp coupons.

### **Total Stamps Issued**

Dollar value of total food stamps issued during the month.

### Total Households

The number of households participating in the FS program.

### **Total Persons**

The number of persons participating in the FS program.

#### Average Stamps per Household

The total value of food stamps divided by the number of households.

#### Average Stamps per Person

The total value of food stamps divided by the total number of recipients.

#### Positive Error Rate

Dollars paid in error divided by total dollars.

### **Negative Error Rate**

Number of erroneously closed or denied cases divided by total number of cases in sample.

### Unregre ssed

Error rate reported by the state before the federal agency has accepted and finalized the results. This rate is subject to revision.

### **Employment and Training**

IMPACT assists TANF/Food Stamp families to become self-sufficient by helping to provide education, training, and job opportunities and overcoming personal barriers to employment.

#### Total IMPACT Cases

The total number of active cases with IMPACT activities during the month.

#### **IMPACT-TANF**

The number of active TANF cases with IMPACT activities during the month.

### **IMPACT-Food Stamp**

The number of active Food Stamp cases with IMPACT activities during the month.

#### **Total Adults Employed**

The total number of IMPACT adults employed during the month.

### **TANF Adults Employed**

The total number of TANF-IMPACT participants that were reported employed during the month.

### Food Stamp Adults Employed

The total number of FS-IMPACT participants that were reported employed during the month.

### Total Adults ineligible due to employment

The total number of IMPACT adults cases closed during the month because of income from employment.



State of Indiana
Family and Social Services Administration

### Monthly Management Report Definitions of Elements

### **Child Care**

Indiana's child care program provides child caring services reimbursement to eligible families participating in IMPACT, transitioning out of the TANF program, or are low income families at risk of becoming eligible for TANF.

**Total Subsidized Child Care Payments** 

The total value of Child Care Development Fund (CCDF) Child Care Voucher Payments and CCDF Child Care Contract Payments. **Licensed Capacity of Child Care Homes** The number and licensed capacity of

licensed day care homes.

**Licensed Capacity of Child Care Centers** 

The number and licensed capacity of licensed day care centers.

**Registered Ministries** 

The number of registered ministries with child caring facilities. The capacity of registered ministries is not regulated.



State of Indiana
Family and Social Services Administration

### Monthly Management Report Definitions of Elements

### **Data Source Systems**

**CCDF - Prodnew** 

State and contractor developed database collecting child care services data.

**FSSA Data Warehouse** 

A data coordinating entity established to

prepare federal TANF reports.

**ICES** 

Indiana Client Eligibility System is a federally certified online, integrated, eligibility system that supports the administration of TANF, Food Stamps, IMPACT, and Medicaid Eligibility.