

**MONTHLY MANAGEMENT REPORT** Division of Family Resources June 2009

# June 2009

**State of Indiana** Mitchell E. Daniels, Jr. Governor

Family and Social Services Administration

> Anne Murphy Secretary

**Division of Family Resources** 

Cathy Boggs Director

For question or to obtain a hard copy of this report contact: DFRReportsandStatistics@fssa.IN.gov





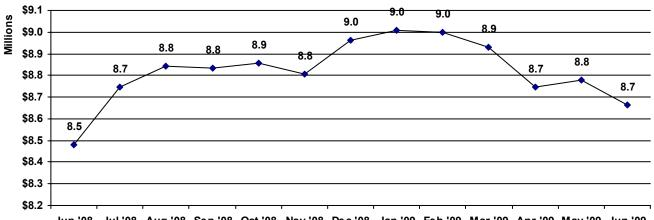
TEMPORARY ASSISTANCE FOR NEEDY FAMILIES (TANF)			Source: FSSA Reports	Statistics, ICES
TANF - REGULAR	June 2009	May 2009	June 2008	Annual Change
Number of families receiving TANF grants	34,245	34,490	35,744	-4.19%
Total number of grant recipients	89,107	89,910	94,379	-5.59%
Number of adult grant recipients	26,937	27,216	28,458	-5.34%
Number of child grant recipients	62,170	62,694	65,921	-5.69%
Total payments	\$7,256,145	\$7,310,111	\$7,396,642	-1.90%
Average payment per case	\$211.89	\$211.95	\$206.93	2.39%
Average payment per person	\$81.43	\$81.30	\$78.37	3.90%
Number of TANF cases with benefits reduced to zero	2,928	2,950	3,715	-21.18%
Number of TANF recipients with benefits reduced to zero	8,407	8,541	10,748	-21.78%
Number of adult recipients	2,753	2,776	3,540	-22.23%
Number of child recipients	5,654	5,765	7,208	-21.56%
TANF - UNEMPLOYED PARENT				
Number of families receiving TANF-UP grants	5,047	5,132	3,927	28.52%
Number of recipients receiving TANF-UP grants	20,339	20,800	15,800	28.73%
Number of adult grant recipients	9,276	9,453	7,048	31.61%
Number of child grant recipients	11,063	11,347	8,752	26.41%
Total payments	\$1,406,914	\$1,466,369	\$1,081,716	30.06%
Average payment per case	\$278.76	\$285.73	\$275.46	1.20%
Average payment per person	\$69.17	\$70.50	\$68.46	1.04%
Number of TANF-UP cases with benefits reduced to zero	493	452	444	11.04%
Number of TANF-UP recipients with benefits reduced to zero	2,059	1,883	1,816	13.38%
Number of adult recipients	944	859	849	11.19%
Number of child recipients	1,115	1,024	967	15.31%



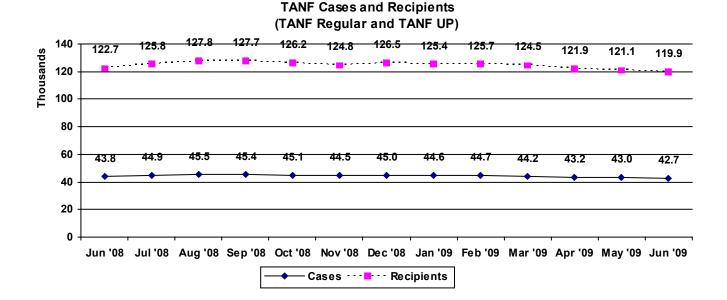
### TEMPORARY ASSISTANCE FOR NEEDY FAMILIES (TANF)

Source: FSSA Reports Statistics, ICES





Jun '08 Jul '08 Aug '08 Sep '08 Oct '08 Nov '08 Dec '08 Jan '09 Feb '09 Mar '09 Apr '09 May '09 Jun '09





OD STAMPS			Source: FSSA Report	s Statistics, ICES
	June 2009	May 2009	June 2008	Annual % Change
Total stamps issued	\$98,020,195	\$96,326,761	\$68,857,365	42.35%
Number of households receiving stamps	306,562	301,829	273,876	11.93%
Number of recipients	721,155	708,942	639,470	12.77%
Average stamps per household	\$319.74	\$319.14	\$251.42	27.17%
Average stamps per recipient	\$135.92	\$135.87	\$107.68	26.23%

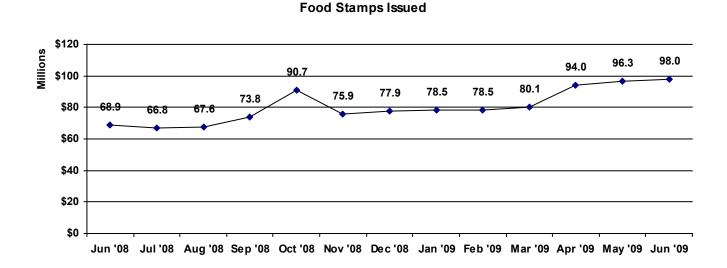
FOOD STAMPS ERROR RATES		:	Source: FSSA Reports	Statistics, ICES
	March 2009	February 2009	January 2009	Cumulative FFY 2008
FFY Cumulative Positive Error Rate	9.39%	9.25%	9.40%	7.24%
Monthly Positive Error Rate	10.04%	8.65%	9.76%	NA
FFY Cumulative Negative Error Rate	16.44%	16.53%	18.12%	12.18%
Monthly Negative Error Rate	16.05%	10.98%	13.33%	NA

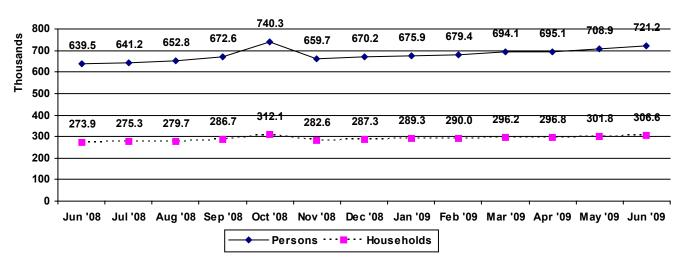
Error Rate data is reported by the state before the federal agency has accepted and finalized the results. This rate is subject to revision. Monthly numbers are taken from the end of the month totals. Error status of cases may be changed by either State or Federal Review process, which would cause a change that might not be reflected in the previous monthly numbers.



FOOD STAMPS

Source: FSSA Reports Statistics, ICES

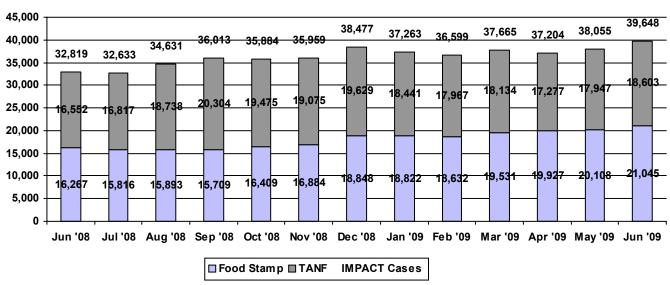




### Food Stamps Households and Recipients



ІМРАСТ		Source: FSSA Reports Statistics; FSSA Data Warehouse Project (Employed data			t (Employed data)
		June 2009	May 2009	June 2008	Annual % Change
Number of IMPACT c	ases (See IMPACT note)	39,648	38,055	32,819	20.81%
Number of TA	NF IMPACT Cases	18,603	17,947	16,552	12.39%
Number of Fo	od Stamp Cases	21,045	20,108	16,267	29.37%
Total number of adults employed		3,515	3,017	1,223	187.41%
Number of TA	NF IMPACT adults employed	1,342	1,169	423	217.26%
Number of Fo	od Stamp adults employed	2,173	1,848	800	171.63%
Total number of adult	s ineligible due to employment	647	696	932	-30.58%
Number of TA	NF adults	108	90	176	-38.64%
Number of Fo	od Stamp adults	539	606	756	-28.70%



### **IMPACT Caseloads**

Prior to October 2003, IMPACT caseloads did not include Employed or Sanction clients. Beginning October 2003, ICES programming changes allowed the capturing of thi data. April 2007 there was a change in the data collection procedure causing the employed numbers to be low for that month.



ILD CARE	Source: DFR Child Development, CCDF-Prodn			t, CCDF-Prodnew
	June 2009	May 2009	June 2008	Annual % Change
Total Subsidized Child Care Payments	\$12,456,932	\$12,796,729	\$12,549,810	-0.74%
Number of CCDF Children	35,800	35,461	35,813	-0.04%
Number of Licensed Child Care Homes	3,051	3,041	3,067	-0.52%
Licensed Capacity of Child Care Homes	37,823	37,661	37,773	0.13%
Number of Licensed Child Care Centers	594	596	598	-0.67%
Licensed Capacity of Child Care Centers	61,990	62,273	61,554	0.71%
Number of Registered Ministries (Capacity not regulated)	701	700	668	4.94%



# June 2009

State of Indiana Family and Social Services Administration

# Monthly Management Report Definitions of Elements

# TANF

The Temporary Assistance for Needy Families (TANF) Program provides cash payments to eligible families with children.

# TANF Regular

## Number of Families

Total number of households or family units participating in TANF- Regular and TANF-I (Incapacitated Parent). It does not include TANF - UP (Unemployed Parent).

### Recipient

A person receiving TANF benefits. There may be more than one recipient in a TANF case.

"Adult" recipient is a person 21 years or older or a person 18 or over with at least one child.

**"Child"** recipient is an unmarried person under 18 deprived of parental support and living with a specified relative.

## Payments

Total cash assistance dollars paid to TANF recipients during the month.

### Average payment per Case

Total TANF payments divided by the number of TANF cases receiving a grant. A "case" is a household or family unit participating in TANF- Regular and TANF-I (Incapacitated Parent). It does not include TANF - UP (Unemployed Parent).

# Average payment per Recipient

Total TANF payments divided by the number of TANF recipients receiving a grant.

## Cases with benefits reduced to zero

TANF families whose cash assistance has been reduced to zero due to income or penalty.

# TANF UP (Unemployed Parent Program)

### **Number of Families**

Total number of households or family units participating in TANF UP.

### Recipient

A person receiving TANF benefits. There may be more than one recipient in a TANF case.

"Adult" recipient is a person 21 years or older or a person 18 or over with at least one child.

**"Child"** recipient is an unmarried person under 18 deprived of parental support and living with a specified relative.

## Payments

Total cash assistance dollars paid to TANF recipients during the month.

### Average payment per Case

Total TANF payments divided by the number of TANF cases receiving a grant. A "case" is a household or family unit participating in TANF UP.

Average payment per Recipient

Total TANF payments divided by the number of TANF recipients receiving a grant.

# Cases with benefits reduced to zero

TANF families whose cash assistance has been reduced to zero due to income or penalty.



State of Indiana Family and Social Services Administration

# Monthly Management Report Definitions of Elements

# Food Stamps (FS)

Indiana's Food Stamp Program helps eligible low income families supplement their food purchasing dollars with food stamp coupons.

## **Total Stamps Issued**

Dollar value of total food stamps issued during the month.

## Total Households

The number of households participating in the FS program.

# Total Persons

The number of persons participating in the FS program.

### Average Stamps per Household

The total value of food stamps divided by the number of households.

### Average Stamps per Person

The total value of food stamps divided by the total number of recipients.

### Positive Error Rate

Dollars paid in error divided by total dollars. **Negative Error Rate** 

Number of erroneously closed or denied cases divided by total number of cases in sample.

## Unregre ssed

Error rate reported by the state before the federal agency has accepted and finalized the results. This rate is subject to revision.

# **Employment and Training**

IMPACT assists TANF/Food Stamp families to become self-sufficient by helping to provide education, training, and job opportunities and overcoming personal barriers to employment.

## Total IMPACT Cases

The total number of active cases with IMPACT activities during the month. **IMPACT-TANF** 

The number of active TANF cases with IMPACT activities during the month.

## IMPACT-Food Stamp

The number of active Food Stamp cases with IMPACT activities during the month.

**Total Adults Employed** The total number of IMPACT adults employed during the month.

## **TANF Adults Employed**

The total number of TANF-IMPACT participants that were reported employed during the month.

# Food Stamp Adults Employed

The total number of FS-IMPACT participants that were reported employed during the month.

# Total Adults ineligible due to employment

The total number of IMPACT adults cases closed during the month because of income from employment.



State of Indiana Family and Social Services Administration

# Monthly Management Report Definitions of Elements

# **Child Care**

Indiana's child care program provides child caring services reimbursement to eligible families participating in IMPACT, transitioning out of the TANF program, or are low income families at risk of becoming eligible for TANF.

Total Subsidized Child Care Payments

The total value of Child Care Development Fund (CCDF) Child Care Voucher Payments and CCDF Child Care Contract Payments. **Licensed Capacity of Child Care Homes** The number and licensed capacity of licensed day care homes. **Licensed Capacity of Child Care Centers** The number and licensed capacity of

licensed day care centers.

# **Registered Ministries**

The number of registered ministries with child caring facilities. The capacity of registered ministries is not regulated.



State of Indiana Family and Social Services Administration

# Monthly Management Report Definitions of Elements

# **Data Source Systems**

## **CCDF – Prodnew**

State and contractor developed database collecting child care services data. **FSSA Data Warehouse** A data coordinating entity established to

prepare federal TANF reports. **ICES** 

Indiana Client Eligibility System is a federally certified online, integrated, eligibility system that supports the administration of TANF, Food Stamps, IMPACT, and Medicaid Eligibility.