

MONTHLY MANAGEMENT REPORT

Division of Family Resources
October 2007

October 2007

State of IndianaMitchell E. Daniels, Jr.
Governor

Family and Social Services
Administration

E. Mitchell Roob Jr. Secretary

Division of Family Resources

Zach Main Director

For question or to obtain a hard copy of this report contact: DFRReportsandStatistics@fssa.IN.gov





TEMPORARY ASSISTANCE FOR NEEDY FAMILIES (TANF) Source: FSSA Reports _Statistics			_Statistics, ICES	
TANF - REGULAR	October 2007	September 2007	October 2006	Annual Change
Number of families receiving TANF grants	40,636	40,057	40,685	-0.12%
Total number of grant recipients	108,880	107,364	109,317	-0.40%
Number of adult grant recipients	33,234	32,705	33,088	0.44%
Number of child grant recipients	75,646	74,659	76,229	-0.76%
Total payments	\$8,362,551	\$8,280,713	\$8,307,047	0.67%
Average payment per case	\$205.79	\$206.72	\$204.18	0.79%
Average payment per person	\$76.81	\$77.13	\$75.99	1.07%
Number of TANF cases with benefits reduced to zero	4,543	4,485	4,864	-6.60%
Number of TANF recipients with benefits reduced to zero	13,411	13,291	14,411	-6.94%
Number of adult recipients	4,472	4,423	4,774	-6.33%
Number of child recipients	8,939	8,868	9,637	-7.24%
TANF - UNEMPLOYED PARENT				
Number of families receiving TANF-UP grants	1,913	1,862	1,780	7.47%
Number of recipients receiving TANF-UP grants	8,217	8,024	7,757	5.93%
Number of adult grant recipients	3,825	3,724	3,557	7.53%
Number of child grant recipients	4,392	4,300	4,200	4.57%
Total payments	\$522,821	\$520,907	\$473,129	10.50%
Average payment per case	\$273.30	\$279.76	\$265.80	2.82%
Average payment per person	\$63.63	\$64.92	\$60.99	4.32%
Number of TANF-UP cases with benefits reduced to zero	290	297	350	-17.14%
Number of TANF-UP recipients with benefits reduced to zero	1,275	1,325	1,583	-19.46%

580

695

594

731

700

883

-17.14%

-21.29%

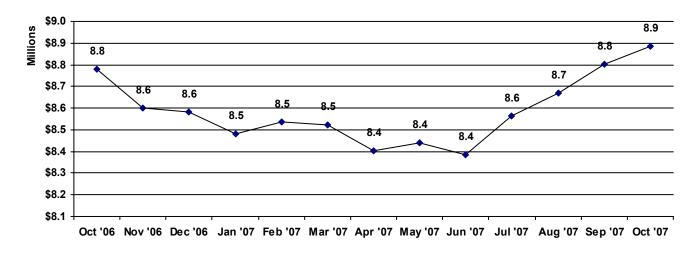
Number of adult recipients Number of child recipients

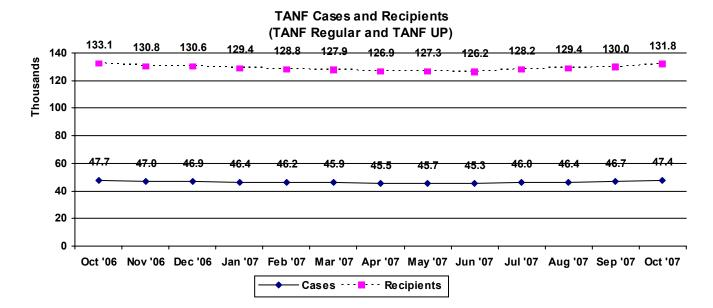


TEMPORARY ASSISTANCE FOR NEEDY FAMILIES (TANF)

Source: FSSA Reports _Statistics, ICES

TANF Regular And TANF UP Cash Assistance







OD STAMPS		S	ource: FSSA Reports	_Statistics, ICES
	October 2007	September 2007	October 2006	Annual % Change
Total stamps issued	\$62,394,398	\$58,031,026	\$55,858,728	11.70%
Number of households receiving stamps	261,526	256,484	252,238	3.68%
Number of recipients	607,782	595,284	582,652	4.31%
Average stamps per household	\$238.58	\$226.26	\$221.45	7.73%
Average stamps per recipient	\$102.66	\$97.48	\$95.87	7.08%

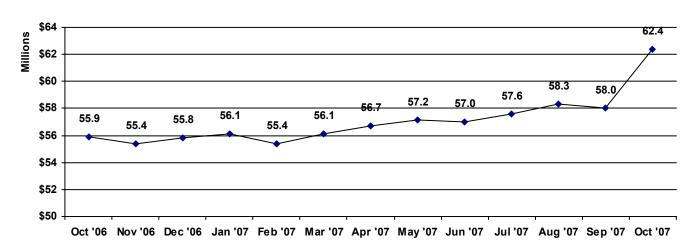
FOOD STAMPS ERROR RATES		\$	Source: FSSA Reports	Statistics, ICES
	July 2007	June 2007	May 2007	Cumulative FFY 2006
FFY Cumulative Positive Error Rate	6.83%	6.80%	6.71%	6.49%
Monthly Positive Error Rate	7.19%	7.47%	3.96%	NA
FFY Cumulative Negative Error Rate	5.66%	5.50%	4.73%	5.75%
Monthly Negative Error Rate	6.94%	10.67%	4.76%	NA

Error Rate data is reported by the state before the federal agency has accepted and finalized the results. This rate is subject to revision. Monthly numbers are taken from the end of the month totals. Error status of cases may be changed by either State or Federal Review process, which would cause a change that might not be reflected in the previous monthly numbers.

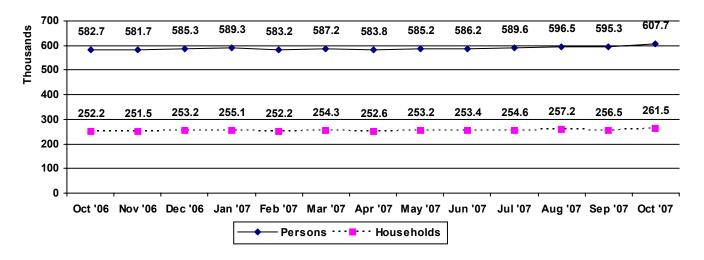


FOOD STAMPS Source: FSSA Reports _Statistics, ICES

Food Stamps Issued



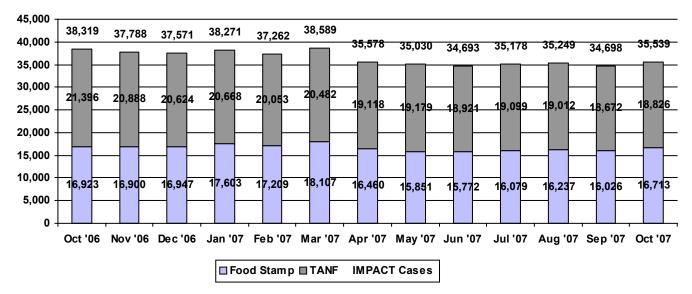
Food Stamps Households and Recipients





MPACT	Source: FSSA Report	s _Statistics; FSSA Dat	ta Warehouse Project	t (Employed data)
	October 2007	September 2007	October 2006	Annual % Change
Number of IMPACT cases (See IMPACT note)	35,539	34,698	38,319	-7.25%
Number of TANF IMPACT Cases	18,826	18,672	21,396	-12.01%
Number of Food Stamp Cases	16,713	16,026	16,923	-1.24%
Total number of adults employed	4,066	3,632	3,782	7.51%
Number of TANF IMPACT adults employed	1,783	1,597	1,786	-0.17%
Number of Food Stamp adults employed	2,283	2,035	1,996	14.38%
Total number of adults ineligible due to employment	966	997	1,072	-9.89%
Number of TANF adults	215	235	283	-24.03%
Number of Food Stamp adults	751	762	789	-4.82%

IMPACT Caseloads



Prior to October 2003, IMPACT caseloads did not include Employed or Sanction clients. Beginning October 2003, ICES programming changes allowed the capturing of this data. April 2007 there was a change in the data collection procedure causing the employed numbers to be low for that month.



CHILD CARE	ARE Source: DFR Child Development, CCDF-Produc			, CCDF-Prodnew
	October 2007	September 2007	October 2006	Annual % Change
Total Subsidized Child Care Payments	\$11,425,344	\$10,470,736	\$16,678,724	-31.50%
Number of CCDF Children	35,086	33,646	36,280	-3.29%
Number of Licensed Child Care Homes	3,017	3,014	2,937	2.72%
Licensed Capacity of Child Care Homes	37,165	37,056	35,911	3.49%
Number of Licensed Child Care Centers	604	607	605	-0.17%
Licensed Capacity of Child Care Centers	61,612	61,883	61,003	1.00%
Number of Registered Ministries (Capacity not regulated)	667	666	639	4.38%



October 2007

State of Indiana
Family and Social Services Administration

Monthly Management Report Definitions of Elements

TANF

The Temporary Assistance for Needy Families (TANF) Program provides cash payments to eligible families with children.

TANF Regular Number of Families

Total number of households or family units participating in TANF- Regular and TANF-I (Incapacitated Parent). It does not include TANF - UP (Unemployed Parent).

Recipient

A person receiving TANF benefits. There may be more than one recipient in a TANF case.

"Adult" recipient is a person 21 years or older or a person 18 or over with at least one child.

"Child" recipient is an unmarried person under 18 deprived of parental support and living with a specified relative.

Payments

Total cash assistance dollars paid to TANF recipients during the month.

Average payment per Case

Total TANF payments divided by the number of TANF cases receiving a grant. A "case" is a household or family unit participating in TANF- Regular and TANF-I (Incapacitated Parent). It does not include TANF - UP (Unemployed Parent).

Average payment per Recipient

Total TANF payments divided by the number of TANF recipients receiving a grant.

Cases with benefits reduced to zero

TANF families whose cash assistance has been reduced to zero due to income or penalty.

TANF UP (Unemployed Parent Program)

Number of Families

Total number of households or family units participating in TANF UP.

Recipient

A person receiving TANF benefits. There may be more than one recipient in a TANF case.

"Adult" recipient is a person 21 years or older or a person 18 or over with at least one child.

"Child" recipient is an unmarried person under 18 deprived of parental support and living with a specified relative.

Payments

Total cash assistance dollars paid to TANF recipients during the month.

Average payment per Case

Total TANF payments divided by the number of TANF cases receiving a grant. A "case" is a household or family unit participating in TANF UP.

Average payment per Recipient

Total TANF payments divided by the number of TANF recipients receiving a grant.

Cases with benefits reduced to zero

TANF families whose cash assistance has been reduced to zero due to income or penalty.



State of Indiana
Family and Social Services Administration

Monthly Management Report Definitions of Elements

Food Stamps (FS)

Indiana's Food Stamp Program helps eligible low income families supplement their food purchasing dollars with food stamp coupons.

Total Stamps Issued

Dollar value of total food stamps issued during the month.

Total Households

The number of households participating in the FS program.

Total Persons

The number of persons participating in the FS program.

Average Stamps per Household

The total value of food stamps divided by the number of households.

Average Stamps per Person

The total value of food stamps divided by the total number of recipients.

Positive Error Rate

Dollars paid in error divided by total dollars.

Negative Error Rate

Number of erroneously closed or denied cases divided by total number of cases in sample.

Unregressed

Error rate reported by the state before the federal agency has accepted and finalized the results. This rate is subject to revision.

Employment and Training

IMPACT assists TANF/Food Stamp families to become self-sufficient by helping to provide education, training, and job opportunities and overcoming personal barriers to employment.

Total IMPACT Cases

The total number of active cases with IMPACT activities during the month.

IMPACT-TANF

The number of active TANF cases with IMPACT activities during the month.

IMPACT-Food Stamp

The number of active Food Stamp cases with IMPACT activities during the month.

Total Adults Employed

The total number of IMPACT adults employed during the month.

TANF Adults Employed

The total number of TANF-IMPACT participants that were reported employed during the month.

Food Stamp Adults Employed

The total number of FS-IMPACT participants that were reported employed during the month.

Total Adults ineligible due to employment

The total number of IMPACT adults cases closed during the month because of income from employment.



State of Indiana Family and Social Services Administration

Monthly Management Report Definitions of Elements

Child Care

Indiana's child care program provides child caring services reimbursement to eligible families participating in IMPACT, transitioning out of the TANF program, or are low income families at risk of becoming eligible for TANF.

Total Subsidized Child Care Payments

The total value of Child Care Development Fund (CCDF) Child Care Voucher Payments and CCDF Child Care Contract Payments. **Licensed Capacity of Child Care Homes** The number and licensed capacity of licensed day care homes.

Licensed Capacity of Child Care Centers

The number and licensed capacity of licensed day care centers.

Registered Ministries

The number of registered ministries with child caring facilities. The capacity of registered ministries is not regulated.



State of Indiana Family and Social Services Administration

Monthly Management Report Definitions of Elements

Data Source Systems

CCDF - Prodnew

State and contractor developed database collecting child care services data.

FSSA Data Warehouse

A data coordinating entity established to

prepare federal TANF reports.

ICES

Indiana Client Eligibility System is a federally certified online, integrated, eligibility system that supports the administration of TANF, Food Stamps, IMPACT, and Medicaid Eligibility.