From: Boyle, Douglas J (DHS)

To: "Scott Schafer"

Cc: Fitzpatrick, Denise; Bovard, Margie F.

Subject: RE: Local variance for PIV location

Date: Wednesday, March 27, 2019 10:56:00 AM

Attachments: <u>image001.png</u>

Thank you for submitting these documents, Scott. This will be placed on the Commission's agenda for its next meeting on Tuesday, April 2, 2019. The meeting will start at 9:00 a.m. in Conference Room B of Indiana Government Center South, 302 W. Washington Street, Indianapolis, IN 46204. There is no explicit requirement in the Commission's administrative rules that you must absolutely be present at the meeting in order to avoid any delay in a substantive action (approval or denial) on the variance request, since participation/testimony by the applicant or representative is afforded at the discretion of the Commission.

However, with most variance requests, it is the Commission's expectation that the applicant or submitter be present to speak on behalf of the variance request, so that he or she may answer any of the members' questions and be directly aware of the Commission's actions. As such, I will never directly advise anyone that they do not have to attend the Commission's meeting, and I will always advise that it is better to be prepared and err on the side of caution. With that being said, this type of variance request for a P.I.V. location is fairly common, and as far as I am aware, the Commission has never denied this type of variance request, especially if it has already been approved by the City of Indianapolis/IFD. As such, it's up to you decide if you will attend the meeting. You or some other representative of Blackline Studio/the Ardmore would obviously not be required to stay for the entire meeting. Please let me know if you have any questions.

Douglas J. Boyle | Director – Fire Prevention and Building Safety Commission Indiana Department of Homeland Security 302 W. Washington Street, Room E-208 Indianapolis, IN 46204

Tel: (317) 650-7720

Email: <u>DoBoyle@dhs.in.gov</u>
Web: <u>www.in.gov/dhs</u>



From: Scott Schafer [mailto:schafer@blacklinestudio.net]

Sent: Tuesday, March 26, 2019 7:04 PM

To: Boyle, Douglas J (DHS) <DoBoyle@dhs.IN.gov>

Cc: Fitzpatrick, Denise <dfitzpatrick@dhs.IN.gov>; Bovard, Margie F. <Margie.Bovard@indy.gov>

Subject: RE: Local variance for PIV location

**** This is an EXTERNAL email. Exercise caution. DO NOT open attachments or

click links from unknown senders or unexpected email. ****

Mr. Boyle,

Thank you for your email response below. I am including four drawing sheets to reference regarding the Ardmore variance request for the P.I.V. location - they are:

C200 – Site Plan (proposed P.I.V. location within slightly raised planter box)

C500 – Site Utility Plan (showing municipal water main and water service connection for building)

A110 – First Floor Plan (general orientation and to show there is no available wall space for a wall mounted control valve)

P100 – Sub-Basement Plumbing Plan (showing location of fire protection riser with fire pump on east side of building)

Please let me know if any further documentation is required, or if there are questions.

Thank you,

Scott Schafer
Blackline
1043 Virginia Ave., Suite 208
Indianapolis, IN 46203
P. 317.803.7900 Ext. 702
M. 317.667.4998

From: Boyle, Douglas J (DHS) [mailto:DoBoyle@dhs.IN.gov]

Sent: Tuesday, March 26, 2019 9:24 AM

To: Scott Schafer < schafer@blacklinestudio.net >

Cc: Fitzpatrick, Denise <<u>dfitzpatrick@dhs.IN.gov</u>>; Bovard, Margie F. <<u>Margie.Bovard@indy.gov</u>>

Subject: RE: Local variance for PIV location

Hello Scott,

I apologize for the delay in responding to your message. Denise forwarded your message to me, as I am responsible to setting the Commission's monthly meeting agendas. The Fire Prevention and Building Safety Commission (the Commission) does not have any additional policies, requirements, or paperwork for reviewing a variance request approved by a political subdivision (i.e. the City of Indianapolis/Indianapolis Fire Department, other than that, pursuant to IC 22-13-2-7(b), the Commission must review variances granted by a political subdivision to the fire safety and building laws adopted in its ordinances, and the variance is not effective until it is approved by the Commission.

With that being said, in addition to Inspector Bovard's approval and your variance request letter, please send me all of the documents of record (plans, exhibits, etc.) you submitted to the City of Indianapolis/IFD regarding the PIV location variance request. You may submit these documents directly to me via email, and I will compile them and add them to the Commission's meeting materials, so that the Commission may review them prior to next week's meeting on Tuesday, April 2, 2019. Information regarding next week's meeting (time, location, etc.) is available of the Commission's web page: https://www.in.gov/dhs/2375.htm. The Commission's web page by the end of

business on Friday. Please let me know if you have any questions.

Sincerely,

Douglas J. Boyle | Director – Fire Prevention and Building Safety Commission

Indiana Department of Homeland Security 302 W. Washington Street, Room E-208

Indianapolis, IN 46204 Tel: (317) 650-7720

Email: DoBoyle@dhs.in.gov
Web: www.in.gov/dhs



From: Fitzpatrick, Denise

Sent: Thursday, March 21, 2019 8:22 AM

To: Boyle, Douglas J (DHS) < DoBoyle@dhs.IN.gov>

Subject: FW: Local variance for PIV location

Denise Fitzpatrick

Code Services Indiana Department of Homeland Security 402 W. Washington Street Room E245 Indianapolis, Indiana 46204

Tel: (317)-232-6213

E-mail: dfitzpatrick@dhs.in.gov

Web: www.in.gov/dhs

From: Scott Schafer [mailto:schafer@blacklinestudio.net]

Sent: Wednesday, March 20, 2019 10:23 AM **To:** Fitzpatrick, Denise < dfitzpatrick@dhs.IN.gov>

Subject: Local variance for PIV location

**** This is an EXTERNAL email. Exercise caution. DO NOT open attachments or click links from unknown senders or unexpected email. ****

Good morning Ms. Fitzpatrick,

I am placing this email request as directed by your voicemail message. I was provided your name and number from Margie Bovard with IFD (see email message below from Ms. Bovard for the details). We

are the architects for the project known as The Ardmore and are requesting to be added to the upcoming Commission's variance hearing agenda. The variance is to locate the Post Indicator Valve closer than 40 feet from the building.

Please advise if there is an application that we must complete or what the process is for us to have The Ardmore added to the agenda.

Thank you,

Scott Schafer
Blackline
1043 Virginia Ave., Suite 208
Indianapolis, IN 46203
P. 317.803.7900 Ext. 702
M. 317.667.4998

RE: Local Variance
The Ardmore
231 N Pennsylvania Street
Indianapolis, Indiana

Dear Mr. Perkins

Thank you for your letter dated March 7, 2019 requesting a local variance from Section 591-406, Chapter 591 of the Indianapolis-Marion County Fire Prevention Code which adopts NFPA 24, 1995 Edition, Section 3, requiring a post indicator valve for a fire service water supply line.

Your request and justifications for a variance from the provisions of Chapter 591-406 is in compliance with the provision of Section 591-246, Chapter 591 of the Indianapolis-Marion County Fire Prevention Code which was passed by the City-Council on April 29, 2002 and signed by Bart Peterson on May 2, 2002, and approved by the Fire Prevention and Building Safety Commission on May 8, 2002.

In accordance with NFPA 24, 1995, exception to Section 3-3.2, Post Indicator Valves shall be located not less than 40' from buildings.

Based on the items listed in your letter dated March 7, 2019, a local variance to the above mentioned Section is granted by the Indianapolis Fire Department. A Post Indicator Valve will be closer than 40' from the building.

This approval must be presented to the Fire Prevention and Building Safety Commission as per IC 22-13-2-7. "The Commission shall review variances granted by a political subdivision to the fire safety laws and building laws adopted in its ordinances". This variance is not effective until it is approved by the Commission. There is no fee but the item must be placed on the Commission's agenda. Please contract Denise Fitzpatrick at the Indiana State Fire Prevention and Building Safety Office 317-232-6213 to place this item on the next Commission meeting adgenda.

If you have any questions, feel free to contact me at 317-327-5529 or margie.bovard@indy.gov

Respectfully Margie Bovard Senior Fire Cod Plans Examiner Indianapolis Fire Department. March 7, 2019

Margie Bovard Indianapolis Fire Department Fire and Life Safety Division 955 Fort Wayne Avenue Indianapolis, Indiana 46202

RE: The Ardmore 231 N. Pennsylvania Street Indianapolis, Indiana 46204

Ms. Bovard,

Blackline is requesting a variance to the Marion County Code Section 591-406 that requires a post indicator valve on the private fire main for the proposed Ardmore project located at 231 N. Pennsylvania Street.

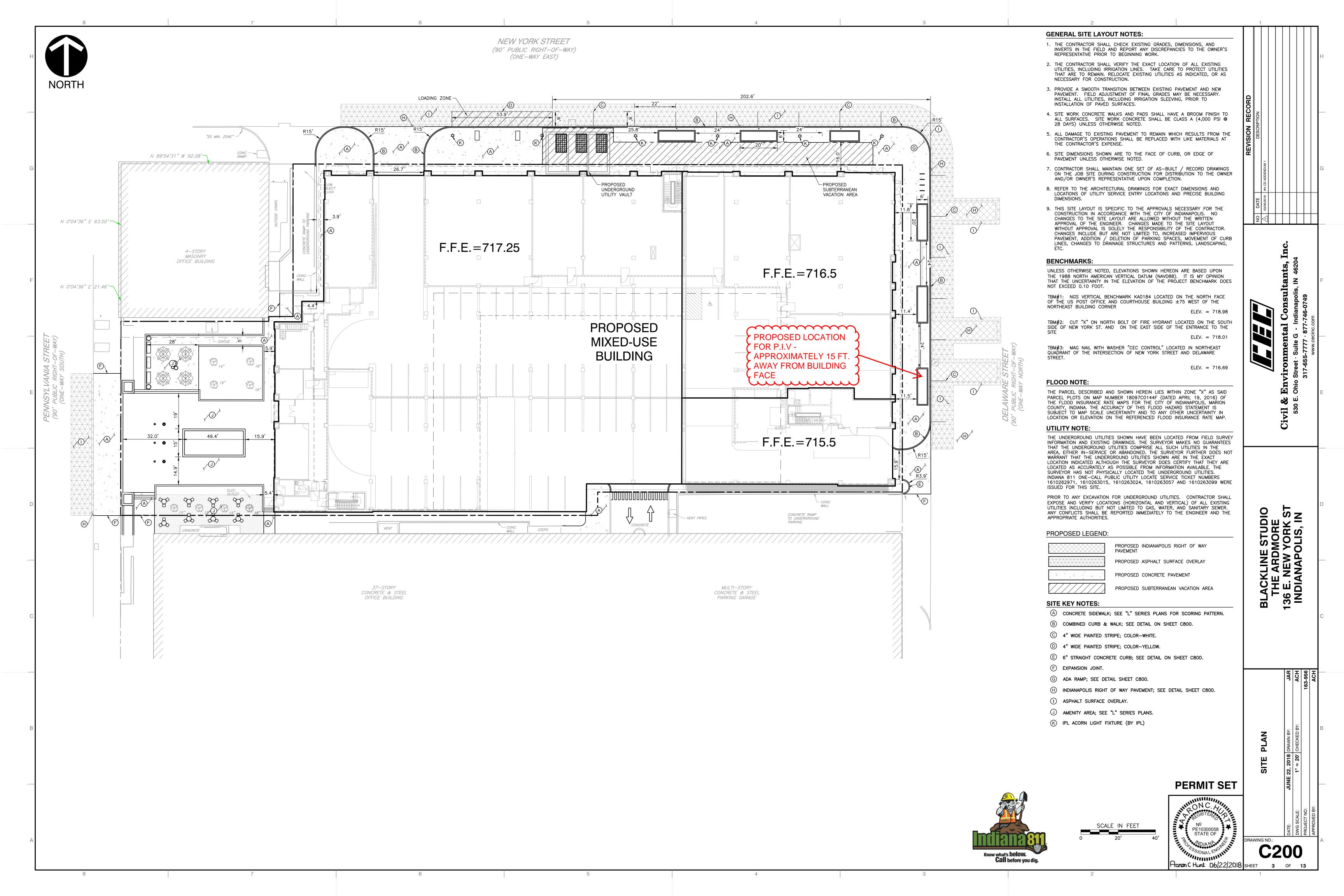
The requirement for a post indicator valve creates difficulties for this project due to the water service main point of connection being located along Delaware Street. The distance between property line and building foundation is approximately 4 feet. The distance between building foundation and Delaware Street curb is approximately 19 feet. This space is comprised of a public concrete sidewalk with (3) evenly spaced 6'x20' planters. We propose to locate the Post Indicator Valve within the southernmost planter. This location provides the necessary access, is located clear of pedestrian and vehicular traffic, and does not obstruct the fire lane.

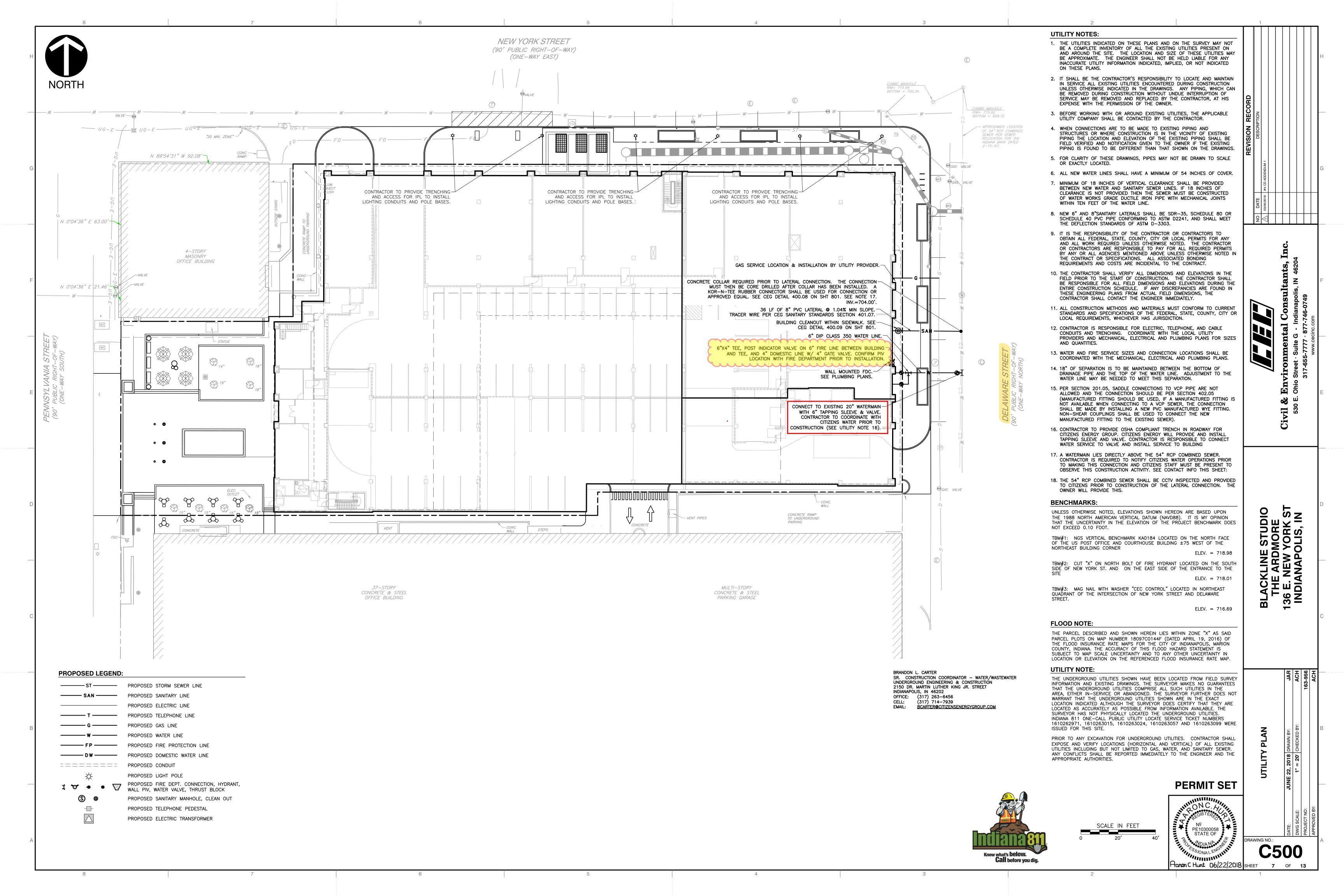
For these reasons, we are requesting a Local Variance as proposed. If you have any questions or require additional information, please feel free to contact me at your convenience.

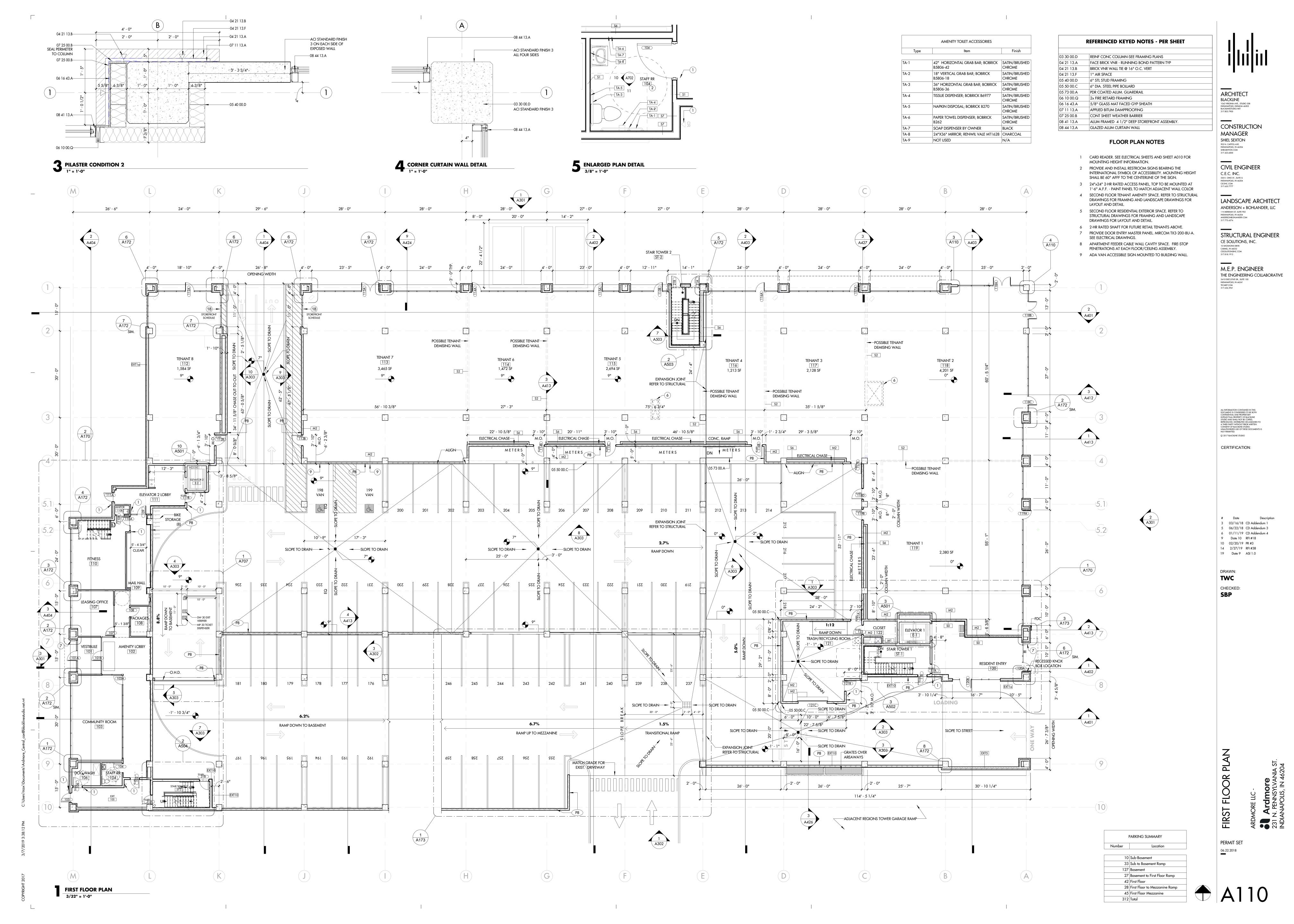
Sincerely,

Scott Perkins, Blackline Principal

Zett P7. Perfirm







1 SUB-BASEMENT PLUMBING PLAN
3/32" = 1'-0"



ARCHITEC
BLACKLINE

1 N MERIDIAN ST, SUITE 400
INDIANAPOUS, INDIANA 46:
BLACKUNESTUDIO.NET
317.803.7900

CONSTRUCTION
MANAGER
SHIEL SEXTON
902 N. CAPITOL AVE.
INDIANAPOLIS, IN 46204
SHIELSEXTON.COM
317.423.6000

LIL ENGINEER
C. INC.
HIO ST., SUITE G
POUS, IN 46204
COM

ANDSCAPE ARCHITECT
ANDERSON + BOHLANDER, LLC
N MERIDIAN ST, SUITE 902
IDIANAPOLIS, IN 46204

STRUCTURAL ENGINEER
CE SOLUTIONS, INC.
10 SHOSHONE DRIVE
CARMEL, IN 46032
CESOLUTIONSINC.COM
317.818.1912


M.E.P. ENGINEER

HE ENGINEERING COLLABORATIVE
0 EXECUTIVE DR., SUITE 100
IANAPOLIS, IN 46241
MRP COM

ALL INFORMATION CONTAINED IN THIS
DOCUMENT IS CONSIDERED TO BE BOTH
CONFIDENTIAL AND PROPRIETARY
INTELLECTUAL PROPERTY OF BLACKLINE
STUDIO AND SHALL NOT BE COPIED,
REPRODUCED, DISTRIBUTED OR ASSIGNED TO
A THIRD PARTY WITHOUT PRIOR WRITTEN
CONSENT OF BLACKLINE STUDIO.
UNAUTHORIZED USE OF THESE DOCUMENTS IS
NOT PERMITTED.

© 2017 BLACKLINE STUDIO

CERTIFICATION:



B. All work shall comply with all national, state, local codes and ordinances pertaining to the work in this project.

and ordinances pertaining to the work in this project.C. All plumbing fixtures shall be supplied with individual water supply stops and code approved traps. Exposed piping shall be chrome plated.

A. All fittings, piping, fixtures, materials, etc. to meet the current Safe Drinking Water Act with all of its amendments and the Reduction of Lead in Drinking

D. All plumbing fixtures shall be installed with approved backflow prevention devices.

E. No piping shall pass directly over electrical power distribution cabinets, panelboards, etc. Contractor to coordinate panel locations prior to piping installation.

F. DO NOT USE CELLULAR CORE PVC.

General Notes:

G. All plumbing vents to be a minimum of 10'-0" from any air intake. Coordinate locations with HVAC plans.

H. Single runouts to plumbing fixtures shall be the same size as on the plumbing fixture schedule unless otherwise noted.

Concealed gas piping shall be constructed in accordance with code without unions, tubing fittings or running threads.

J. Gas lines run on roof to be supported by Roof Top Blox or similar and equal. DO NOT USE LUMBER FOR GAS PIPING SUPPORT.

 K. Dry-pipe fire protection system shall be used in all areas subject to freezing.

L. All waste, water, vent, gas and condensate lines shown to be connected to their associated fixture/equipment, unless noted otherwise. All equipment and systems shown must be complete and usable upon completion of project. All connections and installations to be per the manufacturer's requirements.

Plan Notes:

3"W riser and 3"V riser. Connect top of waste riser to top of vent riser. Provide 4"VTR.

of vent riser. Provide 4"VTR.

2 3"W riser & 3"V riser up and down.

3 3"W riser & 3"V riser from above. Connect bottom of vent riser to bottom of waste riser.

4) 3"CW from below to serve this tenant.

5) 1"CW from below to serve this tenant.

6)1"CW from below, $\frac{3}{4}$ "CW tap to serve this tenant, $\frac{3}{4}$ "CW up.

7) 1¼"CW from below, ¾"CW tap to serve this tenant, 1"CW up.

8) 1"CW from below, 1"CW tap to serve this tenant, 1"CW

9) 1¼"CW from below, ¾"CW tap to serve this tenant, 1¼"CW

10) 1½"CW from below, 1"CW tap to serve this tenant, 1½"CW up.

11) 1½"CW from below, 1"CW tap to serve this tenant, 1½"CW

up.

(12) $\frac{3}{4}$ "CW tap to serve this tenant, $1\frac{1}{4}$ "CW up.

13) 1"CW tap to serve this tenant, 1½"CW up.
 14) 1"CW tap to serve this tenant, 1½"CW up.
 Provide ¾"CW, upstream of tenant sub-meter, up to roof hydrant.

SUB-BASEMENT F

ARDMORE LLC
31 N. PENNSYLVANIA ST.

INDIANAPOLIS IN 46204

P100

06.22.2018